Document Number: Date: Reply to:

P1103R0

2018-06-22 Richard Smith Google richard@metafoo.co.uk Gabriel Dos Reis Microsoft gdr@microsoft.com

Merging Modules

Contents

Ι	Commentary 1		
1	Background 1.1 Introduction 1.2 Stylistic conventions	2 2 2	
2	Summary of merged proposal 2.1 Basics	3 3 4 5	
3	Comparison to prior proposals 3.1 Changes to the Modules TS 3.2 Changes relative to the Atom proposal 3.3 Open questions	7 7 8	
Π	Wording	10	
1	Scope	12	
2	Normative references	13	
3	Terms and definitions	14	
4	4.1 Implementation compliance	15 15 15	
5	5.1Separate translation	16 16 18 18	
6	6.1 Declarations and definitions	19 19 20	

	6.3	Scope
	6.4	Name lookup
	6.5	Program and linkage
	6.6	Start and termination
10	Decla	arations 27
	10.1	Specifiers
	10.3	Namespaces
	10.7	Modules
12	Class	
	12.2	Class members
16	Over	loading 51
	16.5	Overloaded operators
17	' Temp	blates 52
	17.6	Name resolution
19	Prep	rocessing directives 57
	19.2	Source file inclusion
	19.3	Legacy header units

Part I

Design and commentary

 $\mathbf{2}$

1 Background

1.1 Introduction

At the Jacksonville 2018 committee meeting, P0947R0 ("Another Take On Modules", hereafter referred to as Atom) was presented. Two options were polled:

- merging the Atom proposal with the Modules TS, and
- progressing the Atom proposal as a separate TS.

Both options passed, but the first option had stronger support. This paper describes our effort in merging the two proposals and the remaining outstanding questions from the merge, and provides wording for the resulting merged specification.

1.2 Stylistic conventions

The wording section of this document describes a "diff of a diff." The usual convention of using text style for <u>added</u> and <u>removed</u> text does not work well for such situations. In its place, we use block-style diffs showing the text of the Modules TS before and after this document is applied:

Before

Here is some text from the C++ standard with some additions from the Modules TS.

After

§ 1.2

Here is some text from the C++ standard with some additions from the Modules TS and some more from the Atom proposal.

Unchanged text from the Modules TS is retained in this document so that a complete picture of the "after" wording may be obtained by simply ignoring the "before" regions.

[bg]

[bg.intro]

[bg.conventions]

2 Summary of merged proposal [merged]

2.1 Basics

[merged.basic]

¹ A *module unit* begins with a preamble, comprising a module declaration and a sequence of imports:

```
export<sub>opt</sub> module foo;
import a;
export import b;
// ... more imports ...
```

Within a module unit, imports may only appear within the preamble. The export keyword indicates that a module unit is a *module interface unit*, which defines the interface for the module. For a module foo, there must be exactly one translation unit whose preamble contains export module foo;. This is the *primary module interface unit* for foo (2.2).

² A declaration can be exported by use of the export keyword:

```
export int a;
export {
void f();
}
```

Imports control which namespace-scope names are visible to name lookup. Names introduced by exported declarations are visible to name lookup outside the module, in contexts that import that module. Names introduced by non-exported declarations are not.

- ³ The behavior of an entity is determined by the set of reachable declarations of that entity. Entities introduced after the preamble in a module unit are owned by that module; when such an entity is used outside that module, its reachable declarations are those that are part of the interface of the module. In particular, a class, function, template, etc. that is owned by a module always has the same semantics when viewed from outside the module. Within a module unit of the owning module, the semantic properties accumulate throughout the file. Class members and enumeration members are visible to name lookup if there is a reachable definition of the class or enumeration.
- ⁴ Exported declarations are reachable outside the module. When an entity is exported, it must be exported on its first declaration, and all exported declarations of that entity are required to precede any non-exported declaration of that entity. If an entity has no exported declarations all declarations of that entity within the interface of the module are considered reachable.
- ⁵ Declarations in the module interface (excluding those with internal linkage) are visible and reachable in implementation units of the same module, regardless of whether they are exported.

2.2 Module partitions

[merged.part]

- ¹ A complete module can be defined in a single source file. However, the design, nature, and size of a module may warrant dividing both the implementation and the interface into multiple files. Module partitions provide facilities to support this.
- ² The module interface may be split across multiple files, if desired. Such files are called *module interface partitions*, and are introduced by a module declaration containing a colon:

```
export module foo:part;
```

- ³ Module partitions behave logically like distinct modules, except that they share ownership of contained entities with the module that they form part of. This allows an entity to be declared in one partition and defined in another, which may be necessary to resolve dependency cycles. It also permits code to be moved between partitions of a module with no impact on ABI.
- ⁴ The primary module interface unit for a module is required to transitively import and re-export all of the interface partitions of the module.
- ⁵ When the implementation of a module is split across multiple files, it may be desirable to share declarations between the implementation units without including them in the module interface unit, in order to avoid all consumers of the module having a physical dependency on the implementation details. (Specifically, if the implementation details change, the module interface and its dependencies should not need to be rebuilt.) This is made possible by *module implementation partitions*, which are module partitions that do not form part of the module interface:

module foo:part;

- ⁶ Module implementation partitions cannot contain exported declarations; instead, all declarations within them are visible to other translation units in the same module that import the partition. [*Note:* Exportation only affects which names and declarations are visible outside the module. — *end note*]
- ⁷ Module implementation partitions can be imported into the interface of a module, but cannot be exported.
- ⁸ Module interface partitions and module implementation partitions are collectively known as *module partitions*. Module partitions are an implementation detail of the module, and cannot be named outside the module. To emphasize this, an import declaration naming a module partition cannot be given a module name, only a partition name:

module	foo;	
import	:part;	// imports foo:part
import	<pre>bar:part;</pre>	// syntax error
import	<pre>foo:part;</pre>	// syntax error

2.3 Support for non-modular code

[merged.nonmodular]

[merged.legacy.frag]

¹ This proposal provides several features to support interoperation between modular code and traditional non-modular code.

2.3.1 Global module fragment

¹ The merged proposal permits Modules TS-style global module fragments, with the module; introducer proposed in P0713R1 and approved by EWG:

module;
#include "some-header.h"
export module foo;
// ... use declarations and macros from some-header.h ...

- ² Only **#includes** are permitted to appear in the global module fragment, but there are no special restrictions on the contents of the **#included** file.
- ³ Declarations from code in the global module fragment are not owned by the module, and are not reachable from outside the module by default. Instead, such declarations become reachable if they are referred to by an exported declaration (or transitively if they are referred to by another reachable declaration). Two important special cases are that an **export using** declaration exports both the nominated name and all reachable declarations of that name, and an exported function declaration exports all reachable declarations of its return type:

```
<sup>4</sup> Declarations within a legacy header unit are reachable only if the legacy header unit is imported. (There is
  no special rule for declarations that are referred to by an exported declaration.)
           Module use from non-modular code
```

[merged.nonmodular.use]

Modules and legacy header units can be imported into non-modular code. Such imports can appear anywhere, 1 and are not restricted to a preamble. This permits "bottom-up" modularization, whereby a library switches to providing only a modular interface and defining its header interface in terms of the modular interface. Headers imported as legacy header units are treated as non-modular code in this regard.

¹ The merged proposal also permits Atom-style legacy header units, which are introduced by a special import

² The named header is processed as if it was a source file, the interface of the header is extracted and made available for import, and any macros defined by preprocessing the header are saved so that they can be made

³ Declarations from code in a legacy module header are not owned by any module. In particular, the same entities can be redeclared by another legacy header unit or by non-modular code. Legacy module headers

However, when a legacy header unit is re-exported, macros are not exported. Only the legacy header import

² When a **#include** appears within non-modular code, if the named header file is known to correspond to a legacy header unit, the implementation treats the **#include** as an import of the corresponding legacy header unit. The mechanism for discovering this correspondence is left implementation-defined; there are multiple viable strategies here (such as explicitly building legacy header modules and providing them as input to downstream compilations, or introducing accompanying files describing the legacy header structure) and we wish to encourage exploration of this space. An implementation is also permitted to not provide any mapping mechanism, and process each legacy header unit independently.

2.4 Templates

- 1 Template instantiations are notionally performed in "instantiation units", not within translation units that might contain imports. We must therefore specify which names are visible and which declarations are reachable in these instantiation units.
- The rules follow from a simple principle: when code at some point X triggers a template instantiation, that $\mathbf{2}$ instantiation should be able to reach (at least) the declarations that were reachable at X. Therefore, within

2.3.3

[merged.legacy.import]

module; #include "some-header.h" // defines class X and Y export module foo; export using X = ::X; // export name X; export all declarations // of X from "some-header.h"

syntax that names a header file instead of a module:

// ... use declarations and macros from some-header.h ...

can be re-exported using the regular export import syntax:

export Y f(); // export name f; export all declarations // of Y from "some-header.h"

Legacy header units 2.3.2

export module foo; import "some-header.h";

available to importers.

export module foo;

syntax can import macros.

export import "some-header.h";

5

[merged.temp]

a template instantiation, a declaration is reachable if it was reachable at one of the points where an enclosing instantiation was triggered. If that point is in the translation unit containing the point of instantiation, this includes all declarations reachable at that point; if the point is in an intervening instantiation in a module interface, only declarations that would be reachable to an importer of that module or that are visible through an import of that module are reachable. [*Note:* This only matters for entities that are not owned by a named module: for entities owned by a named module, a superset of the above properties are always reachable outside the owning module. — end note]

³ [Example:

```
export module A;
// instantiation of this template...
export template<typename T> auto f(T t, T u) {
  return t * u;
}
export module B;
import A;
import "my_complex.h";
// \dots finds declarations that are reachable here \dots
export template<typename T> auto g(T t) {
  my_complex<T> v(1, t);
  return f(v, v);
}
module C;
import B;
import "my_rational.h";
// \dots and those that are reachable here
void use() {
  g<my_rational>(1);
}
```

my_complex and my_rational are complete types within the template instantiation, even though my_complex is not a complete type in either module A or module C. — end example]

⁴ In addition to semantic properties of entities, we must determine which names are found by argument-dependent name lookup. For that purpose, we follow the Modules TS rule (subject to ongoing work on P0923) for associated entities owned by a named module and make functions visible if they are declared in that module, in the same namespace as the associated entity. For associated entities not owned by a named module, functions are visible to argument-dependent name lookup if they are declared in the same namespace as the associated entity. For associated entities not owned by a named module, functions are visible to argument-dependent name lookup if they are declared in the same namespace as the associated entity, and are visible at a point where an enclosing instantiation was triggered. [Example: In the previous example, operator* can be found by argument-dependent name lookup in the legacy header modules for "my_complex.h" and "my_rational.h". — end example]

3 Comparison to prior proposals

3.1 Changes to the Modules TS

- ¹ This section lists the ways in which valid code under the Modules TS would become invalid or change meaning in this merged proposal.
- ² A module; introducer is required prior to a global module fragment, as described in P0713R1 and approved by Evolution.
- ³ When an entity is owned by a module and is never exported, but is referenced by an exported part of the module interface, the Modules TS would export the semantic properties associated with the entity at the point of the export. If multiple such exports give the entity different semantics, the program is ill-formed:

```
export module M;
struct S;
export S f(); // S incomplete here
struct S {};
export S g(); // S complete here, error
```

Under the Atom proposal, the semantics of such entities are instead determined their the properties at the end of the module interface unit, and that is the rule used in this merged proposal. This is similar to the resolution of P0906R0 issue 1, as discussed and approved by Evolution, under which the semantic properties at the last such export are used. The difference can be observed in a module such as:

```
export module M;
struct S;
export S f();
struct S {};
```

In the P0906R0 approach, the return type of f() is incomplete in importers of M, so f() cannot be called. In this merged proposal, the return type of f() is complete because a definition of S appears within the interface unit. [*Note:* The order in which declarations appear within a module interface has no bearing on which semantic properties are exported in this merged proposal. — *end note*]

The Modules TS "attendant entities" rule is removed, because there are no longer any cases where it could apply.

- ⁴ Entities declared within extern "C" and extern "C++" within a module are no longer owned by that module. In the Modules TS, such declarations would be considered attached to the module in whose purview they appear, which means they can only be exported by one module (although they can still be redeclared in multiple modules).
- ⁵ The global module fragment can only directly contain **#include** directives, not arbitrary code.

3.2 Changes relative to the Atom proposal

- ¹ This section lists the ways in which valid code under the Atom proposal would become invalid or change meaning in this merged proposal.
- ² When multiple declarations are provided for an entity, and only some of them are declared **export**, only the semantic effects of the exported declarations are reachable outside the module. Under the Atom proposal, **export** only controls name visibility, and all semantic effects in the module interface unit (and in module partitions exported by it) are exported. The Atom rule intends to ensure that reordering declarations cannot affect the exported semantics. However, applying that change to the Modules TS would interfere with its

[vs.ts]

 \mathbf{VS}

[vs.atom]

goal to always allow modules to always be defined in a single source file. The merged rule provides both properties. The Atom rule is used for entities that are never exported.

- 3 The merged proposal supports global module fragments, which interferes with the Atom proposal's goal of making the preamble easy to identify and process with non-compiler tools. However, the benefits of the Atom approach are still available to those who choose not to put code in the global module fragment.
- Under the Atom proposal, we considered restricting the preprocessor constructs that may appear within the 4 preamble. In this merged proposal, the global module fragment is restricted to only containing **#include** directives, but there are no restrictions on the contents of the included file as such restrictions would harm the ability to put arbitrary code in the global module fragment, as required by the Modules TS's legacy header support.
- The identifiers import and module are taken as keywords by the merged proposal, rather than making them 5context-sensitive as proposed by the Atom proposal. This follows EWG's direction on this question from discussion of P0924R0.
- The Atom proposal's rule for export of namespace names has not been adopted, pending further discussion. 6 See 3.3.1.
- ⁷ The Atom rule for declaration reachability has been relaxed to allow declarations owned by modules to be considered reachable even if the owning module is not reachable through a path of imports.

Atom features not merged 3.2.1

¹ Two features of the Atom proposal were not presented at Jacksonville due to time constraints. Because these features have not been discussed in Evolution, they are not part of the merged wording. They are:

- (1.1)public import declarations. These declarations provide a mechanism to re-export the semantic properties of a module without re-exporting its introduced names. Such functionality is rendered mostly unnecessary by the more liberal reachability rule used for entities owned by modules in the merged proposal.
- (1.2)**#export** directives. These preprocessor directives provide a mechanism to export specific macros from named modules. We anticipate further discussion on this topic in the context of P0877R0 and P0955R0.

Open questions 3.3

1 While performing the merge, we encountered a few issues for which we did not reach an agreement on the superior answer and would like to solicit EWG input.

3.3.1Namespace export

¹ Under the Modules TS, all namespaces (excluding anonymous namespaces and those nested within them) that are declared in a module interface unit have external linkage and are exported. Under the Atom proposal, all such namespace names still have external linkage, but are only exported if they are either explicitly exported, or if any name within them is exported. [Note: The Atom proposal permits implementation-detail namespace names to be hidden from the interface of a module despite being declared in a module interface unit. -endnote]

 2 [*Example*:

export module M;

```
export namespace A {} // exported in Atom, TS, and merged proposal
                       // exported in Atom, TS, and merged proposal
namespace B {
  export int n;
}
                       // exported in TS and merged proposal, not in Atom
namespace C {
```

[vs.open]

[vs.open.namespace]

[vs.atom.extra]

```
int n;
}
— end example]
```

3.3.2 Lexing after import

¹ The Atom proposal introduces a change in the C++ lexing rules. After the import token, the preprocessor attempts to form a *header-name* token where possible. This permits usage of normal header names:

```
import <foo.h>; // forms <foo.h> header-name token
import "bar\baz.h"; // forms "bar\baz.h" header-name token
```

² It has been suggested that we instead require use of raw string literals for header names with escape sequences:

<pre>import R<foo.h>;</foo.h></pre>	// forms R <foo.h> token</foo.h>
<pre>import R"bar\baz.h";</pre>	// forms R"bar\baz.h" token

This avoids the need for a context-sensitive lexing rule, but introduces a new form of raw angled string literal, and has a *header-name* syntax distinct from that used by a **#include**.

3.3.3 Syntax for non-exported declarations

[vs.open.nonexport]

¹ Following the Modules TS, the syntax for making a subset of the semantic properties of an entity reachable is to omit the **export** keyword from some redeclarations:

```
export module M;
export struct S;
// ...
struct S { ... };
```

² This is not completely satisfying:

- ^(2.1) the simplest syntax is reserved for a case that is relatively rare in many code bases, and definitions may fail to be exported by accident
- (2.2) the fact that the definition of **S** is not exported is an important semantic property of the code, but the code lacks a way to express that semantic property
- (2.3) unlike other specifiers affecting the linkage of an entity, export is not inherited by redeclarations
- ^(2.4) this behavior does not extend to entities where no declaration is exported

As an alternative, an explicit syntax could be used to specify that a declaration is excluded from the module interface despite being in the module interface unit. As a possible syntax:

```
export module M;
export struct S;
export struct T;
struct U;
struct V;
// ...
struct S { ... };
                                         // definition exported
noexport struct T { ... };
                                         // definition not exported,
                                         // despite T being exported
struct U { ... };
noexport struct V { ... };
                                         // *u() has complete type in importers
export U *u();
                                        // *v () has incomplete type in importers
export V *v();
```

Part II

Wording for merging Atom into the Modules TS

[Note: The wording given here is known to be incomplete, and not up to date with the design. —end note]

1 Scope

[intro.scope]

- ¹ This document describes extensions to the C++ Programming Language (Clause 2) that introduce modules, a functionality for designating a set of translation units by symbolic name and ability to express symbolic dependency on modules, and to define interfaces of modules. These extensions include new syntactic forms and modifications to existing language semantics.
- ² ISO/IEC 14882 provides important context and specification for this document. This document is written as a set of changes against that specification. Instructions to modify or add paragraphs are written as explicit instructions. Modifications made directly to existing text from ISO/IEC 14882 use <u>underlining</u> to represent added text and strikethrough to represent deleted text.

2 Normative references

[intro.refs]

¹ The following documents are referred to in the text in such a way that some or all of their content constitutes requirements of this document. For dated references, only the edition cited applies. For undated references, the latest edition of the referenced document (including any amendments) applies.

(1.1) — ISO/IEC 14882:2017, Programming Languages – C++

ISO/IEC 14882:2017 is hereafter called the C^{++} Standard. The numbering of clauses, subclauses, and paragraphs in this document reflects the numbering in the C++ Standard. References to clauses and subclauses not appearing in this document refer to the original, unmodified text in the C++ Standard.

3 Terms and definitions [intro.defs]

No terms and definitions are listed in this document.

ISO and IEC maintain terminological databases for use in standardization at the following addresses:

- ISO Online browsing platform: available at https://www.iso.org/obp
- IEC Electropedia: available at http://www.electropedia.org

4 General

4.1 Implementation compliance

¹ Conformance requirements for this document are those defined in ISO 14882:2017, 4.1 except that references to the C++ Standard therein shall be taken as referring to the document that is the result of applying the editing instructions. Similarly, all references to the C++ Standard in the resulting document shall be taken as referring to the resulting document itself. [*Note:* Conformance is defined in terms of the behavior of programs. — end note]

4.2 Acknowledgments

¹ This document is based, in part, on the design and implementation described in the paper P0142R0 "A Module System for C++".

[intro.compliance]

[intro]

[intro.ack]

5 Lexical conventions

5.1 Separate translation

Modify paragraph 5.1/2 as follows

2 [*Note:* Previously translated translation units and instantiation units can be preserved individually or in libraries. The separate translation units of a program communicate (6.5) by (for example) calls to functions whose identifiers have external <u>or module</u> linkage, manipulation of objects whose identifiers have external <u>or module</u> linkage, or manipulation of data files. Translation units can be separately translated and then later linked to produce an executable program (6.5). —*end note*]

5.2 Phases of translation

[lex.phases]

Modify bullet 7 of paragraph 5.2/1 as follows:

7. White-space characters separating tokens are no longer significant. Each preprocessing token is converted into a token (5.6). The resulting tokens are syntactically and semantically analyzed and translated as a translation unit. [*Note:* The process of analyzing and translating the tokens may occasionally result in one token being replaced by a sequence of other tokens (17.2). —*end note*] It is implementation-defined whether the source for

Before	
module interface units for modules	J
After	
module units	
on which the current translation unit has an interface dependency $(10.7.3)$ is required to	
on which the current translation unit has an interface dependency (10.7.3) is required to available. [Note: Source files, translation units and translated translation units need n	

<u>available</u>. [*Note:* Source files, translation units and translated translation units need not necessarily be stored as files, nor need there be any one-to-one correspondence between these entities and any external representation. The description is conceptual only, and does not specify any particular implementation. -end note]

Add new paragraphs as follows:

- 2 The result of processing a translation unit from phases 1 through 7 is a directed graph called the *abstract semantics graph* of the translation unit:
 - Each vertex, called a *declset*, is a citation (10.7.3), or a collection of non-local declarations and redeclarations (Clause 10) declaring the same entity or other non-local declarations of the same name that do not declare an entity.
 - A directed edge (D_1, D_2) exists in the graph if and only if the declarations contained in D_2 declare an entity mentioned in a declaration contained in D_1 .

The abstract semantics graph of a module is

Before

the subgraph of the abstract semantics graph of its module interface unit generated by the declasets the declarations of which are in the purview of that module interface unit.

§ 5.2



[lex.separate]

After

the subgraph of the abstract semantics graph of its module interface units generated by the declations of which are in the purview of those module interface units.

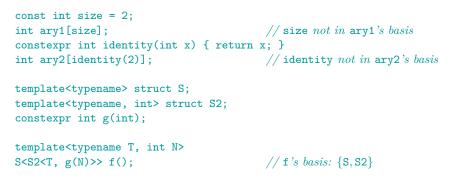
[*Note:* The abstract semantics graphs of modules, as appropriately restricted (10.7.6), are used in the processing of *module-import-declarations* (10.7.3) and module implementation units. — *end note*]

- 3 An entity is *mentioned* in a declaration *D* if that entity is a member of the *basis* of *D*, a set of entities determined as follows:
 - If *D* is a *namespace-definition*, the basis is the union of the bases of the *declarations* in its *namespace-body*.
 - If *D* is a nodeclspec-function-declaration,
 - if D declares a contructor, the basis is the union of the type-bases of the parameter types
 - if D declares a conversion function, the basis is the type-basis of the return type
 - otherwise, the basis is empty.
 - If *D* is a *function-definition*, the basis is the type-basis of the function's type
 - If D is a simple-declaration
 - if *D* declares a *typedef-name*, the basis is the type-basis of the aliased type
 - if *D* declares a variable, the basis is the type-basis of the type of that variable
 - if *D* declares a function, the basis is the type-basis of the type of that function
 - if *D* defines a class type, the basis is the union of the type-bases of its direct base classes (if any), and the bases of its *member-declarations*.
 - otherwise, the basis is the empty set.
 - If *D* is a *template-declaration*, the basis is the union of the basis of its *declaration*, the set consisting of the entities (if any) designated by the default template template arguments, the default non-type template arguments, the type-bases of the default type template arguments. Furthermore, if *D* declares a partial specialization, the basis also includes the primary template.
 - If *D* is an *explicit-instantiation* or an *explicit-specialization*, the basis includes the primary template, and all the entities in the basis of the *declaration* of *D*.
 - If D is a *linkage-specification*, the basis is the union of all the bases of the *declarations* contained in D.
 - If *D* is a *namespace-alias-definition*, the basis is the singleton consisting of the namespace denoted by the *qualified-namespace-specifier*.
 - If *D* is a *using-declaration*, the basis is the union of the bases of all the declarations introduced by the *using-declarator*.
 - If *D* is a *using-directive*, the basis is the singleton consisting of the norminated namespace.
 - If *D* is an alias-declaration, the basis is the type-basis of its defining-type-id.
 - Otherwise, the basis is empty.

The *type-basis* of a type T is

- If T is a fundamental type, the type-basis is the empty set.
- If *T* is a cv-qualified type, the type-basis is the type-basis of the unqualified type.
- If T is a member of an unknown specialization, the type-basis is the type-basis of that specialization.
- If T is a class template specialization, the type-basis is the union of the set consisting of the primary template and the template template arguments (if any) and the non-dependent non-type template arguments (if any), and the type-bases of the type template arguments (if any).

- If T is a class type or an enumeration type, the type-basis is the singleton $\{T\}$.
- If T is a reference to U, or a pointer to U, or an array of U, the type-basis is the type-basis of U.
- If T is a function type, the type-basis is the union of the type-basis of the return type and the type-bases of the parameter types.
- If T is a pointer to data member of a class X, the type-basis is the union of the type-basis of X and the type-basis of member type.
- If *T* is a pointer to member function type of a class *X*, the type-basis is the union of the type-basis of *X* and the type-basis of the function type.
- Otherwise, the type-basis is the empty set.
- 4 [*Note:* The basis of a declaration includes neither non-fully evaluated expressions nor entities used in those expressions. [*Example:*



-end example] -end note]

After

5.4 Preprocessing tokens

Modify bullet 3 of paragraph 5.4/3 as follows:

Otherwise, the next preprocessing token is the longest sequence of characters that could constitute a preprocessing token, even if that would cause further lexical analysis to fail, except that a *header-name* (5.8) is only formed when the previous preprocessing token was lexically identical to the *identifier* import, or within a #include directive (19.2).

5.11 Keywords

[lex.key]

[lex.pptoken]

In 5.11, add these two keywords to Table 5 in paragraph 5.11/1: <u>module</u> and <u>import</u>. Modify note in paragraph 5.11/1 as follows:

1 ...

[*Note:* The export and register keywords are is unused but are is reserved for future use. — *end note*]

[basic]

6 Basic concepts

Modify paragraph 6/3 as follows:

3 An *entity* is a value, object, reference, function, enumerator, type, class member, bit-field, template, template specialization, namespace, module, or parameter pack.

Modify paragraph 6/4 as follows:

4 A name is a use of an identifier (5.10), operator-function-id (16.5), literal-operator-id (16.5.8), conversion-function-id (15.3.2), or template-id (17.2), or module-name (10.7) that denotes an entity or label (9.6.4, 9.1).

Add a sixth bullet to paragraph 6/8 as follows:

- they are *module-names* composed of the same dotted sequence of *identifiers*.

6.1 Declarations and definitions

[basic.def]

Modify paragraph 6.1/1 as follows:

1 A declaration (Clause 10) may introduce one or more names into a translation unit or redeclare names introduced by previous declarations. If so, the declaration specifies the interpretation and attributessemantic properties of these names. [...]

Append the following two bullets to paragraph 6.1/2:

- 2 A declaration is a *definition* unless
 - ...
 - it is an explicit specialization (17.7.3) whose *declaration* is not definition.
 - it is a module-import-declaration,
 - it is a proclaimed-ownership-declaration.

[Example:

Before

```
import std.io;
export module M;
export struct Point {
    int x;
    int y;
};
```

// make names from std.io available
// toplevel declaration for M
// define and export Point

After

```
export module M;
import std.io;
export struct Point {
    int x;
    int y;
};
```

// toplevel declaration for M
// make names from std.io available
// define and export Point

-end example]

6.2 One-definition rule

[basic.def.odr]

Replace paragraph 6.2/1 with:

1 <u>A variable, function, class type, enumeration type, or template shall not be defined where a prior</u> <u>definition is reachable</u>

Before		
<u>(6.4).</u>		
After		
<u>(10.7.6).</u>		

Modify opening of paragraph 6.2/6 as follows

6 There can be more than one definition of a class type (Clause 12), enumeration type (10.2), inline function with external <u>or module</u> linkage (10.1.6), inline variable with external <u>or module</u> linkage (10.1.6), class template (Clause 17), non-static function template (17.5.6), static data member of a class template (17.5.1.3), member function of a class template (17.5.1.1), or template specialization for which some template parameters are not specified (17.7, 17.5.5) in a program provided that each definition appears in a different translation unit <u>no prior definition</u> is reachable

Before	
<u>(6.4)</u>	
After	
<u>(10.7.6)</u>	

at the point where a definition appears, and provided the definitions satisfy the following requirements.

Before

For an entity with an exported declaration, there shall be only one definition of that entity; a diagnostic is required only if the abstract semantics graph of the module contains a definition of the entity. [*Note:* If the definition is not in the interface unit, then at most one module unit can have and make use of the definition. —*end note*]

After

For an entity with an exported declaration, there shall be only one definition of that entity; no diagnostic is required unless a prior definition is reachable at a point where a later definition appears. [*Note:* If the definition is in a module implementation unit, then the definition will only be reachable in that translation unit. —*end note*]

Given such an entity named D defined in more than one translation unit, then

[basic.scope]

[basic.scope.pdecl]

6.3 Scope

6.3.2 Point of declaration

Add a new paragraph 6.3.2/13 as follows:

13 The point of declaration of a module is immediately after the *module-name* in a *module-declaration*.

6.3.6 Namespace scope

From end-user perspective, there are really no new lookup rules to learn. The "old" rules are the "new" rules, with appropriate adjustment in the definition of "associated entities."

Modify paragraph 6.3.6/1 as follows:

1 The declarative region of a namespace-definition is its namespace-body. Entities declared in a namespace-body are said to be members of the namespace, and names introduced by these declarations into the declarative region of the namespace are said to be *member names* of the namespace. A namespace member name has namespace scope. Its potential scope includes its namespace from the name's point of declaration (6.3.2) onwards; and for each using-directive (10.3.4) that nominates the member's namespace, the member's potential scope includes that portion of the potential scope of the using-directive that follows the member's point of declaration.

Before

If a name X (not having internal linkage) is declared in a namespace N in the purview of the module interface unit of a module M, the potential scope of X includes the portion of the namespace N in the purview of every module implementation unit of M and, if the name X is exported, in every translation unit that imports M after a module-import-declaration nominating M.

After

If a translation unit M is imported into a translation unit N, the potential scope of a name X declared with namespace scope in M is extended to include the portion of the corresponding namespace scope in N following the first module-import-declaration in Nthat directly or indirectly nominates M if

- X does not have internal linkage, and
- X is declared after the module-declaration in M, and
- either *M* and *N* are part of the same module or *X* is exported.

[Example:

```
// Translation unit #1
export module M;
export int sq(int i) { return i*i; }
```

```
// Translation unit \#2
import M;
int main() { return sq(9); } // OK: 'sq' from module M
```

-end example]

[basic.scope.namespace]

6.4 Name lookup

Modify paragraph 6.4/1 as follows:

1 The name lookup rules apply uniformly to all names (including *typedef-names* (10.1.3), *namespace-names* (10.3), and *class-names* (12.1)) wherever the grammar allows such names in the context discussed by a particular rule. Name lookup associates the use of a name with a set of declarations (6.1) or citations (10.7.3) of that name. For all intent and purposes of further semantic processing requiring declarations, a citation is replaced with the declarations contained in its declset. [...] Only after name lookup, function overload resolution (if applicable) and access checking have succeeded are the attributessemantic properties introduced by the name's declaration used further in the expression processing (Clause 8).

Before

Add new paragraph 6.4/5 as follows:

5 <u>A declaration is *reachable* from a program point if it can be found by unqualified name</u> lookup in its scope.

6.4.2 Argument-dependent name lookup

[basic.lookup.argdep]

Modify paragraph 6.4.2/2 as follows:

- 2 For each argument type T in the function call, there is a set of zero or more *associated name-spaces* (10.3) and a set of zero or more *associated classes entities* (other than namespaces) to be considered. The sets of namespaces and classes entities are determined entirely by the types of the function arguments (and the namespace of any template template argument). Typedef names and *using-declarations* used to specify the types do not contribute to this set. The sets of namespaces and classes entities are determined in the following way:
 - If T is a fundamental type, its associated sets of namespaces and <u>elasses</u> <u>entities</u> are both empty.
 - If T is a class type (including unions), its associated classes entities are the class itself; the class of which it is a member, if any; and its direct and indirect base classes. Its associated namespaces are the innermost enclosing namespaces of its associated classes entities. Furthermore, if T is a class template specialization, its associated namespaces and classes entities also include: the namespace and classes entities associated with the types of the template arguments provided for template type parameters (excluding template template arguments); the templates used as template template arguments; the namespaces of which any template template arguments are members; and the classes of which any member template used as template template arguments are members. [Note: Non-type template arguments do not contribute to the set of associated namespaces. —end note]
 - If T is an enumeration type, its associated namespace is the innermost enclosing namespace of its declaration, and its associated entities are T, and, if. If it is a class member, its associated class is the member's class; else it has no associated class.
 - If T is a pointer to U or an array of U, its associated namespaces and $\frac{elasses}{entities}$ are those associated with U.
 - If T is a function type, its associated namespaces and <u>classes entities</u> are those associated with the function parameter types and those associated with the return type.
 - If T is a pointer to a data member of class X, its associated namespaces and elasses entities are those associated with the member type together with those associated with X.

If an associated namespace is an inline namespace (10.3.1), its enclosing namespace is also included in the set. If an associated namespace directly contains inline namespaces, those

[basic.lookup]

inline namespaces are also included in the set. In addition, if the argument is the name or address of a set of overloaded functions and/or function templates, its associated elasses entities and namespaces are the union of those associated with each of the members of the set, i.e., the elasses entities and namespaces associated with its parameter types and return type. Additionally, if the aforementioned set of overloaded functions is named with a *template-id*, its associated elasses entities and namespaces also include those of its type *template-arguments* and its template *template-arguments*.

Modify paragraph 6.4.2/4 as follows:

- 4 When considering an associated namespace, the lookup is the same as the lookup performed when the associated namespace is used as a qualifier (6.4.3.2) except that:
 - Any using-directives in the associated namespace are ignored.
 - Any namespace-scope friend declaration functions or friend function templates declared in associated classes in the set of associated entities are visible within their respective namespaces even if they are not visible during an ordinary lookup (14.3).
 - All names except those of (possibly overloaded) functions and function templates are ignored.
 - In resolving dependent names (17.6.4), any function or function template that is owned by a named module M (10.7), that is declared in

Before	
the	
After	
<u>a</u>	

module interface unit of M, and that has the same innermost enclosing non-inline namespace as some entity owned by M in the set of associated entities, is visible within its namespace even if it is not exported.

6.5 Program and linkage

Change the definition of *translation-unit* in paragraph 6.5/1 to:



[basic.link]



Insert a new bullet between first and second bullet of paragraph 6.5/2:

 When a name has *module linkage*, the entity it denotes can be referred to by names from other scopes of the same module unit (10.7.1) or from scopes of other module units of that same module.

Modify bullet (3.2) of paragraph 6.5/3 as follows:

— a non-inline <u>non-exported</u> variable of non-volatile const-qualified type that is neither explicitly declared extern nor previously declared to have external or module linkage; or

Modify paragraph 6.5/4 as follows:

- 4 An unnamed namespace or a namespace declared directly or indirectly within an unnamed namespace has internal linkage. All other namespaces have external linkage. A name having namespace scope that has not been given internal linkage above has the same linkage as the enclosing namespace if itand that is the name of
 - a variable; or
 - a function; or
 - a named class (Clause 12), or an unnamed class defined in a typedef declaration in which the class has the typedef name for linkage purposes (10.1.3); or
 - a named enumeration (10.2), or an unnamed enumeration defined in a typedef declaration in which the enumeration has the typedef name for linkage purposes (10.1.3); or
 - a template-

Before

has the same linkage as the enclosing namespace if

- said namespace has internal linkage, or
- the name is exported (10.7.2), or is declared in a *proclaimed-ownership-declaration*, or is not being declared in the purview of a named module (10.7.1);

otherwise, the name has module linkage.

After

has its linkage determined as follows:

- if the enclosing namespace has internal linkage, the name has internal linkage;
- otherwise, if the declaration of the name is attached to a named module, is not exported (10.7.2), and is not declared in a *proclaimed-ownership-declaration* or a *linkage-specification*, the name has module linkage;
- otherwise, the name has external linkage.

Modify 6.5/6 as follows:

6 The name of a function declared in block scope and the name of a variable declared by a block scope extern declaration have linkage. If there is a visible declaration of an entity with linkage having the same name and type, ignoring entities declared outside the innermost enclosing namespace scope, the block scope declaration declares that same entity and receives the linkage of the previous declaration.

Before

If that entity was exported by an imported module or if the containing block scope is in the purview of a named module, the program is ill-formed.

If there is more than one such matching entity, the program is ill-formed. Otherwise, if no matching entity is found, the block scope entity receives external linkage.

After

In either case, if the declared entity would be owned by a named module, the program is ill-formed.

Modify paragraph 6.5/9 as follows:

- 9 Two names that are the same (Clause 9) and that are declared in different scopes shall denote the same variable, function, type, template or namespace if
 - both names have external or module linkage and are declared in declarations attached to the same module², or else both names have internal linkage and are declared in the same translation unit; and
 - both names refer to members of the same namespace or to members, not by inheritance, of the same class; and
 - when both names denote functions, the parameter-type-lists of the functions (11.3.5) are identical; and
 - when both names denote function templates, the signatures (17.5.6.1) ar the same.

If two declarations declaring entities (other than namespaces) and attached to different modules introduce two names that are the same and that both have external linkage, the program is ill-formed; no diagnostic required. [*Note: using-declarations*, typedef declarations, and *alias-declarations* do not declare entities, but merely introduce synonyms. Similarly, *using-directives* do not declare entities, either. —*end note*]

6.6 Start and termination

6.6.1 main function

[basic.start] [basic.start.main]

Modify paragraph 6.6.1/1 as follows:

1 A program shall contain a global function called main

Before

declared in the purview of the global module.

²⁾ This provision supports implementations where exported entities in different modules have different implementation symbols. Conversely, for other implementations, exported entities have the same implementation symbols regardless of in which module they are declared. Such implementations are supported for the time being by disallowing all situations where the same names with external linkage might appear from different modules.

After

owned by the global module.

[dcl.dcl]

10 Declarations

Add new alternatives to *declaration* in paragraph 10/1 as follows

declaration:

block-declaration nodeclspec-function-declaration function-definition template-declaration explicit-instantiation explicit-specialization linkage-specification namespace-definition empty-declaration attribute-declaration <u>export-declaration</u> <u>module-import-declaration</u> proclaimed-ownership-declaration

10.1 Specifiers

10.1.2 Function specifiers

Add a new paragraph 10.1.2/7 as follows:

7 An exported inline function shall be defined in the same translation unit containing its export declaration. [*Note:* There is no restriction on the linkage (or absence thereof) of entities that the function body of an exported inline function can reference. A constexpr function (10.1.5) is implicitly inline. —*end note*]

10.1.6 The inline specifier

Modify paragraph 10.1.6/6 as follows

6 <u>Some definition for Aan inline function or variable shall be defined reachable</u> in every translation unit in which it is odr-used and the function or variable shall have exactly the same definition in every case (6.5). [*Note:* A call to the inline function or a use of the inline variable may be encountered before its definition appears in the translation unit. —*end note*] If the definition of a function or variable appears in a translation unit before its first declaration as inline, the program is ill-formed. If a function or variable with external <u>or module</u> linkage is <u>declared reachable</u> via an inline <u>declaration</u> in one translation unit, it shall be <u>declared reachable</u> via <u>an</u> inline <u>declaration</u> in all translation units in which it <u>appearsis reachable</u>; no diagnostic is required. An inline function or variable with external <u>or module</u> linkage shall have the same address in all translation units. [*Note:* A static local variable in an inline function with external <u>or module</u> linkage always refers to the same object. A type defined within the body of an inline function with external or module linkage is the same type in every translation unit. —*end note*]

10.3 Namespaces

[basic.namespace]

Modify paragraph 10.3/1 as follows:

1 A namespace is an optionally-named declarative region. The name of a namespace can be used to access entities declared in that namespace; that is, the members of the namespace. Unlike

§ 10.3

[dcl.spec] [dcl.fct.spec]

[dcl.inline]

27

other declarative regions, the definition of a namespace can be split over several parts of one or more translation units. A namespace with external linkage is always exported regardless of whether any of its *namespace-definitions* is introduced by export. [*Note:* There is no way to define a namespace with module linkage. —*end note*] [*Example:*

```
export module M;
namespace N { // N has external linkage and is exported
}
```

```
-end example]
```

10.3.3 The using declaration

[namespace.udecl]

[dcl.module]

[dcl.module.unit]

Modify paragraph 10.3.3/1 as follows:

1 Each using-declarator in a using-declaration introduces a set of declarations and citations into the declarative region in which the using-declaration appears. The set of declarations and citations introduced by the using-declarator is found by performing qualified name lookup (6.4.3, 13.2) for the name in the using-declarator, excluding functions that are hidden as described below. If the using-declarator does not name a constructor, the unqualified-id is declared in the declarative region in which the using-declaration appears as a synonym for each declaration or citation introduced by the using-declarator. [...]

Add a new subclause 10.7 titled "Modules" as follows:

10.7 Modules

10.7.1 Module units and purviews



After

module-partition: : module-name-qualifier-seq_{opt} identifier

```
module-name-qualifier-seq:
module-name-qualifier .
module-name-qualifier-seq identifier .
```

```
module-name-qualifier:
identifier
```

1 A *module unit* is a translation unit that contains a *module-declaration*. A *named module* is the collection of module units with the same *module-name*.

Before

A translation unit shall not contain more than one module-declaration.

A *module-name* has external linkage but cannot be found by name lookup.

2 A module interface unit is a module unit whose module-declaration contains the export keyword; any other module unit is a module implementation unit.

Before

A named module shall contain exactly one module interface unit.

After

A named module shall contain exactly one module interface unit with no *module-partition*, known as the *primary module interface unit* of the module.

After

3 A module partition is a module unit whose module-declaration contains a module-partition. A named module shall not contain multiple module partitions with the same sequence of *identifiers* in their *module-partition*. All module partitions of a module that are module interface units shall be directly or indirectly exported by the primary module interface unit (10.7.4). No diagnostic is required for a violation of these rules. [*Note:* Module partitions can only be imported by other module units in the same module. The division of a module into module units is not visible outside the module. —end note]

```
After
4 [Example:
    // TU 1
    export module A;
    export import :Foo;
    export int baz();
    // TU 2
    export module A:Foo;
    import :Internals;
    export int foo() { return 2 * (bar() + 1); }
    // TU 3
    module A:Internals;
    int bar();
    // TU 4
    module A:
    import :Internals;
    int bar() { return baz() - 10; }
    int baz() { return 30; }
  Module A contains four translation units:

    a primary module interface unit,

     - a module partition A:Foo, which is a module interface unit forming part of the
        interface of module A.
     — a module partition A: Internals, which does not contribute to the external interface
        of module A, and
     — an implementation module unit providing a definition of bar and baz, which cannot
        be imported because it does not have a partition name.
   —end example]
```

- 5 A module unit purview starts at the module-declaration and extends to the end of the translation unit. The *purview* of a named module M is the set of module unit purviews of M's module units.
- 6 The *global module* is the collection of all declarations not in the purview of any module. By extension, such declarations are said to be in the purview of the global module. [*Note:* The global module has no name, no module interface unit, and is not introduced by any *module declaration.* —*end note*]
- 7 A *module* is either a named module or the global module.

Before

A *proclaimed-ownership-declaration* is *attached* to the module it nominates; any other declaration is attached to the module in whose purview it appears.

After

A declaration is *attached* to a module determined as follows:

- If the declaration is of a replaceable global allocation or deallocation function (21.6.2.1, 21.6.2.2), it is attached to the global module.
- Otherwise, if the declaration is a *namespace-declaration* with external linkage, it is attached to the global module.
- Otherwise, if the declaration is within a *proclaimed-ownership-declaration*, it is attached to the module nominated by the *proclaimed-ownership-declaration*.
- Otherwise, if the declaration is within a *linkage-specification*, it is attached to the global module.
- Otherwise, the declaration is attached to the module in whose purview it appears.

8

Before

For a namespace-scope declaration D of an entity (other than a namespace), if D is within a *proclaimed-ownership-declaration* for a module X, the entity is said to be *owned* by X. Otherwise, if D is the first declaration of that entity, then that entity is said to be *owned* by the module in whose purview D appears.

After

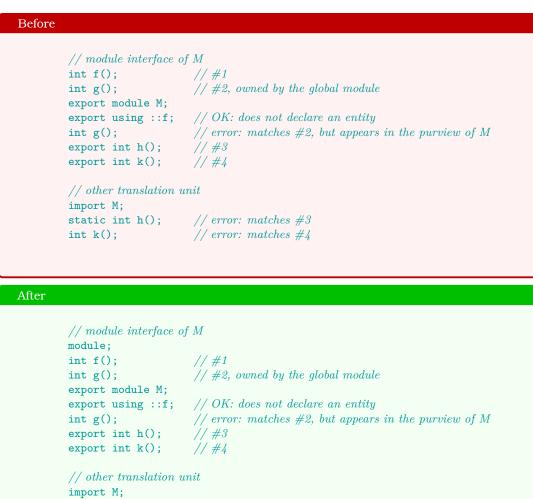
An entity introduced at namespace scope is *owned* by the module to which its first declaration is attached.

9 If a declaration attached to some module matches (according to the redeclaration rules) a reachable declaration

Before		
from		
After		

attached to

a different module, the program is ill-formed. [Example:



static int h(); // error: matches #3
int k(); // error: matches #4

-end example]

10

Before

The subgraph of the abstract semantics graph G of a module M generated by the nodes of G, excluding those introducing names with internal linkage, is available to name lookup in the purview of every module implementation unit of M. The declasets made available by the *module-import-declarations* in the purview of the module interface unit of M are also available to name lookup in the purview of all module implementation units of M.

After		
A module-declaration that contains neither export nor a module-partition implicitly imports the primary module interface unit of the module as if by a module-import-declaration. [Example:		
<pre>// TU 1 export module B; import :Y; int n = y();</pre>	// OK, does not create interface dependency cycle	
<pre>// TU 2 module B:X; int &a = n; import B; int &b = n;</pre>	// does not implicitly import B // error: n not visible here // OK	
<pre>// TU 3 module B:Y; int y();</pre>	// does not implicitly import B	
<pre>// TU 4 module B; int &c = n; —end example]</pre>	// implicitly imports B // OK	

10.7.2 Export declaration

[dcl.module.interface]

export-declaration: export declaration export { declaration-seq_{opt} }

- 1 An *export-declaration* shall only appear at namespace scope and only in the purview of a module interface unit. An *export-declaration* shall not appear directly or indirectly within an unnamed namespace. An *export-declaration* has the declarative effects of its *declaration* or its *declaration-seq* (if any). An *export-declaration* does not establish a scope and shall not contain more than one export keyword. The *interface* of a module M is the set of all *export-declarations* in its purview.
- 2 In an *export-declaration* of the form

export declaration

the *declaration*

Before

shall be a module-import-declaration, or it

shall declare at least one name, and if that declaration declares an entity, the *decl-specifier-seq* (if any) of the *declaration* shall not contain static. The *declaration* shall not be an *unnamed-namespace-definition* or a *proclaimed-ownership-declaration*. [*Example:*

Before

```
export int x;  // error: not in the purview of a module interface unit
export module M;
namespace {
    export int a;  // error: export within unnamed namespace
}
export static int b;  // error: b explicitly declared static.
export int f();  // OK
export namespace N { } // OK
export using namespace N; // error: does not declare a name
```

After

```
module;
export int x;  // error: not in the purview of a module interface unit
export module M;
namespace {
    export int a;  // error: export within unnamed namespace
}
export static int b;  // error: b explicitly declared static.
export int f();  // OK
export namespace N { }  // OK
export using namespace N; // error: does not declare a name
```

-end example]

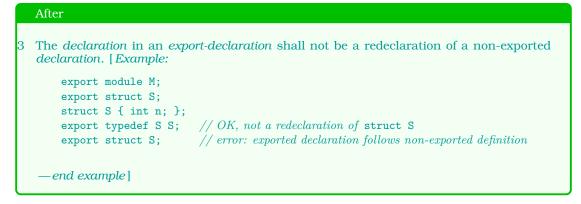
If the *declaration* is a *using-declaration* (10.3.3), any entity to which the *using-declarator* ultimately refers shall have been introduced with a name having external linkage. [*Example:*

```
int f() // f has external linkage
export module M;
export using ::f; // OK
struct S;
export using ::S; // error: S has module linkage
namespace N {
    int h();
    static int h(int); // #1
}
export using N::h; // error: #1 has internal linkage
```

-end example]

[Note: Names introduced by typedef declarations are not so constrained. [Example:

```
export module M;
struct S;
export using T = S; // OK: exports name T denoting type S
—end example] —end note]
```



4 An export-declaration of the form

export { declaration-seq_{opt} }

is equivalent to a sequence of declarations formed by prefixing each *declaration* of the *declarationseq* (if any) with export.

5 A namespace-scope

Before

or a class-scope

declaration lexically contained in an *export-declaration*, as well as the entities and the names it introduces are said to be *exported*.

Before

The exported declarations in the interface of a module are reachable from any translation unit importing that module.

[Note: Exported names have either external linkage or no linkage; see 6.5

After

Namespace-scope names exported by a module are visible to name lookup in any translation unit importing that module; see **6.3.6**. Class and enumeration member names are visible to name lookup in any context in which a definition of the type is reachable.

-end note] [Example:

```
// Interface unit of M
export module M;
export struct X {
   void f();
   struct Y { };
};
namespace {
   struct S { };
}
export void f(S); // OK
struct T { };
```

```
export T id(T); // OK
export struct A; // A exported as incomplete
export auto rootFinder(double a) {
  return [=](double x) { return (x + a/x)/2; };
}
export const int n = 5; // OK: n has external linkage
// Implementation unit of M
module M;
struct A {
  int value;
};
// main program
import M;
int main() {
                         // OK: X and X::f are exported
 X{}.f();
                         // OK: X::Y is exported as a complete type
 X::Y y;
 auto f = rootFinder(2); // OK
  return A{45}.value; // error: A is incomplete
}
```

—end example]

6 [*Note:* Redeclaring a name in an *export-declaration* cannot change the linkage of the name (10.1.1). [*Example:*

```
// Interface unit of M
export module M;
static int f();
                            // #1
// error: #1 gives internal linkage
export int f();
struct S;
                            // #2
export struct S;
                            // error: #2 gives module linkage
namespace {
 namespace N {
    extern int x;
                           // #3
  }
}
                           // error: #3 gives internal linkage
export int N::x;
```

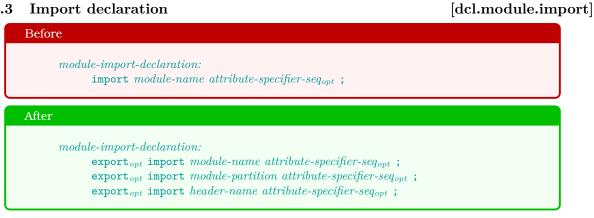
-end example] -end note]

7 Declarations in an exported *namespace-definition* or in an exported *linkage-specification* (10.5) are implicitly exported and subject to the rules of exported declarations. [*Example:*

-end example]

10.7.2

10.7.3 Import declaration



1 A module-import-declaration shall appear only at global scope, and not in a linkage-specification or proclaimed-ownership-declaration.

After

In a module unit, a *module-import-declaration* shall appear only within the *preamble*.

A module-import-declaration nominating a module M

After

imports all module interface units of M.

After

- 3 A module-import-declaration nominating a module-partition shall only appear after the module-declaration in a module unit in some module M. Such a declaration imports the so-named module-partition of M.
- 4 A module-import-declaration nominating a header-name H behaves as if it imports a synthesized legacy header unit, which is a module whose abstract semantics graph comprises the result of applying phases 1 to 7 of translation (5.2) to the source file nominated by H, and treating all declarations therein as being exported and attached to the global module. [*Note:* The legacy header unit for H is equivalent to

```
export module unique ;
export extern "C++" {
#include H
}
```

where *unique* is a *module-name* different from every *module-name* used in the program, except that the *linkage-specification* cannot be terminated by an included } token. — *end note*] Two *module-import-declarations* import the same legacy header unit if and only if their *header-names* identify the same header or source file. [*Note:* A *module-import-declaration* nominating a *header-name* is also recognized by the preprocessor, and results in macros defined at the end of phase 4 of translation of the legacy header unit being made visible as described in 19.3. —*end note*] Within a legacy header unit, certain semantic restrictions are relaxed:

- A *module-import-declaration* may appear, and is considered to be exported.
- A declaration of a name with internal linkage is permitted despite all declarations being implicitly exported. If such a name is odr-used by a translation unit outside the legacy header unit, or by an instantiation unit for a template instantiation whose point of instantiation is outside the legacy header unit, the program is illformed.

5

After

Importing a translation unit M

makes every citation and every exported declaration from the abstract semantics graph of M available, as a citation, to name lookup in the current translation unit, in the same namespaces and contexts as in M.

After

If M is part of the same module as the importing translation unit, importing M also makes every name declared in the purview of M that does not have internal linkage visible to name lookup in the current translation unit, in the same namespaces and contexts as in M.

Before

A *citation* for a declaration attached to a module M is a pair of M and the corresponding declset from the abstract semantics graph of M.

After

A *citation* for a declaration in a translation unit M is a pair of M and the corresponding declset from the abstract semantics graph of M.

[*Note:* The declarations in the declasets and the entities denoted by the declasets are not redeclared in the translation unit containing the *module-import-declaration*. —*end note*]

After

6 [*Note:* A module-import-declaration also makes all declarations in the purview of the module interface units of *M* reachable in the current translation unit, and may make declarations from the preamble of *M* reachable in the current translation unit, as described in 10.7.6. —end note]

[Example:

```
// Interface unit of M
export module M;
export namespace N {
   struct A { };
}
namespace N {
   struct B { };
   export struct C {
      friend void f(C) { } // exported, visible only through argument-dependent lookup
   };
}
// Translation unit 2
import M;
N::A a { };
                             // OK.
N::B b { };
                             // error: 'B' not found in N.
void h(N::C c) {
                             // OK: 'N::f' found via argument-dependent lookup
   f(c);
                             // error: 'f' not found via qualified lookup in N.
   N::f(c);
}
```

-end example]

7

Before

A module M1 has a dependency on a module M2 if any module unit of M1 contains a *module import-declaration* nominating M2. A module shall not have a dependency on itself.

After

A module implementation unit of a module M that is not a module partition shall not contain a *module-import-declaration* nominating M.

[Example:

module M; import M;

// error: cannot import M in its own unit.

-end example]

8

Before

A module M1 *has an interface dependency* on a module M2 if the module interface of M1 contains a *module-import-declaration* nominating M2, or if there exists a module M3 such that M1 has an interface dependency on M3 and M3 has an interface dependency on M2. A module

After

A translation unit *has an interface dependency* on a module unit U in module M if it is a module implementation unit of M and U is a module interface unit, or if it contains a *module-import-declaration* nominating U, or if it has an interface dependency on a module unit that has an interface dependency on U. A translation unit

shall not have an interface dependency on itself. [Example:

```
// Interface unit of M1
export module M1;
import M2;
// Interface unit of M2
export module M2;
import M3;
// Interface unit of M3
export module M3;
import M1; // error: cyclic interface dependency M3 -> M1 -> M2 -> M3
```

```
—end example]
```

Before

A translation unit has an interface dependency on a module M if it is a module implementation unit of M, or if it contains a *module-import-declaration* nominating M, or if it has an interface dependency on a module that has an interface dependency on M.

10.7.4 Module exportation

[dcl.module.export]

After

1

A *module-import-declaration* declared with export is *exported*, and shall only appear after the *module-declaration* in the *preamble* of a module interface unit.

An exported *module-import-declaration* nominating a module M2 in the purview of a module interface unit of a module M makes all exported names of M2 visible to any translation unit importing M, as if that translation unit also contains a *module-import-declaration* nominating M2. [*Note:* A module interface unit (for a module M) containing a non-exported *module-import-declaration* does not make the imported names transitively visible to translation units importing the module M. *end note*] In addition to its usual semantics, a *module-import-declaration* nominating a module M with a module interface unit containing one or more exported *module-import-declarations* also behaves as if it nominates each module nominated by an exported *module-import-declaration* in M; this may in turn lead it to be considered to nominate yet additional modules.

10.7.5 Proclaimed ownership declaration

[dcl.module.proclaim]

proclaimed-ownership-declaration: extern module module-name : declaration

- 1 A proclaimed-ownership-declaration shall only appear at namespace scope. It shall not appear directly or indirectly within an unnamed namespace. A proclaimed-ownership-declaration has the declarative effects of its declaration. The declaration shall declare at least one name, and the decl-specifier-seq (if any) of the declaration shall not contain static. The declaration shall not be a namespace-definition, an export-declaration, or a proclaimed-ownership-declaration. The declaration shall not be a defining declaration (6.1). A proclaimed-ownership-declaration nominating a module M shall not appear in the purview of M.
- 2 A *proclaimed-ownership-declaration* asserts that the entities introduced by the declaration are exported by the nominated module. [*Note:* A *proclaimed-ownership-declaration* may be used to break circular dependencies between two modules (in possibly too finely designed components.) [*Example:*

```
// TU 1
export module Ty;
extern module Sym: struct Symbol;
export struct Type {
   Symbol* decl;
   // ...
};
// TU 2
export module Sym;
extern module Ty: struct Type;
export struct Symbol {
   const char* name;
   const Type* type;
   // ...
};
```

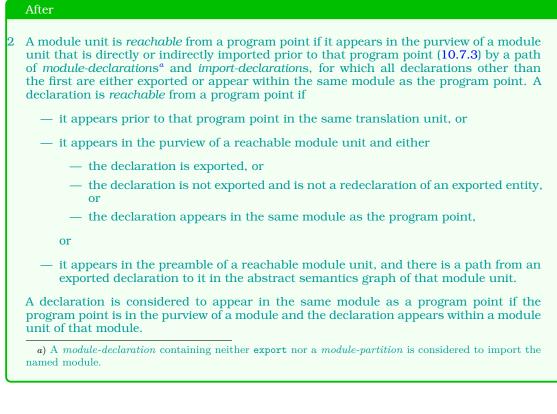
-end example] -end note]

3 The program is ill-formed, no diagnostic required, if the nominated module in the *proclaimed-ownership-declaration* does not export the entities introduced by the declaration.

10.7.6 Reachability

[dcl.module.reach]

1 When declarations from the abstract semantics graph of a module M are made available to name lookup in another translation unit TU, it is necessary to determine the interpretation of the names they introduce and their semantic properties.



3

Before

Except as noted below, the

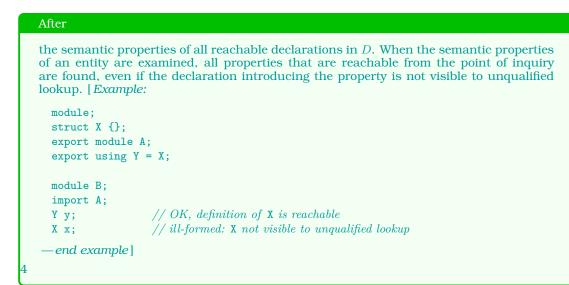
After	

The

reachable semantic properties of declset D (or of the entity, if any, denoted by that declset) of the abstract semantic graph of M from TU are

Before

- if D contains at least one exported declaration, the semantic properties cumulatively obtained in the context of the exported declaration (10.7.2) members of D in the module interface unit of M. Furthermore, if D denotes an inline function, the property that the inline function has a definition (10.1.2) is a reachable semantic property, even if that definition is not exported. Otherwise,
- the semantic properties cumulatively obtained in the context of all declaration members of D in the module interface unit of M.



[*Note:* These reachable semantic properties include type completeness, type definitions, initializers, default arguments of functions or template declarations, attributes, visibility to normal lookup,

Before

entities that are direct targets of edges emanating from D in the abstract semantics graph of $M,\,$

etc. Since default arguments are evaluated in the context of the call expression, reachable semantic properties of the corresponding parameter types apply in that context. [*Example:*

```
Before
```

```
// TU 1
struct F { int f { 42 }; };
export module M;
export using T = F;
export struct A { int i; };
export int f(int, A = { 3 });
                         // exported as incomplete type
export struct B;
                           // definition not exported
struct B {
  operator int();
};
export int g(B = B{});
export int h(int = B{}); // #1
export struct S {
  static constexpr int v(int);
};
export S j(); // S attendant entity of j()
constexpr int S::v(int x) { return 2 * x; }
// TU 2
import M;
int main() {
  Tt{};
                            // OK: reachable semantic properties of T include completeness.
  T t { }; // OK: reachable semantic properties of T incl
auto x = f(42); // OK: default argument A{3} evaluated here.
auto y = h(); // OK: completeness of B only checked at #1.
auto z = g(); // error: parameter type incomplete here.
                            // error: parameter type incomplete here.
  constexpr auto a = decltype(j())::v(3); // OK: S::v defined
                           // in the abstract semantics graph of M (10.1.2)
}
```

```
After
```

```
// TU 1
module M:B;
struct B {
                          // definition not exported
 operator int();
};
// TU 2
module;
struct F { int f { 42 }; };
export module M;
import :B;
export using T = F; // earlier definition of F now reachable
export struct A { int i; };
export int f(int, A = { 3 });
export struct B;
                          // exported as incomplete type
export int g(B = B{});
export int h(int = B{}); // \#1
export struct S {
 static constexpr int v(int);
};
export S j();
constexpr int S::v(int x) { return 2 * x; }
// TU 2
import M;
int main() {
                         // OK: reachable semantic properties of T include completeness
 T t { };
                       // OK: default argument A{3} evaluated here
  auto x = f(42);
                          // OK: completeness of B only checked at \#1
  auto y = h();
  auto z = g();
                          // error: parameter type incomplete here
  constexpr auto a = decltype(j())::v(3); // OK: S::v defined
                          // in the abstract semantics graph of M (10.1.2)
}
```

```
-end example] -end note]
```

Before

5 Within a module interface unit, it is necessary to determine that the declarations being exported collectively present a coherent view of the semantic properties of the entities they reference. This determination is based on the semantic properties of attendant entities. [*Note:* The reachable semantics properties of an entity, the declarations of which are made available via a *module-import-declaration*, are determined by its owning module and are unaffected by the importing module.

```
Before
[Example:
         // module interface of M1
         export module M1;
         export struct S { };
         // module interface of M2
         import M1;
         export module M2;
                               // #1
         export S f();
                               // #2
         export S* g();
         // elsewhere
         import M2;
                           // OK: completeness of S obtained at #1
// OK: completeness of S obtained at #2
         auto x = f();
         auto y = *g();
-end example] -end note]
```

Before

For each declaration D exported from the module interface unit of a module M, there is a set of zero or more *attendant entities* defined as follows:

- If D is a type alias declaration, then the attendant entities of D are those determined by the aliased type at the point of the declaration D.
- If D is a using-declaration, the set of attendant entities is the union of the sets of attendant entities of the declarations introduced by D at the point of the declaration.
- If D is a template declaration, the set of attendant entities is the union of the set of attendant entities of the declaration being parameterized, the set of attendant entities determined by the default type template arguments (if any), and the set consisting of the entities (if any) designated by the default template template argument, the default non-type template arguments (if any).
- if D has a type T, the set of attendant entities is the set of attendant entities determined by T at the point of declaration.
- Otherwise, the set of attendant entities is empty.

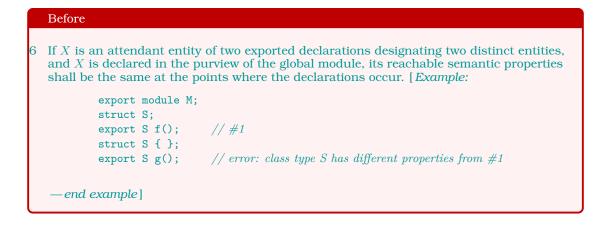
Before
The set of attendant entities determined by a type T is defined as follows (exactly one of these cases matches):
— If T is a fundamental type, then the set of attendant entities is empty.
— If T is a member of an unknown specialization, the set of attendant entities is the set of attendant entities determined by that unknown specialization.
— If T is a class type owned by M , the set of attendant entities includes T itself, the union of the sets of the attendant entities determined by its direct base classes owned by M , the sets of the attendant entities of its data members, static data member templates, member functions, member function templates, the function parameters of its constructors and constructor templates. Furthermore, if T is a class template specialization, the set of attendant entities also includes: the class template if it is owned by M , the union of the sets of attendant entities determined by the type template-arguments, the sets of the attendant entities determined by the types of the non-type template-arguments.
— If <i>T</i> is an enumeration type owned by <i>M</i> , the set of attendant entities is the singleton $\{T\}$.
— If T is a reference to U , or a pointer to U , or an array of U , the set of attendant entities is the set of attendant entities determined by U .
 If <i>T</i> is a function type, the set of attendant entities is the union of the set of atten- dant entities determined by the function parameter types and the return type.
— if T is a pointer to data member of class X , the set of attendant entities is the union of the set of attendant entities of the member type and the set of attendant entities determined by X .
— If T is a pointer to member function type of a class X , the set of attendant entities is the union of the set of attendant entities determined by X and the set of attendant entities determined by the function type.
— Otherwise, the set of attendant entities is empty.

I

```
Before
```

If a class template X is an attendant entity, then its reachable semantic properties include all the declarations of the primary class template, its partial specializations, and its explicit specializations in the containing module interface unit. If a complete class type X is an attendant entity, then its reachable semantic properties include the declarations of its nested types but not the definitions of the types denoted by those members unless those definitions are exported. Furthermore, if \overline{X} is an attendant entity of an exported declaration D, then its reachable semantic properties are restricted to those defined by the exported declarations of X (if X is introduced by an exported declaration), or by the semantic properties of X available at the point of the declaration D. [Note: If X is a complete class type that is an attendant entity, its nested types (including nested enumerations and associated enumerators) and member class templates are not considered attendant entities unless they are determined attendant entities by one of the rules above. Attendant entities allow type checking of direct member selection of an object even if that object's type isn't exported. Declarations, such as asm-declaration or aliasdeclaration or static_assert-declaration, that do not declare entities do not contribute to the set of attendant entities. —end note] [Example:

```
export module M;
       export struct Foo;
                                  // Foo exported as incomplete type
       struct Foo { };
       export using ::Foo; // OK: exports complete type Foo
       struct C { };
       struct S {
         struct B { };
         using C = ::C;
         int i : 8;
         double d { };
       1:
       export S f(); //S attendant entity of f().
       // translation unit 2
       import M;
       int main() {
         int x = sizeof(decltype(f())::B); // error: incomplete B
                                             // error: incomplete C
         int y = sizeof(decltype(f())::C);
         decltype(f()) s { };
         s.d = 3.14;
                                             // OK
                                             // error: cannot take address of bitfield
         return &s.i != nullptr;
       7
—end example]
```



12 Classes

12.2 Class members

12.2.4 Bit-fields

Modify paragraph 12.2.4/1 as follows:

1 [...] The bit-field <u>attributesemantic property</u> is not part of the type of the class member. [...]

[class.mem] [class.bit]

[class]

16 Overloading

16.5 Overloaded operators

16.5.8 User-defined literals

Modify paragraph 16.5.8/7 as follows:

7 [*Note:* Literal operators and literal operator templates are usually invoked implicitly through user-defined literals (5.13.8). However, except for the constraints described above, they are ordinary namespace-scope functions and function templates. In particular, they are looked up like ordinary functions and function templates and they follow the same overload resolution rules. Also, they can be declared inline or constexpr, they can have internal, module, or external linkage, they can be called explicitly, their addresses can be taken, etc. —*end note*]

[over]

[over.oper]

17 Templates

[temp]

Modify paragraph 17/2 as follows:

2 A *template-declaration* can appear only as a namespace scope or class scope declaration. Its <u>declaration shall not be an export-declaration or a proclaimed-ownership-declaration</u>. In a function template declaration, the last component of the *declarator-id* shall not be a *template-id*.

17.6 Name resolution

17.6.4 Dependent name resolution

Add new example to paragraph 17.6.4/1:

[Example:

```
// Header file X.h
namespace Q {
   struct X { };
}
```

// Interface unit of M1

```
After

module;

#include "X.h" // global module
namespace Q {
    void g_impl(X, X);
    }
    export module M1;
    export template<typename T>
    void g(T t) {
        g_impl(t, Q::X{ }); // #1: ADL in definition context finds Q::g_impl
    }
```



<pre>#include " import M1;</pre>		
<pre>export modu void h(Q::: g(x);</pre>		
}	//	

17.6.4

[temp.res] [temp.dep.res]

Add new paragraphs to 17.6.4:

2 [Example:

```
// Interface unit of Std
export module Std;
export template<typename Iter>
void indirect_swap(Iter lhs, Iter rhs)
{
    swap(*lhs, *rhs); // swap can be found only via ADL
}
```



After

module;

```
import Std;
export module M;
struct S { /* ...*/ };
void swap(S&, S&); // #1;
void f(S* p, S* q)
{
    indirect_swap(p, q); // instantiation finds #1 via ADL
}
```

-end example]

3 [Example:

```
// Header file X.h
struct X { /* ... */ };
X operator+(X, X);
// Module interface unit of F
export module F;
export template<typename T>
void f(T t) {
```

// Module interface unit of M

t + t;

}

After			
<pre>module;</pre>			
	<pre>#include "X.h" import F; export module M; void g(X x) { f(x);</pre>	// OK: instantiates f from F // point of instantiation: just before $g(X)$	

}

```
-end example]
```

4 [Note: [Example:

```
// Module interface unit of A
export module A;
export template<typename T>
void f(T t) {
   t + t; // #1
}
// Module interface unit of B
export module B;
import A;
export template<typename T, typename U>
void g(T t, U u) {
   f(t);
}
```

// Module interface unit of C

After

module;

```
#include <string>
                            // not in the purview of C
import B;
export module C;
export template<typename T>
void h(T t) {
   g(std::string{ }, t);
}
// Translation unit of main()
import C;
void i() {
                  // ill-formed: '+' not found at \#1
   h(0);
                  // point of instantiation of h < int >: just before 'i()'
                  // point of instantiation of g<std::string, int>: same as h<int>'s
                  // point of instantiation of f<std::string>: same as g<std::string, int>'s
}
```

—end example]

This example is ill-formed by this document. It is an open question as to how often the scenario occurs in practice, and whether to make the example well-formed or whether additional syntax will be introduced that does not involve modifying the header. —*end note*]

5 [Note: [Example:

// Module interface unit of M1

```
After
```

```
module;
```

#include <algorithm>

// Module interface unit of M2

After

module;

```
#include <locale>
struct Aux : std::ctype_base {
  operator int() const;
};
void min(Aux&, Aux&); // #2
export module M2;
import M1;
export template<typename T>
void g(T t) {
  Aux aux;
  f(aux, aux);
}
// Elsewhere, translation unit of global module
import M2;
void h() {
  g(0);
7
```

In the body of the function h, the call to g triggers a request for (implicit) instantiation of $g\leq int>$. The point of instantiation of that specialization is right before the definition of h. That instantiation, in turn, requests the implicit instantiation of $f\leqAux$, Aux>. The point of instantiation of that specialization immediately preceeds that of $g\leq int>$. In that context, the invocation of min: (a) selects std::min; and (b) invokes the implicit conversion. In particular, the declaration at #2 is not used because it is neither available in the context of definition, nor in the context of instantiation of $f\leqAux$, Aux>. However, paragraph 17.6.4.2/1 of the C++ Standard formally renders the behavior of the program undefined because the better match wasn't considered. This is a case where it is unclear if that paragraph is too broad and needs further restrictions, or if there ought to be a mechanism to consider all such functions. —end example] —end note]

17.6.4.1 Point of instantiation

[temp.point]

Replace paragraph 17.6.4.1/7 as follows:

7 The instantiation context of an expression that depends on the template arguments is the set of deelarations with external linkage declared prior to the point of instantiation of the template specialization in the same translation unit. The instantiation context of an expression that

§ 17.6.4.1

depends on template arguments is the context of a lookup at the point of instantiation of the enclosing template.

17.6.4.2 Candidate functions

[temp.dep.candidate]

Modify paragraph 17.6.4.2/1 as follows

1 ...

If the call would be ill-formed or would find a better match had the lookup within the associated namespaces considered all the function declarations with external <u>or module</u> linkage introduced in those namespaces in all translation units, not just considering those declarations found in the template definition and template instantiation contexts, then the program has undefined behavior.

[cpp]

19 Preprocessing directives

After

Modify paragraph 19/5 as follows:

5 The implementation can process and skip sections of source files conditionally, include other source files, <u>import macros from legacy header units</u>, and replace macros. These capabilities are called *preprocessing*, because conceptually they occur before translation of the resulting translation unit.

19.2 Source file inclusion

[cpp.include]

After

Add a new paragraph after 19.2/6 as follows:

7 If the header identified by the *header-name* denotes a legacy header unit, the preprocessing directive is instead replaced by the *preprocessing-tokens* import *header-name*;
How the set of headers denoting legacy header units is specified is implementation-defined.

After				
Add a new subclause 19.3 titled "Legacy header units" as follows:				
19.3 Legacy header units [cpp.module] pp-import: export_opt import_opt header-name pp-decl-suffix_opt ;				
pp-decl-suffix: pp -decl-suffix $_{opt}$ pp-decl-suffix-token pp -decl-suffix $_{opt}$ [pp-bracketed-tokens]				
<pre>pp-decl-suffix-token: any preprocessing-token other than [,], or ;</pre>				
pp-bracketed-tokens: pp-bracketed-tokens _{opt} pp-bracketed-token pp-bracketed-tokens _{opt} [pp-bracketed-tokens]				
pp-bracketed-token: any preprocessing-token other than [or]				
1 A sequence of <i>preprocessing-tokens</i> matching the form of a <i>pp-import</i> instructs the pre- processor to import macros from the legacy header unit (10.7.3) denoted by the <i>header-</i> <i>name</i> . The ; <i>preprocessing-token</i> shall not be produced by macro replacement (19.3). The <i>point of macro import</i> for a <i>pp-import</i> is immediately after the ; terminating the pre- processing preamble (see below) if the import occurs within the preprocessing preamble, and immediately after the ; terminating the <i>pp-import</i> otherwise.				
2 A <i>macro directive</i> for a macro name is a #define or #undef directive naming that macro name. An <i>exported macro directive</i> is a macro directive occuring in a legacy header unit whose macro name is not lexically identical to a keyword. A macro directive is <i>visible</i> at a source location if it precedes that source location in the same translation unit, or if it is an exported macro directive whose legacy header unit, or a legacy header unit that transitively imports it, is imported into the current translation unit by a <i>pp-import</i> whose point of macro import precedes that source location.				
3 Multiple macro directives for a macro name may be visible at the same source location. The interpretation of a macro name is determined as follows:				
 A macro directive <i>overrides</i> all macro directives for the same name that are visible at the point of the directive. 				

- A macro directive is *active* if it is visible and no visible macro directive overrides it.
- A set of macro directives is *consistent* if it consists of only #undef directives or if all
 #define directives in the set are valid as redefinitions of the same macro.

When a *preprocessing-token* matching the macro name of a visible macro directive is encountered, the set of active macro directives for that macro name shall be consistent, and semantics of the active macro directives determine whether the macro name is defined and the behavior of macro replacement. [*Note:* The relative order of *pp-imports* has no bearing on whether a particular macro definition is active. —*end note*]

After
<pre>pp-preamble: module pp-decl-suffix ; pp-preamble export_{opt} import pp-decl-suffix ;</pre>
4 The preprocessing preamble of a translation unit is a sequence of preprocessing-tokens beginning with the first module token that is neither preceded by extern (10.7.5) nor followed by ;, and ending at the last ; token such that the preprocessing preamble forms a pp-preamble. If there is no such module token, the translation unit has no preprocessing preamble. Otherwise, if there is no such pp-preamble or if an import preprocessing-token appears after the end of the preprocessing preamble, the program is ill-formed. Within the preprocessing preamble, the tokens export and import shall not be produced by macro replacement. [Note: The preamble always terminates with a semicolon token. A #if directive immediately following the end of the preamble can expand macros imported by a pp-import within the preamble; if that results in encountering additional preprocessing-tokens matching the syntax of a pp-import, the preamble is not extended to include those tokens because doing so would not form a valid preprocessing preamble. [Example:
// macros.h #define GOT_MACRO 1
<pre>// TU M module M; import "macros.h"; #if GOT MACRO</pre>
<pre>import "other.h"; #endif</pre>
The preprocessing preamble ends at the ; of the first import. As a consequence, the pro- gram is ill-formed because import "other.h"; appears after the preprocessing preamble. The preprocessing preamble cannot extend to include the second import, because if it did, the macro GOT_MACRO would not be defined in the context of the #if. — <i>end example</i>] — <i>end note</i>]