Doc No:
 N2588=08-0098

 Date:
 2008-03-17

 Reply to:
 Pete Becker

Roundhouse Consulting, Ltd. pete@versatilecoding.com

Working Draft, Standard for Programming Language C++

Note: this is an early draft. It's known to be incomplet and incorrekt, and it has lots of bad formatting.

Contents

1	Gen	eral	1
	1.1	Scope	1
	1.2	Normative references	1
	1.3	Definitions	2
	1.4	Implementation compliance	4
	1.5	Structure of this International Standard	5
	1.6	Syntax notation	5
	1.7	The C++ memory model	6
	1.8	The C++ object model	6
	1.9	Program execution	7
		Multi-threaded executions and data races	11
		Acknowledgments	13
2	Lexi	cal conventions	15
	2.1	Phases of translation	15
	2.2	Character sets	16
	2.3	Trigraph sequences	17
	2.4	Preprocessing tokens	18
	2.5	Alternative tokens	18
	2.6	Tokens	19
	2.7	Comments	19
	2.8	Header names	19
	2.9	Preprocessing numbers	20
	2.10	Identifiers	20
	2.11	Keywords	21
	2.12	Operators and punctuators	21
	2.13	Literals	22
3		c concepts	31
	3.1	Declarations and definitions	31
	3.2	One definition rule	33
	3.3	Declarative regions and scopes	35
	3.4	Name lookup	41
	3.5	Program and linkage	55

CONTENTS iv

	3.6	Start and termination	58
	3.7		60
	3.8		63
	3.9	· ·	67
			72
			74
	0.11		
4	Stan	dard conversions	75
	4.1	Lvalue-to-rvalue conversion	76
	4.2		76
	4.3		76
	4.4		76
	4.5		78
	4.6		78
	4.7		78
	4.8		78
	4.9		79
			79
			79
			80
			80
	1.13	integer conversion rank	00
5	Expr	ressions	81
	5.1		83
	5.2		87
	5.3		98
	5.4		06
	5.5		08
	5.6	Multiplicative operators	
	5.7	Additive operators	
	5.8	Shift operators	
	5.9	Relational operators	
		Bitwise AND operator	
		Bitwise exclusive OR operator	
		Bitwise inclusive OR operator	
		Logical AND operator	
			13
	5.15		14
		•	15
			16
		1	16
	5.19	Constant expressions	10
6	State	ements 1	19
J	6.1		19
			19

7	CONTENTS	CONTENTS

	6.3	Compound statement or block	119
	6.4	Selection statements	120
	6.5		122
	6.6		124
	6.7	Declaration statement	125
	6.8	Ambiguity resolution	
7	Decl	larations	129
	7.1	Specifiers	130
	7.2	Enumeration declarations	145
	7.3	Namespaces	148
	7.4	The asm declaration	162
	7.5	Linkage specifications	162
8			167
	8.1	-Jr	168
	8.2	8 ,	169
	8.3	Meaning of declarators	
	8.4	Function definitions	184
	8.5	Initializers	186
9	CI.		107
9	Clas		197
	9.1	Class names	
	9.2	Class members	
	9.3	Member functions	
	9.4	Static members	
	9.5	Unions	
	9.6	Bit-fields	
	9.7	Nested class declarations	
	9.8	Local class declarations	
	9.9	Nested type names	213
10	Dori	ived classes	215
10			216
		Member name lookup	
		<u>*</u>	222
			226
	10.4	Austract classes	220
11	Men	nber access control	229
			231
			232
		·	234
			235
			239
			240
			241

CONTENTS	CONTENTS	vi

	1.8 Nested classes	241
12	Special member functions	243
	2.1 Constructors	243
	2.2 Temporary objects	
	2.3 Conversions	
	2.4 Destructors	
	2.5 Free store	
	2.6 Initialization	
	2.7 Construction and destruction	
	2.8 Copying class objects	
	2.9 Inheriting Constructors	269
13	Overloading	273
	3.1 Overloadable declarations	273
	3.2 Declaration matching	276
	3.3 Overload resolution	
	3.4 Address of overloaded function	
	3.5 Overloaded operators	
	3.6 Built-in operators	
	Side Built in operations	
14	Templates	303
	4.1 Template parameters	304
	4.2 Names of template specializations	
	4.3 Template arguments	
	4.4 Type equivalence	
	4.5 Template declarations	
	4.6 Name resolution	
	4.7 Template instantiation and specialization	
	4.8 Function template specializations	
	4.6 Punction template specializations	339
15		379
	5.1 Throwing an exception	380
	5.2 Constructors and destructors	382
	5.3 Handling an exception	382
	5.4 Exception specifications	384
	5.5 Special functions	387
	5.6 Exceptions and access	
16	Preprocessing directives	389
10		391
	6.1 Conditional inclusion	
	6.2 Source file inclusion	392
	6.3 Macro replacement	393
		399
		399
	6.6 Pragma directive	399

vii	CONTENTS	CONTENTS

	16.7 Null directive	 		 			 	 			 		 		. 40	00
	16.8 Predefined macro names	 		 			 	 			 		 		. 40	00
	16.9 Pragma operator	 		 			 	 			 		 		. 40)1
17	Library introduction															03
	17.1 Definitions															
	17.2 Additional definitions															
	17.3 Method of description (Inform)6
	17.4 Library-wide requirements .	 		 			 	 			 		 		. 41	14
10	T 4191														40	•
19	Language support library															23
	18.1 Types															
	18.2 Implementation properties .															
	18.3 Integer types															
	18.4 Start and termination															
	18.5 Dynamic memory management															
	18.6 Type identification															
	18.7 Exception handling															
	18.8 Other runtime support	 		 			 	 			 	٠	 		. 45	50
10	Diagnostics library														46	53
17	19.1 Exception classes															
	19.1 Exception classes															
	19.2 Assertions															
	19.4 System error support															
	19.4 System error support	 	• •	 • • •			 • •	 			 	•	 	• •	. 4.	פנ
20	General utilities library														47	73
	20.1 Requirements	 		 			 	 			 		 		. 47	73
	20.2 Utility components															
	20.3 Tuples															
	20.4 Metaprogramming and type tr															
	20.5 Function objects															
	20.6 Memory															
	20.7 Date and time															
	20.7 Date and time	 	• •	 • • •	• •	• •	 • •	 			 	•	 • •	• •	. 5	1 2
21	Strings library														57	75
	21.1 Character traits	 		 			 	 			 		 		. 57	75
	21.2 String classes	 		 			 	 			 		 		. 58	31
	21.3 Class template basic_strin															
	21.4 Numeric Conversions															
	21.5 Null-terminated sequence util															
	2110 1 turn terminated sequence unit	 		 			 •	 	•	•	 	•	 •	•		
22	Localization library														61	19
	22.1 Locales	 		 			 	 			 		 		. 61	19
	22.2 Standard locale categories	 		 			 	 			 		 		. 63	34
	22.3 Standard code conversion face															
															67	

CONTENTS	CONTENTS	vii

23	Containers library		681
	23.1 Container requirements		681
	23.2 Sequence containers		701
	23.3 Associative containers		
	23.4 Unordered associative containers		
	25.4 Unordered associative containers	•	/08
24	Iterators library		783
	24.1 Iterator requirements		
	24.2 Header <iterator> synopsis</iterator>		
	24.3 Iterator primitives		
	24.4 Predefined iterators		
	24.5 Stream iterators		
	24.5 Stream tenators	•	011
25	Algorithms library		819
	25.1 Non-modifying sequence operations		830
	25.2 Mutating sequence operations		
	25.3 Sorting and related operations		
	25.4 C library algorithms		
	25.4 Chorary argonamis	•	037
26	Numerics library		859
	26.1 Numeric type requirements		859
	26.2 The floating-point environment		
	26.3 Complex numbers		
	26.4 Random number generation		
	26.5 Numeric arrays		
	26.6 Generalized numeric operations		
	26.7 C Library		
	20.7 Chibiaty	•	741
27	Input/output library		947
	27.1 Iostreams requirements		947
	27.2 Forward declarations		
	27.3 Standard iostream objects		
	27.4 Iostreams base classes		
	27.5 Stream buffers		
	27.6 Formatting and manipulators		
	27.7 String-based streams		
	27.8 File-based streams		
	27.0 The based steams	•	1020
28	Regular expressions library	1	043
	28.1 Definitions		1043
	28.2 Requirements		1044
	28.3 Regular expressions summary		
	28.4 Header < regex > synopsis		
	28.5 Namespace std::regex_constants		
	28.6 Class regex_error		
	28.7 Class template regex_traits		
		-	-001

X	CONTENTS	CONTENT

	28.8	Class template basic_regex	1059
		Class template sub_match	
		OClass template match_results	
		1Regular expression algorithms	
		2Regular expression Iterators	
	28.13	3Modified ECMAScript regular expression grammar	1085
29		· · · · · · · · · · · · · · · · · · ·	1089
		Order and Consistency	
		Lock-free Property	
		Flag Type and Operations	
	29.4	Other Types and Operations	1095
30	Thre	ead support library	1105
30		Requirements	
		Threads	
		Mutual exclusion	
		Condition variables	
	30.4	Condition variables	1120
A	Grai	mmar summary	1133
		Keywords	1133
	A.2	Lexical conventions	1133
	A.3	Basic concepts	1138
	A.4	Expressions	1138
	A.5	Statements	1142
	A.6	Declarations	1143
	A.7	Declarators	1146
	A.8	Classes	1148
	A.9	Derived classes	1149
	A.10	Special member functions	1149
	A.11	Overloading	1149
	A.12	2 Templates	1150
	A.13	Exception handling	1151
	A.14	Preprocessing directives	1151
D	T		1153
Б	ımp	lementation quantities	1133
C	Com	npatibility 1	1155
	C.1	C++ and ISO C	1155
		Standard C library	
_	C		
D		The state of the s	1171
		Increment operator with bool operand	
	D.2	static keyword	
	D.3	Access declarations	
	D.4	Implicit conversion from const strings	
	D.5	Standard C library headers	1171

CONTENTS				
	D.6	Old iostreams members		. 117
		char* streams		
	D.8	Binders		. 118
	D.9	auto_ptr		. 118
E	Univ	ersal-character-names		1189
F	Cros	s references		1191

List of Tables

1	trigraph sequences	17
2	alternative tokens	19
3		21
4	alternative representations	21
5		23
5	escape sequences	25
7	string literal concatenations	28
3	relations on const and volatile 7	12
9	simple-type-specifiers and the types they specify	‡ 1
10	relationship between operator and function call notation	32
11	conversions	
12	Library Categories)7
13	C++ Library Headers	
14	C++ Headers for C Library Facilities	
15	C++ Headers for Freestanding Implementations	
16	Language support library summary	23
17	Header <cstddef> synopsis</cstddef>	
18	Header <climits> synopsis</climits>	
19	Header <cfloat> synopsis</cfloat>	
20	Header <cstdlib> synopsis</cstdlib>	
21	Header <cstdarg> synopsis</cstdarg>	
22	Header <csetjmp> synopsis</csetjmp>	
23	Header <ctime> synopsis</ctime>	51
24	Header <csignal> synopsis</csignal>	
25	Header <cstdlib> synopsis</cstdlib>	
26	Header <cstdbool> synopsis</cstdbool>	
27	Diagnostics library summary	53
28	Header <cassert> synopsis</cassert>	

LIST OF TABLES xii

29	Header <cerrno> synopsis</cerrno>	459
30	General utilities library summary	473
31	EqualityComparable requirements	474
32	LessThanComparable requirements	
33	MoveConstructible requirements	
34	CopyConstructible requirements	
35	MoveAssignable requirements	
36	CopyAssignable requirements	
37	Swappable requirements	
38	Destructible requirements	
39	Descriptive variable definitions	
40	Allocator requirements	
41	Primary Type Category Predicates	
42	Composite Type Category Predicates	
43	Type Property Predicates	
44	Type Property Queries	
45	Type Relationship Predicates	
46	Const-volatile modifications	
47	Reference modifications	
48	Sign modifications	
49	Array modifications	
50	Pointer modifications	
51	Other transformations	
52	Header <cstdlib> synopsis</cstdlib>	
53	Header <cstring> synopsis</cstring>	
54	Header <ctime> synopsis</ctime>	
	•	
55	Strings library summary	575
56	Traits requirements	576
57	basic_string(const Allocator&) effects	591
58	basic_string(const basic_string&) effects	591
59	<pre>basic_string(const basic_string&, size_type, size_type, const Allocator&) effects.</pre>	591
60	<pre>basic_string(const charT*, size_type, const Allocator&) effects</pre>	592
61	basic_string(const charT*, const Allocator&) effects	592
62	basic_string(size_t, charT, const Allocator&) effects	592
63	basic_string(const basic_string&, const Allocator&) and basic_string(basic_string&	k&,
	const Allocator&) effects	593
64	operator=(const basic_string <chart, allocator="" traits,="">&) effects</chart,>	
65	operator=(const basic_string <chart, allocator="" traits,="">&&) effects</chart,>	594
66	compare() results	607
67	Header <cctype> synopsis</cctype>	
68	Header <cwctype> synopsis</cwctype>	617
69	Header <cstring> synopsis</cstring>	
70	Header <cwchar> synopsis</cwchar>	618
71	Header <cstdlib> synopsis</cstdlib>	

xiii LIST OF TABLES LIST OF TABLES

72	Header <cuchar> synopsis</cuchar>
73	Localization library summary
74	Locale Category Facets
75	Required Specializations
76	do_in/do_out result values
77	do_unshift result values 645
78	Integer Conversions
79	Length Modifier
80	Integer Conversions
81	Floating-point Conversions
82	Length Modifier
83	Numeric conversions
84	Fill padding
85	do_get_date effects
86	Header <clocale> synopsis</clocale>
87	Containers library summary
88	ConstructibleAsElement <a, args="" t,=""> requirements</a,>
89	Container requirements
90	Reversible container requirements
91	Allocator-aware container requirements
92	Sequence container requirements (in addition to container)
93	Optional sequence container operations
94	Associative container requirements (in addition to container)
95	Container requirements that are not required for unordered associative containers
96	Unordered associative container requirements (in addition to container)
07	Thousand 11 hours are seen and 12 hours are seen are seen and 12 hours are seen and 12 hours are seen and 12 hours are seen are seen are seen are seen are seen are seen and 12 hours are seen are seen are seen and 12 hours are seen
97	Iterators library summary
98	Relations among iterator categories
99	Input iterator requirements
100	Output iterator requirements
101	Forward iterator requirements
102	Bidirectional iterator requirements (in addition to forward iterator)
103	Random access iterator requirements (in addition to bidirectional iterator)
104	Algorithms library summary
	Header <cstdlib> synopsis</cstdlib>
100	Tiouder volume 15 symmetric 15
106	Numerics library summary
107	Uniform random number generator requirements
108	Random number engine requirements
109	Random number engine adaptor requirements
110	Random number distribution requirements
111	Header <cmath> synopsis</cmath>
	Header <cstdlih> synopsis 943</cstdlih>

LIST OF TABLES xiv

113	Input/output library summary	947
114	fmtflags effects	
115	fmtflags constants	957
116	iostate effects	957
117	openmode effects	958
118	seekdir effects	958
119	Position type requirements	963
120	basic_ios::init() effects	965
121	seekoff positioning	1018
122	newoff values	1018
123	File open modes	1030
124	seekoff effects	1033
125	Header <cstdio> synopsis</cstdio>	1042
126	Header <cinttypes> synopsis</cinttypes>	1042
127	regular expression traits class requirements	
128	syntax_option_type effects	1054
129	regex_constants::match_flag_type effects when obtaining a match against a character container	
	sequence [first,last)	
130	error_type values in the C locale	
131	match_results assignment operator effects	
132	Effects of regex_match algorithm	
133	Effects of regex_search algorithm	1077
101	A	1000
134	Atomics library summary	
135	memory_order effects	
136		
137	Atomics for standard typedef types	
138	Atomic arithmetic computations	1103
120	Thread support library summary	1105
139	Tillead support fibrary summary	1105
140	Standard Macros	1166
141	Standard Values	
142	Standard Types	
143	Standard Structs	
144	Standard Functions	
		1107
145	C Headers	1171
	strstreambuf(streamsize) effects	
147	strstreambuf(void* (*)(size_t), void (*)(void*)) effects	
148	strstreambuf(charT*, streamsize, charT*) effects	
-	seekoff positioning	
	newoff values	

Chapter 1 General

[intro]

1.1 Scope [intro.scope]

This International Standard specifies requirements for implementations of the C++ programming language. The first such requirement is that they implement the language, and so this International Standard also defines C++. Other requirements and relaxations of the first requirement appear at various places within this International Standard.

2 C++ is a general purpose programming language based on the C programming language as described in ISO/IEC 9899:1990 Programming languages — C (1.2). In addition to the facilities provided by C, C++ provides additional data types, classes, templates, exceptions, namespaces, inline functions, operator overloading, function name overloading, references, free store management operators, and additional library facilities.

1.2 Normative references [intro.refs]

- The following standards contain provisions which, through reference in this text, constitute provisions of this International Standard. At the time of publication, the editions indicated were valid. All standards are subject to revision, and parties to agreements based on this International Standard are encouraged to investigate the possibility of applying the most recent editions of the standards indicated below. Members of IEC and ISO maintain registers of currently valid International Standards.
 - Ecma International, ECMAScript Language Specification, Standard Ecma-262, third edition, 1999.
 - ISO/IEC 2382 (all parts), Information technology Vocabulary
 - ISO/IEC 9899:1990, Programming languages C
 - ISO/IEC 9899/Amd.1:1995, Programming languages C, AMENDMENT 1: C Integrity
 - ISO/IEC 9899:1999, Programming languages C
 - ISO/IEC 9899:1999/Cor.1:2001, Programming languages C
 - ISO/IEC 9899:1999/Cor.2:2004, *Programming languages* C
 - ISO/IEC 9945:2003, Information Technology Portable Operating System Interface (POSIX)
 - ISO/IEC 10646-1:1993, Information technology Universal Multiple-Octet Coded Character Set (UCS) Part 1: Architecture and Basic Multilingual Plane
 - ISO/IEC TR 19769:2004, Information technology Programming languages, their environments and system software interfaces Extensions for the programming language C to support new character data types

1.3 Definitions General 2

The library described in clause 7 of ISO/IEC 9899:1990 and clause 7 of ISO/IEC 9899/Amd.1:1995 is hereinafter called the *Standard C Library*.¹⁾

- 3 The library described in clause 7 of ISO/IEC 9899:1999 and clause 7 of ISO/IEC 9899:1999/Cor.1:2001 and clause 7 of ISO/IEC 9899:1999/Cor.2:2003 is hereinafter called the *Standard C99 Library*.
- 4 The library described in ISO/IEC TR 19769:2004 is hereinafter called the C Unicode TR.
- 5 The operating system interface described in ISO/IEC 9945:2003 is hereinafter called *POSIX*.
- 6 The ECMAScript Language Specification described in Standard Ecma-262 is hereinafter called ECMA-262.

1.3 Definitions [intro.defs]

- For the purposes of this International Standard, the definitions given in ISO/IEC 2382 and the following definitions apply. 17.1 defines additional terms that are used only in clauses 17 through 27 and Annex D.
- 2 Terms that are used only in a small portion of this International Standard are defined where they are used and italicized where they are defined.

1.3.1 [defns.argument]

argument

an expression in the comma-separated list bounded by the parentheses in a function call expression; a sequence of preprocessing tokens in the comma-separated list bounded by the parentheses in a function-like macro invocation; the operand of throw; or an expression, *type-id* or *template-name* in the comma-separated list bounded by the angle brackets in a template instantiation. Also known as an *actual argument* or *actual parameter*.

1.3.2 [defns.cond.supp]

conditionally-supported

a program construct that an implementation is not required to support. [*Note:* Each implementation documents all conditionally-supported constructs that it does not support. — end note]

1.3.3 [defns.diagnostic]

diagnostic message

a message belonging to an implementation-defined subset of the implementation's output messages.

1.3.4 [defns.dynamic.type]

dynamic type

the type of the most derived object (1.8) to which the Ivalue denoted by an Ivalue expression refers. [Example: if a pointer (8.3.1) p whose static type is "pointer to class B" is pointing to an object of class D, derived from B (clause 10), the dynamic type of the expression *p is "D." References (8.3.2) are treated similarly. —end example] The dynamic type of an rvalue expression is its static type.

1.3.5 [defns.ill.formed]

¹⁾ With the qualifications noted in clauses 17 through 27, and in C.2, the Standard C library is a subset of the Standard C++ library.

3 General 1.3 Definitions

ill-formed program

input to a C++ implementation that is not a well-formed program.

1.3.6 [defns.impl.defined]

implementation-defined behavior

behavior, for a well-formed program construct and correct data, that depends on the implementation and that each implementation documents.

1.3.7 [defns.impl.limits]

implementation limits

restrictions imposed upon programs by the implementation.

1.3.8 [defns.locale.specific]

locale-specific behavior

behavior that depends on local conventions of nationality, culture, and language that each implementation documents.

1.3.9 [defns.multibyte]

multibyte character

a sequence of one or more bytes representing a member of the extended character set of either the source or the execution environment. The extended character set is a superset of the basic character set (2.2).

1.3.10 [defns.parameter]

parameter

an object or reference declared as part of a function declaration or definition, or in the catch clause of an exception handler, that acquires a value on entry to the function or handler; an identifier from the comma-separated list bounded by the parentheses immediately following the macro name in a function-like macro definition; or a *template-parameter*. Parameters are also known as *formal arguments* or *formal parameters*.

1.3.11 [defns.signature]

signature

the name and the parameter-type-list (8.3.5) of a function, as well as the class or namespace of which it is a member. If a function or function template is a class member its signature additionally includes the *cv*-qualifiers (if any) and the *ref-qualifier* (if any) on the function or function template itself. The signature of a function template additionally includes its return type and its template parameter list. The signature of a function template specialization includes the signature of the template of which it is a specialization and its template arguments (whether explicitly specified or deduced). [*Note:* Signatures are used as a basis for name mangling and linking. — *end note*]

1.3.12 [defns.static.type]

static type

the type of an expression (3.9), which type results from analysis of the program without considering execution semantics.

The static type of an expression depends only on the form of the program in which the expression appears, and does not change while the program is executing.

1.3.13 [defns.undefined]

undefined behavior

behavior, such as might arise upon use of an erroneous program construct or erroneous data, for which this International Standard imposes no requirements. Undefined behavior may also be expected when this International Standard omits the description of any explicit definition of behavior. [*Note:* permissible undefined behavior ranges from ignoring the situation completely with unpredictable results, to behaving during translation or program execution in a documented manner characteristic of the environment (with or without the issuance of a diagnostic message), to terminating a translation or execution (with the issuance of a diagnostic message). Many erroneous program constructs do not engender undefined behavior; they are required to be diagnosed. — *end note*]

1.3.14 [defns.unspecified]

unspecified behavior

behavior, for a well-formed program construct and correct data, that depends on the implementation. The implementation is not required to document which behavior occurs. [*Note:* usually, the range of possible behaviors is delineated by this International Standard. — end note]

1.3.15 [defns.well.formed]

well-formed program

a C++ program constructed according to the syntax rules, diagnosable semantic rules, and the One Definition Rule (3.2).

1.4 Implementation compliance

[intro.compliance]

- The set of *diagnosable rules* consists of all syntactic and semantic rules in this International Standard except for those rules containing an explicit notation that "no diagnostic is required" or which are described as resulting in "undefined behavior."
- 2 Although this International Standard states only requirements on C++ implementations, those requirements are often easier to understand if they are phrased as requirements on programs, parts of programs, or execution of programs. Such requirements have the following meaning:
 - If a program contains no violations of the rules in this International Standard, a conforming implementation shall, within its resource limits, accept and correctly execute²⁾ that program.
 - If a program contains a violation of any diagnosable rule or an occurrence of a construct described in this Standard as "conditionally-supported" when the implementation does not support that construct, a conforming implementation shall issue at least one diagnostic message, except that
 - If a program contains a violation of a rule for which no diagnostic is required, this International Standard places no requirement on implementations with respect to that program.
- For classes and class templates, the library clauses specify partial definitions. Private members (clause 11) are not specified, but each implementation shall supply them to complete the definitions according to the description in the library clauses.

²⁾ "Correct execution" can include undefined behavior, depending on the data being processed; see 1.3 and 1.9.

- 4 For functions, function templates, objects, and values, the library clauses specify declarations. Implementations shall supply definitions consistent with the descriptions in the library clauses.
- 5 The names defined in the library have namespace scope (7.3). A C++ translation unit (2.1) obtains access to these names by including the appropriate standard library header (16.2).
- 6 The templates, classes, functions, and objects in the library have external linkage (3.5). The implementation provides definitions for standard library entities, as necessary, while combining translation units to form a complete C++ program (2.1).
- 7 Two kinds of implementations are defined: *hosted* and *freestanding*. For a hosted implementation, this International Standard defines the set of available libraries. A freestanding implementation is one in which execution may take place without the benefit of an operating system, and has an implementation-defined set of libraries that includes certain language-support libraries (17.4.1.3).
- 8 A conforming implementation may have extensions (including additional library functions), provided they do not alter the behavior of any well-formed program. Implementations are required to diagnose programs that use such extensions that are ill-formed according to this International Standard. Having done so, however, they can compile and execute such programs.
- Each implementation shall include documentation that identifies all conditionally-supported constructs that it does not support and defines all locale-specific characteristics.³⁾

1.5 Structure of this International Standard

[intro.structure]

- Clauses 2 through 16 describe the C++ programming language. That description includes detailed syntactic specifications in a form described in 1.6. For convenience, Annex A repeats all such syntactic specifications.
- 2 Clauses 17 through 27 and Annex D (the *library clauses*) describe the Standard C++ library, which provides definitions for the following kinds of entities: macros (16.3), values (clause 3), types (8.1, 8.3), templates (clause 14), classes (clause 9), functions (8.3.5), and objects (clause 7).
- 3 Annex B recommends lower bounds on the capacity of conforming implementations.
- 4 Annex C summarizes the evolution of C++ since its first published description, and explains in detail the differences between C++ and C. Certain features of C++ exist solely for compatibility purposes; Annex D describes those features.
- 5 Finally, Annex E says what characters are valid in universal-character names in C++ identifiers (2.10).
- 6 Throughout this International Standard, each example is introduced by "[Example:" and terminated by "—end example]". Each note is introduced by "[Note:" and terminated by "—end note]". Examples and notes may be nested.

1.6 Syntax notation [syntax]

In the syntax notation used in this International Standard, syntactic categories are indicated by *italic* type, and literal words and characters in constant width type. Alternatives are listed on separate lines except in a few cases where a long set of alternatives is presented on one line, marked by the phrase "one of." An optional terminal or nonterminal symbol is indicated by the subscript "opt", so

{ expression_{opt} }

³⁾This documentation also defines implementation-defined behavior; see 1.9.

- 2 Names for syntactic categories have generally been chosen according to the following rules:
 - X-name is a use of an identifier in a context that determines its meaning (e.g. class-name, typedef-name).
 - X-id is an identifier with no context-dependent meaning (e.g. qualified-id).
 - X-seq is one or more X's without intervening delimiters (e.g. declaration-seq is a sequence of declarations).
 - *X-list* is one or more *X*'s separated by intervening commas (e.g. *expression-list* is a sequence of expressions separated by commas).

1.7 The C++ memory model

[intro.memory]

- The fundamental storage unit in the C++ memory model is the *byte*. A byte is at least large enough to contain any member of the basic execution character set and the eight-bit code units of the Unicode UTF-8 encoding form and is composed of a contiguous sequence of bits, the number of which is implementation-defined. The least significant bit is called the *low-order* bit; the most significant bit is called the *high-order* bit. The memory available to a C++ program consists of one or more sequences of contiguous bytes. Every byte has a unique address.
- 2 [Note: the representation of types is described in 3.9. —end note]
- A memory location is either an object of scalar type or a maximal sequence of adjacent bit-fields all having non-zero width. [*Note:* Various features of the language, such as references and virtual functions, might involve additional memory locations that are not accessible to programs but are managed by the implementation. —*end note*] Two threads of execution can update and access separate memory locations without interfering with each other.
- 4 [*Note:* Thus a bit-field and an adjacent non-bit-field are in separate memory locations, and therefore can be concurrently updated by two threads of execution without interference. The same applies to two bit-fields, if one is declared inside a nested struct declaration and the other is not, or if the two are separated by a zero-length bit-field declaration, or if they are separated by a non-bit-field declaration. It is not safe to concurrently update two bit-fields in the same struct if all fields between them are also bit-fields, no matter what the sizes of those intervening bit-fields happen to be. *end note*]
- 5 [Example: A structure declared as

```
struct {
   char a;
   int b:5,
   c:11,
   :0,
   d:8;
   struct {int ee:8;} e;
}
```

contains four separate memory locations: The field a and bit-fields d and e.ee are each separate memory locations, and can be modified concurrently without interfering with each other. The bit-fields b and c together constitute the fourth memory location. The bit-fields b and c cannot be concurrently modified, but b and a, for example, can be. -end example]

1.8 The C++ object model

[intro.object]

The constructs in a C++ program create, destroy, refer to, access, and manipulate objects. An *object* is a region of

7 General 1.9 Program execution

storage. [*Note:* A function is not an object, regardless of whether or not it occupies storage in the way that objects do. — *end note*] An object is created by a *definition* (3.1), by a *new-expression* (5.3.4) or by the implementation (12.2) when needed. The properties of an object are determined when the object is created. An object can have a *name* (clause 3). An object has a *storage duration* (3.7) which influences its *lifetime* (3.8). An object has a *type* (3.9). The term *object type* refers to the type with which the object is created. Some objects are *polymorphic* (10.3); the implementation generates information associated with each such object that makes it possible to determine that object's type during program execution. For other objects, the interpretation of the values found therein is determined by the type of the *expressions* (clause 5) used to access them.

- 2 Objects can contain other objects, called *subobjects*. A subobject can be a *member subobject* (9.2), a *base class subobject* (clause 10), or an array element. An object that is not a subobject of any other object is called a *complete object*.
- 3 For every object x, there is some object called *the complete object of* x, determined as follows:
 - If x is a complete object, then x is the complete object of x.
 - Otherwise, the complete object of x is the complete object of the (unique) object that contains x.
- 4 If a complete object, a data member (9.2), or an array element is of class type, its type is considered the *most derived* class, to distinguish it from the class type of any base class subobject; an object of a most derived class type or of a non-class type is called a *most derived object*.
- 5 Unless it is a bit-field (9.6), a most derived object shall have a non-zero size and shall occupy one or more bytes of storage. Base class subobjects may have zero size. An object of trivial or standard-layout type (3.9) shall occupy contiguous bytes of storage.
- 6 [*Note:* C++ provides a variety of built-in types and several ways of composing new types from existing types (3.9). *end note*]

1.9 Program execution [intro.execution]

- The semantic descriptions in this International Standard define a parameterized nondeterministic abstract machine. This International Standard places no requirement on the structure of conforming implementations. In particular, they need not copy or emulate the structure of the abstract machine. Rather, conforming implementations are required to emulate (only) the observable behavior of the abstract machine as explained below.⁴⁾
- 2 Certain aspects and operations of the abstract machine are described in this International Standard as implementation-defined (for example, sizeof(int)). These constitute the parameters of the abstract machine. Each implementation shall include documentation describing its characteristics and behavior in these respects.⁵⁾ Such documentation shall define the instance of the abstract machine that corresponds to that implementation (referred to as the "corresponding instance" below).
- 3 Certain other aspects and operations of the abstract machine are described in this International Standard as unspecified (for example, order of evaluation of arguments to a function). Where possible, this International Standard defines a set

⁴⁾ This provision is sometimes called the "as-if" rule, because an implementation is free to disregard any requirement of this International Standard as long as the result is *as if* the requirement had been obeyed, as far as can be determined from the observable behavior of the program. For instance, an actual implementation need not evaluate part of an expression if it can deduce that its value is not used and that no side effects affecting the observable behavior of the program are produced.

⁵⁾This documentation also includes conditionally-supported constructs and locale-specific behavior. See 1.4.

of allowable behaviors. These define the nondeterministic aspects of the abstract machine. An instance of the abstract machine can thus have more than one possible execution sequence for a given program and a given input.

- 4 Certain other operations are described in this International Standard as undefined (for example, the effect of dereferencing the null pointer). [*Note:* this International Standard imposes no requirements on the behavior of programs that contain undefined behavior. end note]
- 5 A conforming implementation executing a well-formed program shall produce the same observable behavior as one of the possible execution sequences of the corresponding instance of the abstract machine with the same program and the same input. However, if any such execution sequence contains an undefined operation, this International Standard places no requirement on the implementation executing that program with that input (not even with regard to operations preceding the first undefined operation).
- The observable behavior of the abstract machine is its sequence of reads and writes to volatile data and calls to library I/O functions. 6)
- When the processing of the abstract machine is interrupted by receipt of a signal, the values of objects with type other than volatile std::sig_atomic_t which are neither
 - of type volatile std::sig_atomic_t, nor
 - lock-free atomic objects (29.2)

are unspecified, and the value of any object not of type volatile std::sig_atomic_t in either of these two categories that is modified by the handler becomes undefined.

- An instance of each object with automatic storage duration (3.7.2) is associated with each entry into its block. Such an object exists and retains its last-stored value during the execution of the block and while the block is suspended (by a call of a function or receipt of a signal).
- 9 The least requirements on a conforming implementation are:
 - Access to volatile objects are evaluated strictly according to the rules of the abstract machine.
 - At program termination, all data written into files shall be identical to one of the possible results that execution of the program according to the abstract semantics would have produced.
 - The input and output dynamics of interactive devices shall take place in such a fashion that prompting messages actually appear prior to a program waiting for input. What constitutes an interactive device is implementation-defined.

[*Note:* more stringent correspondences between abstract and actual semantics may be defined by each implementation. — *end note*]

10 [*Note:* operators can be regrouped according to the usual mathematical rules only where the operators really are associative or commutative.⁷⁾ For example, in the following fragment

```
int a, b;

/* ... */

a = a + 32760 + b + 5;
```

⁶⁾ An implementation can offer additional library I/O functions as an extension. Implementations that do so should treat calls to those functions as "observable behavior" as well.

⁷⁾ Overloaded operators are never assumed to be associative or commutative.

9 General 1.9 Program execution

the expression statement behaves exactly the same as

```
a = (((a + 32760) + b) + 5);
```

due to the associativity and precedence of these operators. Thus, the result of the sum (a + 32760) is next added to b, and that result is then added to 5 which results in the value assigned to a. On a machine in which overflows produce an exception and in which the range of values representable by an int is [-32768,+32767], the implementation cannot rewrite this expression as

```
a = ((a + b) + 32765);
```

since if the values for a and b were, respectively, -32754 and -15, the sum a + b would produce an exception while the original expression would not; nor can the expression be rewritten either as

```
a = ((a + 32765) + b);
or
a = (a + (b + 32765));
```

since the values for a and b might have been, respectively, 4 and -8 or -17 and 12. However on a machine in which overflows do not produce an exception and in which the results of overflows are reversible, the above expression statement can be rewritten by the implementation in any of the above ways because the same result will occur. — end note]

A *full-expression* is an expression that is not a subexpression of another expression. If a language construct is defined to produce an implicit call of a function, a use of the language construct is considered to be an expression for the purposes of this definition. A call to a destructor generated at the end of the lifetime of an object other than a temporary object is an implicit full-expression. Conversions applied to the result of an expression in order to satisfy the requirements of the language construct in which the expression appears are also considered to be part of the full-expression.

[Example:

— end example]

```
struct S {
  S(int i): I(i) { }
  int& v() { return I; }
private:
  int I;
};
 S s1(1);
                        // full-expression is call of S::S(int)
 S s2 = 2;
                        // full-expression is call of S::S(int)
void f() {
  if (S(3).v())
                        // full-expression includes lvalue-to-rvalue and
                        // int to bool conversions, performed before
                        // temporary is deleted at end of full-expression
  { }
```

- [Note: the evaluation of a full-expression can include the evaluation of subexpressions that are not lexically part of the full-expression. For example, subexpressions involved in evaluating default argument expressions (8.3.6) are considered to be created in the expression that calls the function, not the expression that defines the default argument. end note]
- Accessing an object designated by a volatile Ivalue (3.10), modifying an object, calling a library I/O function, or calling a function that does any of those operations are all *side effects*, which are changes in the state of the execution environment. *Evaluation* of an expression (or a sub-expression) in general includes both value computations (including determining the identity of an object for Ivalue evaluation and fetching a value previously assigned to an object for rvalue evaluation) and initiation of side effects. When a call to a library I/O function returns or an access to a volatile object is evaluated the side effect is considered complete, even though some external actions implied by the call (such as the I/O itself) or by the volatile access may not have completed yet.
- Sequenced before is an asymmetric, transitive, pair-wise relation between evaluations executed by a single thread, which induces a partial order among those evaluations. Given any two evaluations A and B, if A is sequenced before B, then the execution of A shall precede the execution of B. If A is not sequenced before B and B is not sequenced before A, then A and B are unsequenced. [Note: The execution of unsequenced evaluations can overlap. —end note] Evaluations A and B are indeterminately sequenced when either A is sequenced before B or B is sequenced before A, but it is unspecified which. [Note: Indeterminately sequenced evaluations cannot overlap, but either could be executed first. —end note]
- Every value computation and side effect associated with a full-expression is sequenced before every value computation and side effect associated with the next full-expression to be evaluated.⁸⁾.
- 16 Except where noted, evaluations of operands of individual operators and of subexpressions of individual expressions are unsequenced. [Note: In an expression that is evaluated more than once during the execution of a program, unsequenced and indeterminately sequenced evaluations of its subexpressions need not be performed consistently in different evaluations. —end note] The value computations of the operands of an operator are sequenced before the value computation of the result of the operator. If a side effect on a scalar object is unsequenced relative to either a different side effect on the same scalar object or a value computation using the value of the same scalar object, the behavior is undefined.

[Example:

— end example]

When calling a function (whether or not the function is inline), every value computation and side effect associated with any argument expression, or with the postfix expression designating the called function, is sequenced before execution of every expression or statement in the body of the called function. [*Note:* Value computations and side effects associated with different argument expressions are unsequenced. — *end note*] Every evaluation in the calling function (including other function calls) that is not otherwise specifically sequenced before or after the execution of the body of the called function is indeterminately sequenced with respect to the execution of the called function. Several contexts in C++ cause evaluation of a function call, even though no corresponding function call syntax appears in the translation unit.

⁸⁾ As specified in 12.2, after a full-expression is evaluated, a sequence of zero or more invocations of destructor functions for temporary objects takes place, usually in reverse order of the construction of each temporary object.

⁹⁾ In other words, function executions do not interleave with each other.

[Example: Evaluation of a new expression invokes one or more allocation and constructor functions; see 5.3.4. For another example, invocation of a conversion function (12.3.2) can arise in contexts in which no function call syntax appears. —end example] The sequencing constraints on the execution of the called function (as described above) are features of the function calls as evaluated, whatever the syntax of the expression that calls the function might be.

1.10 Multi-threaded executions and data races

[intro.multithread]

- Under a hosted implementation, a C++ program can have more than one *thread of execution* (a.k.a. *thread*) running concurrently. The execution of each thread proceeds as defined by the remainder of this standard. The execution of the entire program consists of an execution of all of its threads. [*Note:* Usually the execution can be viewed as an interleaving of all its threads. However, some kinds of atomic operations, for example, allow executions inconsistent with a simple interleaving, as described below. *end note*] Under a freestanding implementation, it is implementation-defined whether a program can have more than one thread of execution.
- The value of an object visible to a thread *T* at a particular point might be the initial value of the object, a value assigned to the object by *T*, or a value assigned to the object by another thread, according to the rules below. [*Note:* In some cases, there may instead be undefined behavior. Much of this section is motivated by the desire to support atomic operations with explicit and detailed visibility constraints. However, it also implicitly supports a simpler view for more restricted programs. —*end note*]
- 3 Two expression evaluations *conflict* if one of them modifies a memory location and the other one accesses or modifies the same memory location.
- The library defines a number of atomic operations (clause 29) and operations on locks (clause 30) that are specially identified as synchronization operations. These operations play a special role in making assignments in one thread visible to another. A synchronization operation is either an acquire operation or a release operation, or both, on one or more memory locations; the semantics of these are described below. In addition, there are relaxed atomic operations, which are not synchronization operations, and atomic read-modify-write operations, which have special characteristics, also described below. [Note: For example, a call that acquires a lock will perform an acquire operation on the locations comprising the lock. Correspondingly, a call that releases the same lock will perform a release operation on those same locations. Informally, performing a release operation on A forces prior side effects on other memory locations to become visible to other threads that later perform an acquire operation on A. We do not include "relaxed" atomic operations as synchronization operations although, like synchronization operations, they cannot contribute to data races. end note]
- All modifications to a particular atomic object *M* occur in some particular total order, called the *modification order* of *M*. If *A* and *B* are modifications of an atomic object *M*, and *A* happens before *B*, then *A* shall precede *B* in the modification order of *M*, which is defined below. [*Note:* This states that the modification orders must respect *happens before*. *end note*] [*Note:* There is a separate order for each scalar object. There is no requirement that these can be combined into a single total order for all objects. In general this will be impossible since different threads may observe modifications to different variables in inconsistent orders. *end note*]
- A release sequence on an atomic object M is a maximal contiguous sub-sequence of side effects in the modification order of M, where the first operation is a release, and every subsequent operation
 - is performed by the same thread that performed the release, or
 - is a non-relaxed atomic read-modify-write operation.
- 7 An evaluation A that performs a release operation on an object M synchronizes with an evaluation B that performs

an acquire operation on M and reads a value written by any side effect in the release sequence headed by A. [Note: Except in the specified cases, reading a later value does not necessarily ensure visibility as described below. Such a requirement would sometimes interfere with efficient implementation. —end note] [Note: The specifications of the synchronization operations define when one reads the value written by another. For atomic variables, the definition is clear. All operations on a given lock occur in a single total order. Each lock acquisition "reads the value written" by the last lock release. —end note]

- 8 An evaluation *A happens before* an evaluation *B* if:
 - A is sequenced before B, or
 - A synchronizes with B, or
 - for some evaluation X, A happens before X and X happens before B.
- 9 A visible side effect A on an object M with respect to a value computation B of M satisfies the conditions:
 - A happens before B, and
 - there is no other side effect X to M such that A happens before X and X happens before B.

The value of a non-atomic scalar object M, as determined by evaluation B, shall be the value stored by the visible side effect A. [Note: If there is ambiguity about which side effect to a non-atomic object is visible, then there is a data race, and the behavior is undefined. —end note] [Note: This states that operations on ordinary variables are not visibly reordered. This is not actually detectable without data races, but it is necessary to ensure that data races, as defined here, and with suitable restrictions on the use of atomics, correspond to data races in a simple interleaved (sequentially consistent) execution. —end note]

- The *visible sequence of side effects* on an atomic object *M*, with respect to a value computation *B* of *M*, is a maximal contiguous sub-sequence of side effects in the modification order of *M*, where the first side effect is visible with respect to *B*, and for every subsequent side effect, it is not the case that *B* happens before it. The value of an atomic object *M*, as determined by evaluation *B*, shall be the value stored by some operation in the visible sequence of *M* with respect to *B*. Furthermore, if a value computation *A* of an atomic object *M* happens before a value computation *B* of *M*, and the value computed by *A* corresponds to the value stored by side effect *X*, then the value computed by *B* shall either equal the value computed by *A*, or be the value stored by side effect *Y*, where *Y* follows *X* in the modification order of *M*. [*Note:* This effectively disallows compiler reordering of atomic operations to a single object, even if both operations are "relaxed" loads. By doing so, we effectively make the "cache coherence" guarantee provided by most hardware available to C++ atomic operations. *end note*] [*Note:* The visible sequence depends on the *happens before* relation, which depends on the values observed by loads of atomics, which we are restricting here. The intended reading is that there must exist an association of atomic loads with modifications they observe that, together with suitably chosen modification orders and the *happens before* relation derived as described above, satisfy the resulting constraints as imposed here. *end note*]
- 1 The execution of a program contains a *data race* if it contains two conflicting actions in different threads, at least one of which is not atomic, and neither happens before the other. Any such data race results in undefined behavior. [*Note:* It can be shown that programs that correctly use simple locks to prevent all data races, and use no other synchronization operations, behave as though the executions of their constituent threads were simply interleaved, with each observed value of an object being the last value assigned in that interleaving. This is normally referred to as "sequential consistency". However, this applies only to race-free programs, and race-free programs cannot observe most program transformations that do not change single-threaded program semantics. In fact, most single-threaded program transformations continue to be allowed, since any program that behaves differently as a result must perform an undefined operation. —*end note*]

- [Note: Compiler transformations that introduce assignments to a potentially shared memory location that would not be modified by the abstract machine are generally precluded by this standard, since such an assignment might overwrite another assignment by a different thread in cases in which an abstract machine execution would not have encountered a data race. This includes implementations of data member assignment that overwrite adjacent members in separate memory locations. We also generally preclude reordering of atomic loads in cases in which the atomics in question may alias, since this may violate the "visible sequence" rules. end note]
- [Note: Transformations that introduce a speculative read of a potentially shared memory location may not preserve the semantics of the C++ program as defined in this standard, since they potentially introduce a data race. However, they are typically valid in the context of an optimizing compiler that targets a specific machine with well-defined semantics for data races. They would be invalid for a hypothetical machine that is not tolerant of races or provides hardware race detection. —end note]

1.11 Acknowledgments [intro.ack]

- The C++ programming language as described in this International Standard is based on the language as described in Chapter R (Reference Manual) of Stroustrup: *The C++ Programming Language* (second edition, Addison-Wesley Publishing Company, ISBN 0-201-53992-6, copyright ©1991 AT&T). That, in turn, is based on the C programming language as described in Appendix A of Kernighan and Ritchie: *The C Programming Language* (Prentice-Hall, 1978, ISBN 0-13-110163-3, copyright ©1978 AT&T).
- 2 Portions of the library clauses of this International Standard are based on work by P.J. Plauger, which was published as *The Draft Standard C++ Library* (Prentice-Hall, ISBN 0-13-117003-1, copyright © 1995 P.J. Plauger).
- 3 All rights in these originals are reserved.

Chapter 2 Lexical conventions

[lex]

- The text of the program is kept in units called *source files* in this International Standard. A source file together with all the headers (17.4.1.2) and source files included (16.2) via the preprocessing directive #include, less any source lines skipped by any of the conditional inclusion (16.1) preprocessing directives, is called a *translation unit*. [*Note:* a C++ program need not all be translated at the same time. *end note*]
- [Note: previously translated translation units and instantiation units can be preserved individually or in libraries. The separate translation units of a program communicate (3.5) by (for example) calls to functions whose identifiers have external linkage, manipulation of objects whose identifiers have external linkage, or manipulation of data files. Translation units can be separately translated and then later linked to produce an executable program (3.5). —end note]

2.1 Phases of translation [lex.phases]

- The precedence among the syntax rules of translation is specified by the following phases. 10)
 - 1. Physical source file characters are mapped, in an implementation-defined manner, to the basic source character set (introducing new-line characters for end-of-line indicators) if necessary. The set of physical source file characters accepted is implementation-defined. Trigraph sequences (2.3) are replaced by corresponding single-character internal representations. Any source file character not in the basic source character set (2.2) is replaced by the universal-character-name that designates that character. (An implementation may use any internal encoding, so long as an actual extended character encountered in the source file, and the same extended character expressed in the source file as a universal-character-name (i.e. using the \uXXXXX notation), are handled equivalently.)
 - 2. Each instance of a backslash character (\) immediately followed by a new-line character is deleted, splicing physical source lines to form logical source lines. Only the last backslash on any physical source line shall be eligible for being part of such a splice. If, as a result, a character sequence that matches the syntax of a universal-charactername is produced, the behavior is undefined. If a source file that is not empty does not end in a new-line character, or ends in a new-line character immediately preceded by a backslash character before any such splicing takes place, the behavior is undefined.
 - 3. The source file is decomposed into preprocessing tokens (2.4) and sequences of white-space characters (including comments). A source file shall not end in a partial preprocessing token or in a partial comment. Each comment is replaced by one space character. New-line characters are retained. Whether each nonempty sequence of white-space characters other than new-line is retained or replaced by one space character is implementation-defined.

¹⁰⁾ Implementations must behave as if these separate phases occur, although in practice different phases might be folded together.

¹¹⁾ A partial preprocessing token would arise from a source file ending in the first portion of a multi-character token that requires a terminating sequence of characters, such as a *header-name* that is missing the closing " or >. A partial comment would arise from a source file ending with an unclosed /* comment.

2.2 Character sets Lexical conventions 16

The process of dividing a source file's characters into preprocessing tokens is context-dependent. [*Example:* see the handling of < within a #include preprocessing directive. — *end example*]

- 4. Preprocessing directives are executed, macro invocations are expanded, and _Pragma unary operator expressions are executed. If a character sequence that matches the syntax of a universal-character-name is produced by token concatenation (16.3.3), the behavior is undefined. A #include preprocessing directive causes the named header or source file to be processed from phase 1 through phase 4, recursively. All preprocessing directives are then deleted.
- 5. Each source character set member and universal-character-name in a character literal or a string literal, as well as each escape sequence in a character literal or a non-raw string literal, is converted to the corresponding member of the execution character set (2.13.2, 2.13.4); if there is no corresponding member, it is converted to an implementation-defined member other than the null (wide) character.¹²⁾
- 6. Adjacent literal tokens are concatenated.
- 7. White-space characters separating tokens are no longer significant. Each preprocessing token is converted into a token. (2.6). The resulting tokens are syntactically and semantically analyzed and translated as a translation unit. [Note: The process of analyzing and translating the tokens may occasionally result in one token being replaced by a sequence of other tokens (14.2). end note] [Note: Source files, translation units and translated translation units need not necessarily be stored as files, nor need there be any one-to-one correspondence between these entities and any external representation. The description is conceptual only, and does not specify any particular implementation. end note]
- 8. Translated translation units and instantiation units are combined as follows: [Note: some or all of these may be supplied from a library. —end note] Each translated translation unit is examined to produce a list of required instantiations. [Note: this may include instantiations which have been explicitly requested (14.7.2). —end note] The definitions of the required templates are located. It is implementation-defined whether the source of the translation units containing these definitions is required to be available. [Note: an implementation could encode sufficient information into the translated translation unit so as to ensure the source is not required here. —end note] All the required instantiations are performed to produce instantiation units. [Note: these are similar to translated translation units, but contain no references to uninstantiated templates and no template definitions. —end note] The program is ill-formed if any instantiation fails.
- 9. All external object and function references are resolved. Library components are linked to satisfy external references to functions and objects not defined in the current translation. All such translator output is collected into a program image which contains information needed for execution in its execution environment.

2.2 Character sets [lex.charset]

The *basic source character set* consists of 96 characters: the space character, the control characters representing horizontal tab, vertical tab, form feed, and new-line, plus the following 91 graphical characters:¹³⁾

abcdefghijklmnopqrstuvwxyz

¹²⁾ An implementation need not convert all non-corresponding source characters to the same execution character.

¹³⁾ The glyphs for the members of the basic source character set are intended to identify characters from the subset of ISO/IEC 10646 which corresponds to the ASCII character set. However, because the mapping from source file characters to the source character set (described in translation phase 1) is specified as implementation-defined, an implementation is required to document how the basic source characters are represented in source files.

A B C D E F G H I J K L M N O P Q R S T U V W X Y Z

0 1 2 3 4 5 6 7 8 9

_ { } [] # () < > % : ; . ? * + - / ^ & | ~ ! = , \ " '

2 The universal-character-name construct provides a way to name other characters.

hex-quad:

hexadecimal-digit hexadecimal-digit hexadecimal-digit

universal-character-name:

 \u hex-quad

\U hex-quad hex-quad

The character designated by the universal-character-name \UNNNNNNN is that character whose character short name in ISO/IEC 10646 is NNNNNNNN; the character designated by the universal-character-name \uNNNN is that character whose character short name in ISO/IEC 10646 is 0000NNNN. If the hexadecimal value for a universal-character-name corresponds to a surrogate code point (in the range 0xD800–0xDFFF, inclusive), the program is ill-formed. Additionally, if the hexadecimal value for a universal-character-name outside a character or string literal corresponds to a control character (in either of the ranges 0x00–0x1F or 0x7F–0x9F, both inclusive) or to a character in the basic source character set, the program is ill-formed.

The basic execution character set and the basic execution wide-character set shall each contain all the members of the basic source character set, plus control characters representing alert, backspace, and carriage return, plus a null character (respectively, null wide character), whose representation has all zero bits. For each basic execution character set, the values of the members shall be non-negative and distinct from one another. In both the source and execution basic character sets, the value of each character after 0 in the above list of decimal digits shall be one greater than the value of the previous. The execution character set and the execution wide-character set are supersets of the basic execution character set and the basic execution wide-character set, respectively. The values of the members of the execution character sets are implementation-defined, and any additional members are locale-specific.

2.3 Trigraph sequences

[lex.trigraph]

Before any other processing takes place, each occurrence of one of the following sequences of three characters ("*trigraph sequences*") is replaced by the single character indicated in Table 1.

Table 1: trigraph sequences

	<u> </u>						
trigraph replacement		trigraph	replacement	trigraph	replacement		
??=	#	??([??<	{		
??/	\	??)]	??>	}		
??'	^	??!		??-	\sim		

2 [Example:

??=define arraycheck(a,b) a??(b??) ??!??! b??(a??)

becomes

```
#define arraycheck(a,b) a[b] || b[a]
— end example ]
```

3 No other trigraph sequence exists. Each? that does not begin one of the trigraphs listed above is not changed.

2.4 Preprocessing tokens

[lex.pptoken]

preprocessing-token: header-name identifier pp-number character-literal string-literal preprocessing-op-or-punc each non-white-space character that cannot be one of the above

- Each preprocessing token that is converted to a token (2.6) shall have the lexical form of a keyword, an identifier, a literal, an operator, or a punctuator.
- 2 A preprocessing token is the minimal lexical element of the language in translation phases 3 through 6. The categories of preprocessing token are: header names, identifiers, preprocessing numbers, character literals, string literals, preprocessing-op-or-punc, and single non-white-space characters that do not lexically match the other preprocessing token categories. If a ' or a " character matches the last category, the behavior is undefined. Preprocessing tokens can be separated by white space; this consists of comments (2.7), or white-space characters (space, horizontal tab, new-line, vertical tab, and form-feed), or both. As described in clause 16, in certain circumstances during translation phase 4, white space (or the absence thereof) serves as more than preprocessing token separation. White space can appear within a preprocessing token only as part of a header name or between the quotation characters in a character literal or string
- If the input stream has been parsed into preprocessing tokens up to a given character, the next preprocessing token is the longest sequence of characters that could constitute a preprocessing token, even if that would cause further lexical analysis to fail.
- 4 [Example: The program fragment 1Ex is parsed as a preprocessing number token (one that is not a valid floating or integer literal token), even though a parse as the pair of preprocessing tokens 1 and Ex might produce a valid expression (for example, if Ex were a macro defined as +1). Similarly, the program fragment 1E1 is parsed as a preprocessing number (one that is a valid floating literal token), whether or not E is a macro name. — end example
- 5 [Example: The program fragment x+++++y is parsed as x ++ ++ + y, which, if x and y are of built-in types, violates a constraint on increment operators, even though the parse x ++ + ++ y might yield a correct expression. —end example]

Alternative tokens [lex.digraph]

Alternative token representations are provided for some operators and punctuators. ¹⁴⁾

¹⁴⁾These include "digraphs" and additional reserved words. The term "digraph" (token consisting of two characters) is not perfectly descriptive, since one of the alternative preprocessing-tokens is %:%: and of course several primary tokens contain two characters. Nonetheless, those alternative tokens that aren't lexical keywords are colloquially known as "digraphs".

19 Lexical conventions 2.6 Tokens

2 In all respects of the language, each alternative token behaves the same, respectively, as its primary token, except for its spelling. ¹⁵⁾ The set of alternative tokens is defined in Table 2.

Table 2: alternative tokens

alternative	primary	alternative	primary	alternative	primary
<%	{	and	&&	and_eq	&=
%>	}	bitor		or_eq	=
<:	[or		xor_eq	^=
:>]	xor	^	not	!
%:	#	compl	\sim	not_eq	!=
%:%:	##	bitand	&		

2.6 Tokens [lex.token]

token:

identifier keyword literal operator punctuator

There are five kinds of tokens: identifiers, keywords, literals, ¹⁶ operators, and other separators. Blanks, horizontal and vertical tabs, newlines, formfeeds, and comments (collectively, "white space"), as described below, are ignored except as they serve to separate tokens. [*Note:* Some white space is required to separate otherwise adjacent identifiers, keywords, numeric literals, and alternative tokens containing alphabetic characters. — *end note*]

2.7 Comments [lex.comment]

The characters /* start a comment, which terminates with the characters */. These comments do not nest. The characters // start a comment, which terminates with the next new-line character. If there is a form-feed or a vertical-tab character in such a comment, only white-space characters shall appear between it and the new-line that terminates the comment; no diagnostic is required. [Note: The comment characters //, /*, and */ have no special meaning within a // comment and are treated just like other characters. Similarly, the comment characters // and /* have no special meaning within a /* comment. — end note]

2.8 Header names [lex.header]

header-name:

< h-char-sequence >

" q-char-sequence "

h-char-sequence:

h-char

h-char-sequence h-char

h-char:

any member of the source character set except new-line and >

¹⁵⁾ Thus the "stringized" values (16.3.2) of [and <: will be different, maintaining the source spelling, but the tokens can otherwise be freely interchanged.

¹⁶⁾ Literals include strings and character and numeric literals.

```
q-char-sequence:
      q-char
      q-char-sequence q-char
q-char:
      any member of the source character set except new-line and "
```

- 1 Header name preprocessing tokens shall only appear within a #include preprocessing directive (16.2). The sequences in both forms of header-names are mapped in an implementation-defined manner to headers or to external source file names as specified in 16.2.
- 2 If either of the characters ' or \, or either of the character sequences /* or // appears in a q-char-sequence or a h-char-sequence, or the character " appears in a h-char-sequence, the behavior is undefined.¹⁷⁾

2.9 Preprocessing numbers

[lex.ppnumber]

```
pp-number:
      digit
      . digit
      pp-number digit
      pp-number nondigit
      pp-number e sign
      pp-number E sign
      pp-number.
```

- Preprocessing number tokens lexically include all integral literal tokens (2.13.1) and all floating literal tokens (2.13.3).
- A preprocessing number does not have a type or a value; it acquires both after a successful conversion (as part of translation phase 7, 2.1) to an integral literal token or a floating literal token.

2.10 Identifiers [lex.name]

```
identifier:
     identifier-nondigit
     identifier identifier-nondigit
     identifier digit
identifier-nondigit:
     nondigit
     universal-character-name
     other implementation-defined characters
nondigit: one of
     abcdefghijklm
     nopqrstuvwxyz
     ABCDEFGHIJKLM
     NOPQRSTUVWXYZ_
digit: one of
     0 1 2 3 4 5 6 7 8 9
```

1 An identifier is an arbitrarily long sequence of letters and digits. Each universal-character-name in an identifier shall designate a character whose encoding in ISO 10646 falls into one of the ranges specified in Annex E. Upper- and

¹⁷⁾ Thus, sequences of characters that resemble escape sequences cause undefined behavior.

21 Lexical conventions 2.11 Keywords

lower-case letters are different. All characters are significant. 18)

In addition, some identifiers are reserved for use by C++ implementations and standard libraries (17.4.3.2.2) and shall not be used otherwise; no diagnostic is required.

2.11 Keywords [lex.key]

The identifiers shown in Table 3 are reserved for use as keywords (that is, they are unconditionally treated as keywords in phase 7):

Table 3: keyv	vords
---------------	-------

=						
alignas	continue	friend	reinterpret_cast	typedef		
alignof	decltype	goto	return	typeid		
asm	default	if	short	typename		
auto	delete	inline	signed	union		
bool	double	int	sizeof	unsigned		
break	do	long	static_assert	using		
case	dynamic_cast	mutable	static_cast	virtual		
catch	else	namespace	static	void		
char	enum	new	struct	volatile		
char16_t	explicit	nullptr	switch	wchar_t		
char32_t	export	operator	template	while		
class	extern	private	this			
const	false	protected	throw			
constexpr	float	public	true			
const_cast	for	register	try			

2 Furthermore, the alternative representations shown in Table 4 for certain operators and punctuators (2.5) are reserved and shall not be used otherwise:

Table 4: alternative representations

and	and_eq	bitand	bitor	compl	not
not_eq	or	or_eq	xor	xor_eq	

2.12 Operators and punctuators

[lex.operators]

The lexical representation of C++ programs includes a number of preprocessing tokens which are used in the syntax of the preprocessor or are converted into tokens for operators and punctuators:

¹⁸⁾On systems in which linkers cannot accept extended characters, an encoding of the universal-character-name may be used in forming valid external identifiers. For example, some otherwise unused character or sequence of characters may be used to encode the \u in a universal-character-name. Extended characters may produce a long external identifier, but C++ does not place a translation limit on significant characters for external identifiers. In C++, upper- and lower-case letters are considered different for all identifiers, including external identifiers.

2.13 Literals Lexical conventions 22

```
preprocessing-op-or-punc: one of
            }
      {
                       Ε
                                                       ##
      <:
            :>
                       <%
                                 %>
                                            %:
                                                       %:%:
                                                                                       . . .
                       ?
           delete
                                 ::
     new
                                            %
      +
                                                                            /=
                                            +=
                                 <<
            &=
                       |=
                                            >>
                                                       >>=
      <=
                       &&
                                 \Pi
                                            ++
      and
            and_eq
                      bitand
                                 bitor
                                            compl
                                                       not
                                                                 not_eq
            or_eq
                       xor
                                 xor_eq
```

Each preprocessing-op-or-punc is converted to a single token in translation phase 7 (2.1).

2.13 Literals [lex.literal]

There are several kinds of literals. 19)

literal:

integer-literal character-literal floating-literal string-literal boolean-literal pointer-literal

2.13.1 Integer literals [lex.icon]

integer-literal:

decimal-literal integer-suffix $_{opt}$ octal-literal integer-suffix $_{opt}$ hexadecimal-literal integer-suffix $_{opt}$

 $decimal\mbox{-}literal\mbox{:}$

nonzero-digit decimal-literal digit

octal-literal:

0

octal-literal octal-digit

 $hexa decimal \hbox{-} literal:$

0x hexadecimal-digit

 ${\tt OX}\ hexa decimal-digit$

hexadecimal-literal hexadecimal-digit

nonzero-digit: one of

1 2 3 4 5 6 7 8 9

octal-digit: one of

0 1 2 3 4 5 6 7

hexadecimal-digit: one of

0 1 2 3 4 5 6 7 8 9

a b c d e f

ABCDEF

 $^{^{19)}}$ The term "literal" generally designates, in this International Standard, those tokens that are called "constants" in ISO C.

23 Lexical conventions 2.13 Literals

```
integer-suffix:
    unsigned-suffix long-suffix<sub>opt</sub>
    unsigned-suffix long-long-suffix<sub>opt</sub>
    long-suffix unsigned-suffix<sub>opt</sub>
    long-long-suffix unsigned-suffix<sub>opt</sub>
unsigned-suffix: one of
    u U
long-suffix: one of
    1 L
long-long-suffix: one of
    11 LL
```

An *integer literal* is a sequence of digits that has no period or exponent part. An integer literal may have a prefix that specifies its base and a suffix that specifies its type. The lexically first digit of the sequence of digits is the most significant. A *decimal* integer literal (base ten) begins with a digit other than 0 and consists of a sequence of decimal digits. An *octal* integer literal (base eight) begins with the digit 0 and consists of a sequence of octal digits. A *hexadecimal* integer literal (base sixteen) begins with 0x or 0X and consists of a sequence of hexadecimal digits, which include the decimal digits and the letters a through f and A through F with decimal values ten through fifteen. [*Example:* the number twelve can be written 12, 014, or 0XC. — *end example*]

The type of an integer literal is the first of the corresponding list in Table 5 in which its value can be represented.

Table 5: Types of Integer Constants

Suffix	Decimal Constant	Octal or Hexadecimal Constant			
none	int	int			
	long int	unsigned int			
	long long int	long int			
		unsigned long int			
		long long int			
		unsigned long long int			
u or U	unsigned int	unsigned int			
	unsigned long int	unsigned long int			
	unsigned long long int	unsigned long long int			
l or L	long int	long int			
	long long int	unsigned long int			
		long long int			
		unsigned long int			
Both u or U	unsigned long int	unsigned long int			
and 1 or L	unsigned long long int	unsigned long long int			
11 or LL	long long int	long long int			
		unsigned long int			
Both u or U	unsigned long long int	unsigned long long int			
and 11 or LL					

3 If an integer literal cannot be represented by any type in its list and an extended integer type can represent its value, it

²⁰⁾ The digits 8 and 9 are not octal digits.

2.13 Literals Lexical conventions 24

may have that extended integer type. If all of the types in the list for the literal are signed, the extended integer type shall be signed. If all of the types in the list for the literal are unsigned, the extended integer type shall be unsigned. If the list contains both signed and unsigned types, the extended integer type may be signed or unsigned. A program is ill-formed if one of its translation units contains an integer literal that cannot be represented by any of the allowed types.

2.13.2 Character literals [lex.ccon]

```
character-literal:
      ' c-char-sequence'
      u' c-char-sequence'
      U' c-char-sequence '
      L' c-char-sequence '
c-char-sequence:
      c-char
      c-char-sequence c-char
c-char:
      any member of the source character set except
             the single-quote', backslash \, or new-line character
      escape-sequence
      universal-character-name
escape-sequence:
      simple-escape-sequence
      octal-escape-sequence
      hexadecimal-escape-sequence
simple-escape-sequence: one of
           \"
      \'
                \? \\
           \b \f \n \r
octal-escape-sequence:
      \ octal-digit
      \ octal-digit octal-digit
      \ octal-digit octal-digit octal-digit
hexadecimal-escape-sequence:
      \x hexadecimal-digit
      hexadecimal-escape-sequence hexadecimal-digit
```

- A character literal is one or more characters enclosed in single quotes, as in 'x', optionally preceded by one of the letters u, U, or L, as in u'y', U'z', or L'x', respectively. A character literal that does not begin with u, U, or L is an ordinary character literal, also referred to as a narrow-character literal. An ordinary character literal that contains a single *c-char* has type char, with value equal to the numerical value of the encoding of the *c-char* in the execution character set. An ordinary character literal that contains more than one *c-char* is a *multicharacter literal*. A multicharacter literal has type int and implementation-defined value.
- A character literal that begins with the letter u, such as u'y', is a character literal of type char16_t. The value of a char16_t literal containing a single *c-char* is equal to its ISO 10646 code point value, provided that the code point is representable with a single 16-bit code unit. (That is, provided it is a basic multi-lingual plane code point.) If the value is not representable within 16 bits, the program is ill-formed. A char16_t literal containing multiple *c-chars* is ill-formed. A character literal that begins with the letter U, such as U'z', is a character literal of type char32_t.

25 Lexical conventions 2.13 Literals

The value of a char32_t literal containing a single *c-char* is equal to its ISO 10646 code point value. A char32_t literal containing multiple *c-chars* is ill-formed. A character literal that begins with the letter L, such as L'x', is a wide-character literal. A wide-character literal has type wchar_t.²¹⁾ The value of a wide-character literal containing a single *c-char* has value equal to the numerical value of the encoding of the *c-char* in the execution wide-character set. The value of a wide-character literal containing multiple *c-chars* is implementation-defined.

Certain nongraphic characters, the single quote ', the double quote ", the question mark ?, and the backslash \, can be represented according to Table 6. The double quote " and the question mark ?, can be represented as themselves or by the escape sequences \" and \? respectively, but the single quote ' and the backslash \ shall be represented by the escape sequences \' and \\ respectively. Escape sequences in which the character following the backslash is not listed in Table 6 are conditionally-supported, with implementation-defined semantics. An escape sequence specifies a single character.

rable of escape sequences								
new-line	NL(LF)	\n						
horizontal tab	HT	\t						
vertical tab	VT	\v						
backspace	BS	\b						
carriage return	CR	\r						
form feed	FF	\f						
alert	BEL	\a						
backslash	\	\\						
question mark	?	\?						
single quote	,							
double quote	11	\"						
octal number	000	\000						
hex number	hhh	\xhhh						

- The escape \loop consists of the backslash followed by one, two, or three octal digits that are taken to specify the value of the desired character. The escape \land xhhh consists of the backslash followed by x followed by one or more hexadecimal digits that are taken to specify the value of the desired character. There is no limit to the number of digits in a hexadecimal sequence. A sequence of octal or hexadecimal digits is terminated by the first character that is not an octal digit or a hexadecimal digit, respectively. The value of a character literal is implementation-defined if it falls outside of the implementation-defined range defined for char (for literals with no prefix), char16_t (for literals prefixed by 'u'), char32_t (for literals prefixed by 'U'), or wchar_t (for literals prefixed by 'L').
- A universal-character-name is translated to the encoding, in the execution character set, of the character named. If there is no such encoding, the universal-character-name is translated to an implementation-defined encoding. [*Note:* in translation phase 1, a universal-character-name is introduced whenever an actual extended character is encountered in the source text. Therefore, all extended characters are described in terms of universal-character-names. However, the actual compiler implementation may use its own native character set, so long as the same results are obtained. *end note*]

²¹⁾ They are intended for character sets where a character does not fit into a single byte.

2.13 Literals Lexical conventions 26

2.13.3 Floating literals [lex.fcon]

```
floating-literal:
    fractional-constant exponent-part<sub>opt</sub> floating-suffix<sub>opt</sub>
    digit-sequence exponent-part floating-suffix<sub>opt</sub>

fractional-constant:
    digit-sequence<sub>opt</sub> . digit-sequence
    digit-sequence .

exponent-part:
    e sign<sub>opt</sub> digit-sequence
    E sign<sub>opt</sub> digit-sequence

sign: one of
    + -

digit-sequence:
    digit
    digit-sequence digit

floating-suffix: one of
    f 1 F L
```

A floating literal consists of an integer part, a decimal point, a fraction part, an e or E, an optionally signed integer exponent, and an optional type suffix. The integer and fraction parts both consist of a sequence of decimal (base ten) digits. Either the integer part or the fraction part (not both) can be omitted; either the decimal point or the letter e (or E) and the exponent (not both) can be omitted. The integer part, the optional decimal point and the optional fraction part form the *significant part* of the floating literal. The exponent, if present, indicates the power of 10 by which the significant part is to be scaled. If the scaled value is in the range of representable values for its type, the result is the scaled value if representable, else the larger or smaller representable value nearest the scaled value, chosen in an implementation-defined manner. The type of a floating literal is double unless explicitly specified by a suffix. The suffixes f and F specify float, the suffixes l and L specify long double. If the scaled value is not in the range of representable values for its type, the program is ill-formed.

2.13.4 String literals [lex.string]

```
string-literal:

" s-char-sequence<sub>opt</sub> "

u8" s-char-sequence<sub>opt</sub> "

u" s-char-sequence<sub>opt</sub> "

U" s-char-sequence<sub>opt</sub> "

L" s-char-sequence<sub>opt</sub> "

R raw-string

u8R raw-string

uR raw-string

UR raw-string

S-char-sequence:

s-char
s-char-sequence s-char
```

27 Lexical conventions 2.13 Literals

```
s-char:
       any member of the source character set except
              the double-quote ", backslash \, or new-line character
       escape-sequence
       universal-character-name
raw-string:
       " d-char-sequence<sub>opt</sub> [ r-char-sequence<sub>opt</sub> ] d-char-sequence<sub>opt</sub> "
r-char-sequence:
       r-char
       r-char-sequence r-char
r-char:
       any member of the source character set, except
              (1), a backslash \ followed by a u or U, or
              (2), a right square bracket ] followed by the initial d-char-sequence
              (which may be empty) followed by a double quote ".
       universal-character-name
d-char-seauence:
      d-char
       d-char-sequence d-char
d-char:
       any member of the basic source character set except:
              space, the left square bracket [, the right square bracket ],
              and the control characters representing horizontal tab,
              vertical tab, form feed, and newline.
```

- A string literal is a sequence of characters (as defined in 2.13.2) surrounded by double quotes, optionally prefixed by R, u8, u8R, u, uR, U, UR, L, or LR, as in "...", R"...", u8"...", u8R"**[...]**", u"...", uR"*~ [...]*~ ", U"...", UR"zzz[...]zzz", L"...", or LR"[...]", respectively.
- 2 A string literal that has an R in the prefix is a *raw string literal*. The terminating *d-char-sequence* of a *raw-string* is the same sequence of characters as the initial *d-char-sequence*. A *d-char-sequence* shall consist of at most 16 characters.
- 3 [Note: A source-file new-line in a raw string literal results in a new-line in the resulting execution string-literal, unless preceded by a backslash. Assuming no whitespace at the beginning of lines in the following example, the assert will succeed:

```
const char *p = R"[a\
b
c]";
assert(std::strcmp(p, "ab\nc") == 0);
—end note]
```

- 4 A string literal that does not begin with u8, u, U, or L is an ordinary string literal, and is initialized with the given characters.
- 5 A string literal that begins with u8, such as u8"asdf", is a UTF-8 string literal and is initialized with the given characters as encoded in UTF-8.

2.13 Literals Lexical conventions 28

Ordinary string literals and UTF-8 string literals are also referred to as narrow string literals. A narrow string literal has type "array of n const char", where n is the size of the string as defined below, and has static storage duration (3.7).

- A string literal that begins with u, such as u"asdf", is a char16_t string literal. A char16_t string literal has type "array of n const char16_t", where n is the size of the string as defined below; it has static storage duration and is initialized with the given characters. A single c-char may produce more than one char16_t character in the form of surrogate pairs.
- 8 A string literal that begins with U, such as U"asdf", is a char32_t string literal. A char32_t string literal has type "array of n const char32_t", where n is the size of the string as defined below; it has static storage duration and is initialized with the given characters.
- 9 A string literal that begins with L, such as L"asdf", is a wide string literal. A wide string literal has type "array of n const wchar_t", where n is the size of the string as defined belowit has static storage duration and is initialized with the given characters.
- Whether all string literals are distinct (that is, are stored in nonoverlapping objects) is implementation-defined. The effect of attempting to modify a string literal is undefined.
- In translation phase 6 (2.1), adjacent string literals are concatenated. If both string literals have the same prefix, the resulting concatenated string literal has that prefix. If one string literal has no prefix, it is treated as a string literal of the same prefix as the other operand. If a UTF-8 string literal token is adjacent to a wide string literal token, the program is ill-formed. Any other concatenations are conditionally supported with implementation-defined behavior. [Note: This concatenation is an interpretation, not a conversion. —end note] [Example: Here are some examples of valid concatenations:

Table 7: string literal concatenations

ϵ													
source means		means	sou	ırce	means	sou	ırce	means					
u"a"	u"b"	u"ab"	U"a"	U"b"	U"ab"	L"a"	L"b"	L"ab"					
u"a"	"b"	u"ab"	U"a"	"b"	U"ab"	L"a"	"b"	L"ab"					
"a"	u"b"	u"ab"	"a"	U"b"	U"ab"	"a"	L"b"	L"ab"					

— end example]

Characters in concatenated strings are kept distinct.

[Example:

"\xA" "B"

contains the two characters ' \xA ' and 'B' after concatenation (and not the single hexadecimal character ' \xAB '). — end example]

- After any necessary concatenation, in translation phase 7 (2.1), '\0' is appended to every string literal so that programs that scan a string can find its end.
- 13 Escape sequences in non-raw string literals and universal-character-names in string literals have the same meaning as in character literals (2.13.2), except that the single quote ' is representable either by itself or by the escape sequence \', and the double quote " shall be preceded by a \. In a narrow string literal, a universal-character-name may map to more than one char element due to *multibyte encoding*. The size of a char32_t or wide string literal is the total

29 Lexical conventions 2.13 Literals

number of escape sequences, universal-character-names, and other characters, plus one for the terminating U'\0' or L'\0'. The size of a char16_t string literal is the total number of escape sequences, universal-character-names, and other characters, plus one for each character requiring a surrogate pair, plus one for the terminating u'\0'. [Note: The size of a char16_t string literal is the number of code units, not the number of characters. —end note] Within char32_t and char16_t literals, any universal-character-names shall be within the range 0x0 to 0x10FFFF. The size of a narrow string literal is the total number of escape sequences and other characters, plus at least one for the multibyte encoding of each universal-character-name, plus one for the terminating '\0'.

2.13.5 Boolean literals [lex.bool]

boolean-literal: false true

The Boolean literals are the keywords false and true. Such literals have type bool. They are not lvalues.

2.13.6 Pointer literals [lex.nullptr]

pointer-literal:
 nullptr

The pointer literal is the keyword nullptr. It is an rvalue of type std::nullptr_t.

2.13 Literals Lexical conventions 30

Chapter 3 Basic concepts

[basic]

- [Note: this clause presents the basic concepts of the C++ language. It explains the difference between an object and a name and how they relate to the notion of an lvalue. It introduces the concepts of a declaration and a definition and presents C++'s notion of type, scope, linkage, and storage duration. The mechanisms for starting and terminating a program are discussed. Finally, this clause presents the fundamental types of the language and lists the ways of constructing compound types from these. end note]
- 2 [Note: This clause does not cover concepts that affect only a single part of the language. Such concepts are discussed in the relevant clauses. —end note]
- 3 An *entity* is a value, object, subobject, base class subobject, array element, variable, function, instance of a function, enumerator, type, class member, template, namespace, or parameter pack.
- 4 A *name* is a use of an identifier (2.10) that denotes an entity or *label* (6.6.4, 6.1). A *variable* is introduced by the declaration of an object. The variable's name denotes the object.
- 5 Every name that denotes an entity is introduced by a *declaration*. Every name that denotes a label is introduced either by a goto statement (6.6.4) or a *labeled-statement* (6.1).
- 6 Some names denote types, classes, enumerations, or templates. In general, it is necessary to determine whether or not a name denotes one of these entities before parsing the program that contains it. The process that determines this is called *name lookup* (3.4).
- 7 Two names are the same if
 - they are identifiers composed of the same character sequence; or
 - they are the names of overloaded operator functions formed with the same operator; or
 - they are the names of user-defined conversion functions formed with the same type.
- 8 An identifier used in more than one translation unit can potentially refer to the same entity in these translation units depending on the linkage (3.5) of the identifier specified in each translation unit.

3.1 Declarations and definitions

[basic.def]

- A declaration (clause 7) introduces names into a translation unit or redeclares names introduced by previous declarations. A declaration specifies the interpretation and attributes of these names.
- 2 A declaration is a definition unless it declares a function without specifying the function's body (8.4), it contains the

extern specifier (7.1.1) or a linkage-specification²²⁾ (7.5) and neither an initializer nor a function-body, it declares a static data member in a class definition (9.4), it is a class name declaration (9.1), or it is a typedef declaration (7.1.3), a using-declaration (7.3.3), or a using-directive (7.3.4).

[Example: all but one of the following are definitions:

```
int a;
                                        // defines a
                                        // defines c
  extern const int c = 1;
                                        // defines f and defines x
  int f(int x) { return x+a; }
  struct S { int a; int b; };
                                        // defines S, S::a, and S::b
                                        // defines X
  struct X {
                                        // defines non-static data member x
    int x;
    static int y;
                                        // declares static data member y
    X(): x(0) \{ \}
                                        // defines a constructor of X
  };
  int X::y = 1;
                                        // defines X::y
  enum { up, down };
                                        // defines up and down
  namespace N { int d; }
                                        // defines N and N::d
  namespace N1 = N;
                                        // defines N1
  X anX;
                                        // defines anX
whereas these are just declarations:
                                        // declares a
  extern int a;
                                        // declares c
  extern const int c;
                                        // declares f
  int f(int);
  struct S;
                                        // declares S
  typedef int Int;
                                        // declares Int
                                        // declares anotherX
  extern X anotherX;
  using N::d;
                                        // declares N::d
— end example]
```

[Note: in some circumstances, C++ implementations implicitly define the default constructor (12.1), copy constructor (12.8), assignment operator (12.8), or destructor (12.4) member functions. [Example: given

```
#include <string>
struct C {
  std::string s;
                                 // std::string is the standard library class (clause 21)
};
int main() {
 Ca;
 C b = a;
  b = a;
}
```

the implementation will implicitly define functions to make the definition of C equivalent to

 $^{{}^{22)} \} Appearing \ inside \ the \ braced-enclosed \ \textit{declaration-seq} \ in \ a \ \textit{linkage-specification} \ does \ not \ affect \ whether \ a \ declaration \ is \ a \ definition.$

33 Basic concepts 3.2 One definition rule

```
struct C {
   std::string s;
   C(): s() { }
   C(const C& x): s(x.s) { }
   C& operator=(const C& x) { s = x.s; return *this; }
   ~C() { }
};

--end example ] --end note ]
```

- 4 [Note: a class name can also be implicitly declared by an elaborated-type-specifier (7.1.6.3). —end note]
- 5 A program is ill-formed if the definition of any object gives the object an incomplete type (3.9).

3.2 One definition rule [basic.def.odr]

- No translation unit shall contain more than one definition of any variable, function, class type, enumeration type or template.
- 2 An expression is *potentially evaluated* unless it is an unevaluated operand (clause 5) or a subexpression thereof. An object or non-overloaded function whose name appears as a potentially-evaluated expression is used unless it is an object that satisfies the requirements for appearing in a constant expression (5.19) and the Ivalue-to-rvalue conversion (4.1) is immediately applied. A virtual member function is used if it is not pure. An overloaded function is used if it is selected by overload resolution when referred to from a potentially-evaluated expression. [Note: this covers calls to named functions (5.2.2), operator overloading (clause 13), user-defined conversions (12.3.2), allocation function for placement new (5.3.4), as well as non-default initialization (8.5). A copy constructor is used even if the call is actually elided by the implementation. — end note] An allocation or deallocation function for a class is used by a new expression appearing in a potentially-evaluated expression as specified in 5.3.4 and 12.5. A deallocation function for a class is used by a delete expression appearing in a potentially-evaluated expression as specified in 5.3.5 and 12.5. A non-placement allocation or deallocation function for a class is used by the definition of a constructor of that class. A non-placement deallocation function for a class is used by the definition of the destructor of that class, or by being selected by the lookup at the point of definition of a virtual destructor (12.4).²³⁾ A copy-assignment function for a class is used by an implicitly-defined copy-assignment function for another class as specified in 12.8. A default constructor for a class is used by default initialization or value initialization as specified in 8.5. A constructor for a class is used as specified in 8.5. A destructor for a class is used as specified in 12.4.
- Every program shall contain exactly one definition of every non-inline function or object that is used in that program; no diagnostic required. The definition can appear explicitly in the program, it can be found in the standard or a user-defined library, or (when appropriate) it is implicitly defined (see 12.1, 12.4 and 12.8). An inline function shall be defined in every translation unit in which it is used.
- 4 Exactly one definition of a class is required in a translation unit if the class is used in a way that requires the class type to be complete. [*Example*: the following complete translation unit is well-formed, even though it never defines X:

```
struct X; // declare X as a struct type
struct X* x1; // use X in pointer formation
X* x2; // use X in pointer formation
```

²³⁾An implementation is not required to call allocation and deallocation functions from constructors or destructors; however, this is a permissible implementation technique.

3.2 One definition rule Basic concepts 34

— *end example*] [*Note:* the rules for declarations and expressions describe in which contexts complete class types are required. A class type T must be complete if:

- an object of type T is defined (3.1), or
- a non-static class data member of type T is declared (9.2), or
- T is used as the object type or array element type in a new-expression (5.3.4), or
- an Ivalue-to-rvalue conversion is applied to an Ivalue referring to an object of type T (4.1), or
- an expression is converted (either implicitly or explicitly) to type T (clause 4, 5.2.3, 5.2.7, 5.2.9, 5.4), or
- an expression that is not a null pointer constant, and has type other than void *, is converted to the type pointer to T or reference to T using an implicit conversion (clause 4), a dynamic_cast (5.2.7) or a static_cast (5.2.9), or
- a class member access operator is applied to an expression of type T (5.2.5), or
- the typeid operator (5.2.8) or the size of operator (5.3.3) is applied to an operand of type T, or
- a function with a return type or argument type of type T is defined (3.1) or called (5.2.2), or
- a class with a base class of type T is defined (10), or
- an Ivalue of type T is assigned to (5.17), or
- the type T is the subject of an alignof expression (5.3.6) or an alignas specifier (7.1.7).
- end note]
- 5 There can be more than one definition of a class type (clause 9), enumeration type (7.2), inline function with external linkage (7.1.2), class template (clause 14), non-static function template (14.5.6), static data member of a class template (14.5.1.3), member function of a class template (14.5.1.1), or template specialization for which some template parameters are not specified (14.7, 14.5.5) in a program provided that each definition appears in a different translation unit, and provided the definitions satisfy the following requirements. Given such an entity named D defined in more than one translation unit, then
 - each definition of D shall consist of the same sequence of tokens; and
 - in each definition of D, corresponding names, looked up according to 3.4, shall refer to an entity defined within the definition of D, or shall refer to the same entity, after overload resolution (13.3) and after matching of partial template specialization (14.8.3), except that a name can refer to a const object with internal or no linkage if the object has the same literal type in all definitions of D, and the object is initialized with a constant expression (5.19), and the value (but not the address) of the object is used, and the object has the same value in all definitions of D; and
 - in each definition of D, the overloaded operators referred to, the implicit calls to conversion functions, constructors, operator new functions and operator delete functions, shall refer to the same function, or to a function defined within the definition of D; and
 - in each definition of D, a default argument used by an (implicit or explicit) function call is treated as if its token sequence were present in the definition of D; that is, the default argument is subject to the three requirements

described above (and, if the default argument has sub-expressions with default arguments, this requirement applies recursively).²⁴⁾

— if D is a class with an implicitly-declared constructor (12.1), it is as if the constructor was implicitly defined in every translation unit where it is used, and the implicit definition in every translation unit shall call the same constructor for a base class or a class member of D. [Example:

```
// translation unit 1:
struct X {
  X(int);
  X(int, int);
};
X::X(int = 0) { }
class D: public X { };
D d2;
                                    //X(int) called by D()
// translation unit 2:
struct X {
  X(int);
  X(int, int);
};
X::X(int = 0, int = 0) { }
class D: public X { };
                                    //X(int, int) called by D();
                                    // D() 's implicit definition
                                    // violates the ODR
```

—end example] If D is a template, and is defined in more than one translation unit, then the last four requirements from the list above shall apply to names from the template's enclosing scope used in the template definition (14.6.3), and also to dependent names at the point of instantiation (14.6.2). If the definitions of D satisfy all these requirements, then the program shall behave as if there were a single definition of D. If the definitions of D do not satisfy these requirements, then the behavior is undefined.

3.3 Declarative regions and scopes

[basic.scope]

- Every name is introduced in some portion of program text called a *declarative region*, which is the largest part of the program in which that name is *valid*, that is, in which that name may be used as an unqualified name to refer to the same entity. In general, each particular name is valid only within some possibly discontiguous portion of program text called its *scope*. To determine the scope of a declaration, it is sometimes convenient to refer to the *potential scope* of a declaration. The scope of a declaration is the same as its potential scope unless the potential scope contains another declaration of the same name. In that case, the potential scope of the declaration in the inner (contained) declarative region is excluded from the scope of the declaration in the outer (containing) declarative region.
- 2 [Example: in

```
int j = 24;
int main() {
  int i = j, j;
  j = 42;
```

²⁴⁾8.3.6 describes how default argument names are looked up.

}

the identifier j is declared twice as a name (and used twice). The declarative region of the first j includes the entire example. The potential scope of the first j begins immediately after that j and extends to the end of the program, but its (actual) scope excludes the text between the , and the }. The declarative region of the second declaration of j (the j immediately before the semicolon) includes all the text between { and }, but its potential scope excludes the declaration of i. The scope of the second declaration of j is the same as its potential scope. — end example]

- 3 The names declared by a declaration are introduced into the scope in which the declaration occurs, except that the presence of a friend specifier (11.4), certain uses of the elaborated-type-specifier (7.1.6.3), and using-directives (7.3.4) alter this general behavior.
- 4 Given a set of declarations in a single declarative region, each of which specifies the same unqualified name,
 - they shall all refer to the same entity, or all refer to functions and function templates; or
 - exactly one declaration shall declare a class name or enumeration name that is not a typedef name and the other declarations shall all refer to the same object or enumerator, or all refer to functions and function templates; in this case the class name or enumeration name is hidden (3.3.8). [Note: a namespace name or a class template name must be unique in its declarative region (7.3.2, clause 14). — end note

[Note: these restrictions apply to the declarative region into which a name is introduced, which is not necessarily the same as the region in which the declaration occurs. In particular, elaborated-type-specifiers (7.1.6.3) and friend declarations (11.4) may introduce a (possibly not visible) name into an enclosing namespace; these restrictions apply to that region. Local extern declarations (3.5) may introduce a name into the declarative region where the declaration appears and also introduce a (possibly not visible) name into an enclosing namespace; these restrictions apply to both regions. — end note]

5 [Note: the name lookup rules are summarized in 3.4. — end note]

3.3.1 Point of declaration

[basic.scope.pdecl]

1 The point of declaration for a name is immediately after its complete declarator (clause 8) and before its initializer (if any), except as noted below. [Example:

```
int x = 12;
\{ int x = x; \}
```

Here the second x is initialized with its own (indeterminate) value. — end example]

2 [Note: a nonlocal name remains visible up to the point of declaration of the local name that hides it. [Example:

```
const int i = 2;
{ int i[i]; }
```

declares a local array of two integers. — end example] — end note]

The point of declaration for a class first declared by a class-specifier is immediately after the identifier or simpletemplate-id (if any) in its class-head (clause 9). The point of declaration for an enumeration is immediately after the identifier (if any) in its enum-specifier (7.2). The point of declaration of a template alias immediately follows the identifier for the alias being declared.

The point of declaration for an enumerator is immediately after its enumerator-definition. [Example:

```
const int x = 12;
{ enum { x = x }; }
```

Here, the enumerator x is initialized with the value of the constant x, namely 12. — end example]

5 After the point of declaration of a class member, the member name can be looked up in the scope of its class. [*Note:* this is true even if the class is an incomplete class. For example,

- The point of declaration of a class first declared in an *elaborated-type-specifier* is as follows:
 - for a declaration of the form

```
class-key identifier;
```

the identifier is declared to be a class-name in the scope that contains the declaration, otherwise

— for an *elaborated-type-specifier* of the form

```
class-key identifier
```

if the *elaborated-type-specifier* is used in the *decl-specifier-seq* or *parameter-declaration-clause* of a function defined in namespace scope, the *identifier* is declared as a *class-name* in the namespace that contains the declaration; otherwise, except as a friend declaration, the *identifier* is declared in the smallest non-class, non-function-prototype scope that contains the declaration. [*Note:* These rules also apply within templates. — *end note*] [*Note:* Other forms of *elaborated-type-specifier* do not declare a new name, and therefore must refer to an existing *type-name*. See 3.4.4 and 7.1.6.3. — *end note*]

- 7 The point of declaration for an *injected-class-name* (9) is immediately following the opening brace of the class definition.
- The point of declaration for a function-local predefined variable (8.4) is immediately before the *function-body* of a function definition.
- 9 [Note: friend declarations refer to functions or classes that are members of the nearest enclosing namespace, but they do not introduce new names into that namespace (7.3.1.2). Function declarations at block scope and object declarations with the extern specifier at block scope refer to delarations that are members of an enclosing namespace, but they do not introduce new names into that scope. —end note]
- 10 [Note: For point of instantiation of a template, see 14.6.4.1.—end note]

3.3.2 Local scope [basic.scope.local]

A name declared in a block (6.3) is local to that block. Its potential scope begins at its point of declaration (3.3.1) and ends at the end of its declarative region.

- The potential scope of a function parameter name (including one appearing in a lambda-parameter-declaration-clause) or of a function-local predefined variable in a function definition (8.4) begins at its point of declaration. If the function has a function-try-block the potential scope of a parameter or of a function-local predefined variable ends at the end of the last associated handler, otherwise it ends at the end of the outermost block of the function definition. A parameter name shall not be redeclared in the outermost block of the function definition nor in the outermost block of any handler associated with a function-try-block.
- The name in a catch exception-declaration is local to the handler and shall not be redeclared in the outermost block of the handler.
- 4 Names declared in the for-init-statement, and in the condition of if, while, for, and switch statements are local to the if, while, for, or switch statement (including the controlled statement), and shall not be redeclared in a subsequent condition of that statement nor in the outermost block (or, for the if statement, any of the outermost blocks) of the controlled statement; see 6.4.

3.3.3 Function prototype scope

[basic.scope.proto]

In a function declaration, or in any function declarator except the declarator of a function definition (8.4), names of parameters (if supplied) have function prototype scope, which terminates at the end of the nearest enclosing function declarator.

3.3.4 Function scope [basic.funscope]

Labels (6.1) have function scope and may be used anywhere in the function in which they are declared. Only labels have function scope.

3.3.5 Namespace scope

[basic.scope.namespace]

The declarative region of a namespace-definition is its namespace-body. The potential scope denoted by an originalnamespace-name is the concatenation of the declarative regions established by each of the namespace-definitions in the same declarative region with that *original-namespace-name*. Entities declared in a *namespace-body* are said to be members of the namespace, and names introduced by these declarations into the declarative region of the namespace are said to be *member names* of the namespace. A namespace member name has namespace scope. Its potential scope includes its namespace from the name's point of declaration (3.3.1) onwards; and for each using-directive (7.3.4) that nominates the member's namespace, the member's potential scope includes that portion of the potential scope of the using-directive that follows the member's point of declaration. [Example:

```
namespace N {
  int i;
  int g(int a) { return a; }
  int j();
  void q();
}
namespace { int l=1; }
// the potential scope of 1 is from its point of declaration
// to the end of the translation unit
namespace N {
  int g(char a) {
                       // overloads N::g(int)
    return 1+a;
                       // 1 is from unnamed namespace
```

- end example]
- 2 A namespace member can also be referred to after the :: scope resolution operator (5.1) applied to the name of its namespace or the name of a namespace which nominates the member's namespace in a *using-directive*; see 3.4.3.2.
- 3 The outermost declarative region of a translation unit is also a namespace, called the *global namespace*. A name declared in the global namespace has *global namespace scope* (also called *global scope*). The potential scope of such a name begins at its point of declaration (3.3.1) and ends at the end of the translation unit that is its declarative region. Names with global namespace scope are said to be *global*.

3.3.6 Class scope [basic.scope.class]

- 1 The following rules describe the scope of names declared in classes.
 - 1) The potential scope of a name declared in a class consists not only of the declarative region following the name's point of declaration, but also of all function bodies and default arguments in that class (including such things in nested classes).
 - 2) A name N used in a class S shall refer to the same declaration in its context and when re-evaluated in the completed scope of S. No diagnostic is required for a violation of this rule.
 - 3) If reordering member declarations in a class yields an alternate valid program under (1) and (2), the program is ill-formed, no diagnostic is required.
 - 4) A name declared within a member function hides a declaration of the same name whose scope extends to or past the end of the member function's class.
 - 5) The potential scope of a declaration that extends to or past the end of a class definition also extends to the regions defined by its member definitions, even if the members are defined lexically outside the class (this includes static data member definitions, nested class definitions, member function definitions (including the member function body and any portion of the declarator part of such definitions which follows the identifier, including a *parameter-declaration-clause* and any default arguments (8.3.6).[*Example:*

- 2 The name of a class member shall only be used as follows:
 - in the scope of its class (as described above) or a class derived (clause 10) from its class,
 - after the . operator applied to an expression of the type of its class (5.2.5) or a class derived from its class,
 - after the -> operator applied to a pointer to an object of its class (5.2.5) or a class derived from its class,
 - after the :: scope resolution operator (5.1) applied to the name of its class or a class derived from its class.

3.3.7 Enumeration scope

[basic.scope.enum]

The name of a scoped enumerator (7.2) has *enumeration scope*. Its potential scope begins at its point of declaration and terminates at the end of the *enum-specifier*.

3.3.8 Name hiding [basic.scope.hiding]

- A name can be hidden by an explicit declaration of that same name in a nested declarative region or derived class (10.2).
- A class name (9.1) or enumeration name (7.2) can be hidden by the name of an object, function, or enumerator declared in the same scope. If a class or enumeration name and an object, function, or enumerator are declared in the same scope (in any order) with the same name, the class or enumeration name is hidden wherever the object, function, or enumerator name is visible.
- In a member function definition, the declaration of a local name hides the declaration of a member of the class with the same name; see 3.3.6. The declaration of a member in a derived class (clause 10) hides the declaration of a member of a base class of the same name; see 10.2.
- 4 During the lookup of a name qualified by a namespace name, declarations that would otherwise be made visible by a *using-directive* can be hidden by declarations with the same name in the namespace containing the *using-directive*; see (3.4.3.2).

41 Basic concepts 3.4 Name lookup

If a name is in scope and is not hidden it is said to be visible.

3.4 Name lookup [basic.lookup]

The name lookup rules apply uniformly to all names (including *typedef-names* (7.1.3), *namespace-names* (7.3) and *class-names* (9.1)) wherever the grammar allows such names in the context discussed by a particular rule. Name lookup associates the use of a name with a declaration (3.1) of that name. Name lookup shall find an unambiguous declaration for the name (see 10.2). Name lookup may associate more than one declaration with a name if it finds the name to be a function name; the declarations are said to form a set of overloaded functions (13.1). Overload resolution (13.3) takes place after name lookup has succeeded. The access rules (clause 11) are considered only once name lookup and function overload resolution (if applicable) have succeeded. Only after name lookup, function overload resolution (if applicable) and access checking have succeeded are the attributes introduced by the name's declaration used further in expression processing (clause 5).

- 2 A name "looked up in the context of an expression" is looked up as an unqualified name in the scope where the expression is found.
- 3 The injected-class-name of a class (clause 9) is also considered to be a member of that class for the purposes of name hiding and lookup.
- 4 [*Note:* 3.5 discusses linkage issues. The notions of scope, point of declaration and name hiding are discussed in 3.3. *end note*]

3.4.1 Unqualified name lookup

[basic.lookup.unqual]

- In all the cases listed in 3.4.1, the scopes are searched for a declaration in the order listed in each of the respective categories; name lookup ends as soon as a declaration is found for the name. If no declaration is found, the program is ill-formed.
- 2 The declarations from the namespace nominated by a *using-directive* become visible in a namespace enclosing the *using-directive*; see 7.3.4. For the purpose of the unqualified name lookup rules described in 3.4.1, the declarations from the namespace nominated by the *using-directive* are considered members of that enclosing namespace.
- The lookup for an unqualified name used as the *postfix-expression* of a function call is described in 3.4.2. [*Note:* for purposes of determining (during parsing) whether an expression is a *postfix-expression* for a function call, the usual name lookup rules apply. The rules in 3.4.2 have no effect on the syntactic interpretation of an expression. For example,

Because the expression is not a function call, the argument-dependent name lookup (3.4.2) does not apply and the friend function f is not found. — *end note*]

3.4 Name lookup Basic concepts 42

4 A name used in global scope, outside of any function, class or user-declared namespace, shall be declared before its use in global scope.

- 5 A name used in a user-declared namespace outside of the definition of any function or class shall be declared before its use in that namespace or before its use in a namespace enclosing its namespace.
- A name used in the definition of a function following the function's *declarator-id*²⁵) that is a member of namespace N (where, only for the purpose of exposition, N could represent the global scope) shall be declared before its use in the block in which it is used or in one of its enclosing blocks (6.3) or, shall be declared before its use in namespace N or, if N is a nested namespace, shall be declared before its use in one of N 's enclosing namespaces. [*Example:*

```
namespace A {
   namespace N {
      void f();
   }
}
void A::N::f() {
   i = 5;
   // The following scopes are searched for a declaration of i:
   // 1) outermost block scope of A::N::f, before the use of i
   // 2) scope of namespace N
   // 3) scope of namespace A
   // 4) global scope, before the definition of A::N::f
}
```

— end example]

- 7 A name used in the definition of a class X outside of a member function body or nested class definition²⁶⁾ shall be declared in one of the following ways:
 - before its use in class X or be a member of a base class of X (10.2), or
 - if X is a nested class of class Y (9.7), before the definition of X in Y, or shall be a member of a base class of Y (this lookup applies in turn to Y 's enclosing classes, starting with the innermost enclosing class), ²⁷⁾ or
 - if X is a local class (9.8) or is a nested class of a local class, before the definition of class X in a block enclosing the definition of class X, or
 - if X is a member of namespace N, or is a nested class of a class that is a member of N, or is a local class or a nested class within a local class of a function that is a member of N, before the definition of class X in namespace N or in one of N 's enclosing namespaces.

[Example:

```
namespace M {
  class B { };
}
```

²⁵⁾This refers to unqualified names that occur, for instance, in a type or default argument expression in the *parameter-declaration-clause* or used in the function body.

²⁶⁾ This refers to unqualified names following the class name; such a name may be used in the base-clause or may be used in the class definition.

²⁷⁾ This lookup applies whether the definition of X is nested within Y 's definition or whether X 's definition appears in a namespace scope enclosing Y 's definition (9.7).

43 Basic concepts 3.4 Name lookup

```
namespace N {
  class Y : public M::B {
    class X {
       int a[i];
    };
  };
}

// The following scopes are searched for a declaration of i:
// 1) scope of class N::Y::X, before the use of i
// 2) scope of class N::Y, before the definition of N::Y::X
// 3) scope of N::Y's base class M::B
// 4) scope of namespace N, before the definition of N::Y
// 5) global scope, before the definition of N
```

— end example] [Note: when looking for a prior declaration of a class or function introduced by a friend declaration, scopes outside of the innermost enclosing namespace scope are not considered; see 7.3.1.2. — end note] [Note: 3.3.6 further describes the restrictions on the use of names in a class definition. 9.7 further describes the restrictions on the use of names in nested class definitions. 9.8 further describes the restrictions on the use of names in local class definitions. — end note]

- 8 A name used in the definition of a member function (9.3) of class X following the function's *declarator-id* ²⁸⁾ shall be declared in one of the following ways:
 - before its use in the block in which it is used or in an enclosing block (6.3), or
 - shall be a member of class X or be a member of a base class of X (10.2), or
 - if X is a nested class of class Y (9.7), shall be a member of Y, or shall be a member of a base class of Y (this lookup applies in turn to Y's enclosing classes, starting with the innermost enclosing class), ²⁹⁾ or
 - if X is a local class (9.8) or is a nested class of a local class, before the definition of class X in a block enclosing the definition of class X, or
 - if X is a member of namespace N, or is a nested class of a class that is a member of N, or is a local class or a nested class within a local class of a function that is a member of N, before the member function definition, in namespace N or in one of N 's enclosing namespaces.

[Example:

```
class B { };
namespace M {
  namespace N {
    class X : public B {
    void f();
    };
}
```

²⁸⁾ That is, an unqualified name that occurs, for instance, in a type or default argument expression in the *parameter-declaration-clause* or in the function body.

²⁹⁾ This lookup applies whether the member function is defined within the definition of class X or whether the member function is defined in a namespace scope enclosing X's definition.

3.4 Name lookup Basic concepts 44

```
}
void M::N::X::f() {
    i = 16;
}

// The following scopes are searched for a declaration of i:
// 1) outermost block scope of M::N::X::f, before the use of i
// 2) scope of class M::N::X
// 3) scope of M::N::X's base class B
// 4) scope of namespace M::N
// 5) scope of namespace M
// 6) global scope, before the definition of M::N::X::f
```

— end example] [Note: 9.3 and 9.4 further describe the restrictions on the use of names in member function definitions. 9.7 further describes the restrictions on the use of names in the scope of nested classes. 9.8 further describes the restrictions on the use of names in local class definitions. — end note]

- 9 Name lookup for a name used in the definition of a friend function (11.4) defined inline in the class granting friendship shall proceed as described for lookup in member function definitions. If the friend function is not defined in the class granting friendship, name lookup in the friend function definition shall proceed as described for lookup in namespace member function definitions.
- In a friend declaration naming a member function, a name used in the function declarator and not part of a *template-argument* in a *template-id* is first looked up in the scope of the member function's class. If it is not found, or if the name is part of a *template-argument* in a *template-id*, the look up is as described for unqualified names in the definition of the class granting friendship. [*Example:*

- During the lookup for a name used as a default argument (8.3.6) in a function *parameter-declaration-clause* or used in the *expression* of a *mem-initializer* for a constructor (12.6.2), the function parameter names are visible and hide the names of entities declared in the block, class or namespace scopes containing the function declaration. [*Note:* 8.3.6 further describes the restrictions on the use of names in default arguments. 12.6.2 further describes the restrictions on the use of names in a *ctor-initializer*. *end note*]
- 12 During the lookup of a name used in the *constant-expression* of an *enumerator-definition*, previously declared *enumerators* of the enumeration are visible and hide the names of entities declared in the block, class, or namespace scopes containing the *enum-specifier*.

45 Basic concepts 3.4 Name lookup

13 A name used in the definition of a static data member of class X (9.4.2) (after the *qualified-id* of the static member) is looked up as if the name was used in a member function of X. [*Note:* 9.4.2 further describes the restrictions on the use of names in the definition of a static data member. — *end note*]

14 If a variable member of a namespace is defined outside of the scope of its namespace then any name used in the definition of the variable member (after the *declarator-id*) is looked up as if the definition of the variable member occurred in its namespace. [*Example*:

- 15 A name used in the handler for a *function-try-block* (clause 15) is looked up as if the name was used in the outermost block of the function definition. In particular, the function parameter names shall not be redeclared in the *exception-declaration* nor in the outermost block of a handler for the *function-try-block*. Names declared in the outermost block of the function definition are not found when looked up in the scope of a handler for the *function-try-block*. [Note: but
- 16 [Note: the rules for name lookup in template definitions are described in 14.6. end note]

3.4.2 Argument-dependent name lookup

function parameter names are found. — end note

[basic.lookup.argdep]

- When an unqualified name is used as the *postfix-expression* in a function call (5.2.2), other namespaces not considered during the usual unqualified lookup (3.4.1) may be searched, and in those namespaces, namespace-scope friend function declarations (11.4) not otherwise visible may be found. These modifications to the search depend on the types of the arguments (and for template arguments, the namespace of the template argument).
- 2 For each argument type T in the function call, there is a set of zero or more associated namespaces and a set of zero or more associated classes to be considered. The sets of namespaces and classes is determined entirely by the types of the function arguments (and the namespace of any template template argument). Typedef names and *using-declarations* used to specify the types do not contribute to this set. The sets of namespaces and classes are determined in the following way:
 - If T is a fundamental type, its associated sets of namespaces and classes are both empty.
 - If T is a class type (including unions), its associated classes are: the class itself; the class of which it is a member, if any; and its direct and indirect base classes. Its associated namespaces are the namespaces of which its associated classes are members. Furthermore, if T is a class template specialization, its associated namespaces and classes also include: the namespaces and classes associated with the types of the template arguments provided for template type parameters (excluding template template parameters); the namespaces of which any template template arguments are members; and the classes of which any member templates used as template template arguments are members. [Note: Non-type template arguments do not contribute to the set of associated namespaces. end note]

3.4 Name lookup Basic concepts 46

— If T is an enumeration type, its associated namespace is the namespace in which it is defined. If it is class member, its associated class is the member's class; else it has no associated class.

- If T is a pointer to U or an array of U, its associated namespaces and classes are those associated with U.
- If T is a function type, its associated namespaces and classes are those associated with the function parameter types and those associated with the return type.
- If T is a pointer to a member function of a class X, its associated namespaces and classes are those associated with the function parameter types and return type, together with those associated with X.
- If T is a pointer to a data member of class X, its associated namespaces and classes are those associated with the member type together with those associated with X.

If an associated namespace is an inline namespace (7.3.1), its enclosing namespace is also included in the set. If an associated namespace directly contains inline namespaces, those inline namespaces are also included in the set. In addition, if the argument is the name or address of a set of overloaded functions and/or function templates, its associated classes and namespaces are the union of those associated with each of the members of the set: the namespace in which the function or function template is defined and the classes and namespaces associated with its (non-dependent) parameter types and return type.

- 3 Let X be the lookup set produced by unqualified lookup (3.4.1) and let Y be the lookup set produced by argument dependent lookup (defined as follows). If X contains
 - a declaration of a class member, or
 - a block-scope function declaration that is not a using-declaration, or
 - a declaration that is neither a function or a function template

then Y is empty. Otherwise Y is the set of declarations found in the namespaces associated with the argument types as described below. The set of declarations found by the lookup of the name is the union of X and Y. [Note: the namespaces and classes associated with the argument types can include namespaces and classes already considered by the ordinary unqualified lookup. —end note] [Example:

— end example]

4 When considering an associated namespace, the lookup is the same as the lookup performed when the associated namespace is used as a qualifier (3.4.3.2) except that:

47 Basic concepts 3.4 Name lookup

- Any using-directives in the associated namespace are ignored.
- Any namespace-scope friend functions or friend function templates declared in associated classes are visible within their respective namespaces even if they are not visible during an ordinary lookup (11.4).
- All names except those of (possibly overloaded) functions and function templates are ignored.

3.4.3 Qualified name lookup

[basic.lookup.qual]

The name of a class or namespace member or enumerator can be referred to after the :: scope resolution operator (5.1) applied to a *nested-name-specifier* that nominates its class, namespace, or enumeration. During the lookup for a name preceding the :: scope resolution operator, object, function, and enumerator names are ignored. If the name found does not designate a namespace or a class, enumeration, or dependent type, the program is ill-formed. [Example:

- end example]
- 2 [*Note:* Multiply qualified names, such as N1::N2::N3::n, can be used to refer to members of nested classes (9.7) or members of nested namespaces. *end note*]
- 3 In a declaration in which the *declarator-id* is a *qualified-id*, names used before the *qualified-id* being declared are looked up in the defining namespace scope; names following the *qualified-id* are looked up in the scope of the member's class or namespace. [*Example*:

— end example]

4 A name prefixed by the unary scope operator :: (5.1) is looked up in global scope, in the translation unit where it is used. The name shall be declared in global namespace scope or shall be a name whose declaration is visible in global scope because of a *using-directive* (3.4.3.2). The use of :: allows a global name to be referred to even if its identifier has been hidden (3.3.8).

3.4 Name lookup Basic concepts 48

A name prefixed by a *nested-name-specifier* that nominates an enumeration type shall represent an *enumerator* of that enumeration.

6 If a *pseudo-destructor-name* (5.2.4) contains a *nested-name-specifier*, the *type-names* are looked up as types in the scope designated by the *nested-name-specifier*. Similarly, in a *qualified-id* of the form:

```
::_{opt} nested-name-specifier_{opt} class-name ::\sim class-name
```

the second *class-name* is looked up in the same scope as the first. [Example:

```
struct C {
  typedef int I;
typedef int I1, I2;
extern int* p;
extern int* q;
p->C::I::~I();
                       // I is looked up in the scope of C
q->I1::~I2();
                       // I2 is looked up in the scope of
                       // the postfix-expression
struct A {
  ~A();
};
typedef A AB;
int main() {
  AB *p;
  p->AB::~AB();
                       // explicitly calls the destructor for A
```

— end example] [Note: 3.4.5 describes how name lookup proceeds after the . and -> operators. — end note]

3.4.3.1 Class members [class.qual]

If the *nested-name-specifier* of a *qualified-id* nominates a class, the name specified after the *nested-name-specifier* is looked up in the scope of the class (10.2), except for the cases listed below. The name shall represent one or more members of that class or of one of its base classes (clause 10). [*Note:* a class member can be referred to using a *qualified-id* at any point in its potential scope (3.3.6). —*end note*] The exceptions to the name lookup rule above are the following:

- a destructor name is looked up as specified in 3.4.3;
- a *conversion-type-id* of an *operator-function-id* is looked up both in the scope of the class and in the context in which the entire *postfix-expression* occurs and shall refer to the same type in both contexts;
- the names in a *template-argument* of a *template-id* are looked up in the context in which the entire *postfix-expression* occurs.
- the lookup for a name specified in a *using-declaration* (7.3.3) also finds class or enumeration names hidden within the same scope (3.3.8).
- 2 In a lookup in which the constructor is an acceptable lookup result, if and the nested-name-specifier nominates a class C:

49 Basic concepts 3.4 Name lookup

— if the name specified after the *nested-name-specifier*, when looked up in C, is the injected-class-name of C (clause 9), or

— if the name specified after the *nested-name-specifier* is the same as the *identifier* or the *simple-template-id*'s *template-name* in the last component of the *nested-name-specifier*,

, and the name specified after the nested name-specifier, when looked up in C, is the injected class name of C (clause 9), the name is instead considered to name the constructor of class C. [Note: For example, the constructor is not an acceptable lookup result in an elaborated-type-specifier so the constructor would not be used in place of the injected class-name. —end note] Such a constructor name shall be used only in the declarator-id of a declaration that names a constructor or in a using-declaration. [Example:

A class member name hidden by a name in a nested declarative region or by the name of a derived class member can still be found if qualified by the name of its class followed by the :: operator.

3.4.3.2 Namespace members

[namespace.qual]

- 1 If the *nested-name-specifier* of a *qualified-id* nominates a namespace, the name specified after the *nested-name-specifier* is looked up in the scope of the namespace, except that the names in a *template-argument* of a *template-id* are looked up in the context in which the entire *postfix-expression* occurs.
- Given X::m (where X is a user-declared namespace), or given::m (where X is the global namespace), let S be the set of all declarations of m in X and in the transitive closure of all namespaces nominated by using-directives in X and its used namespaces, except that using-directives that nominate non-inline namespaces (7.3.1) are ignored in any namespace, including X, directly containing one or more declarations of m. No namespace is searched more than once in the lookup of a name. If S is the empty set, the program is ill-formed. Otherwise, if S has exactly one member, or if the context of the reference is a using-declaration (7.3.3), S is the required set of declarations of m. Otherwise if the use of m is not one that allows a unique declaration to be chosen from S, the program is ill-formed. [Example:

```
int x;
namespace Y {
   void f(float);
   void h(int);
}
namespace Z {
   void h(double);
}
```

3.4 Name lookup Basic concepts 50

```
namespace A {
  using namespace Y;
  void f(int);
  void g(int);
  int i;
}
namespace B {
  using namespace Z;
  void f(char);
  int i;
}
namespace AB {
  using namespace A;
  using namespace B;
  void g();
void h()
  AB::g();
                         // g is declared directly in AB,
                         // therefore S is { AB::g() } and AB::g() is chosen
                         // f is not declared directly in AB so the rules are
  AB::f(1);
                         // applied recursively to A and B;
                         /\!/ name space \ Y \ is \ not \ searched \ and \ Y:: \texttt{f(float)}
                         // is not considered;
                         //S is { A::f(int), B::f(char) } and overload
                         // resolution chooses A::f(int)
  AB::f('c');
                         // as above but resolution chooses B::f(char)
                         // x is not declared directly in AB, and
  AB::x++;
                         // is not declared in A or B, so the rules are
                         // applied recursively to Y and Z,
                         // S is { } so the program is ill-formed
  AB::i++;
                         // i is not declared directly in AB so the rules are
                         // applied recursively to A and B,
                         /\!/ S is { A::i, B::i} so the use is ambiguous
                         // and the program is ill-formed
  AB::h(16.8);
                         // h is not declared directly in AB and
                         // not declared directly in A or B so the rules are
                         // applied recursively to Y and Z,
                         //S is { Y::h(int), Z::h(double) } and overload
                         // resolution chooses Z::h(double)
}
```

3 The same declaration found more than once is not an ambiguity (because it is still a unique declaration). For example:

namespace A {

51 Basic concepts 3.4 Name lookup

```
int a;
     namespace B {
       using namespace A;
     namespace C {
       using namespace A;
     namespace BC {
       using namespace B;
       using namespace C;
     void f()
     {
                          // OK: S is { A::a, A::a }
       BC::a++;
     }
     namespace D {
       using A::a;
     {\tt namespace\ BD\ \{}
       using namespace B;
       using namespace D;
     void g()
     {
       BD::a++;
                          // OK: S is { A::a, A::a}
4 Because each referenced namespace is searched at most once, the following is well-defined:
     namespace B {
       int b;
     }
     namespace A {
       using namespace B;
       int a;
     }
     namespace B {
       using namespace A;
```

3.4 Name lookup Basic concepts 52

5 During the lookup of a qualified namespace member name, if the lookup finds more than one declaration of the member, and if one declaration introduces a class name or enumeration name and the other declarations either introduce the same object, the same enumerator or a set of functions, the non-type name hides the class or enumeration name if and only if the declarations are from the same namespace; otherwise (the declarations are from different namespaces), the program is ill-formed. [Example:

In a declaration for a namespace member in which the *declarator-id* is a *qualified-id*, given that the *qualified-id* for the namespace member has the form

nested-name-specifier unqualified-id

the unqualified-id shall name a member of the namespace designated by the nested-name-specifier. [Example:

```
namespace A {
   namespace B {
      void f1(int);
   }
   using namespace B;
}
void A::f1(int){ } // ill-formed, f1 is not a member of A
```

—end example] However, in such namespace member declarations, the nested-name-specifier may rely on usingdirectives to implicitly provide the initial part of the nested-name-specifier. [Example: 53 Basic concepts 3.4 Name lookup

```
namespace A {
   namespace B {
      void f1(int);
   }
}

namespace C {
   namespace D {
      void f1(int);
   }
}

using namespace A;
using namespace A;
using namespace C::D;
void B::f1(int){ } //OK, defines A::B::f1(int)

—end example]
```

3.4.4 Elaborated type specifiers

[basic.lookup.elab]

- An *elaborated-type-specifier* (7.1.6.3) may be used to refer to a previously declared *class-name* or *enum-name* even though the name has been hidden by a non-type declaration (3.3.8).
- 2 If the *elaborated-type-specifier* has no *nested-name-specifier*, and unless the *elaborated-type-specifier* appears in a declaration with the following form:

```
class-key identifier;
```

the *identifier* is looked up according to 3.4.1 but ignoring any non-type names that have been declared. If the *elaborated-type-specifier* is introduced by the enum keyword and this lookup does not find a previously declared *type-name*, the *elaborated-type-specifier* is ill-formed. If the *elaborated-type-specifier* is introduced by the *class-key* and this lookup does not find a previously declared *type-name*, or if the *elaborated-type-specifier* appears in a declaration with the form:

```
class-key identifier;
```

the elaborated-type-specifier is a declaration that introduces the class-name as described in 3.3.1.

3 If the *elaborated-type-specifier* has a *nested-name-specifier*, qualified name lookup is performed, as described in 3.4.3, but ignoring any non-type names that have been declared. If the name lookup does not find a previously declared *type-name*, the *elaborated-type-specifier* is ill-formed. [*Example:*

3.4 Name lookup Basic concepts 54

```
// at global scope.
  /* ... */
struct Base {
                                     // OK: Declares nested Data
  struct Data;
                        thatData; // OK: Refers to ::Data
  struct ::Data*
  struct Base::Data* thisData; // OK: Refers to nested Data
  friend class ::Data;
                                    // OK: global Data is a friend
                                    // OK: nested Data is a friend
  friend class Data;
  struct Data { /* ... */ }; // Defines nested Data
};
                                     // OK: Redeclares Data at global scope
struct Data;
struct :: Data;
                                     // error: cannot introduce a qualified type (7.1.6.3)
struct Base::Data;
                                     // error: cannot introduce a qualified type (7.1.6.3)
struct Base::Datum;
                                     // error: Datum undefined
struct Base::Data* pBase;
                                     // OK: refers to nested Data
```

— end example]

3.4.5 Class member access

[basic.lookup.classref]

- In a class member access expression (5.2.5), if the . or -> token is immediately followed by an *identifier* followed by a <, the identifier must be looked up to determine whether the < is the beginning of a template argument list (14.2) or a less-than operator. The identifier is first looked up in the class of the object expression. If the identifier is not found, it is then looked up in the context of the entire *postfix-expression* and shall name a class or function template. If the lookup in the class of the object expression finds a template, the name is also looked up in the context of the entire *postfix-expression* and
 - if the name is not found, the name found in the class of the object expression is used, otherwise
 - if the name is found in the context of the entire *postfix-expression* and does not name a class template, the name found in the class of the object expression is used, otherwise
 - if the name found is a class template, it shall refer to the same entity as the one found in the class of the object expression, otherwise the program is ill-formed.
- 2 If the *id-expression* in a class member access (5.2.5) is an *unqualified-id*, and the type of the object expression is of a class type C, the *unqualified-id* is looked up in the scope of class C. If the type of the object expression is of pointer to scalar type, the *unqualified-id* is looked up in the context of the complete *postfix-expression*.
- 3 If the *unqualified-id* is ~ *type-name*, the *type-name* is looked up in the context of the entire *postfix-expression*. If the type T of the object expression is of a class type C, the *type-name* is also looked up in the scope of class C. At least one of the lookups shall find a name that refers to (possibly cv-qualified) T.
- 4 If the id-expression in a class member access is a qualified-id of the form

```
class-name-or-namespace-name::...
```

the *class-name-or-namespace-name* following the . or -> operator is looked up both in the context of the entire *postfix-expression* and in the scope of the class of the object expression. If the name is found only in the scope of the class

of the object expression, the name shall refer to a *class-name*. If the name is found only in the context of the entire *postfix-expression*, the name shall refer to a *class-name* or *namespace-name*. If the name is found in both contexts, the *class-name-or-namespace-name* shall refer to the same entity.

5 If the *qualified-id* has the form

```
::class-name-or-namespace-name::...
```

the class-name-or-namespace-name is looked up in global scope as a class-name or namespace-name.

- 6 If the *nested-name-specifier* contains a *simple-template-id* (14.2), the names in its *template-arguments* are looked up in the context in which the entire *postfix-expression* occurs.
- 7 If the *id-expression* is a *conversion-function-id*, its *conversion-type-id* shall denote the same type in both the context in which the entire *postfix-expression* occurs and in the context of the class of the object expression (or the class pointed to by the pointer expression).

3.4.6 Using-directives and namespace aliases

[basic.lookup.udir]

When looking up a *namespace-name* in a *using-directive* or *namespace-alias-definition*, only namespace names are considered.

3.5 Program and linkage

[basic.link]

A *program* consists of one or more *translation units* (clause 2) linked together. A translation unit consists of a sequence of declarations.

translation-unit: declaration-seq_{opt}

- A name is said to have *linkage* when it might denote the same object, reference, function, type, template, namespace or value as a name introduced by a declaration in another scope:
 - When a name has *external linkage*, the entity it denotes can be referred to by names from scopes of other translation units or from other scopes of the same translation unit.
 - When a name has *internal linkage*, the entity it denotes can be referred to by names from other scopes in the same translation unit.
 - When a name has *no linkage*, the entity it denotes cannot be referred to by names from other scopes.
- 3 A name having namespace scope (3.3.5) has internal linkage if it is the name of
 - an object, reference, function or function template that is explicitly declared static or,
 - an object or reference that is explicitly declared const and neither explicitly declared extern nor previously declared to have external linkage; or
 - a data member of an anonymous union.
- 4 A name having namespace scope has external linkage if it is the name of
 - an object or reference, unless it has internal linkage; or
 - a function, unless it has internal linkage; or

- a named class (clause 9), or an unnamed class defined in a typedef declaration in which the class has the typedef name for linkage purposes (7.1.3); or
- a named enumeration (7.2), or an unnamed enumeration defined in a typedef declaration in which the enumeration has the typedef name for linkage purposes (7.1.3); or
- an enumerator belonging to an enumeration with external linkage; or
- a template, unless it is a function template that has internal linkage (clause 14); or
- a namespace (7.3), unless it is declared within an unnamed namespace.
- In addition, a member function, static data member, a named class or enumeration of class scope, or an unnamed class or enumeration defined in a class-scope typedef declaration such that the class or enumeration has the typedef name for linkage purposes (7.1.3), has external linkage if the name of the class has external linkage.
- The name of a function declared in block scope, and the name of an object declared by a block scope extern declaration, have linkage. If there is a visible declaration of an entity with linkage having the same name and type, ignoring entities declared outside the innermost enclosing namespace scope, the block scope declaration declares that same entity and receives the linkage of the previous declaration. If there is more than one such matching entity, the program is ill-formed. Otherwise, if no matching entity is found, the block scope entity receives external linkage. [Example:

```
static void f();
                                     // 1
static int i = 0;
void g() {
                                     // internal linkage
  extern void f();
                                     // 2: i has no linkage
  int i;
    extern void f();
                                     // internal linkage
    extern int i;
                                     // 3: external linkage
  }
}
```

There are three objects named i in this program. The object with internal linkage introduced by the declaration in global scope (line $\frac{1}{1}$), the object with automatic storage duration and no linkage introduced by the declaration on line //2, and the object with static storage duration and external linkage introduced by the declaration on line //3. — end example]

When a block scope declaration of an entity with linkage is not found to refer to some other declaration, then that entity is a member of the innermost enclosing namespace. However such a declaration does not introduce the member name in its namespace scope. [Example:

```
namespace X {
  void p() {
    q();
                                      // error: q not yet declared
    extern void q();
                                      // q is a member of namespace X
  void middle() {
                                      // error: q not yet declared
    q();
  }
```

```
void q() { /* ... */ }  // definition of X::q
}

void q() { /* ... */ }  // some other, unrelated q

—end example ]
```

- 8 Names not covered by these rules have no linkage. Moreover, except as noted, a name declared in a local scope (3.3.2) has no linkage. A type is said to have linkage if and only if:
 - it is a class or enumeration type that is named (or has a name for linkage purposes (7.1.3)) and the name has linkage; or
 - it is a specialization of a class template $(14)^{30}$; or
 - it is a fundamental type (3.9.1); or
 - it is a compound type (3.9.2) other than a class or enumeration, compounded exclusively from types that have linkage; or
 - it is a cv-qualified (3.9.3) version of a type that has linkage.

A type without linkage shall not be used as the type of a variable or function with linkage, unless the variable or function has extern "C" linkage (7.5). [*Note:* in other words, a type without linkage contains a class or enumeration that cannot be named outside its translation unit. An entity with external linkage declared using such a type could not correspond to any other entity in another translation unit of the program and thus is not permitted. Also note that classes with linkage may contain members whose types do not have linkage, and that typedef names are ignored in the determination of whether a type has linkage. —*end note*] [*Example:*

- end example This implies that names with no linkage cannot be used as template arguments (14.3).
- 9 Two names that are the same (clause 3) and that are declared in different scopes shall denote the same object, reference, function, type, enumerator, template or namespace if
 - both names have external linkage or else both names have internal linkage and are declared in the same translation unit; and
 - both names refer to members of the same namespace or to members, not by inheritance, of the same class; and
 - when both names denote functions, the parameter-type-lists of the functions (8.3.5) are identical; and
 - when both names denote function templates, the signatures (14.5.6.1) are the same.

³⁰⁾ A class template always has external linkage, and the requirements of 14.3.1 and 14.3.2 ensure that the template arguments will also have appropriate linkage.

3.6 Start and termination Basic concepts 58

After all adjustments of types (during which typedefs (7.1.3) are replaced by their definitions), the types specified by all declarations referring to a given object or function shall be identical, except that declarations for an array object can specify array types that differ by the presence or absence of a major array bound (8.3.4). A violation of this rule on type identity does not require a diagnostic.

[11] [Note: linkage to non-C++ declarations can be achieved using a linkage-specification (7.5). —end note

3.6 Start and termination

[basic.start]

3.6.1 Main function

[basic.start.main]

- A program shall contain a global function called main, which is the designated start of the program. It is implementation-defined whether a program in a freestanding environment is required to define a main function. [Note: in a freestanding environment, start-up and termination is implementation-defined; start-up contains the execution of constructors for objects of namespace scope with static storage duration; termination contains the execution of destructors for objects with static storage duration. —end note]
- 2 An implementation shall not predefine the main function. This function shall not be overloaded. It shall have a return type of type int, but otherwise its type is implementation-defined. All implementations shall allow both of the following definitions of main:

```
int main() { /* ... */ }
and
int main(int argc, char* argv[]) { /* ... */ }
```

In the latter form argc shall be the number of arguments passed to the program from the environment in which the program is run. If argc is nonzero these arguments shall be supplied in argv [0] through argv [argc-1] as pointers to the initial characters of null-terminated multibyte strings (NTMBS s) (17.3.2.1.3.2) and argv [0] shall be the pointer to the initial character of a NTMBS that represents the name used to invoke the program or "". The value of argc shall be nonnegative. The value of argv [argc] shall be 0. [Note: it is recommended that any further (optional) parameters be added after argv. — end note]

- The function main shall not be used (3.2) within a program. The linkage (3.5) of main is implementation-defined. A program that declares main to be inline or static is ill-formed. The name main is not otherwise reserved. [Example: member functions, classes, and enumerations can be called main, as can entities in other namespaces. end example]
- 4 Calling the function std::exit(int) declared in <cstdlib> (18.4) terminates the program without leaving the current block and hence without destroying any objects with automatic storage duration (12.4). If std::exit is called to end a program during the destruction of an object with static storage duration, the program has undefined behavior.
- A return statement in main has the effect of leaving the main function (destroying any objects with automatic storage duration) and calling std::exit with the return value as the argument. If control reaches the end of main without encountering a return statement, the effect is that of executing

```
return 0;
```

3.6.2 Initialization of non-local objects

[basic.start.init]

Objects with static storage duration (3.7.1) shall be zero-initialized (8.5) before any other initialization takes place. A

59 Basic concepts 3.6 Start and termination

reference with static storage duration and an object of trivial or literal type with static storage duration can be initialized with a constant expression (5.19); this is called *constant initialization*. Together, zero-initialization and constant initialization are called *static initialization*; all other initialization is *dynamic initialization*. Static initialization shall be performed before any dynamic initialization takes place. Dynamic initialization of an object is either ordered or unordered. Definitions of explicitly specialized class template static data members have ordered initialization. Other class template static data members (i.e., implicitly or explicitly instantiated specializations) have unordered initialization. Other objects defined in namespace scope have ordered initialization. Objects defined within a single translation unit and with ordered initialization shall be initialized in the order of their definitions in the translation unit. The order of initialization is unspecified for objects with unordered initialization and for objects defined in different translation units. An unordered initialization is indeterminately sequenced with respect to every other dynamic initialization. [*Note:* 8.5.1 describes the order in which aggregate members are initialized. The initialization of local static objects is described in 6.7. —end note]

- 2 An implementation is permitted to perform the initialization of an object of namespace scope with static storage duration as a static initialization even if such initialization is not required to be done statically, provided that
 - the dynamic version of the initialization does not change the value of any other object of namespace scope with static storage duration prior to its initialization, and
 - the static version of the initialization produces the same value in the initialized object as would be produced by the dynamic initialization if all objects not required to be initialized statically were initialized dynamically.
 - [Note: as a consequence, if the initialization of an object obj1 refers to an object obj2 of namespace scope with static storage duration potentially requiring dynamic initialization and defined later in the same translation unit, it is unspecified whether the value of obj2 used will be the value of the fully initialized obj2 (because obj2 was statically initialized) or will be the value of obj2 merely zero-initialized. For example,

3 It is implementation-defined whether or not the dynamic initialization (8.5, 9.4, 12.1, 12.6.1) of an object of namespace scope is done before the first statement of main. If the initialization is deferred to some point in time after the first statement of main, it shall occur before the first use of any function or object defined in the same translation unit as the object to be initialized.³¹⁾ [Example:

```
// - File 1 -
#include "a.h"
#include "b.h"
B b;
A::A(){
  b.Use();
}
```

³¹⁾ An object defined in namespace scope having initialization with side-effects must be initialized even if it is not used (3.7.1).

3.7 Storage duration Basic concepts 60

```
// - File 2 -
#include "a.h"
A a;
// - File 3 -
#include "a.h"
#include "b.h"
extern A a;
extern B b;
int main() {
   a.Use();
   b.Use();
}
```

It is implementation-defined whether either a or b is initialized before main is entered or whether the initializations are delayed until a is first used in main. In particular, if a is initialized before main is entered, it is not guaranteed that b will be initialized before it is used by the initialization of a, that is, before A:: A is called. If, however, a is initialized at some point after the first statement of main, b will be initialized prior to its use in A:: A. — end example]

4 If construction or destruction of a non-local static object ends in throwing an uncaught exception, the result is to call std::terminate (18.7.3.3).

3.6.3 Termination [basic.start.term]

- Destructors (12.4) for initialized objects of static storage duration (declared at block scope or at namespace scope) are called as a result of returning from main and as a result of calling std::exit (18.4). These objects are destroyed in the reverse order of the completion of their constructor or of the completion of their dynamic initialization. If an object is initialized statically, the object is destroyed in the same order as if the object was dynamically initialized. For an object of array or class type, all subobjects of that object are destroyed before any local object with static storage duration initialized during the construction of the subobjects is destroyed.
- 2 If a function contains a local object of static storage duration that has been destroyed and the function is called during the destruction of an object with static storage duration, the program has undefined behavior if the flow of control passes through the definition of the previously destroyed local object.
- If a function is registered with std::atexit (see <cstdlib>, 18.4) then following the call to std::exit, any objects with static storage duration initialized prior to the registration of that function shall not be destroyed until the registered function is called from the termination process and has completed. For an object with static storage duration constructed after a function is registered with std::atexit, then following the call to std::exit, the registered function is not called until the execution of the object's destructor has completed. If std::atexit is called during the construction of an object, the complete object to which it belongs shall be destroyed before the registered function is called.
- 4 Calling the function std::abort() declared in <cstdlib> terminates the program without executing destructors for objects of automatic or static storage duration and without calling the functions passed to std::atexit().

3.7 Storage duration [basic.stc]

Storage duration is the property of an object that defines the minimum potential lifetime of the storage containing the

61 Basic concepts 3.7 Storage duration

object. The storage duration is determined by the construct used to create the object and is one of the following:

- static storage duration
- automatic storage duration
- dynamic storage duration
- Static and automatic storage durations are associated with objects introduced by declarations (3.1) and implicitly created by the implementation (12.2). The dynamic storage duration is associated with objects created with operator new (5.3.4).

The storage class specifiers static and auto are related to storage duration as described below.

3 The storage duration categories apply to references as well. The lifetime of a reference is its storage duration.

3.7.1 Static storage duration

[basic.stc.static]

- All objects which neither have dynamic storage duration nor are local have *static storage duration*. The storage for these objects shall last for the duration of the program (3.6.2, 3.6.3).
- 2 If an object of static storage duration has initialization or a destructor with side effects, it shall not be eliminated even if it appears to be unused, except that a class object or its copy may be eliminated as specified in 12.8.
- The keyword static can be used to declare a local variable with static storage duration. [*Note:* 6.7 describes the initialization of local static variables; 3.6.3 describes the destruction of local static variables. end note]
- 4 The keyword static applied to a class data member in a class definition gives the data member static storage duration.

3.7.2 Automatic storage duration

[basic.stc.auto]

- Local objects explicitly declared auto or register or not explicitly declared static or extern have *automatic storage* duration. The storage for these objects lasts until the block in which they are created exits.
- 2 [Note: these objects are initialized and destroyed as described in 6.7. end note]
- 3 If a named automatic object has initialization or a destructor with side effects, it shall not be destroyed before the end of its block, nor shall it be eliminated as an optimization even if it appears to be unused, except that a class object or its copy may be eliminated as specified in 12.8.

3.7.3 Dynamic storage duration

[basic.stc.dynamic]

- Objects can be created dynamically during program execution (1.9), using *new-expressions* (5.3.4), and destroyed using *delete-expressions* (5.3.5). A C++ implementation provides access to, and management of, dynamic storage via the global *allocation functions* operator new and operator new[] and the global *deallocation functions* operator delete and operator delete[].
- The library provides default definitions for the global allocation and deallocation functions. Some global allocation and deallocation functions are replaceable (18.5.1). A C++ program shall provide at most one definition of a replaceable allocation or deallocation function. Any such function definition replaces the default version provided in the library (17.4.3.5). The following allocation and deallocation functions (18.5) are implicitly declared in global scope in each translation unit of a program.

3.7 Storage duration Basic concepts 62

```
void* operator new(std::size_t) throw(std::bad_alloc);
void* operator new[](std::size_t) throw(std::bad_alloc);
void operator delete(void*) throw();
void operator delete[](void*) throw();
```

These implicit declarations introduce only the function names operator new, operator new[], operator delete, operator delete[]. [Note: the implicit declarations do not introduce the names std, std::bad_alloc, and std::size_t, or any other names that the library uses to declare these names. Thus, a new-expression, delete-expression or function call that refers to one of these functions without including the header <new> is well-formed. However, referring to std, std::bad_alloc, and std::size_t is ill-formed unless the name has been declared by including the appropriate header. —end note] Allocation and/or deallocation functions can also be declared and defined for any class (12.5).

3 Any allocation and/or deallocation functions defined in a C++ program, including the default versions in the library, shall conform to the semantics specified in 3.7.3.1 and 3.7.3.2.

3.7.3.1 Allocation functions

[basic.stc.dynamic.allocation]

- An allocation function shall be a class member function or a global function; a program is ill-formed if an allocation function is declared in a namespace scope other than global scope or declared static in global scope. The return type shall be void*. The first parameter shall have type std::size_t (18.1). The first parameter shall not have an associated default argument (8.3.6). The value of the first parameter shall be interpreted as the requested size of the allocation. An allocation function can be a function template. Such a template shall declare its return type and first parameter as specified above (that is, template parameter types shall not be used in the return type and first parameter type). Template allocation functions shall have two or more parameters.
- The allocation function attempts to allocate the requested amount of storage. If it is successful, it shall return the address of the start of a block of storage whose length in bytes shall be at least as large as the requested size. There are no constraints on the contents of the allocated storage on return from the allocation function. The order, contiguity, and initial value of storage allocated by successive calls to an allocation function are unspecified. The pointer returned shall be suitably aligned so that it can be converted to a pointer of any complete object type with a fundamental alignment requirement (3.11) and then used to access the object or array in the storage allocated (until the storage is explicitly deallocated by a call to a corresponding deallocation function). Even if the size of the space requested is zero, the request can fail. If the request succeeds, the value returned shall be a non-null pointer value (4.10) p0 different from any previously returned value p1, unless that value p1 was subsequently passed to an operator delete. The effect of dereferencing a pointer returned as a request for zero size is undefined.³²⁾
- An allocation function that fails to allocate storage can invoke the currently installed new-handler function (18.5.2.2), if any. [Note: A program-supplied allocation function can obtain the address of the currently installed new_handler using the std::set_new_handler function (18.5.2.3). —end note] If an allocation function declared with an empty exception-specification (15.4), throw(), fails to allocate storage, it shall return a null pointer. Any other allocation function that fails to allocate storage shall indicate failure only by throwing an exception of a type that would match a handler (15.3) of type std::bad_alloc (18.5.2.1).
- 4 A global allocation function is only called as the result of a new expression (5.3.4), or called directly using the function call syntax (5.2.2), or called indirectly through calls to the functions in the C++ standard library. [*Note:* in particular, a

³²⁾ The intent is to have operator new() implementable by calling std::malloc() or std::calloc(), so the rules are substantially the same. C++ differs from C in requiring a zero request to return a non-null pointer.

63 Basic concepts 3.8 Object Lifetime

global allocation function is not called to allocate storage for objects with static storage duration (3.7.1), for objects of type $std::type_info$ (5.2.8), for the copy of an object thrown by a throw expression (15.1). — end note

3.7.3.2 Deallocation functions

[basic.stc.dynamic.deallocation]

- 1 Deallocation functions shall be class member functions or global functions; a program is ill-formed if deallocation functions are declared in a namespace scope other than global scope or declared static in global scope.
- Each deallocation function shall return void and its first parameter shall be void*. A deallocation function can have more than one parameter. If a class T has a member deallocation function named operator delete with exactly one parameter, then that function is a usual (non-placement) deallocation function. If class T does not declare such an operator delete but does declare a member deallocation function named operator delete with exactly two parameters, the second of which has type std::size_t (18.1), then this function is a usual deallocation function. Similarly, if a class T has a member deallocation function named operator delete[] with exactly one parameter, then that function is a usual (non-placement) deallocation function. If class T does not declare such an operator delete[] but does declare a member deallocation function named operator delete[] with exactly two parameters, the second of which has type std::size_t, then this function is a usual deallocation function. A deallocation function can be an instance of a function template. Neither the first parameter nor the return type shall depend on a template parameter. [Note: that is, a deallocation function template shall have a first parameter of type void* and a return type of void (as specified above). —end note] A deallocation function template shall have two or more function parameters. A template instance is never a usual deallocation function, regardless of its signature.
- The value of the first argument supplied to a deallocation functions may be a null pointer value; if so, and if the deallocation function is one supplied in the standard library, the call has no effect. Otherwise, the value supplied to operator delete(void*) in the standard library shall be one of the values returned by a previous invocation of either operator new(std::size_t) or operator new(std::size_t, const std::nothrow_t&) in the standard library, and the value supplied to operator delete[](void*) in the standard library shall be one of the values returned by a previous invocation of either operator new[](std::size_t) or operator new[](std::size_t, const std::nothrow_-t&) in the standard library.
- 4 If the argument given to a deallocation function in the standard library is a pointer that is not the null pointer value (4.10), the deallocation function shall deallocate the storage referenced by the pointer, rendering invalid all pointers referring to any part of the *deallocated storage*. The effect of using an invalid pointer value (including passing it to a deallocation function) is undefined.³³⁾

3.7.4 Duration of subobjects

[basic.stc.inherit]

The storage duration of member subobjects, base class subobjects and array elements is that of their complete object (1.8).

3.8 Object Lifetime [basic.life]

- The *lifetime* of an object is a runtime property of the object. The lifetime of an object of type T begins when:
 - storage with the proper alignment and size for type T is obtained, and
 - if T is a class type and the constructor invoked to create the object is non-trivial (12.1), the principal constructor call (12.6.2) has completed. [*Note:* the initialization can be performed by a constructor call or, in the case of

³³⁾ On some implementations, it causes a system-generated runtime fault.

3.8 Object Lifetime Basic concepts 64

an aggregate with an implicitly-declared non-trivial default constructor, an aggregate initialization 8.5.1. — end note |

The lifetime of an object of type T ends when:

- if T is a class type with a non-trivial destructor (12.4), the destructor call starts, or
- the storage which the object occupies is reused or released.
- 2 [*Note*: the lifetime of an array object or of an object of trivial type (3.9) starts as soon as storage with proper size and alignment is obtained, and its lifetime ends when the storage which the array or object occupies is reused or released. 12.6.2 describes the lifetime of base and member subobjects. *end note*]
- The properties ascribed to objects throughout this International Standard apply for a given object only during its lifetime. [*Note:* in particular, before the lifetime of an object starts and after its lifetime ends there are significant restrictions on the use of the object, as described below, in 12.6.2 and in 12.7. Also, the behavior of an object under construction and destruction might not be the same as the behavior of an object whose lifetime has started and not ended. 12.6.2 and 12.7 describe the behavior of objects during the construction and destruction phases. *end note*]
- A program may end the lifetime of any object by reusing the storage which the object occupies or by explicitly calling the destructor for an object of a class type with a non-trivial destructor. For an object of a class type with a non-trivial destructor, the program is not required to call the destructor explicitly before the storage which the object occupies is reused or released; however, if there is no explicit call to the destructor or if a *delete-expression* (5.3.5) is not used to release the storage, the destructor shall not be implicitly called and any program that depends on the side effects produced by the destructor has undefined behavior.
- Before the lifetime of an object has started but after the storage which the object will occupy has been allocated³⁴⁾ or, after the lifetime of an object has ended and before the storage which the object occupied is reused or released, any pointer that refers to the storage location where the object will be or was located may be used but only in limited ways. Such a pointer refers to allocated storage (3.7.3.2), and using the pointer as if the pointer were of type void*, is well-defined. Such a pointer may be dereferenced but the resulting lvalue may only be used in limited ways, as described below. If the object will be or was of a class type with a non-trivial destructor, and the pointer is used as the operand of a *delete-expression*, the program has undefined behavior. If the object will be or was of a non-trivial class type, the program has undefined behavior if:
 - the pointer is used to access a non-static data member or call a non-static member function of the object, or
 - the pointer is implicitly converted (4.10) to a pointer to a base class type, or
 - the pointer is used as the operand of a static_cast (5.2.9) (except when the conversion is to void*, or to void* and subsequently to char*, or unsigned char*).
 - the pointer is used as the operand of a dynamic_cast (5.2.7). [Example:

```
#include <cstdlib>
struct B {
  virtual void f();
  void mutate();
  virtual ~B();
};
```

³⁴⁾ For example, before the construction of a global object of non-POD class type (12.7).

65 Basic concepts 3.8 Object Lifetime

```
struct D1 : B { void f(); };
struct D2 : B { void f(); };
void B::mutate() {
 new (this) D2;
                      // reuses storage — ends the lifetime of *this
 f();
                      // undefined behavior
  ... = this;
                      // OK, this points to valid memory
void g() {
  void* p = std::malloc(sizeof(D1) + sizeof(D2));
 B* pb = new (p) D1;
  pb->mutate();
  &pb;
                      // OK: pb points to valid memory
  void* q = pb;
                      // OK: pb points to valid memory
 pb->f();
                      // undefined behavior, lifetime of *pb has ended
```

- end example]
- 6 Similarly, before the lifetime of an object has started but after the storage which the object will occupy has been allocated or, after the lifetime of an object has ended and before the storage which the object occupied is reused or released, any lvalue which refers to the original object may be used but only in limited ways. Such an lvalue refers to allocated storage (3.7.3.2), and using the properties of the lvalue which do not depend on its value is well-defined. If an lvalue-to-rvalue conversion (4.1) is applied to such an lvalue, the program has undefined behavior; if the original object will be or was of a non-trivial class type, the program has undefined behavior if:
 - the Ivalue is used to access a non-static data member or call a non-static member function of the object, or
 - the Ivalue is implicitly converted (4.10) to a reference to a base class type, or
 - the lvalue is used as the operand of a static_cast (5.2.9) except when the conversion is ultimately to cv char& or cv unsigned char&, or
 - the Ivalue is used as the operand of a dynamic_cast (5.2.7) or as the operand of typeid.
- If, after the lifetime of an object has ended and before the storage which the object occupied is reused or released, a new object is created at the storage location which the original object occupied, a pointer that pointed to the original object, a reference that referred to the original object, or the name of the original object will automatically refer to the new object and, once the lifetime of the new object has started, can be used to manipulate the new object, if:
 - the storage for the new object exactly overlays the storage location which the original object occupied, and
 - the new object is of the same type as the original object (ignoring the top-level cv-qualifiers), and
 - the type of the original object is not const-qualified, and, if a class type, does not contain any non-static data member whose type is const-qualified or a reference type, and
 - the original object was a most derived object (1.8) of type T and the new object is a most derived object of type T (that is, they are not base class subobjects). [Example:

3.8 Object Lifetime Basic concepts 66

```
struct C {
    int i;
   void f();
   const C& operator=( const C& );
 };
 const C& C::operator=( const C& other) {
   if ( this != &other ) {
                                      // lifetime of *this ends
      this->~C();
      new (this) C(other);
                                      // new object of type C created
      f();
                                      // well-defined
   return *this;
 C c1;
 C c2;
                                      // well-defined
 c1 = c2;
 c1.f();
                                      // well-defined; c1 refers to a new object of type C
— end example]
```

If a program ends the lifetime of an object of type T with static (3.7.1) or automatic (3.7.2) storage duration and if T has a non-trivial destructor,³⁵⁾ the program must ensure that an object of the original type occupies that same storage location when the implicit destructor call takes place; otherwise the behavior of the program is undefined. This is true even if the block is exited with an exception. [Example:

Creating a new object at the storage location that a const object with static or automatic storage duration occupies or, at the storage location that such a const object used to occupy before its lifetime ended results in undefined behavior. [Example:

```
struct B {
   B();
   ~B();
};
```

³⁵⁾that is, an object for which a destructor will be called implicitly—either either upon exit from the block for an object with automatic storage duration or upon exit from the program for an object with static storage duration.

67 Basic concepts 3.9 Types

```
const B b;

void h() {
  b.~B();
  new (&b) const B;  // undefined behavior
}

— end example]
```

3.9 Types [basic.types]

1 [*Note*: 3.9 and the subclauses thereof impose requirements on implementations regarding the representation of types. There are two kinds of types: fundamental types and compound types. Types describe objects (1.8), references (8.3.2), or functions (8.3.5). — *end note*]

2 For any object (other than a base-class subobject) of trivial type T, whether or not the object holds a valid value of type T, the underlying bytes (1.7) making up the object can be copied into an array of char or unsigned char.³⁶⁾ If the content of the array of char or unsigned char is copied back into the object, the object shall subsequently hold its original value. [Example:

— end example]

For any trivial type T, if two pointers to T point to distinct T objects obj1 and obj2, where neither obj1 nor obj2 is a base-class subobject, if the value of obj1 is copied into obj2, using the std::memcpy library function, obj2 shall subsequently hold the same value as obj1. [Example:

```
T* t1p;
T* t2p;
    // provided that t2p points to an initialized object ...
std::memcpy(t1p, t2p, sizeof(T));
    // at this point, every subobject of trivial type in *t1p contains
    // the same value as the corresponding subobject in *t2p
```

— end example]

The *object representation* of an object of type T is the sequence of N unsigned char objects taken up by the object of type T, where N equals sizeof (T). The *value representation* of an object is the set of bits that hold the value of type T. For trivial types, the value representation is a set of bits in the object representation that determines a *value*, which is one discrete element of an implementation-defined set of values.³⁷⁾

³⁶⁾By using, for example, the library functions (17.4.1.2) std::memcpy or std::memmove.

³⁷⁾ The intent is that the memory model of C++ is compatible with that of ISO/IEC 9899 Programming Language C.

3.9 Types Basic concepts 68

5 A class that has been declared but not defined, or an array of unknown size or of incomplete element type, is an incompletely-defined object type. ³⁸⁾ Incompletely-defined object types and the void types are incomplete types (3.9.1). Objects shall not be defined to have an incomplete type.

A class type (such as "class X") might be incomplete at one point in a translation unit and complete later on; the type "class X" is the same type at both points. The declared type of an array object might be an array of incomplete class type and therefore incomplete; if the class type is completed later on in the translation unit, the array type becomes complete; the array type at those two points is the same type. The declared type of an array object might be an array of unknown size and therefore be incomplete at one point in a translation unit and complete later on; the array types at those two points ("array of unknown bound of T" and "array of N T") are different types. The type of a pointer to array of unknown size, or of a type defined by a typedef declaration to be an array of unknown size, cannot be completed. [Example:

```
// X is an incomplete type
class X;
extern X* xp;
                                       // xp is a pointer to an incomplete type
extern int arr[];
                                       // the type of arr is incomplete
typedef int UNKA[];
                                       // UNKA is an incomplete type
UNKA* arrp;
                                       // arrp is a pointer to an incomplete type
UNKA** arrpp;
void foo() {
                                       // ill-formed: X is incomplete
  xp++;
  arrp++;
                                       // ill-formed: incomplete type
                                       // OK: sizeof UNKA* is known
  arrpp++;
                                       // now X is a complete type
struct X { int i; };
int arr[10];
                                       // now the type of arr is complete
X x:
void bar() {
  xp = &x;
                                       // OK; type is "pointer to X"
                                       // ill-formed: different types
  arrp = &arr;
  xp++;
                                       // OK: X is complete
  arrp++;
                                       // ill-formed: UNKA can't be completed
```

- 7 [*Note:* the rules for declarations and expressions describe in which contexts incomplete types are prohibited. *end note*]
- 8 An *object type* is a (possibly cv-qualified) type that is not a function type, not a reference type, and not a void type.
- Arithmetic types (3.9.1), enumeration types, pointer types, pointer to member types (3.9.2), and std::nullptr_t, and cv-qualified versions of these types (3.9.3) are collectively called scalar types. Scalar types, POD classes (clause 9), arrays of such types and cv-qualified versions of these types (3.9.3) are collectively called POD types. Scalar types, trivial class types (clause 9), arrays of such types and cv-qualified versions of these types (3.9.3) are collectively called

— end example]

³⁸⁾ The size and layout of an instance of an incompletely-defined object type is unknown.

69 Basic concepts 3.9 Types

trivial types. Scalar types, standard-layout class types (clause 9), arrays of such types and cv-qualified versions of these types (3.9.3) are collectively called *standard-layout types*.

- 10 A type is a *literal type* if it is:
 - a scalar type; or
 - a class type (clause 9) with
 - a trivial copy constructor,
 - a trivial destructor,
 - at least one constexpr constructor other than the copy constructor,
 - no virtual base classes, and
 - all non-static data members and base classes of literal types; or
 - an array of literal type.
- If two types T1 and T2 are the same type, then T1 and T2 are *layout-compatible* types. [*Note:* Layout-compatible enumerations are described in 7.2. Layout-compatible standard-layout structs and standard-layout unions are described in 9.2. *end note*]

3.9.1 Fundamental types

[basic.fundamental]

- Objects declared as characters (char) shall be large enough to store any member of the implementation's basic character set. If a character from this set is stored in a character object, the integral value of that character object is equal to the value of the single character literal form of that character. It is implementation-defined whether a char object can hold negative values. Characters can be explicitly declared unsigned or signed. Plain char, signed char, and unsigned char are three distinct types. A char, a signed char, and an unsigned char occupy the same amount of storage and have the same alignment requirements (3.11); that is, they have the same object representation. For character types, all bits of the object representation participate in the value representation. For unsigned character types, all possible bit patterns of the value representation represent numbers. These requirements do not hold for other types. In any particular implementation, a plain char object can take on either the same values as a signed char or an unsigned char; which one is implementation-defined.
- There are five *standard signed integer types*: "signed char", "short int", "int", "long int", and "long int". In this list, each type provides at least as much storage as those preceding it in the list. There may also be implementation-defined *extended signed integer types*. The standard and extended signed integer types are collectively called *signed integer types*. Plain ints have the natural size suggested by the architecture of the execution environment³⁹⁾; the other signed integer types are provided to meet special needs.
- For each of the standard signed integer types, there exists a corresponding (but different) standard unsigned integer type: "unsigned char", "unsigned short int", "unsigned int", "unsigned long int", and "unsigned long long int", each of which occupies the same amount of storage and has the same alignment requirements (3.11) as the corresponding signed integer type (40); that is, each signed integer type has the same object representation as its corresponding unsigned integer type. Likewise, for each of the extended signed integer types there exists a corresponding

³⁹⁾ that is, large enough to contain any value in the range of INT_MIN and INT_MAX, as defined in the header <climits>.

⁴⁰⁾See 7.1.6.2 regarding the correspondence between types and the sequences of *type-specifiers* that designate them.

3.9 Types Basic concepts 70

extended unsigned integer type with the same amount of storage and alignment requirements. The standard and extended unsigned integer types are collectively called *unsigned integer types*. The range of nonnegative values of a *signed integer* type is a subrange of the corresponding *unsigned integer* type, and the value representation of each corresponding signed/unsigned type shall be the same. The standard signed integer types and standard unsigned integer types are collectively called the *standard integer types*, and the extended signed integer types and extended unsigned integer types are collectively called the *extended integer types*.

- 4 Unsigned integers, declared unsigned, shall obey the laws of arithmetic modulo 2^n where n is the number of bits in the value representation of that particular size of integer.⁴¹⁾
- 5 Type wchar_t is a distinct type whose values can represent distinct codes for all members of the largest extended character set specified among the supported locales (22.1.1). Type wchar_t shall have the same size, signedness, and alignment requirements (3.11) as one of the other integral types, called its *underlying type*. Types char16_t and char32_t denote distinct types with the same size, signedness, and alignment as uint_least16_t and uint_least32_t, respectively, in <stdint.h>, called the underlying types.
- Values of type bool are either true or false. (Note: there are no signed, unsigned, short, or long bool types or values. —end note Values of type bool participate in integral promotions (4.5).
- 7 Types bool, char, char16_t, char32_t, wchar_t, and the signed and unsigned integer types are collectively called *integral* types. ⁴³⁾ A synonym for integral type is *integer type*. The representations of integral types shall define values by use of a pure binary numeration system. ⁴⁴⁾ [*Example*: this International Standard permits 2's complement, 1's complement and signed magnitude representations for integral types. —*end example*]
- There are three *floating point* types: float, double, and long double. The type double provides at least as much precision as float, and the type long double provides at least as much precision as double. The set of values of the type float is a subset of the set of values of the type double; the set of values of the type double is a subset of the set of values of the type long double. The value representation of floating-point types is implementation-defined. *Integral* and *floating* types are collectively called *arithmetic* types. Specializations of the standard template std::numeric_-limits (18.2) shall specify the maximum and minimum values of each arithmetic type for an implementation.
- The void type has an empty set of values. The void type is an incomplete type that cannot be completed. It is used as the return type for functions that do not return a value. Any expression can be explicitly converted to type cv void (5.4). An expression of type void shall be used only as an expression statement (6.2), as an operand of a comma expression (5.18), as a second or third operand of ?: (5.16), as the operand of typeid, or as the expression in a return statement (6.6.3) for a function with the return type void.
- A value of type std::nullptr_t is a null pointer constant (4.10). Such values participate in the pointer and the pointer to member conversions (4.10, 4.11). sizeof(std::nullptr_t) shall be equal to sizeof(void*).
- 11 [Note: even if the implementation defines two or more basic types to have the same value representation, they are

⁴¹⁾This implies that unsigned arithmetic does not overflow because a result that cannot be represented by the resulting unsigned integer type is reduced modulo the number that is one greater than the largest value that can be represented by the resulting unsigned integer type.

⁴²⁾Using a bool value in ways described by this International Standard as "undefined," such as by examining the value of an uninitialized automatic variable, might cause it to behave as if it is neither true nor false.

⁴³⁾ Therefore, enumerations (7.2) are not integral; however, enumerations can be promoted to integral types as specified in 4.5.

⁴⁴⁾ A positional representation for integers that uses the binary digits 0 and 1, in which the values represented by successive bits are additive, begin with 1, and are multiplied by successive integral power of 2, except perhaps for the bit with the highest position. (Adapted from the *American National Dictionary for Information Processing Systems.*)

71 Basic concepts 3.9 Types

nevertheless different types. — end note]

3.9.2 Compound types

[basic.compound]

- 1 Compound types can be constructed in the following ways:
 - arrays of objects of a given type, 8.3.4;
 - functions, which have parameters of given types and return void or references or objects of a given type, 8.3.5;
 - pointers to void or objects or functions (including static members of classes) of a given type, 8.3.1;
 - references to objects or functions of a given type, 8.3.2. There are two types of references:
 - lvalue reference
 - rvalue reference
 - *classes* containing a sequence of objects of various types (clause 9), a set of types, enumerations and functions for manipulating these objects (9.3), and a set of restrictions on the access to these entities (clause 11);
 - unions, which are classes capable of containing objects of different types at different times, 9.5;
 - *enumerations*, which comprise a set of named constant values. Each distinct enumeration constitutes a different *enumerated type*, 7.2;
 - pointers to non-static ⁴⁵⁾ class members, which identify members of a given type within objects of a given class, 8.3.3.
- These methods of constructing types can be applied recursively; restrictions are mentioned in 8.3.1, 8.3.4, 8.3.5, and 8.3.2.
- A pointer to objects of type T is referred to as a "pointer to T." [Example: a pointer to an object of type int is referred to as "pointer to int" and a pointer to an object of class X is called a "pointer to X." end example] Except for pointers to static members, text referring to "pointers" does not apply to pointers to members. Pointers to incomplete types are allowed although there are restrictions on what can be done with them (3.11). A valid value of an object pointer type represents either the address of a byte in memory (1.7) or a null pointer (4.10). If an object of type T is located at an address A, a pointer of type cv T* whose value is the address A is said to point to that object, regardless of how the value was obtained. [Note: for instance, the address one past the end of an array (5.7) would be considered to point to an unrelated object of the array's element type that might be located at that address. end note] The value representation of pointer types is implementation-defined. Pointers to cv-qualified and cv-unqualified versions (3.9.3) of layout-compatible types shall have the same value representation and alignment requirements (3.11). [Note: pointers to over-aligned types have no special representation, but their range of valid values is restricted by the extended alignment requirement. This International Standard specifies only two ways of obtaining such a pointer: taking the address of a valid object with an over-aligned type, and using one of the runtime pointer alignment functions. An implementation may provide other means of obtaining a valid pointer value for an over-aligned type. end note]
- 4 Objects of cv-qualified (3.9.3) or cv-unqualified type void* (pointer to void), can be used to point to objects of unknown type. A void* shall be able to hold any object pointer. A cv-qualified or cv-unqualified (3.9.3) void* shall have the same representation and alignment requirements as a cv-qualified or cv-unqualified char*.

⁴⁵⁾ Static class members are objects or functions, and pointers to them are ordinary pointers to objects or functions.

3.10 Lvalues and rvalues Basic concepts 72

3.9.3 CV-qualifiers [basic.type.qualifier]

A type mentioned in 3.9.1 and 3.9.2 is a *cv-unqualified type*. Each type which is a cv-unqualified complete or incomplete object type or is void (3.9) has three corresponding cv-qualified versions of its type: a *const-qualified* version, a *volatile-qualified* version, and a *const-volatile-qualified* version. The term *object type* (1.8) includes the cv-qualifiers specified when the object is created. The presence of a const specifier in a *decl-specifier-seq* declares an object of *const-qualified object type*; such object is called a *const object*. The presence of a volatile specifier in a *decl-specifier-seq* declares an object of *volatile-qualified object type*; such object is called a *volatile object*. The presence of both *cv-qualifiers* in a *decl-specifier-seq* declares an object of *const-volatile-qualified object type*; such object is called a *const volatile object*. The cv-qualified or cv-unqualified versions of a type are distinct types; however, they shall have the same representation and alignment requirements (3.9). 46)

- 2 A compound type (3.9.2) is not cv-qualified by the cv-qualifiers (if any) of the types from which it is compounded. Any cv-qualifiers applied to an array type affect the array element type, not the array type (8.3.4).
- Each non-static, non-mutable, non-reference data member of a const-qualified class object is const-qualified, each non-static, non-reference data member of a volatile-qualified class object is volatile-qualified and similarly for members of a const-volatile class. See 8.3.5 and 9.3.2 regarding cv-qualified function types.
- 4 There is a (partial) ordering on cv-qualifiers, so that a type can be said to be *more cv-qualified* than another. Table 8 shows the relations that constitute this ordering.

Table 8: relations on const and volatile

no cv-qualifier < const

no cv-qualifier < volatile

no cv-qualifier < const volatile

const < const volatile

volatile < const volatile

In this International Standard, the notation cv (or cvI, cv2, etc.), used in the description of types, represents an arbitrary set of cv-qualifiers, i.e., one of {const}, {volatile}, {const, volatile}, or the empty set. Cv-qualifiers applied to an array type attach to the underlying element type, so the notation "cv T," where T is an array type, refers to an array whose elements are so-qualified. Such array types can be said to be more (or less) cv-qualified than other types based on the cv-qualification of the underlying element types.

3.10 Lyalues and ryalues [basic.lyal]

- 1 Every expression is either an *lvalue* or an *rvalue*.
- 2 An Ivalue refers to an object or function. Some rvalue expressions—those of (possibly cv-qualified) class or array type—also refer to objects. 47)
- [*Note:* some built-in operators and function calls yield lvalues. [*Example:* if E is an expression of pointer type, then *E is an lvalue expression referring to the object or function to which E points. As another example, the function

⁴⁶⁾The same representation and alignment requirements are meant to imply interchangeability as arguments to functions, return values from functions, and members of unions.

⁴⁷⁾Expressions such as invocations of constructors and of functions that return a class type refer to objects, and the implementation can invoke a member function upon such objects, but the expressions are not Ivalues.

73 Basic concepts 3.10 Lvalues and rvalues

```
int& f();
```

yields an Ivalue, so the call f () is an Ivalue expression. —end example] —end note]

- 4 [*Note:* some built-in operators expect Ivalue operands. [*Example:* built-in assignment operators all expect their left-hand operands to be Ivalues. *end example*] Other built-in operators yield rvalues, and some expect them. [*Example:* the unary and binary + operators expect rvalue arguments and yield rvalue results. *end example*] The discussion of each built-in operator in clause 5 indicates whether it expects Ivalue operands and whether it yields an Ivalue. *end note*]
- 5 The result of calling a function that does not return an lyalue reference is an ryalue. User defined operators are functions, and whether such operators expect or yield lyalues is determined by their parameter and return types.
- An expression which holds a temporary object resulting from a cast to a type other than an Ivalue reference type is an rvalue (this includes the explicit creation of an object using functional notation (5.2.3)).
- 7 Whenever an Ivalue appears in a context where an rvalue is expected, the Ivalue is converted to an rvalue; see 4.1, 4.2, and 4.3.
- 8 The discussion of reference initialization in 8.5.3 and of temporaries in 12.2 indicates the behavior of lvalues and rvalues in other significant contexts.
- 9 Class rvalues can have cv-qualified types; non-class rvalues always have cv-unqualified types. Rvalues shall always have complete types or the void type; in addition to these types, lvalues can also have incomplete types.
- An Ivalue for an object is necessary in order to modify the object except that an rvalue of class type can also be used to modify its referent under certain circumstances. [Example: a member function called for an object (9.3) can modify the object. —end example]
- 11 Functions cannot be modified, but pointers to functions can be modifiable.
- 12 A pointer to an incomplete type can be modifiable. At some point in the program when the pointed to type is complete, the object at which the pointer points can also be modified.
- 13 The referent of a const-qualified expression shall not be modified (through that expression), except that if it is of class type and has a mutable component, that component can be modified (7.1.6.1).
- If an expression can be used to modify the object to which it refers, the expression is called *modifiable*. A program that attempts to modify an object through a nonmodifiable lvalue or rvalue expression is ill-formed.
- 15 If a program attempts to access the stored value of an object through an Ivalue of other than one of the following types the behavior is undefined⁴⁸⁾
 - the dynamic type of the object,
 - a cy-qualified version of the dynamic type of the object,
 - a type similar (as defined in 4.4) to the dynamic type of the object,
 - a type that is the signed or unsigned type corresponding to the dynamic type of the object,
 - a type that is the signed or unsigned type corresponding to a cv-qualified version of the dynamic type of the object,

⁴⁸⁾The intent of this list is to specify those circumstances in which an object may or may not be aliased.

3.11 Alignment Basic concepts 74

— an aggregate or union type that includes one of the aforementioned types among its members (including, recursively, a member of a subaggregate or contained union),

- a type that is a (possibly cv-qualified) base class type of the dynamic type of the object,
- a char or unsigned char type.

3.11 Alignment [basic.align]

- Object types have *alignment requirements* (3.9.1, 3.9.2) which place restrictions on the addressses at which an object of that type may be allocated. An *alignent* is an implementation-defined integer value representing the number of bytes between successive addresses at which a given object can be allocated. An object type imposes an alignment requirement on every object of that type; stricter alignment can be requested using alignas (7.1.7).
- 2 A *fundamental alignment* is represented by an alignment less than or equal to the greatest alignment supported by the implementation in all contexts, which is equal to alignof (std::max_align_t) (18.1).
- An extended alignment is represented by an alignment greater than alignof(std::max_align_t). It is implementation-defined whether any extended alignments are supported and the contexts in which they are supported (7.1.7). A type having an extended alignment requirement is an over-aligned type. [Note: every over-aligned type is or contains a class type with a non-static data member to which an extended alignment has been applied. —end note]
- 4 Alignments are represented as values of the type std::size_t. Valid alignments include only those values returned by an alignof expression for the fundamental types plus an additional implementation-defined set of values which may be empty.⁴⁹⁾
- 5 Alignments have an order from *weaker* to *stronger* or *stricter* alignments. Stricter alignments have larger alignment values. An address that satisfies an alignment requirement also satisfies any weaker valid alignment requirement.
- 6 The alignment requirement of a complete type can be queried using an alignof expression (5.3.6). Furthermore, the types char, signed char, and unsigned char shall have the weakest alignment requirement. [*Note*: this enables the character types to be used as the underlying type for an aligned memory area (7.1.7). end note]
- 7 Comparing alignments is meaningful and provides the obvious results:
 - Two alignments are equal when their numeric values are equal.
 - Two alignments are different when their numeric values are not equal.
 - When an alignment is larger than another it represents a stricter alignment.
- 8 [*Note:* the runtime pointer alignment function (20.6.13) can be used to obtain an aligned pointer within a buffer; the aligned-storage templates in the library (20.4.7) can be used to obtain aligned storage. *end note*]
- 9 If a request for a specific extended alignment in a specific context is not supported by an implementation, the implementation may reject the request as ill-formed. The implementation may also silently ignore the requested alignment. [Note: additionally, a request for runtime allocation of dynamic memory for which the requested alignment cannot be honored may be treated as an allocation failure. end note]

⁴⁹⁾It is intended that every valid alignment value be an integral power of two.

Chapter 4 Standard conversions

[conv]

- Standard conversions are implicit conversions defined for built-in types. Clause 4 enumerates the full set of such conversions. A *standard conversion sequence* is a sequence of standard conversions in the following order:
 - Zero or one conversion from the following set: lvalue-to-rvalue conversion, array-to-pointer conversion, and function-to-pointer conversion.
 - Zero or one conversion from the following set: integral promotions, floating point promotion, integral conversions, floating point conversions, floating-integral conversions, pointer conversions, pointer to member conversions, and boolean conversions.
 - Zero or one qualification conversion.

[*Note:* a standard conversion sequence can be empty, i.e., it can consist of no conversions. — *end note*] A standard conversion sequence will be applied to an expression if necessary to convert it to a required destination type.

- 2 [Note: expressions with a given type will be implicitly converted to other types in several contexts:
 - When used as operands of operators. The operator's requirements for its operands dictate the destination type (clause 5).
 - When used in the condition of an if statement or iteration statement (6.4, 6.5). The destination type is bool.
 - When used in the expression of a switch statement. The destination type is integral (6.4).
 - When used as the source expression for an initialization (which includes use as an argument in a function call and use as the expression in a return statement). The type of the entity being initialized is (generally) the destination type. See 8.5, 8.5.3.
 - end note]
- An expression e can be *implicitly converted* to a type T if and only if the declaration T t=e; is well-formed, for some invented temporary variable t (8.5). Certain language constructs require that an expression be converted to a Boolean value. An expression e appearing in such a context is said to be *contextually converted to bool* and is well-formed if and only if the declaration bool t(e); is well-formed, for some invented temporary variable t (8.5). The effect of either implicit conversion is the same as performing the declaration and initialization and then using the temporary variable as the result of the conversion. The result is an Ivalue if T is an Ivalue reference type (8.3.2), and an rvalue otherwise. The expression e is used as an Ivalue if and only if the initialization uses it as an Ivalue.
- 4 [*Note:* For user-defined types, user-defined conversions are considered as well; see 12.3. In general, an implicit conversion sequence (13.3.3.1) consists of a standard conversion sequence followed by a user-defined conversion followed by another standard conversion sequence. *end note*]

[Note: There are some contexts where certain conversions are suppressed. For example, the lvalue-to-rvalue conversion is not done on the operand of the unary & operator. Specific exceptions are given in the descriptions of those operators and contexts. — end note]

4.1 Lvalue-to-rvalue conversion

[conv.lval]

- An Ivalue (3.10) of a non-function, non-array type T can be converted to an rvalue. If T is an incomplete type, a program that necessitates this conversion is ill-formed. If the object to which the lvalue refers is not an object of type T and is not an object of a type derived from T, or if the object is uninitialized, a program that necessitates this conversion has undefined behavior. If T is a non-class type, the type of the rvalue is the cv-unqualified version of T. Otherwise, the type of the rvalue is T.⁵⁰⁾
- When an Ivalue-to-rvalue conversion occurs in an unevaluated operand or a subexpression thereof (clause 5) the value contained in the referenced object is not accessed. Otherwise, if the Ivalue has a class type, the conversion copyinitializes a temporary of type T from the Ivalue and the result of the conversion is an rvalue for the temporary. Otherwise, if the Ivalue has (possibly cv-qualified) type std::nullptr_t, the rvalue result is a null pointer constant (4.10). Otherwise, the value contained in the object indicated by the Ivalue is the rvalue result.
- [*Note:* See also 3.10. end note]

4.2 Array-to-pointer conversion

[conv.array]

- An Ivalue or rvalue of type "array of N T" or "array of unknown bound of T" can be converted to an rvalue of type "pointer to T". The result is a pointer to the first element of the array.
- 2 A string literal (2.13.4) with no prefix, with a u prefix, with a U prefix, or with an L prefix can be converted to an rvalue of type "pointer to char", "pointer to char16_t", "pointer to char32_t", or "pointer to wchar_t", respectively. In any case, the result is a pointer to the first element of the array. This conversion is considered only when there is an explicit appropriate pointer target type, and not when there is a general need to convert from an Ivalue to an rvalue. [Note: this conversion is deprecated. See Annex D. —end note] For the purpose of ranking in overload resolution (13.3.3.1.1), this conversion is considered an array-to-pointer conversion followed by a qualification conversion (4.4). [Example: "abc" is converted to "pointer to const char" as an array-to-pointer conversion, and then to "pointer to char" as a qualification conversion. — end example

4.3 Function-to-pointer conversion

[conv.func]

- An Ivalue of function type T can be converted to an rvalue of type "pointer to T." The result is a pointer to the function.⁵¹⁾
- [Note: See 13.4 for additional rules for the case where the function is overloaded. end note]

4.4 Qualification conversions

[conv.qual]

- An rvalue of type "pointer to cv1 T" can be converted to an rvalue of type "pointer to cv2 T" if "cv2 T" is more cv-qualified than "cv1 T."
- 2 An rvalue of type "pointer to member of X of type cv1 T" can be converted to an rvalue of type "pointer to member of X of type cv2 T " if "cv2 T" is more cv-qualified than "cv1 T."

⁵⁰⁾In C++ class rvalues can have cv-qualified types (because they are objects). This differs from ISO C, in which non-lvalues never have cv-qualified types.

51) This conversion never applies to non-static member functions because an Ivalue that refers to a non-static member function cannot be obtained.

- [*Note:* Function types (including those used in pointer to member function types) are never cv-qualified (8.3.5). end note]
- 4 A conversion can add cv-qualifiers at levels other than the first in multi-level pointers, subject to the following rules:⁵²⁾

Two pointer types T1 and T2 are *similar* if there exists a type T and integer n > 0 such that:

```
T1 is cv_{1,0} pointer to cv_{1,1} pointer to \cdots cv_{1,n-1} pointer to cv_{1,n} T and
```

T2 is $cv_{2,0}$ pointer to $cv_{2,1}$ pointer to $\cdots cv_{2,n-1}$ pointer to $cv_{2,n}$ T

where each $cv_{i,j}$ is const, volatile, const volatile, or nothing. The n-tuple of cv-qualifiers after the first in a pointer type, e.g., $cv_{1,1}$, $cv_{1,2}$, \cdots , $cv_{1,n}$ in the pointer type TI, is called the cv-qualification signature of the pointer type. An expression of type TI can be converted to type T2 if and only if the following conditions are satisfied:

- the pointer types are similar.
- for every j > 0, if const is in $cv_{1,j}$ then const is in $cv_{2,j}$, and similarly for volatile.
- if the $cv_{1,j}$ and $cv_{2,j}$ are different, then const is in every $cv_{2,k}$ for 0 < k < j.

[*Note:* if a program could assign a pointer of type T** to a pointer of type const T** (that is, if line //1 below were allowed), a program could inadvertently modify a const object (as it is done on line //2). For example,

— end note]

and

5 A multi-level pointer to member type, or a multi-level mixed pointer and pointer to member type has the form:

$$cv_0P_0$$
 to cv_1P_1 to $\cdots cv_{n-1}P_{n-1}$ to cv_n T

where P_i is either a pointer or pointer to member and where T is not a pointer type or pointer to member type.

Two multi-level pointer to member types or two multi-level mixed pointer and pointer to member types T1 and T2 are *similar* if there exists a type T and integer n > 0 such that:

$$T1$$
 is $cv_{1,0}P_0$ to $cv_{1,1}P_1$ to $\cdots cv_{1,n-1}P_{n-1}$ to $cv_{1,n}$ T

T2 is
$$cv_{2,0}P_0$$
 to $cv_{2,1}P_1$ to $\cdots cv_{2,n-1}P_{n-1}$ to $cv_{2,n}$ T

For similar multi-level pointer to member types and similar multi-level mixed pointer and pointer to member types, the rules for adding cv-qualifiers are the same as those used for similar pointer types.

⁵²⁾These rules ensure that const-safety is preserved by the conversion.

Integral promotions

[conv.prom]

- An rvalue of an integer type other than bool, char16_t, char32_t, or wchar_t whose integer conversion rank (4.13) is less than the rank of int can be converted to an rvalue of type int if int can represent all the values of the source type; otherwise, the source rvalue can be converted to an rvalue of type unsigned int.
- 2 An rvalue of type char16_t, char32_t, or wchar_t (3.9.1) can be converted to an rvalue of the first of the following types that can represent all the values of its underlying type: int, unsigned int, long int, unsigned long int, long long int, or unsigned long long int. If none of the types in that list can represent all the values of its underlying type, an rvalue of type char16_t, char32_t, or wchar_t can be converted to an rvalue of its underlying type. An rvalue of an unscoped enumeration type (7.2) can be converted to an rvalue of the first of the following types that can represent all the values of the enumeration (i.e. the values in the range b_{min} to b_{max} as described in 7.2: int, unsigned int, long int, unsigned long int, long long int, or unsigned long long int. If none of the types in that list can represent all the values of the enumeration, an rvalue of an unscoped enumeration type can be converted to an rvalue of the extended integer type with lowest integer conversion rank (4.13) greater than the rank of long long in which all the values of the enumeration can be represented. If there are two such extended types, the signed one is chosen.
- An rvalue for an integral bit-field (9.6) can be converted to an rvalue of type int if int can represent all the values of the bit-field; otherwise, it can be converted to unsigned int if unsigned int can represent all the values of the bit-field. If the bit-field is larger yet, no integral promotion applies to it. If the bit-field has an enumerated type, it is treated as any other value of that type for promotion purposes.
- 4 An rvalue of type bool can be converted to an rvalue of type int, with false becoming zero and true becoming one.
- These conversions are called *integral promotions*.

4.6 Floating point promotion

[conv.fpprom]

- An rvalue of type float can be converted to an rvalue of type double. The value is unchanged.
- This conversion is called *floating point promotion*.

4.7 Integral conversions

[conv.integral]

- 1 An rvalue of an integer type can be converted to an rvalue of another integer type. An rvalue of an unscoped enumeration type can be converted to an rvalue of an integer type.
- 2 If the destination type is unsigned, the resulting value is the least unsigned integer congruent to the source integer (modulo 2ⁿ where n is the number of bits used to represent the unsigned type). [Note: In a two's complement representation, this conversion is conceptual and there is no change in the bit pattern (if there is no truncation). — end note]
- If the destination type is signed, the value is unchanged if it can be represented in the destination type (and bit-field width); otherwise, the value is implementation-defined.
- 4 If the destination type is bool, see 4.12. If the source type is bool, the value false is converted to zero and the value true is converted to one.
- The conversions allowed as integral promotions are excluded from the set of integral conversions.

4.8 Floating point conversions

[conv.double]

An revalue of floating point type can be converted to an revalue of another floating point type. If the source value can be

exactly represented in the destination type, the result of the conversion is that exact representation. If the source value is between two adjacent destination values, the result of the conversion is an implementation-defined choice of either of those values. Otherwise, the behavior is undefined.

2 The conversions allowed as floating point promotions are excluded from the set of floating point conversions.

4.9 Floating-integral conversions

[conv.fpint]

- An revalue of a floating point type can be converted to an revalue of an integer type. The conversion truncates; that is, the fractional part is discarded. The behavior is undefined if the truncated value cannot be represented in the destination type. [*Note:* If the destination type is bool, see 4.12. end note]
- An rvalue of an integer type or of an unscoped enumeration type can be converted to an rvalue of a floating point type. The result is exact if possible. Otherwise, it is an implementation-defined choice of either the next lower or higher representable value. [Note: loss of precision occurs if the integral value cannot be represented exactly as a value of the floating type. —end note] If the source type is bool, the value false is converted to zero and the value true is converted to one.

4.10 Pointer conversions [conv.ptr]

- A *null pointer constant* is an integral constant expression (5.19) rvalue of integer type that evaluates to zero or an rvalue of type std::nullptr_t. A null pointer constant can be converted to a pointer type; the result is the *null pointer value* of that type and is distinguishable from every other value of pointer to object or pointer to function type. Two null pointer values of the same type shall compare equal. The conversion of a null pointer constant to a pointer to cv-qualified type is a single conversion, and not the sequence of a pointer conversion followed by a qualification conversion (4.4).
- An rvalue of type "pointer to cv T," where T is an object type, can be converted to an rvalue of type "pointer to cv void". The result of converting a "pointer to cv T" to a "pointer to cv void" points to the start of the storage location where the object of type T resides, as if the object is a most derived object (1.8) of type T (that is, not a base class subobject). The null pointer value is converted to the null pointer value of the destination type.
- An rvalue of type "pointer to *cv* D", where D is a class type, can be converted to an rvalue of type "pointer to *cv* B", where B is a base class (clause 10) of D. If B is an inaccessible (clause 11) or ambiguous (10.2) base class of D, a program that necessitates this conversion is ill-formed. The result of the conversion is a pointer to the base class subobject of the derived class object. The null pointer value is converted to the null pointer value of the destination type.

4.11 Pointer to member conversions

[conv.mem]

- A null pointer constant (4.10) can be converted to a pointer to member type; the result is the *null member pointer* value of that type and is distinguishable from any pointer to member not created from a null pointer constant. Two null member pointer values of the same type shall compare equal. The conversion of a null pointer constant to a pointer to member of cv-qualified type is a single conversion, and not the sequence of a pointer to member conversion followed by a qualification conversion (4.4).
- An rvalue of type "pointer to member of B of type cv T", where B is a class type, can be converted to an rvalue of type "pointer to member of D of type cv T", where D is a derived class (clause 10) of B. If B is an inaccessible (clause 11), ambiguous (10.2), or virtual (10.1) base class of D, or a base class of a virtual base class of D, a program that necessitates this conversion is ill-formed. The result of the conversion refers to the same member as the pointer to member before the conversion took place, but it refers to the base class member as if it were a member of the derived class. The result refers to the member in D's instance of B. Since the result has type "pointer to member of D of type cv T", it can be dereferenced

4.12 Boolean conversions Standard conversions 80

with a D object. The result is the same as if the pointer to member of B were dereferenced with the B subobject of D. The null member pointer value is converted to the null member pointer value of the destination type. ⁵³⁾

4.12 Boolean conversions [conv.bool]

An rvalue of arithmetic, unscoped enumeration, pointer, or pointer to member type can be converted to an rvalue of type bool. A zero value, null pointer value, or null member pointer value is converted to false any other value is converted to true.

4.13 Integer conversion rank

[conv.rank]

- Every integer type has an *integer conversion rank* defined as follows:
 - No two signed integer types shall have the same rank, even if they have the same representation.
 - The rank of a signed integer type shall be greater than the rank of any signed integer type with a smaller size.
 - The rank of long long int shall be greater than the rank of long int, which shall be greater than the rank of int, which shall be greater than the rank of short int, which shall be greater than the rank of signed char.
 - The rank of any unsigned integer type shall equal the rank of the corresponding signed integer type.
 - The rank of any standard integer type shall be greater than the rank of any extended integer type with the same size.
 - the rank of char shall equal the rank of signed char and unsigned char.
 - The rank of bool shall be less than the rank of all other standard integer types.
 - The ranks of char16_t, char32_t, and wchar_t shall equal the ranks of their underlying types (3.9.1).
 - The rank of any extended signed integer type relative to another extended signed integer type with the same size is implementation-defined, but still subject to the other rules for determining the integer conversion rank.
 - For all integer types T1, T2, and T3, if T1 has greater rank than T2 and T2 has greater rank than T3, then T1 shall have greater rank than T3.

[*Note:* The integer conversion rank is used in the definition of the integral promotions (4.5) and the usual arithmetic conversions (5). — *end note*]

⁵³⁾The rule for conversion of pointers to members (from pointer to member of base to pointer to member of derived) appears inverted compared to the rule for pointers to objects (from pointer to derived to pointer to base) (4.10, clause 10). This inversion is necessary to ensure type safety. Note that a pointer to member is not a pointer to object or a pointer to function and the rules for conversions of such pointers do not apply to pointers to members. In particular, a pointer to member cannot be converted to a void*.

Chapter 5 Expressions

[expr]

- 1 [*Note:* Clause 5 defines the syntax, order of evaluation, and meaning of expressions.⁵⁴⁾ An expression is a sequence of operators and operands that specifies a computation. An expression can result in a value and can cause side effects.

 end note]
- 2 [*Note:* Operators can be overloaded, that is, given meaning when applied to expressions of class type (clause 9) or enumeration type (7.2). Uses of overloaded operators are transformed into function calls as described in 13.5. Overloaded operators obey the rules for syntax specified in clause 5, but the requirements of operand type, Ivalue, and evaluation order are replaced by the rules for function call. Relations between operators, such as ++a meaning a+=1, are not guaranteed for overloaded operators (13.5), and are not guaranteed for operands of type bool. *end note*]
- Clause 5 defines the effects of operators when applied to types for which they have not been overloaded. Operator overloading shall not modify the rules for the *built-in operators*, that is, for operators applied to types for which they are defined by this Standard. However, these built-in operators participate in overload resolution, and as part of that process user-defined conversions will be considered where necessary to convert the operands to types appropriate for the built-in operator. If a built-in operator is selected, such conversions will be applied to the operands before the operation is considered further according to the rules in clause 5; see 13.3.1.2, 13.6.
- 4 If during the evaluation of an expression, the result is not mathematically defined or not in the range of representable values for its type, the behavior is undefined, unless such an expression appears where an integral constant expression is required (5.19), in which case the program is ill-formed. [*Note:* most existing implementations of C++ ignore integer overflows. Treatment of division by zero, forming a remainder using a zero divisor, and all floating point exceptions vary among machines, and is usually adjustable by a library function. *end note*]
- 5 If an expression initially has the type "Ivalue reference to T" (8.3.2, 8.5.3), the type is adjusted to T prior to any further analysis, the expression designates the object or function denoted by the Ivalue reference, and the expression is an Ivalue.
- 6 If an expression initially has the type "rvalue reference to T" (8.3.2, 8.5.3), the type is adjusted to "T" prior to any further analysis, and the expression designates the object or function denoted by the rvalue reference. If the expression is the result of calling a function, whether implicitly or explicitly, it is an rvalue; otherwise, it is an Ivalue. [*Note:* In general, the effect of this rule is that named rvalue references are treated as Ivalues and unnamed rvalue references are treated as rvalues. end note]

[Example:

```
struct A { };
A&& operator+(A, A);
A&& f();
```

⁵⁴⁾The precedence of operators is not directly specified, but it can be derived from the syntax.

```
Aa;
A\&\& ar = a;
```

The expressions f() and a + a are rvalues of type A. The expression ar is an Ivalue of type A. —end example]

- An expression designating an object is called an *object-expression*.
- In some contexts, unevaluated operands appear (5.2.8, 5.3.3, 7.1.6.2). An unevaluated operand is not evaluated. [Note: In an unevaluated operand, a non-static class member may be named (5.1) and naming of objects or functions does not, by itself, require that a definition be provided (3.2). — end note
- Whenever an Ivalue expression appears as an operand of an operator that expects an rvalue for that operand, the Ivalue-torvalue (4.1), array-to-pointer (4.2), or function-to-pointer (4.3) standard conversions are applied to convert the expression to an rvalue. [Note: because cv-qualifiers are removed from the type of an expression of non-class type when the expression is converted to an rvalue, an Ivalue expression of type const int can, for example, be used where an rvalue expression of type int is required. — end note]
- Many binary operators that expect operands of arithmetic or enumeration type cause conversions and yield result types in a similar way. The purpose is to yield a common type, which is also the type of the result. This pattern is called the usual arithmetic conversions, which are defined as follows:
 - If either operand is of type long double, the other shall be converted to long double.
 - Otherwise, if either operand is double, the other shall be converted to double.
 - Otherwise, if either operand is float, the other shall be converted to float.
 - Otherwise, the integral promotions (4.5) shall be performed on both operands.⁵⁵⁾ Then the following rules shall be applied to the promoted operands:
 - If both operands have the same type, no further conversion is needed.
 - Otherwise, if both operands have signed integer types or both have unsigned integer types, the operand with the type of lesser integer conversion rank shall be converted to the type of the operand with greater rank.
 - Otherwise, if the operand that has unsigned integer type has rank greater than or equal to the rank of the type of the other operand, the operand with signed integer type shall be converted to the type of the operand with unsigned integer type.
 - Otherwise, if the type of the operand with signed integer type can represent all of the values of the type of the operand with unsigned integer type, the operand with unsigned integer type shall be converted to the type of the operand with signed integer type.
 - Otherwise, both operands shall be converted to the unsigned integer type corresponding to the type of the operand with signed integer type.
- The values of the floating operands and the results of floating expressions may be represented in greater precision and range than that required by the type; the types are not changed thereby. ⁵⁶⁾

⁵⁵⁾ As a consequence, operands of type bool, char16_t, char32_t, wchar_t, or an enumerated type are converted to some integral type.

⁵⁶⁾ The cast and assignment operators must still perform their specific conversions as described in 5.4, 5.2.9 and 5.17.

5.1 Primary expressions

[expr.prim]

Primary expressions are literals, names, and names qualified by the scope resolution operator :: , and lambda expressions.

```
primary-expression:
    literal
    this
    (expression)
    id-expression
    lambda-expression
id-expression:
    unqualified-id
    qualified-id
unqualified-id:
    identifier
    operator-function-id
    conversion-function-id
    ~ class-name
    template-id
```

- 2 A *literal* is a primary expression. Its type depends on its form (2.13). A string literal is an Ivalue; all other literals are rvalues.
- 3 The keyword this names a pointer to the object for which a non-static member function (9.3.2) is invoked. The keyword this shall be used only inside a non-static class member function body (9.3). The type of the expression is a pointer to the function's class (9.3.2), possibly with cy-qualifiers on the class type. The expression is an ryalue.
- 4 The operator :: followed by an *identifier*, a *qualified-id*, or an *operator-function-id* is a *primary-expression*. Its type is specified by the declaration of the identifier, *qualified-id*, or *operator-function-id*. The result is the entity denoted by the identifier, *qualified-id*, or *operator-function-id*. The result is an Ivalue if the entity is a function or variable. The identifier, *qualified-id*, or *operator-function-id* shall have global namespace scope or be visible in global scope because of a *using-directive* (7.3.4). [*Note:* the use of :: allows a type, an object, a function, an enumerator, or a namespace declared in the global namespace to be referred to even if its identifier has been hidden (3.4.3). *end note*]
- 5 A parenthesized expression is a primary expression whose type and value are identical to those of the enclosed expression. The presence of parentheses does not affect whether the expression is an Ivalue. The parenthesized expression can be used in exactly the same contexts as those where the enclosed expression can be used, and with the same meaning, except as otherwise indicated.
- 6 An *id-expression* is a restricted form of a *primary-expression*. [*Note:* an *id-expression* can appear after . and -> operators (5.2.5). *end note*]
- An *identifier* is an *id-expression* provided it has been suitably declared (clause 7). [*Note:* for *operator-function-ids*, see 13.5; for *conversion-function-ids*, see 12.3.2; for *template-ids*, see 14.2. A *class-name* prefixed by ~ denotes a destructor; see 12.4. Within the definition of a non-static member function, an *identifier* that names a non-static member is transformed to a class member access expression (9.3.1). *end note*] The type of the expression is the type of the *identifier*. The result is the entity denoted by the identifier. The result is an Ivalue if the entity is a function, variable, or data member.

```
qualified-id:
       :: opt nested-name-specifier template opt unqualified-id
       :: identifier
       :: operator-function-id
       :: template-id
nested-name-specifier:
      type-name::
      namespace-name ::
      nested-name-specifier identifier ::
      nested-name-specifier template_{opt} simple-template-id::
```

A nested-name-specifier that names a class, optionally followed by the keyword template (14.2), and then followed by the name of a member of either that class (9.2) or one of its base classes (clause 10), is a qualified-id; 3.4.3.1 describes name lookup for class members that appear in qualified-ids. The result is the member. The type of the result is the type of the member. The result is an Ivalue if the member is a static member function or a data member. [Note: a class member can be referred to using a qualified-id at any point in its potential scope (3.3.6). —end note] Where classname:: class-name is used, and the two class-names refer to the same class, this notation names the constructor (12.1). Where class-name:: \sim class-name is used, the two class-names shall refer to the same class; this notation names the destructor (12.4). [Note: a typedef-name that names a class is a class-name (9.1). — end note]

- A nested-name-specifier that names a namespace (7.3), followed by the name of a member of that namespace (or the name of a member of a namespace made visible by a using-directive) is a qualified-id; 3.4.3.2 describes name lookup for namespace members that appear in *qualified-ids*. The result is the member. The type of the result is the type of the member. The result is an Ivalue if the member is a function or a variable.
- A nested-name-specifier that names an enumeration (7.2), followed by the name of an enumerator of that enumeration, is a qualified-id that refers to the enumerator. The result is the enumerator. The type of the result is the type of the enumeration. The result is an rvalue.
- 10 In a qualified-id, if the id-expression is a conversion-function-id, its conversion-type-id shall denote the same type in both the context in which the entire qualified-id occurs and in the context of the class denoted by the nested-name-specifier.
- An *id-expression* that denotes a non-static data member or non-static member function of a class can only be used:
 - as part of a class member access (5.2.5) in which the object-expression refers to the member's class or a class derived from that class, or
 - to form a pointer to member (5.3.1), or
 - in the body of a non-static member function of that class or of a class derived from that class (9.3.1), or
 - in a mem-initializer for a constructor for that class or for a class derived from that class (12.6.2), or
 - if that id-expression denotes a non-static data member and it is the sole constituent of an unevaluated operand, except for optional enclosing parentheses. [Example:

```
struct S {
   int m;
 };
                                      // OK
 int i = sizeof(S::m);
 int j = sizeof(S::m + 42);
                                     // error: reference to non-static member in subexpression
— end example ]
```

5.1.1 Labmda expressions

[expr.prim.lambda]

```
lambda-expression:
       lambda-introducer lambda-parameter-declarationopt compound-statement
lambda-introducer:
       [lambda-capture<sub>opt</sub>]
lambda-capture:
      capture-default
      capture-list
      capture-default, capture-list
capture-default:
capture-list:
      capture
      capture-list, capture
capture:
       identifier
       & identifier
       this
lambda-parameter-declaration:
       (lambda-parameter-declaration-list_{opt}) exception-specification_{opt} lambda-return-type-clause_{opt}
lambda-parameter-declaration-list:
      lambda-parameter
       lambda-parameter \ , \ lambda-parameter-declaration-list
lambda-parameter:
       decl-specifier-seq declarator
lambda-return-type-clause:
       -> type-id
```

- The evaluation of a *lambda-expression* results in a *closure object*, which is an rvalue. Invoking the closure object executes the statements specified in the *lambda-expression*'s *compound-statement*. Each lambda expression has a unique type. Except as specified below, the type of the closure object is unspecified. [*Note:* A closure object behaves as a function object (20.5) whose function call operator, constructors, and data members are defined by the *lambda-expression* and its context. *end note*]
- A name in the *lambda-capture* shall be in scope in the context of the lambda expression, and shall be this or shall refer to a local variable or reference with automatic storage duration. [*Note:* A member of an anonymous union is not a variable. *end note*] The same name shall not appear more than once in a *lambda-capture*. In a *lambda-introducer* of the form [*capture-default* , *capture-list*], if the *capture-default* is &, the *capture-list* shall not contain a *capture* having the prefix &, otherwise each *capture* in the *capture-list* other than *this* shall have the prefix &.
- 3 An *effective capture set* is defined as follows:
 - For a *lambda-introducer* of the form [], the effective capture set is empty.

- For a *lambda-introducer* of the form [*capture-list*], the effective capture set consists of the *captures* in the *capture-list*.
- For a lambda-introducer of the form [capture-default] or [capture-default , capture-list], the effective capture set consists of
 - the captures in the capture-list, if any, and
 - for each name v that appears in the lambda expression and denotes a local variable or reference with automatic storage duration in the context where the lambda expression appears and that does not appear in the *capture-list* or as a parameter name in the *lambda-parameter-declaration-list*, &v if the *capture-default* is & and v otherwise, and
 - this if the lambda expression contains a member access expression referring to this (implicitly or explicitly).
- The *compound-statement* of a lambda expression shall use (3.2) an automatic variable or reference from the context where the lambda expression appears only if the name of the variable or reference is a member of the effective capture set, and shall reference this (implicitly or explicitly) only if this is a member of the effective capture set. The *compound-statement* of a lambda expression shall not refer to a member of an anonymous union with automatic storage duration
- 5 A *lambda-expression* defines a function and the *compound-statement* of a *lambda-expression* has an associated function scope (3.3).
- The type of the closure object is a class with a unique name, call it F, considered to be defined at the point where the lambda expression occurs.
- Each name N in the effective capture set is looked up in the context where the lambda expression appears to determine its object type; in the case of a reference, the object type is the type to which the reference refers. For each element in the effective capture set, F has a private non-static data member as follows:
 - if the element is this, the data member has some unique name, call it t, and is of the type of this (9.3.2);
 - if the element is of the form & N, the data member has the name N and type "reference to object type of N";
 - otherwise, the element is of the form N, and the data member has the name N and type "cv-unqualified object type of N".
- 8 The declaration order of the data members is unspecified.
- 9 F has a public const function call operator (13.5.4) with the following properties:
 - The *parameter-declaration-clause* is the *lambda-parameter-declaration-list*.
 - The return type is the type denoted by the *type-id* in the *lambda-return-type-clause*; for a lambda expression that does not contain a *lambda-return-type-clause* the return type is void, unless the *compound-statement* is of the form { return expression; }, in which case the return type is the type of expression.
 - The exception-specification is the lambda expression's exception-specification, if any.
 - The *compound-statement* is obtained from the lambda expression's *compound-statement* as follows: If the lambda expression is within a non-static member function of some class X, transform *id-expressions* to class member

87 Expressions 5.2 Postfix expressions

access syntax as specified in 9.3.1, then replace all occurrences of this by t. [*Note:* References to captured variables or references within the *compound-statement* refer to the data members of F. — *end note*]

- F has an implicitly-declared copy constructor (12.8), and it has a public move constructor that performs a member-wise move. The copy assignment operator in F is defined as deleted. The size of F is unspecified.
- If every name in the effective capture set is preceded by &, F is publicly derived from std::reference_closure<R(P)> (20.5.17), where R is the return type and P is the *parameter-type-list* of the lambda expression. Converting an object of type F to type std::reference_closure<R(P)> and invoking its function call operator shall have the same effect as invoking the function call operator of F. [*Note:* This requirement effectively means that such F's must be implemented using a pair of a function pointer and a static scope pointer. —end note]
- The closure object is initialized by direct-initializing each member N of F with the local variable or reference named N; the member t is initialized with this. If one or more names in the effective capture set are preceded by &, the effect of invoking a closure object or a copy after the innermost block scope of the context of the lambda expression has been exited is undefined.

5.2 Postfix expressions [expr.post]

Postfix expressions group left-to-right.

```
postfix-expression:
      primary-expression
      postfix-expression [ expression ]
      postfix-expression (expression-listopt)
       simple-type-specifier (expression-listopt)
       typename-specifier (expression-list<sub>opt</sub>)
       postfix-expression . template<sub>opt</sub> id-expression
       postfix-expression -> template<sub>opt</sub> id-expression
      postfix-expression . pseudo-destructor-name
      postfix-expression -> pseudo-destructor-name
      postfix-expression ++
       postfix-expression --
       dynamic_cast < type-id > ( expression )
       static_cast < type-id > ( expression )
       reinterpret_cast < type-id > ( expression )
       const_cast < type-id > ( expression )
       typeid (expression)
       typeid (type-id)
expression-list:
      assignment-expression ... opt
       expression-list, assignment-expression...opt
pseudo-destructor-name:
       ::_{opt} nested-name-specifier<sub>opt</sub> type-name ::\sim type-name
       ::_{opt} nested-name-specifier template simple-template-id :: \sim type-name
       ::_{opt} nested-name-specifier_{opt} \sim type-name
```

[Note: The > token following the type-id in a dynamic_cast, static_cast, reinterpret_cast, or const_cast may be the product of replacing a >> token by two consecutive > tokens (14.2). — end note]

3 An assignment-expression followed by an ellipsis is a pack expansion (14.5.3).

5.2.1 Subscripting [expr.sub]

A postfix expression followed by an expression in square brackets is a postfix expression. One of the expressions shall have the type "pointer to T" and the other shall have enumeration or integral type. The result is an Ivalue of type "T." The type "T" shall be a completely-defined object type. The expression E1 [E2] is identical (by definition) to *((E1)+(E2)) [Note: see 5.3 and 5.7 for details of * and + and 8.3.4 for details of arrays. — end note]

5.2.2 Function call [expr.call]

- There are two kinds of function call: ordinary function call and member function ⁵⁸⁾ (9.3) call. A function call is a postfix expression followed by parentheses containing a possibly empty, comma-separated list of expressions which constitute the arguments to the function. For an ordinary function call, the postfix expression shall be either an Ivalue that refers to a function (in which case the function-to-pointer standard conversion (4.3) is suppressed on the postfix expression), or it shall have pointer to function type. Calling a function through an expression whose function type has a language linkage that is different from the language linkage of the function type of the called function's definition is undefined (7.5). For a member function call, the postfix expression shall be an implicit (9.3.1, 9.4) or explicit class member access (5.2.5) whose *id-expression* is a function member name, or a pointer-to-member expression (5.5) selecting a function member. The first expression in the postfix expression is then called the *object expression*, and the call is as a member of the object pointed to or referred to. In the case of an implicit class member access, the implied object is the one pointed to by this. [Note: a member function call of the form f() is interpreted as (*this).f() (see 9.3.1). — end note] If a function or member function name is used, the name can be overloaded (clause 13), in which case the appropriate function shall be selected according to the rules in 13.3. The function called in a member function call is normally selected according to the static type of the object expression (clause 10), but if that function is virtual and is not specified using a qualifiedid then the function actually called will be the final overrider (10.3) of the selected function in the dynamic type of the object expression [Note: the dynamic type is the type of the object pointed or referred to by the current value of the object expression. 12.7 describes the behavior of virtual function calls when the object-expression refers to an object under construction or destruction. — end note
- 2 [*Note:* if a function or member function name is used, and name lookup (3.4) does not find a declaration of that name, the program is ill-formed. No function is implicitly declared by such a call. *end note*]
- The type of the function call expression is the return type of the statically chosen function (i.e., ignoring the virtual keyword), even if the type of the function actually called is different. This type shall be a complete object type, a reference type or the type void.
- When a function is called, each parameter (8.3.5) shall be initialized (8.5, 12.8, 12.1) with its corresponding argument. If the function is a non-static member function, the this parameter of the function (9.3.2) shall be initialized with a pointer to the object of the call, converted as if by an explicit type conversion (5.4). [Note: There is no access or ambiguity checking on this conversion; the access checking and disambiguation are done as part of the (possibly implicit) class member access operator. See 10.2, 11.2, and 5.2.5. —end note] When a function is called, the parameters that have object type shall have completely-defined object type. [Note: this still allows a parameter to be a pointer or reference to an incomplete class type. However, it prevents a passed-by-value parameter to have an incomplete class type. —end note] During the initialization of a parameter, an implementation may avoid the construction of extra temporaries by combining the conversions on the associated argument and/or the construction of temporaries with the initialization

⁵⁷⁾This is true even if the subscript operator is used in the following common idiom: &x [0].

⁵⁸⁾A static member function (9.4) is an ordinary function.

89 Expressions 5.2 Postfix expressions

of the parameter (see 12.2). The lifetime of a parameter ends when the function in which it is defined returns. The initialization and destruction of each parameter occurs within the context of the calling function. [Example: the access of the constructor, conversion functions or destructor is checked at the point of call in the calling function. If a constructor or destructor for a function parameter throws an exception, the search for a handler starts in the scope of the calling function; in particular, if the function called has a function-try-block (clause 15) with a handler that could handle the exception, this handler is not considered. —end example] The value of a function call is the value returned by the called function except in a virtual function call if the return type of the final overrider is different from the return type of the statically chosen function, the value returned from the final overrider is converted to the return type of the statically chosen function.

- [Note: a function can change the values of its non-const parameters, but these changes cannot affect the values of the arguments except where a parameter is of a reference type (8.3.2); if the reference is to a const-qualified type, const_cast is required to be used to cast away the constness in order to modify the argument's value. Where a parameter is of const reference type a temporary object is introduced if needed (7.1.6, 2.13, 2.13.4, 8.3.4, 12.2). In addition, it is possible to modify the values of nonconstant objects through pointer parameters. end note]
- A function can be declared to accept fewer arguments (by declaring default arguments (8.3.6)) or more arguments (by using the ellipsis, ..., or a function parameter pack (8.3.5)) than the number of parameters in the function definition (8.4). [*Note*: this implies that, except where the ellipsis (...) or a function parameter pack is used, a parameter is available for each argument. —*end note*]
- When there is no parameter for a given argument, the argument is passed in such a way that the receiving function can obtain the value of the argument by invoking va_arg (18.8). The lvalue-to-rvalue (4.1), array-to-pointer (4.2), and function-to-pointer (4.3) standard conversions are performed on the argument expression. After these conversions, if the argument does not have arithmetic, enumeration, pointer, pointer to member, or class type, the program is ill-formed. Passing an argument of non-trivial class type (clause 9) with no corresponding parameter is conditionally-supported, with implementation-defined semantics. If the argument has integral or enumeration type that is subject to the integral promotions (4.5), or a floating point type that is subject to the floating point promotion (4.6), the value of the argument is converted to the promoted type before the call. These promotions are referred to as the *default argument promotions*.
- 8 [*Note:* The evaluations of the postfix expression and of the argument expressions are all unsequenced relative to one another. All side effects of argument expression evaluations are sequenced before the function is entered (see 1.9). end note]
- 9 Recursive calls are permitted, except to the function named main (3.6.1).
- 10 A function call is an Ivalue if and only if the result type is an Ivalue reference.

5.2.3 Explicit type conversion (functional notation)

[expr.type.conv]

- A simple-type-specifier (7.1.6) followed by a parenthesized expression-list constructs a value of the specified type given the expression list. If the expression list is a single expression, the type conversion expression is equivalent (in definedness, and if defined in meaning) to the corresponding cast expression (5.4). If the simple-type-specifier specifies a class type, the class type shall be complete. If the expression list specifies more than a single value, the type shall be a class with a suitably declared constructor (8.5, 12.1), and the expression T(x1, x2, ...) is equivalent in effect to the declaration T t(x1, x2, ...); for some invented temporary variable t, with the result being the value of t as an rvalue.
- The expression T(), where T is a simple-type-specifier (7.1.6.2) for a non-array complete object type or the (possibly cv-qualified) void type, creates an rvalue of the specified type, which is value-initialized (8.5; no initialization is done for

the void() case). [*Note:* if T is a non-class type that is *cv-qualified*, the cv-qualifiers are ignored when determining the type of the resulting rvalue (3.10). — *end note*]

5.2.4 Pseudo destructor call

[expr.pseudo]

- The use of a *pseudo-destructor-name* after a dot . or arrow -> operator represents the destructor for the non-class type named by *type-name*. The result shall only be used as the operand for the function call operator (), and the result of such a call has type void. The only effect is the evaluation of the *postfix-expression* before the dot or arrow.
- The left-hand side of the dot operator shall be of scalar type. The left-hand side of the arrow operator shall be of pointer to scalar type. This scalar type is the object type. The *cv*-unqualified versions of the object type and of the type designated by the *pseudo-destructor-name* shall be the same type. Furthermore, the two *type-names* in a *pseudo-destructor-name* of the form

 $::_{opt}$ nested-name-specifier $_{opt}$ type-name $::\sim$ type-name

shall designate the same scalar type.

5.2.5 Class member access

[expr.ref]

- A postfix expression followed by a dot . or an arrow ->, optionally followed by the keyword template (14.8.1), and then followed by an *id-expression*, is a postfix expression. The postfix expression before the dot or arrow is evaluated;⁵⁹⁾ the result of that evaluation, together with the *id-expression*, determine the result of the entire postfix expression.
- 2 For the first option (dot) the type of the first expression (the *object expression*) shall be "class object" (of a complete type). For the second option (arrow) the type of the first expression (the *pointer expression*) shall be "pointer to class object" (of a complete type). In these cases, the *id-expression* shall name a member of the class or of one of its base classes. [*Note:* because the name of a class is inserted in its class scope (clause 9), the name of a class is also considered a nested member of that class. *end note*] [*Note:* 3.4.5 describes how names are looked up after the . and -> operators. *end note*]
- If E1 has the type "pointer to class X," then the expression E1->E2 is converted to the equivalent form (*(E1)). E2; the remainder of 5.2.5 will address only the first option $(dot)^{60}$. Abbreviating *object-expression.id-expression* as E1.E2, then the type and Ivalue properties of this expression are determined as follows. In the remainder of 5.2.5, cq represents either const or the absence of const vq represents either volatile or the absence of volatile. cv represents an arbitrary set of cv-qualifiers, as defined in 3.9.3.
- If E2 is declared to have type "reference to T," then E1.E2 is an Ivalue; the type of E1.E2 is T. Otherwise, one of the following rules applies.
 - If E2 is a static data member, and the type of E2 is T, then E1.E2 is an Ivalue; the expression designates the named member of the class. The type of E1.E2 is T.
 - If E2 is a non-static data member, and the type of E1 is " $cq1 \ vq1 \ X$ ", and the type of E2 is " $cq2 \ vq2 \ T$ ", the expression designates the named member of the object designated by the first expression. If E1 is an Ivalue, then E1.E2 is an Ivalue; otherwise, it is an rvalue. Let the notation vq12 stand for the "union" of vq1 and vq2; that is, if vq1 or vq2 is volatile, then vq12 is volatile. Similarly, let the notation cq12 stand for the "union" of cq1 and cq2; that is, if cq1 or cq2 is const, then cq12 is const. If E2 is declared to be a mutable member, then the

⁵⁹⁾This evaluation happens even if the result is unnecessary to determine the value of the entire postfix expression, for example if the *id-expression* denotes a static member.

 $^{^{60)}}$ Note that if E1 has the type "pointer to class X," then (*(E1)) is an lvalue.

91 Expressions 5.2 Postfix expressions

type of E1.E2 is "vq12 T". If E2 is not declared to be a mutable member, then the type of E1.E2 is "cq12 vq12 T".

- If E2 is a (possibly overloaded) member function, function overload resolution (13.3) is used to determine whether E1.E2 refers to a static or a non-static member function.
 - If it refers to a static member function, and the type of E2 is "function of parameter-type-list returning T", then E1.E2 is an Ivalue; the expression designates the static member function. The type of E1.E2 is the same type as that of E2, namely "function of parameter-type-list returning T".
 - Otherwise, if E1.E2 refers to a non-static member function, and the type of E2 is "function of parameter-type-list cv returning T", then E1.E2 is not an Ivalue. The expression designates a non-static member function. The expression can be used only as the left-hand operand of a member function call (9.3). [Note: any redundant set of parentheses surrounding the expression is ignored (5.1). —end note] The type of E1.E2 is "function of parameter-type-list cv returning T".
- If E2 is a nested type, the expression E1.E2 is ill-formed.
- If E2 is a member enumerator, and the type of E2 is T, the expression E1.E2 is not an Ivalue. The type of E1.E2 is T.
- If E2 is a non-static data member or a non-static member function, the program is ill-formed if the class of which E2 is directly a member is an ambiguous base (10.2) of the naming class (11.2) of E2.

5.2.6 Increment and decrement

[expr.post.incr]

The value of a postfix ++ expression is the value of its operand. [*Note:* the value obtained is a copy of the original value — *end note*] The operand shall be a modifiable lvalue. The type of the operand shall be an arithmetic type or a pointer to a complete object type. The value of the operand object is modified by adding 1 to it, unless the object is of type bool, in which case it is set to true. [*Note:* this use is deprecated, see Annex D. — *end note*] The value computation of the ++ expression is sequenced before the modification of the operand object. With respect to an indeterminately-sequenced function call, the operation of postfix ++ is a single evaluation. [*Note:* Therefore, a function call shall not intervene between the lvalue-to-rvalue conversion and the side effect associated with any single postfix ++ operator. — *end note*] The result is an rvalue. The type of the result is the cv-unqualified version of the type of the operand. See also 5.7 and 5.17.

The operand of postfix -- is decremented analogously to the postfix ++ operator, except that the operand shall not be of type bool. [*Note*: For prefix increment and decrement, see 5.3.2. — *end note*]

5.2.7 Dynamic cast [expr.dynamic.cast]

- The result of the expression dynamic_cast<T>(v) is the result of converting the expression v to type T. T shall be a pointer or reference to a complete class type, or "pointer to cv void." Types shall not be defined in a dynamic_cast. The dynamic_cast operator shall not cast away constness (5.2.11).
- If T is a pointer type, v shall be an rvalue of a pointer to complete class type, and the result is an rvalue of type T. If T is an Ivalue reference type, v shall be an Ivalue of a complete class type, and the result is an Ivalue of the type referred to by T. If T is an rvalue reference type, v shall be an expression having a complete class type, and the result is an rvalue of the type referred to by T.

5.2 Postfix expressions Expressions 92

3 If the type of v is the same as the required result type (which, for convenience, will be called R in this description), or it is the same as R except that the class object type in R is more cv-qualified than the class object type in v, the result is v (converted if necessary).

- 4 If the value of v is a null pointer value in the pointer case, the result is the null pointer value of type R.
- If T is "pointer to *cv1* B" and v has type "pointer to *cv2* D" such that B is a base class of D, the result is a pointer to the unique B subobject of the D object pointed to by v. Similarly, if T is "reference to *cv1* B" and v has type *cv2* D such that B is a base class of D, the result is the unique B subobject of the D object referred to by v. ⁶¹⁾ The result is an Ivalue if T is an Ivalue reference, or an rvalue if T is an rvalue reference. In both the pointer and reference cases, *cv1* shall be the same cv-qualification as, or greater cv-qualification than, *cv2*, and B shall be an accessible unambiguous base class of D. [*Example:*

- 6 Otherwise, v shall be a pointer to or an Ivalue of a polymorphic type (10.3).
- 7 If T is "pointer to cv void," then the result is a pointer to the most derived object pointed to by v. Otherwise, a run-time check is applied to see if the object pointed or referred to by v can be converted to the type pointed or referred to by T.
- 8 The run-time check logically executes as follows:
 - If, in the most derived object pointed (referred) to by v, v points (refers) to a public base class subobject of a T object, and if only one object of type T is derived from the subobject pointed (referred) to by v the result is a pointer (an Ivalue referring) to that T object.
 - Otherwise, if v points (refers) to a public base class subobject of the most derived object, and the type of the most derived object has a base class, of type T, that is unambiguous and public, the result is a pointer (an Ivalue referring) to the T subobject of the most derived object.
 - Otherwise, the run-time check fails.
- 9 The value of a failed cast to pointer type is the null pointer value of the required result type. A failed cast to reference type throws std::bad_cast (18.6.2).

[Example:

— end example]

⁶¹⁾The most derived object (1.8) pointed or referred to by v can contain other B objects as base classes, but these are ignored.

93 Expressions 5.2 Postfix expressions

```
// fails
  ap = dynamic_cast<A*>(bp);
  bp = dynamic_cast<B*>(ap);
                                       // fails
  ap = dynamic_cast<A*>(&d);
                                       //succeeds
  bp = dynamic_cast<B*>(&d);
                                       //fails
class E : public D, public B { };
class F : public E, public D { };
void h() {
  F
      f;
  A* ap = &f;
                                       // succeeds: finds unique A
  D* dp = dynamic_cast<D*>(ap);
                                       // fails: yields 0
                                       // f has two D subobjects
 E* ep = (E*)ap;
                                       // ill-formed: cast from virtual base
  E* ep1 = dynamic_cast<E*>(ap);
                                       // succeeds
```

—end example] [Note: 12.7 describes the behavior of a dynamic_cast applied to an object under construction or destruction. —end note]

5.2.8 Type identification

[expr.typeid]

- The result of a typeid expression is an Ivalue of static type const std::type_info (18.6.1) and dynamic type const std::type_info or const *name* where *name* is an implementation-defined class derived from std::type_info which preserves the behavior described in 18.6.1.⁶²⁾ The lifetime of the object referred to by the Ivalue extends to the end of the program. Whether or not the destructor is called for the std::type_info object at the end of the program is unspecified.
- When typeid is applied to an Ivalue expression whose type is a polymorphic class type (10.3), the result refers to a std::type_info object representing the type of the most derived object (1.8) (that is, the dynamic type) to which the Ivalue refers. If the Ivalue expression is obtained by applying the unary * operator to a pointer⁶³⁾ and the pointer is a null pointer value (4.10), the typeid expression throws the std::bad_typeid exception (18.6.3).
- When typeid is applied to an expression other than an Ivalue of a polymorphic class type, the result refers to a std::type_info object representing the static type of the expression. Lvalue-to-rvalue (4.1), array-to-pointer (4.2), and function-to-pointer (4.3) conversions are not applied to the expression. If the type of the expression is a class type, the class shall be completely-defined. The expression is an unevaluated operand (clause 5).
- When typeid is applied to a *type-id*, the result refers to a std::type_info object representing the type of the *type-id*. If the type of the *type-id* is a reference to a possibly *cv*-qualified type, the result of the typeid expression refers to a std::type_info object representing the *cv*-unqualified referenced type. If the type of the *type-id* is a class type or a reference to a class type, the class shall be completely-defined. Types shall not be defined in the *type-id*.
- 5 The top-level cv-qualifiers of the lvalue expression or the *type-id* that is the operand of typeid are always ignored. [*Example:*

⁶²⁾ The recommended name for such a class is extended_type_info.

⁶³⁾If p is an expression of pointer type, then *p, (*p), *(p), ((*p)), *((p)), and so on all meet this requirement.

5.2 Postfix expressions Expressions 94

- 6 If the header <typeinfo> (18.6.1) is not included prior to a use of typeid, the program is ill-formed.
- 7 [*Note*: 12.7 describes the behavior of typeid applied to an object under construction or destruction. end note]

5.2.9 Static cast [expr.static.cast]

- The result of the expression static_cast<T>(v) is the result of converting the expression v to type T. If T is an Ivalue reference type, the result is an Ivalue; otherwise, the result is an rvalue. Types shall not be defined in a static_cast. The static_cast operator shall not cast away constness (5.2.11).
- An Ivalue of type "cv1 B," where B is a class type, can be cast to type "reference to cv2 D," where D is a class derived (clause 10) from B, if a valid standard conversion from "pointer to D" to "pointer to B" exists (4.10), cv2 is the same cv-qualification as, or greater cv-qualification than, cv1, and B is neither a virtual base class of D nor a base class of a virtual base class of D. The result has type "cv2 D." It is an Ivalue if the type cast to is an Ivalue reference; otherwise, it is an rvalue. An rvalue of type "cv1 B" may be cast to type "rvalue reference to cv2 D" with the same constraints as for an Ivalue of type "cv1 B." The result is an rvalue. If the object of type "cv1 B" is actually a subobject of an object of type D, the result refers to the enclosing object of type D. Otherwise, the result of the cast is undefined. [Example:

- Otherwise, an expression e can be explicitly converted to a type T using a static_cast of the form static_cast<T>(e) if the declaration T t(e); is well-formed, for some invented temporary variable t (8.5). The effect of such an explicit conversion is the same as performing the declaration and initialization and then using the temporary variable as the result of the conversion. The result is an Ivalue if T is an Ivalue reference type (8.3.2), and an rvalue otherwise. The expression e is used as an Ivalue if and only if the initialization uses it as an Ivalue.
- 4 Otherwise, the static_cast shall perform one of the conversions listed below. No other conversion shall be performed explicitly using a static_cast.
- 5 Any expression can be explicitly converted to type *cv* void. The expression value is discarded. [*Note:* however, if the value is in a temporary variable (12.2), the destructor for that variable is not executed until the usual time, and the value of the variable is preserved for the purpose of executing the destructor. *end note*] The Ivalue-to-rvalue (4.1), array-to-pointer (4.2), and function-to-pointer (4.3) standard conversions are not applied to the expression.

95 Expressions 5.2 Postfix expressions

The inverse of any standard conversion sequence (clause 4), other than the Ivalue-to-rvalue (4.1), array-to-pointer (4.2), function-to-pointer (4.3), and boolean (4.12) conversions, can be performed explicitly using static_cast. A program is ill-formed if it uses static_cast to perform the inverse of an ill-formed standard conversion sequence. [Example:

— end example]

- The Ivalue-to-rvalue (4.1), array-to-pointer (4.2), and function-to-pointer (4.3) conversions are applied to the operand. Such a static_cast is subject to the restriction that the explicit conversion does not cast away constness (5.2.11), and the following additional rules for specific cases:
- A value of integral or enumeration type can be explicitly converted to an enumeration type. The value is unchanged if the original value is within the range of the enumeration values (7.2). Otherwise, the resulting enumeration value is unspecified.
- An rvalue of type "pointer to *cv1* B," where B is a class type, can be converted to an rvalue of type "pointer to *cv2* D," where D is a class derived (clause 10) from B, if a valid standard conversion from "pointer to D" to "pointer to B" exists (4.10), *cv2* is the same cv-qualification as, or greater cv-qualification than, *cv1*, and B is neither a virtual base class of D nor a base class of a virtual base class of D. The null pointer value (4.10) is converted to the null pointer value of the destination type. If the rvalue of type "pointer to *cv1* B" points to a B that is actually a subobject of an object of type D, the resulting pointer points to the enclosing object of type D. Otherwise, the result of the cast is undefined.
- An rvalue of type "pointer to member of D of type cv1 T" can be converted to an rvalue of type "pointer to member of B" of type cv2 T, where B is a base class (clause 10) of D, if a valid standard conversion from "pointer to member of B of type T" to "pointer to member of D of type T" exists (4.11), and cv2 is the same cv-qualification as, or greater cv-qualification than, cv1.⁶⁴⁾ The null member pointer value (4.11) is converted to the null member pointer value of the destination type. If class B contains the original member, or is a base or derived class of the class containing the original member, the resulting pointer to member points to the original member. Otherwise, the result of the cast is undefined. [Note: although class B need not contain the original member, the dynamic type of the object on which the pointer to member is dereferenced must contain the original member; see 5.5. end note]
- An rvalue of type "pointer to cv1 void" can be converted to an rvalue of type "pointer to cv2 T," where T is an object type and cv2 is the same cv-qualification as, or greater cv-qualification than, cv1. The null pointer value is converted to the null pointer value of the destination type. A value of type pointer to object converted to "pointer to cv void" and back, possibly with different cv-qualification, shall have its original value. [Example:

```
T* p1 = new T;
const T* p2 = static_cast<const T*>(static_cast<void*>(p1));
bool b = p1 == p2;  // b will have the value true.
```

⁶⁴⁾Function types (including those used in pointer to member function types) are never cv-qualified; see 8.3.5.

5.2 Postfix expressions Expressions 96

— end example]

5.2.10 Reinterpret cast

[expr.reinterpret.cast]

- The result of the expression reinterpret_cast<T>(v) is the result of converting the expression v to type T. If T is an Ivalue reference type, the result is an Ivalue; otherwise, the result is an rvalue and the Ivalue-to-rvalue (4.1), array-to-pointer (4.2), and function-to-pointer (4.3) standard conversions are performed on the expression v. Types shall not be defined in a reinterpret_cast. Conversions that can be performed explicitly using reinterpret_cast are listed below. No other conversion can be performed explicitly using reinterpret_cast.
- The reinterpret_cast operator shall not cast away constness. [*Note*: see 5.2.11 for the definition of "casting away constness". Subject to the restrictions in this section, an expression may be cast to its own type using a reinterpret_cast operator. —*end note*]
- The mapping performed by reinterpret_cast is implementation-defined. [*Note:* it might, or might not, produce a representation different from the original value. —*end note*]
- 4 A pointer can be explicitly converted to any integral type large enough to hold it. The mapping function is implementation-defined. [*Note:* it is intended to be unsurprising to those who know the addressing structure of the underlying machine. *end note*]
- 5 A value of integral type or enumeration type can be explicitly converted to a pointer. A pointer converted to an integer of sufficient size (if any such exists on the implementation) and back to the same pointer type will have its original value; mappings between pointers and integers are otherwise implementation-defined.
- A pointer to a function can be explicitly converted to a pointer to a function of a different type. The effect of calling a function through a pointer to a function type (8.3.5) that is not the same as the type used in the definition of the function is undefined. Except that converting an rvalue of type "pointer to T1" to the type "pointer to T2" (where T1 and T2 are function types) and back to its original type yields the original pointer value, the result of such a pointer conversion is unspecified. [*Note:* see also 4.10 for more details of pointer conversions. *end note*]
- A pointer to an object can be explicitly converted to a pointer to an object of different type.⁶⁵⁾ Except that converting an rvalue of type "pointer to T1" to the type "pointer to T2" (where T1 and T2 are object types and where the alignment requirements of T2 are no stricter than those of T1) and back to its original type yields the original pointer value, the result of such a pointer conversion is unspecified.
- 8 Converting a pointer to a function into a pointer to an object type or vice versa is conditionally-supported. The meaning of such a conversion is implementation defined, except that if an implementation supports conversions in both directions, converting an rvalue of one type to the other type and back, possibly with different cv-qualification, shall yield the original pointer value.
- 9 The null pointer value (4.10) is converted to the null pointer value of the destination type. [Note: A null pointer constant of integral type is not necessarily converted to a null pointer value. (A null pointer constant of type std::nullptr_t cannot appear as the operand of reinterpret_cast, nor can any value be converted by reinterpret_cast to type std::nullptr_t.) —end note]
- An rvalue of type "pointer to member of X of type T1" can be explicitly converted to an rvalue of type "pointer to member of Y of type T2" if T1 and T2 are both function types or both object types. The null member pointer value (4.11) is

⁶⁵⁾The types may have different cy-qualifiers, subject to the overall restriction that a reinterpret_cast cannot cast away constness.

⁶⁶⁾T1 and T2 may have different cv-qualifiers, subject to the overall restriction that a reinterpret_cast cannot cast away constness.

converted to the null member pointer value of the destination type. The result of this conversion is unspecified, except in the following cases:

- converting an rvalue of type "pointer to member function" to a different pointer to member function type and back to its original type yields the original pointer to member value.
- converting an rvalue of type "pointer to data member of X of type T1" to the type "pointer to data member of Y of type T2" (where the alignment requirements of T2 are no stricter than those of T1) and back to its original type yields the original pointer to member value.
- An Ivalue expression of type T1 can be cast to the type "reference to T2" if an expression of type "pointer to T1" can be explicitly converted to the type "pointer to T2" using a reinterpret_cast. That is, a reference cast reinterpret_cast<T&>(x) has the same effect as the conversion *reinterpret_cast<T*>(&x) with the built-in & and * operators (and similarly for reinterpret_cast<T&&>(x)). The result refers to the same object as the source Ivalue, but with a different type. The result is an Ivalue for Ivalue references or an rvalue for rvalue references. No temporary is created, no copy is made, and constructors (12.1) or conversion functions (12.3) are not called.⁶⁷⁾

5.2.11 Const cast [expr.const.cast]

- The result of the expression const_cast<T>(v) is of type T. If T is an Ivalue reference type, the result is an Ivalue; otherwise, the result is an rvalue and the Ivalue-to-rvalue (4.1), array-to-pointer (4.2), and function-to-pointer (4.3) standard conversions are performed on the expression v. Types shall not be defined in a const_cast. Conversions that can be performed explicitly using const_cast are listed below. No other conversion shall be performed explicitly using const_cast.
- 2 [Note: Subject to the restrictions in this section, an expression may be cast to its own type using a const_cast operator.

 —end note]
- 3 For two pointer types T1 and T2 where

```
T1 is cv_{1,0} pointer to cv_{1,1} pointer to \cdots cv_{1,n-1} pointer to cv_{1,n} T
```

and

T2 is
$$cv_{2,0}$$
 pointer to $cv_{2,1}$ pointer to $\cdots cv_{2,n-1}$ pointer to $cv_{2,n}$ T

where T is any object type or the void type and where $cv_{1,k}$ and $cv_{2,k}$ may be different cv-qualifications, an rvalue of type T1 may be explicitly converted to the type T2 using a const_cast. The result of a pointer const_cast refers to the original object.

- An Ivalue of type T1 can be explicitly converted to an Ivalue of type T2 using the cast const_cast<T2&> (where T1 and T2 are object types) if a pointer to T1 can be explicitly converted to the type "pointer to T2" using a const_cast. Similarly, for two object types T1 and T2, an expression of type T1 can be explicitly converted to an rvalue of type T2 using the cast const_cast<T2&&> if a pointer to T1 can be explicitly converted to the type "pointer to T2" using a const_cast. The result of a reference const_cast refers to the original object.
- 5 For a const_cast involving pointers to data members, multi-level pointers to data members and multi-level mixed pointers and pointers to data members (4.4), the rules for const_cast are the same as those used for pointers; the "member" aspect of a pointer to member is ignored when determining where the cv-qualifiers are added or removed

⁶⁷⁾This is sometimes referred to as a *type pun*.

5.3 Unary expressions Expressions 98

by the const_cast. The result of a pointer to data member const_cast refers to the same member as the original (uncast) pointer to data member.

- 6 A null pointer value (4.10) is converted to the null pointer value of the destination type. The null member pointer value (4.11) is converted to the null member pointer value of the destination type.
- 7 [Note: Depending on the type of the object, a write operation through the pointer, Ivalue or pointer to data member resulting from a const_cast that casts away a const-qualifier⁶⁸⁾ may produce undefined behavior (7.1.6.1). end note]
- The following rules define the process known as *casting away constness*. In these rules Tn and Xn represent types. For two pointer types:

```
X1 is T1cv_{1,1} * \cdots cv_{1,N} * where T1 is not a pointer type X2 is T2cv_{2,1} * \cdots cv_{2,M} * where T2 is not a pointer type K is min(N,M)
```

casting from X1 to X2 casts away constness if, for a non-pointer type T there does not exist an implicit conversion (clause 4) from:

$$Tcv_{1,(N-K+1)} * cv_{1,(N-K+2)} * \cdots cv_{1,N} *$$

$$Tcv_{2,(M-K+1)} * cv_{2,(M-K+2)} * \cdots cv_{2,M} *$$

to

- 9 Casting from an Ivalue of type T1 to an Ivalue of type T2 using a reference cast casts away constness if a cast from an rvalue of type "pointer to T1" to the type "pointer to T2" casts away constness.
- Casting from an rvalue of type "pointer to data member of X of type T1" to the type "pointer to data member of Y of type T2" casts away constness if a cast from an rvalue of type "pointer to T1" to the type "pointer to T2" casts away constness.
- For multi-level pointer to members and multi-level mixed pointers and pointer to members (4.4), the "member" aspect of a pointer to member level is ignored when determining if a const cv-qualifier has been cast away.
- 12 [Note: some conversions which involve only changes in cv-qualification cannot be done using const_cast. For instance, conversions between pointers to functions are not covered because such conversions lead to values whose use causes undefined behavior. For the same reasons, conversions between pointers to member functions, and in particular, the conversion from a pointer to a const member function to a pointer to a non-const member function, are not covered. end note]

5.3 Unary expressions [expr.unary]

1 Expressions with unary operators group right-to-left.

⁶⁸⁾const_cast is not limited to conversions that cast away a const-qualifier.

99 Expressions 5.3 Unary expressions

```
unary-expression:

postfix-expression
++ cast-expression
-- cast-expression
unary-operator cast-expression
sizeof unary-expression
sizeof (type-id)
sizeof ... (identifier)
alignof (type-id)
new-expression
delete-expression
unary-operator: one of
* & + -! ~
```

5.3.1 Unary operators

[expr.unary.op]

- The unary * operator performs *indirection*: the expression to which it is applied shall be a pointer to an object type, or a pointer to a function type and the result is an Ivalue referring to the object or function to which the expression points. If the type of the expression is "pointer to T," the type of the result is "T." [*Note:* a pointer to an incomplete type (other than *cv* void) can be dereferenced. The Ivalue thus obtained can be used in limited ways (to initialize a reference, for example); this Ivalue must not be converted to an rvalue, see 4.1. *end note*]
- The result of the unary & operator is a pointer to its operand. The operand shall be an Ivalue or a *qualified-id*. In the first case, if the type of the expression is "T," the type of the result is "pointer to T." In particular, the address of an object of type "cv T" is "pointer to cv T," with the same cv-qualifiers. For a *qualified-id*, if the member is a static member of type "T", the type of the result is plain "pointer to T." If the member is a non-static member of class C of type T, the type of the result is "pointer to member of class C of type T." [Example:

```
struct A { int i; };
struct B : A { };
... &B::i ...  // has type int A::*
```

— *end example*] [*Note:* a pointer to member formed from a mutable non-static data member (7.1.1) does not reflect the mutable specifier associated with the non-static data member. — *end note*]

- A pointer to member is only formed when an explicit & is used and its operand is a *qualified-id* not enclosed in parentheses. [Note: that is, the expression &(qualified-id), where the *qualified-id* is enclosed in parentheses, does not form an expression of type "pointer to member." Neither does qualified-id, because there is no implicit conversion from a *qualified-id* for a non-static member function to the type "pointer to member function" as there is from an Ivalue of function type to the type "pointer to function" (4.3). Nor is &unqualified-id a pointer to member, even within the scope of the *unqualified-id*'s class. end note]
- 4 The address of an object of incomplete type can be taken, but if the complete type of that object is a class type that declares operator&() as a member function, then the behavior is undefined (and no diagnostic is required). The operand of & shall not be a bit-field.
- 5 The address of an overloaded function (clause 13) can be taken only in a context that uniquely determines which version of the overloaded function is referred to (see 13.4). [*Note:* since the context might determine whether the operand is a static or non-static member function, the context can also affect whether the expression has type "pointer to function" or "pointer to member function." *end note*]

The operand of the unary + operator shall have arithmetic, enumeration, or pointer type and the result is the value of the argument. Integral promotion is performed on integral or enumeration operands. The type of the result is the type of the promoted operand.

- 7 The operand of the unary operator shall have arithmetic or enumeration type and the result is the negation of its operand. Integral promotion is performed on integral or enumeration operands. The negative of an unsigned quantity is computed by subtracting its value from 2^n , where n is the number of bits in the promoted operand. The type of the result is the type of the promoted operand.
- 8 The operand of the logical negation operator! is contextually converted to bool (clause 4); its value is true if the converted operand is false and false otherwise. The type of the result is bool.
- 9 The operand of ~ shall have integral or enumeration type; the result is the one's complement of its operand. Integral promotions are performed. The type of the result is the type of the promoted operand. There is an ambiguity in the *unary-expression* ~X(), where X is a *class-name*. The ambiguity is resolved in favor of treating ~ as a unary complement rather than treating ~X as referring to a destructor.

5.3.2 Increment and decrement

[expr.pre.incr]

- The operand of prefix ++ is modified by adding 1, or set to true if it is bool (this use is deprecated). The operand shall be a modifiable lvalue. The type of the operand shall be an arithmetic type or a pointer to a completely-defined object type. The result is the updated operand; it is an lvalue, and it is a bit-field if the operand is a bit-field. If x is not of type bool, the expression ++x is equivalent to x+=1 [Note: see the discussions of addition (5.7) and assignment operators (5.17) for information on conversions. —end note]
- The operand of prefix -- is modified by subtracting 1. The operand shall not be of type bool. The requirements on the operand of prefix -- and the properties of its result are otherwise the same as those of prefix ++. [*Note:* For postfix increment and decrement, see 5.2.6. end note]

5.3.3 Sizeof [expr.sizeof]

- The sizeof operator yields the number of bytes in the object representation of its operand. The operand is either an expression, which is an unevaluated operand (clause 5), or a parenthesized *type-id*. The sizeof operator shall not be applied to an expression that has function or incomplete type, or to an enumeration type before all its enumerators have been declared, or to the parenthesized name of such types, or to an Ivalue that designates a bit-field. sizeof(char), sizeof(signed char) and sizeof(unsigned char) are 1. The result of sizeof applied to any other fundamental type (3.9.1) is implementation-defined. [*Note:* in particular, sizeof(bool), sizeof(char16_t), sizeof(char32_t), and sizeof(wchar_t) are implementation-defined. [*Note:* See 1.7 for the definition of *byte* and 3.9 for the definition of *object representation.* end note]
- When applied to a reference or a reference type, the result is the size of the referenced type. When applied to a class, the result is the number of bytes in an object of that class including any padding required for placing objects of that type in an array. The size of a most derived class shall be greater than zero (1.8). The result of applying sizeof to a base class subobject is the size of the base class type. When applied to an array, the result is the total number of bytes in the array. This implies that the size of an array of n elements is n times the size of an element.
- The sizeof operator can be applied to a pointer to a function, but shall not be applied directly to a function.

⁶⁹⁾sizeof(bool) is not required to be 1.

⁷⁰⁾The actual size of a base class subobject may be less than the result of applying sizeof to the subobject, due to virtual base classes and less strict padding requirements on base class subobjects.

101 Expressions 5.3 Unary expressions

4 The Ivalue-to-rvalue (4.1), array-to-pointer (4.2), and function-to-pointer (4.3) standard conversions are not applied to the operand of sizeof.

- 5 Types shall not be defined in a sizeof expression.
- 6 The identifier in a sizeof... expression shall name a parameter pack. The sizeof... operator yields the number of arguments provided for the parameter pack *identifier*. The parameter pack is expanded (14.5.3) by the sizeof... operator. [*Example*:

```
template<class... Types>
struct count {
   static const std::size_t value = sizeof...(Types);
};

—end example]
```

The result of sizeof and sizeof... is a constant of type std::size_t. [Note: std::size_t is defined in the standard header <cstddef> (18.1). —end note]

5.3.4 New [expr.new]

The *new-expression* attempts to create an object of the *type-id* (8.1) or *new-type-id* to which it is applied. The type of that object is the *allocated type*. This type shall be a complete object type, but not an abstract class type or array thereof (1.8, 3.9, 10.4). It is implementation-defined whether over-aligned types are supported (3.11). [*Note:* because references are not objects, references cannot be created by *new-expressions*. — *end note*] [*Note:* the *type-id* may be a cv-qualified type, in which case the object created by the *new-expression* has a cv-qualified type. — *end note*]

```
new-expression:
::opt new new-placementopt new-type-id new-initializeropt
::opt new new-placementopt (type-id) new-initializeropt

new-placement:
(expression-list)

new-type-id:
type-specifier-seq new-declaratoropt

new-declarator:
ptr-operator new-declaratoropt
direct-new-declarator

direct-new-declarator:
[expression]
direct-new-declarator [constant-expression]

new-initializer:
(expression-listopt)
```

Entities created by a *new-expression* have dynamic storage duration (3.7.3). [*Note:* the lifetime of such an entity is not necessarily restricted to the scope in which it is created. — *end note*] If the entity is a non-array object, the *new-expression* returns a pointer to the object created. If it is an array, the *new-expression* returns a pointer to the initial element of the array.

If the auto type-specifier appears in the type-specifier-seq of a new-type-id or type-id of a new-expression, the type-specifier seq shall contain no other type-specifiers except cv-qualifiers, and the new-expression shall contain a new-initializer of the form

5.3 Unary expressions Expressions Expressions

```
( assignment-expression )
```

The allocated type is deduced from the *new-initializer* as follows: Let (e) be the *new-initializer* and T be the *new-type-id* or *type-id* of the *new-expression*, then the allocated type is the type deduced for the variable x in the invented declaration (7.1.6.4):

The *new-type-id* in a *new-expression* is the longest possible sequence of *new-declarators*. [*Note:* this prevents ambiguities between declarator operators &, *, [], and their expression counterparts. — *end note*] [*Example:*

```
new int * i;  // syntax error: parsed as (new int*) i, not as (new int)*i
```

The * is the pointer declarator and not the multiplication operator. — end example]

4 [Note: parentheses in a new-type-id of a new-expression can have surprising effects. [Example:

```
new int(*[10])();  // error
```

is ill-formed because the binding is

```
(new int) (*[10])(); // error
```

Instead, the explicitly parenthesized version of the new operator can be used to create objects of compound types (3.9.2):

```
new (int (*[10])());
```

allocates an array of 10 pointers to functions (taking no argument and returning int. —end example] —end note]

- The type-specifier-seq shall not contain class declarations, or enumeration declarations.
- 6 When the allocated object is an array (that is, the *direct-new-declarator* syntax is used or the *new-type-id* or *type-id* denotes an array type), the *new-expression* yields a pointer to the initial element (if any) of the array. [*Note:* both new int and new int [10] have type int* and the type of new int [i] [10] is int (*) [10] *end note*]
- Every constant-expression in a direct-new-declarator shall be an integral constant expression (5.19) and evaluate to a strictly positive value. The expression in a direct-new-declarator shall be of integral type, enumeration type, or a class type for which a single non-explicit conversion function to integral or enumeration type exists (12.3). If the expression is of class type, the expression is converted by calling that conversion function, and the result of the conversion is used in place of the original expression. If the value of the expression is negative, the behavior is undefined. [Example: given the definition int n = 42, new float[n][5] is well-formed (because n is the expression of a direct-new-declarator), but new float[5][n] is ill-formed (because n is not a constant expression). If n is negative, the effect of new float[n][5] is undefined. —end example]
- 8 When the value of the *expression* in a *direct-new-declarator* is zero, the allocation function is called to allocate an array with no elements.

103 Expressions 5.3 Unary expressions

A new-expression obtains storage for the object by calling an allocation function (3.7.3.1). If the new-expression terminates by throwing an exception, it may release storage by calling a deallocation function (3.7.3.2). If the allocated type is a non-array type, the allocation function's name is operator new and the deallocation function's name is operator delete. If the allocated type is an array type, the allocation function's name is operator new[] and the deallocation function's name is operator delete[]. [Note: an implementation shall provide default definitions for the global allocation functions (3.7.3, 18.5.1.1, 18.5.1.2). A C++ program can provide alternative definitions of these functions (17.4.3.5) and/or class-specific versions (12.5). —end note]

- If the *new-expression* begins with a unary :: operator, the allocation function's name is looked up in the global scope. Otherwise, if the allocated type is a class type T or array thereof, the allocation function's name is looked up in the scope of T If this lookup fails to find the name, or if the allocated type is not a class type, the allocation function's name is looked up in the global scope.
- A new-expression passes the amount of space requested to the allocation function as the first argument of type std:: size_t. That argument shall be no less than the size of the object being created; it may be greater than the size of the object being created only if the object is an array. For arrays of char and unsigned char, the difference between the result of the new-expression and the address returned by the allocation function shall be an integral multiple of the strictest fundamental alignment requirement (3.11) of any object type whose size is no greater than the size of the array being created. [Note: Because allocation functions are assumed to return pointers to storage that is appropriately aligned for objects of any type with fundamental alignment, this constraint on array allocation overhead permits the common idiom of allocating character arrays into which objects of other types will later be placed. —end note]
- The *new-placement* syntax is used to supply additional arguments to an allocation function. If used, overload resolution is performed on a function call created by assembling an argument list consisting of the amount of space requested (the first argument) and the expressions in the *new-placement* part of the *new-expression* (the second and succeeding arguments). The first of these arguments has type std::size_t and the remaining arguments have the corresponding types of the expressions in the *new-placement*.
- 13 [Example:
 - new T results in a call of operator new(sizeof(T)),
 - new(2,f) T results in a call of operator new(sizeof(T),2,f),
 - new T[5] results in a call of operator new[](sizeof(T)*5+x), and
 - new(2,f) T[5] results in a call of operator new[] (size of (T)*5+y,2,f).

Here, x and y are non-negative unspecified values representing array allocation overhead; the result of the *new-expression* will be offset by this amount from the value returned by operator new[]. This overhead may be applied in all array *new-expressions*, including those referencing the library function operator new[](std::size_t, void*) and other placement allocation functions. The amount of overhead may vary from one invocation of new to another. —*end example*]

- [Note: unless an allocation function is declared with an empty exception-specification (15.4), throw(), it indicates failure to allocate storage by throwing a bad_alloc exception (clause 15, 18.5.2.1); it returns a non-null pointer otherwise. If the allocation function is declared with an empty exception-specification, throw(), it returns null to indicate failure to allocate storage and a non-null pointer otherwise. —end note] If the allocation function returns null, initialization shall not be done, the deallocation function shall not be called, and the value of the new-expression shall be null.
- 15 [Note: when the allocation function returns a value other than null, it must be a pointer to a block of storage in which

space for the object has been reserved. The block of storage is assumed to be appropriately aligned and of the requested size. The address of the created object will not necessarily be the same as that of the block if the object is an array. — *end note*]

- 16 A *new-expression* that creates an object of type T initializes that object as follows:
 - If the *new-initializer* is omitted:
 - If T is a (possibly cv-qualified) non-trivial class type (or array thereof), the object is default-initialized (8.5). If T is a const-qualified type, the underlying class type shall have a user-provided default constructor.
 - Otherwise, the object created has indeterminate value. If T is a const-qualified type, or a (possibly cv-qualified) trivial class type (or array thereof) containing (directly or indirectly) a member of const-qualified type, the program is ill-formed;
 - If the *new-initializer* is of the form (), the item is value-initialized (8.5);
 - If the *new-initializer* is of the form (*expression-list*) and T is a class type, the appropriate constructor is called, using *expression-list* as the arguments (8.5);
 - If the *new-initializer* is of the form (*expression-list*) and T is an arithmetic, enumeration, pointer, or pointer-to-member type and *expression-list* comprises exactly one expression, then the object is initialized to the (possibly converted) value of the expression (8.5);
 - Otherwise the *new-expression* is ill-formed.
- 17 If the *new-expression* creates an object or an array of objects of class type, access and ambiguity control are done for the allocation function, the deallocation function (12.5), and the constructor (12.1). If the new expression creates an array of objects of class type, access and ambiguity control are done for the destructor (12.4).
- If any part of the object initialization described above ⁷¹⁾ terminates by throwing an exception and a suitable deallocation function can be found, the deallocation function is called to free the memory in which the object was being constructed, after which the exception continues to propagate in the context of the *new-expression*. If no unambiguous matching deallocation function can be found, propagating the exception does not cause the object's memory to be freed. [*Note:* This is appropriate when the called allocation function does not allocate memory; otherwise, it is likely to result in a memory leak. *end note*]
- 19 If the *new-expression* begins with a unary: operator, the deallocation function's name is looked up in the global scope. Otherwise, if the allocated type is a class type T or an array thereof, the deallocation function's name is looked up in the scope of T. If this lookup fails to find the name, or if the allocated type is not a class type or array thereof, the deallocation function's name is looked up in the global scope.
- A declaration of a placement deallocation function matches the declaration of a placement allocation function if it has the same number of parameters and, after parameter transformations (8.3.5), all parameter types except the first are identical. Any non-placement deallocation function matches a non-placement allocation function. If the lookup finds a single matching deallocation function, that function will be called; otherwise, no deallocation function will be called. If the lookup finds the two-parameter form of a usual deallocation function (3.7.3.2) and that function, considered as a placement deallocation function, would have been selected as a match for the allocation function, the program is ill-formed. [Example:

⁷¹⁾This may include evaluating a *new-initializer* and/or calling a constructor.

105 Expressions 5.3 Unary expressions

- If a *new-expression* calls a deallocation function, it passes the value returned from the allocation function call as the first argument of type void*. If a placement deallocation function is called, it is passed the same additional arguments as were passed to the placement allocation function, that is, the same arguments as those specified with the *new-placement* syntax. If the implementation is allowed to make a copy of any argument as part of the call to the allocation function, it is allowed to make a copy (of the same original value) as part of the call to the deallocation function or to reuse the copy made as part of the call to the allocation function. If the copy is elided in one place, it need not be elided in the other.
- Whether the allocation function is called before evaluating the constructor arguments or after evaluating the constructor arguments but before entering the constructor is unspecified. It is also unspecified whether the arguments to a constructor are evaluated if the allocation function returns the null pointer or exits using an exception.

5.3.5 Delete [expr.delete]

The *delete-expression* operator destroys a most derived object (1.8) or array created by a *new-expression*.

```
delete-expression:
    ::opt delete cast-expression
    ::opt delete [ ] cast-expression
```

The first alternative is for non-array objects, and the second is for arrays. Whenever the delete keyword is immediately followed by empty square brackets, it shall be interpreted as the second alternative. The operand shall have a pointer type, or a class type having a single non-explicit conversion function (12.3.2) to a pointer type. The result has type void.

If the operand has a class type, the operand is converted to a pointer type by calling the above-mentioned conversion function, and the converted operand is used in place of the original operand for the remainder of this section. In either alternative, the value of the operand of delete may be a null pointer value. If it is not a null pointer value, in the first alternative (*delete object*), the value of the operand of delete shall be a pointer to a non-array object or a pointer to a subobject (1.8) representing a base class of such an object (clause 10). If not, the behavior is undefined. In the second alternative (*delete array*), the value of the operand of delete shall be the pointer value which resulted from a previous array *new-expression*. The object allocated by new, not the syntax of the *new-expression*. — end note] [Note: a pointer

⁷²⁾A lambda expression with a *lambda-introducer* that consists of empty square brackets can follow the delete keyword if the lambda expression is enclosed in parentheses.

⁷³⁾ For non-zero-length arrays, this is the same as a pointer to the first element of the array created by that *new-expression*. Zero-length arrays do not have a first element.

to a const type can be the operand of a *delete-expression*; it is not necessary to cast away the constness (5.2.11) of the pointer expression before it is used as the operand of the *delete-expression*. — end note

- In the first alternative (delete object), if the static type of the operand is different from its dynamic type, the static type shall be a base class of the operand's dynamic type and the static type shall have a virtual destructor or the behavior is undefined. In the second alternative (delete array) if the dynamic type of the object to be deleted differs from its static type, the behavior is undefined.⁷⁴⁾
- The *cast-expression* in a *delete-expression* shall be evaluated exactly once.
- If the object being deleted has incomplete class type at the point of deletion and the complete class has a non-trivial destructor or a deallocation function, the behavior is undefined.
- 6 If the value of the operand of the delete-expression is not a null pointer value, the delete-expression will invoke the destructor (if any) for the object or the elements of the array being deleted. In the case of an array, the elements will be destroyed in order of decreasing address (that is, in reverse order of the completion of their constructor; see 12.6.2).
- 7 If the value of the operand of the delete-expression is not a null pointer value, the delete-expression will call a deallocation function (3.7.3.2). Otherwise, it is unspecified whether the deallocation function will be called. [Note: The deallocation function is called regardless of whether the destructor for the object or some element of the array throws an exception. — end note]
- [Note: An implementation provides default definitions of the global deallocation functions operator delete() for non-arrays (18.5.1.1) and operator delete [] () for arrays (18.5.1.2). A C++ program can provide alternative definitions of these functions (17.4.3.5), and/or class-specific versions (12.5). — end note] When the keyword delete in a delete-expression is preceded by the unary:: operator, the global deallocation function is used to deallocate the storage.
- 9 Access and ambiguity control are done for both the deallocation function and the destructor (12.4, 12.5).

5.3.6 alignof [expr.alignof]

- 1 An alignof expression yields the alignment requirement of its operand type. The operand shall be a *type-id* representing a complete object type.
- The result is an integral constant of type std::size_t.
- When alignof is applied to a reference type, the result shall be the alignment of the referenced type. When alignof is applied to an array type, the result shall be the alignment of the element type.
- 4 A type shall not be defined in an alignof expression.

5.4 Explicit type conversion (cast notation)

[expr.cast]

- The result of the expression (T) cast-expression is of type T. The result is an Ivalue if T is an Ivalue reference type, otherwise the result is an rvalue. [Note: if T is a non-class type that is cv-qualified, the cv-qualifiers are ignored when determining the type of the resulting rvalue; see 3.10. — end note]
- 2 An explicit type conversion can be expressed using functional notation (5.2.3), a type conversion operator (dynamic_cast, static_cast, reinterpret_cast, const_cast), or the *cast* notation.

cast-expression: unary-expression (type-id) cast-expression

⁷⁴⁾This implies that an object cannot be deleted using a pointer of type void* because there are no objects of type void.

- 3 Types shall not be defined in casts.
- 4 Any type conversion not mentioned below and not explicitly defined by the user (12.3) is ill-formed.
- 5 The conversions performed by

```
a const_cast (5.2.11),
a static_cast (5.2.9),
a static_cast followed by a const_cast,
a reinterpret_cast (5.2.10), or
a reinterpret_cast followed by a const_cast,
```

can be performed using the cast notation of explicit type conversion. The same semantic restrictions and behaviors apply, with the exception that in performing a static_cast in the following situations the conversion is valid even if the base class is inaccessible:

- a pointer to an object of derived class type or an Ivalue or rvalue of derived class type may be explicitly converted to a pointer or reference to an unambiguous base class type, respectively;
- a pointer to member of derived class type may be explicitly converted to a pointer to member of an unambiguous non-virtual base class type;
- a pointer to an object of an unambiguous non-virtual base class type, an Ivalue or rvalue of an unambiguous non-virtual base class type, or a pointer to member of an unambiguous non-virtual base class type may be explicitly converted to a pointer, a reference, or a pointer to member of a derived class type, respectively.

If a conversion can be interpreted in more than one of the ways listed above, the interpretation that appears first in the list is used, even if a cast resulting from that interpretation is ill-formed. If a conversion can be interpreted in more than one way as a static_cast followed by a const_cast, the conversion is ill-formed. [Example:

```
struct A { };
struct I1 : A { };
struct I2 : A { };
struct D : I1, I2 { };
A *foo( D *p ) {
  return (A*)( p ); // ill-formed static_cast interpretation
}
```

— end example]

The operand of a cast using the cast notation can be an rvalue of type "pointer to incomplete class type". The destination type of a cast using the cast notation can be "pointer to incomplete class type". If both the operand and destination types are class types and one or both are incomplete, it is unspecified whether the static_cast or the reinterpret_cast interpretation is used, even if there is an inheritance relationship between the two classes. [Note: For example, if the classes were defined later in the translation unit, a multi-pass compiler would be permitted to interpret a cast between pointers to the classes as if the class types were complete at the point of the cast. —end note]

5.5 Pointer-to-member operators

[expr.mptr.oper]

1 The pointer-to-member operators ->* and .* group left-to-right.

```
pm-expression:
    cast-expression
    pm-expression .* cast-expression
    pm-expression ->* cast-expression
```

- 2 The binary operator .* binds its second operand, which shall be of type "pointer to member of T" (where T is a completely-defined class type) to its first operand, which shall be of class T or of a class of which T is an unambiguous and accessible base class. The result is an object or a function of the type specified by the second operand.
- The binary operator ->* binds its second operand, which shall be of type "pointer to member of T" (where T is a completely-defined class type) to its first operand, which shall be of type "pointer to T" or "pointer to a class of which T is an unambiguous and accessible base class." The result is an object or a function of the type specified by the second operand.
- 4 If the dynamic type of the object does not contain the member to which the pointer refers, the behavior is undefined.
- The restrictions on *cv*-qualification, and the manner in which the *cv*-qualifiers of the operands are combined to produce the *cv*-qualifiers of the result, are the same as the rules for E1.E2 given in 5.2.5. [*Note*: it is not possible to use a pointer to member that refers to a mutable member to modify a const class object. For example,

6 If the result of .* or ->* is a function, then that result can be used only as the operand for the function call operator (). [Example:

```
(ptr_to_obj->*ptr_to_mfct)(10);
```

calls the member function denoted by ptr_to_mfct for the object pointed to by ptr_to_obj. — end example] The result of a .* expression is an Ivalue only if its first operand is an Ivalue and its second operand is a pointer to data member. The result of an ->* expression is an Ivalue only if its second operand is a pointer to data member. If the second operand is the null pointer to member value (4.11), the behavior is undefined.

5.6 Multiplicative operators

[expr.mul]

The multiplicative operators *, /, and % group left-to-right.

```
multiplicative-expression:

pm-expression

multiplicative-expression * pm-expression

multiplicative-expression / pm-expression

multiplicative-expression % pm-expression
```

- 2 The operands of * and / shall have arithmetic or enumeration type; the operands of % shall have integral or enumeration type. The usual arithmetic conversions are performed on the operands and determine the type of the result.
- 3 The binary * operator indicates multiplication.
- 4 The binary / operator yields the quotient, and the binary % operator yields the remainder from the division of the first expression by the second. If the second operand of / or % is zero the behavior is undefined; otherwise (a/b)*b + a%b is equal to a. If both operands are nonnegative then the remainder is nonnegative; if not, the sign of the remainder is implementation-defined⁷⁵.

5.7 Additive operators [expr.add]

1 The additive operators + and - group left-to-right. The usual arithmetic conversions are performed for operands of arithmetic or enumeration type.

```
additive-expression:
    multiplicative-expression
    additive-expression + multiplicative-expression
    additive-expression - multiplicative-expression
```

For addition, either both operands shall have arithmetic or enumeration type, or one operand shall be a pointer to a completely defined object type and the other shall have integral or enumeration type.

- 2 For subtraction, one of the following shall hold:
 - both operands have arithmetic or enumeration type; or
 - both operands are pointers to cv-qualified or cv-unqualified versions of the same completely defined object type;
 or
 - the left operand is a pointer to a completely defined object type and the right operand has integral or enumeration type.
- The result of the binary + operator is the sum of the operands. The result of the binary operator is the difference resulting from the subtraction of the second operand from the first.
- 4 For the purposes of these operators, a pointer to a nonarray object behaves the same as a pointer to the first element of an array of length one with the type of the object as its element type.
- When an expression that has integral type is added to or subtracted from a pointer, the result has the type of the pointer operand. If the pointer operand points to an element of an array object, and the array is large enough, the result points to an element offset from the original element such that the difference of the subscripts of the resulting and original array elements equals the integral expression. In other words, if the expression P points to the i-th element of an array object, the expressions (P)+N (equivalently, N+(P)) and (P)-N (where N has the value n) point to, respectively, the i+n-th and

⁷⁵⁾According to work underway toward the revision of ISO C, the preferred algorithm for integer division follows the rules defined in the ISO Fortran standard, ISO/IEC 1539:1991, in which the quotient is always rounded toward zero.

5.8 Shift operators Expressions 110

i-n-th elements of the array object, provided they exist. Moreover, if the expression P points to the last element of an array object, the expression (P)+1 points one past the last element of the array object, and if the expression Q points one past the last element of an array object, the expression (Q)-1 points to the last element of the array object. If both the pointer operand and the result point to elements of the same array object, or one past the last element of the array object, the evaluation shall not produce an overflow; otherwise, the behavior is undefined.

- When two pointers to elements of the same array object are subtracted, the result is the difference of the subscripts of the two array elements. The type of the result is an implementation-defined signed integral type; this type shall be the same type that is defined as $std::ptrdiff_t$ in the <cstddef> header (18.1). As with any other arithmetic overflow, if the result does not fit in the space provided, the behavior is undefined. In other words, if the expressions P and Q point to, respectively, the i-th and j-th elements of an array object, the expression (P)-(Q) has the value i-j provided the value fits in an object of type $std::ptrdiff_t$. Moreover, if the expression P points either to an element of an array object or one past the last element of an array object, and the expression Q points to the last element of the same array object, the expression (Q)+1)-(P) has the same value as ((Q)-(P))+1 and as -((P)-((Q)+1)), and has the value zero if the expression P points one past the last element of the array object, even though the expression (Q)+1 does not point to an element of the array object. Unless both pointers point to elements of the same array object, or one past the last element of the array object, the behavior is undefined.
- If the value 0 is added to or subtracted from a pointer value, the result compares equal to the original pointer value. If two pointers point to the same object or both point one past the end of the same array or both are null, and the two pointers are subtracted, the result compares equal to the value 0 converted to the type std::ptrdiff_t.

5.8 Shift operators [expr.shift]

The shift operators << and >> group left-to-right.

```
shift-expression:
    additive-expression
    shift-expression << additive-expression
    shift-expression >> additive-expression
```

The operands shall be of integral or enumeration type and integral promotions are performed. The type of the result is that of the promoted left operand. The behavior is undefined if the right operand is negative, or greater than or equal to the length in bits of the promoted left operand.

- The value of E1 << E2 is E1 (interpreted as a bit pattern) left-shifted E2 bit positions; vacated bits are zero-filled. If E1 has an unsigned type, the value of the result is E1 multiplied by the quantity 2 raised to the power E2, reduced modulo ULLONG_MAX+1 if E1 has type unsigned long long int, ULONG_MAX+1 if E1 has type unsigned long int, UINT_-MAX+1 otherwise. [Note: the constants ULLONG_MAX, ULONG_MAX, and UINT_MAX are defined in the header <cli>climits>. end note]
- The value of E1 >> E2 is E1 right-shifted E2 bit positions. If E1 has an unsigned type or if E1 has a signed type and a nonnegative value, the value of the result is the integral part of the quotient of E1 divided by the quantity 2 raised to the

⁷⁶⁾Another way to approach pointer arithmetic is first to convert the pointer(s) to character pointer(s): In this scheme the integral value of the expression added to or subtracted from the converted pointer is first multiplied by the size of the object originally pointed to, and the resulting pointer is converted back to the original type. For pointer subtraction, the result of the difference between the character pointers is similarly divided by the size of the object originally pointed to.

When viewed in this way, an implementation need only provide one extra byte (which might overlap another object in the program) just after the end of the object in order to satisfy the "one past the last element" requirements.

power E2. If E1 has a signed type and a negative value, the resulting value is implementation-defined.

5.9 Relational operators

[expr.rel]

The relational operators group left-to-right. [Example: a < b < c means (a < b) < c and not (a < b) && (b < c). — end example]

```
relational-expression:
    shift-expression
    relational-expression < shift-expression
    relational-expression > shift-expression
    relational-expression <= shift-expression
    relational-expression >= shift-expression
```

The operands shall have arithmetic, enumeration, or pointer type, or type std::nullptr_t. The operators < (less than), > (greater than), <= (less than or equal to), and >= (greater than or equal to) all yield false or true. The type of the result is bool.

The usual arithmetic conversions are performed on operands of arithmetic or enumeration type. Pointer conversions (4.10) and qualification conversions (4.4) are performed on pointer operands (or on a pointer operand and a null pointer constant) to bring them to their *composite pointer type*. If one operand is a null pointer constant, the composite pointer type is the type of the other operand. Otherwise, if one of the operands has type "pointer to cv1 void," then the other has type "pointer to cv2 T" and the composite pointer type is "pointer to cv12 void," where cv12 is the union of cv1 and cv2. Otherwise, the composite pointer type is a pointer type similar (4.4) to the type of one of the operands, with a cv-qualification signature (4.4) that is the union of the cv-qualification signatures of the operand types. [Note: this implies that any pointer can be compared to a null pointer constant and that any object pointer can be compared to a pointer to (possibly cv-qualified) void. —end note] [Example:

—end example] Pointers to objects or functions of the same type (after pointer conversions) can be compared, with a result defined as follows:

- If two pointers p and q of the same type point to the same object or function, or both point one past the end of the same array, or are both null, then p<=q and p>=q both yield true and p<q and p>q both yield false.
- If two pointers p and q of the same type point to different objects that are not members of the same object or elements of the same array or to different functions, or if only one of them is null, the results of p<q, p>q, p<=q, and p>=q are unspecified.
- If two pointers point to non-static data members of the same object, or to subobjects or array elements of such members, recursively, the pointer to the later declared member compares greater provided the two members have the same access control (clause 11) and provided their class is not a union.

- If two pointers point to non-static data members of the same object with different access control (clause 11) the result is unspecified.
- If two pointers point to data members of the same union object, they compare equal (after conversion to void*, if necessary). If two pointers point to elements of the same array or one beyond the end of the array, the pointer to the object with the higher subscript compares higher.
- Other pointer comparisons are unspecified.
- 3 If two operands of type std::nullptr_t are compared, the result is true if the operator is <= or >=, and false otherwise.

5.10 Equality operators

[expr.eq]

```
equality-expression:
    relational-expression
    equality-expression == relational-expression
    equality-expression != relational-expression
```

- The == (equal to) and the != (not equal to) operators have the same semantic restrictions, conversions, and result type as the relational operators except for their lower precedence and truth-value result. [Note: a<b == c<d is true whenever a<b and c<d have the same truth-value. —end note] Pointers to objects or functions of the same type (after pointer conversions) can be compared for equality. Two pointers of the same type compare equal if and only if they are both null, both point to the same function, or both represent the same address (3.9.2).
- In addition, pointers to members can be compared, or a pointer to member and a null pointer constant. Pointer to member conversions (4.11) and qualification conversions (4.4) are performed to bring them to a common type. If one operand is a null pointer constant, the common type is the type of the other operand. Otherwise, the common type is a pointer to member type similar (4.4) to the type of one of the operands, with a cv-qualification signature (4.4) that is the union of the cv-qualification signatures of the operand types. [Note: this implies that any pointer to member can be compared to a null pointer constant. —end note] If both operands are null, they compare equal. Otherwise if only one is null, they compare unequal. Otherwise if either is a pointer to a virtual member function, the result is unspecified. Otherwise they compare equal if and only if they would refer to the same member of the same most derived object (1.8) or the same subobject if they were dereferenced with a hypothetical object of the associated class type. [Example:

3 If two operands of type std::nullptr_t are compared, the result is true if the operator is ==, and false otherwise.

5.11 Bitwise AND operator

[expr.bit.and]

and-expression:

equality-expression

and-expression & equality-expression

The usual arithmetic conversions are performed; the result is the bitwise AND function of the operands. The operator applies only to integral or enumeration operands.

5.12 Bitwise exclusive OR operator

[expr.xor]

 $exclusive \hbox{-} or \hbox{-} expression:$

and-expression

exclusive-or-expression ^ and-expression

The usual arithmetic conversions are performed; the result is the bitwise exclusive OR function of the operands. The operator applies only to integral or enumeration operands.

5.13 Bitwise inclusive OR operator

[expr.or]

inclusive-or-expression:

exclusive-or-expression

inclusive-or-expression | exclusive-or-expression

The usual arithmetic conversions are performed; the result is the bitwise inclusive OR function of its operands. The operator applies only to integral or enumeration operands.

5.14 Logical AND operator

[expr.log.and]

logical-and-expression:

inclusive-or-expression

logical-and-expression && inclusive-or-expression

- The && operator groups left-to-right. The operands are both contextually converted to type bool (clause 4). The result is true if both operands are true and false otherwise. Unlike &, && guarantees left-to-right evaluation: the second operand is not evaluated if the first operand is false.
- The result is a bool. If the second expression is evaluated, every value computation and side effect associated with the first expression is sequenced before every value computation and side effect associated with the second expression.

5.15 Logical OR operator

[expr.log.or]

logical-or-expression:

logical-and-expression

logical-or-expression || logical-and-expression

- The || operator groups left-to-right. The operands are both contextually converted to bool (clause 4). It returns true if either of its operands is true, and false otherwise. Unlike |, || guarantees left-to-right evaluation; moreover, the second operand is not evaluated if the first operand evaluates to true.
- 2 The result is a bool. All side effects of the first expression except for destruction of temporaries (12.2) happen before

the second expression is evaluated.

5.16 Conditional operator

[expr.cond]

conditional-expression:
 logical-or-expression
 logical-or-expression ? expression : assignment-expression

- Conditional expressions group right-to-left. The first expression is contextually converted to bool (clause 4). It is evaluated and if it is true, the result of the conditional expression is the value of the second expression, otherwise that of the third expression. Only one of the second and third expressions is evaluated. Every value computation and side effect associated with the first expression is sequenced before every value computation and side effect associated with the second or third expression.
- 2 If either the second or the third operand has type (possibly cv-qualified) void, then the lvalue-to-rvalue (4.1), array-to-pointer (4.2), and function-to-pointer (4.3) standard conversions are performed on the second and third operands, and one of the following shall hold:
 - The second or the third operand (but not both) is a *throw-expression* (15.1); the result is of the type of the other and is an rvalue.
 - Both the second and the third operands have type void; the result is of type void and is an rvalue. [*Note:* this includes the case where both operands are *throw-expressions. end note*]
- Otherwise, if the second and third operand have different types, and either has (possibly cv-qualified) class type, an attempt is made to convert each of those operands to the type of the other. The process for determining whether an operand expression E1 of type T1 can be converted to match an operand expression E2 of type T2 is defined as follows:
 - If E2 is an Ivalue: E1 can be converted to match E2 if E1 can be implicitly converted (clause 4) to the type "Ivalue reference to T2", subject to the constraint that in the conversion the reference must bind directly (8.5.3) to E1.
 - If E2 is an rvalue, or if the conversion above cannot be done:
 - if E1 and E2 have class type, and the underlying class types are the same or one is a base class of the other: E1 can be converted to match E2 if the class of T2 is the same type as, or a base class of, the class of T1, and the cv-qualification of T2 is the same cv-qualification as, or a greater cv-qualification than, the cv-qualification of T1. If the conversion is applied, E1 is changed to an rvalue of type T2 by copy-initializing a temporary of type T2 from E1 and using that temporary as the converted operand.
 - Otherwise (i.e., if E1 or E2 has a nonclass type, or if they both have class types but the underlying classes are not either the same or one a base class of the other): E1 can be converted to match E2 if E1 can be implicitly converted to the type that expression E2 would have if E2 were converted to an rvalue (or the type it has, if E2 is an rvalue).

Using this process, it is determined whether the second operand can be converted to match the third operand, and whether the third operand can be converted to match the second operand. If both can be converted, or one can be converted but the conversion is ambiguous, the program is ill-formed. If neither can be converted, the operands are left unchanged and further checking is performed as described below. If exactly one conversion is possible, that conversion is applied to the chosen operand and the converted operand is used in place of the original operand for the remainder of this section.

- If the second and third operands are Ivalues and have the same type, the result is of that type and is an Ivalue and it is a bit-field if the second or the third operand is a bit-field, or if both are bit-fields.
- Otherwise, the result is an rvalue. If the second and third operands do not have the same type, and either has (possibly cv-qualified) class type, overload resolution is used to determine the conversions (if any) to be applied to the operands (13.3.1.2, 13.6). If the overload resolution fails, the program is ill-formed. Otherwise, the conversions thus determined are applied, and the converted operands are used in place of the original operands for the remainder of this section
- 6 Lvalue-to-rvalue (4.1), array-to-pointer (4.2), and function-to-pointer (4.3) standard conversions are performed on the second and third operands. After those conversions, one of the following shall hold:
 - The second and third operands have the same type; the result is of that type. If the operands have class type, the result is an rvalue temporary of the result type, which is copy-initialized from either the second operand or the third operand depending on the value of the first operand.
 - The second and third operands have arithmetic or enumeration type; the usual arithmetic conversions are performed to bring them to a common type, and the result is of that type.
 - The second and third operands have pointer type, or one has pointer type and the other is a null pointer constant; pointer conversions (4.10) and qualification conversions (4.4) are performed to bring them to their composite pointer type (5.9). The result is of the composite pointer type.
 - The second and third operands have pointer to member type, or one has pointer to member type and the other is a null pointer constant; pointer to member conversions (4.11) and qualification conversions (4.4) are performed to bring them to a common type, whose cv-qualification shall match the cv-qualification of either the second or the third operand. The result is of the common type.

5.17 Assignment and compound assignment operators

[expr.ass]

The assignment operator (=) and the compound assignment operators all group right-to-left. All require a modifiable lvalue as their left operand and return an lvalue referring to the left operand. The result in all cases is a bit-field if the left operand is a bit-field. In all cases, the assignment is sequenced after the value computation of the right and left operands, and before the value computation of the assignment expression. With respect to an indeterminately-sequenced function call, the operation of a compound assignment is a single evaluation. [*Note:* Therefore, a function call shall not intervene between the lvalue-to-rvalue conversion and the side effect associated with any single compound assignment operator.

— end note]

```
assignment-expression:
    conditional-expression
    logical-or-expression assignment-operator assignment-expression
    throw-expression

assignment-operator: one of

= *= /= %= += -= >>= <<= &= ^= |=
```

- 2 In simple assignment (=), the value of the expression replaces that of the object referred to by the left operand.
- 3 If the left operand is not of class type, the expression is implicitly converted (clause 4) to the cv-unqualified type of the left operand.

5.18 Comma operator Expressions 116

4 If the left operand is of class type, the class shall be complete. Assignment to objects of a class is defined by the copy assignment operator (12.8, 13.5.3).

- 5 [Note: For class objects, assignment is not in general the same as initialization (8.5, 12.1, 12.6, 12.8). end note]
- When the left operand of an assignment operator denotes a reference to T, the operation assigns to the object of type T denoted by the reference.
- 7 The behavior of an expression of the form E1 *op* = E2 is equivalent to E1 = E1 *op* E2 except that E1 is evaluated only once. In += and -=, E1 shall either have arithmetic type or be a pointer to a possibly cv-qualified completely defined object type. In all other cases, E1 shall have arithmetic type.
- 8 If the value being stored in an object is accessed from another object that overlaps in any way the storage of the first object, then the overlap shall be exact and the two objects shall have the same type, otherwise the behavior is undefined.

5.18 Comma operator

The comma operator groups left-to-right.

```
expression:

assignment-expression
expression, assignment-expression
```

A pair of expressions separated by a comma is evaluated left-to-right and the value of the left expression is discarded. The Ivalue-to-rvalue (4.1), array-to-pointer (4.2), and function-to-pointer (4.3) standard conversions are not applied to the left expression. Every value computation and side effect associated with the left expression is sequenced before every value computation and side effect associated with the right expression. The type and value of the result are the type and value of the right operand; the result is an Ivalue if its right operand is an Ivalue, and is a bit-field if its right operand is an Ivalue and a bit-field.

2 In contexts where comma is given a special meaning, [Example: in lists of arguments to functions (5.2.2) and lists of initializers (8.5) — end example] the comma operator as described in clause 5 can appear only in parentheses. [Example:

```
f(a, (t=3, t+2), c);
```

has three arguments, the second of which has the value 5. — end example]

5.19 Constant expressions

[expr.const]

[expr.comma]

1 Certain contexts require expressions that satisfy additional requirements as detailed in this sub-clause. Such expressions are called *constant expressions*. [*Note:* Those expressions can be evaluated during translation. — *end note*]

```
constant-expression:
conditional-expression
```

- 2 A *conditional-expression* is a constant expression unless it involves one of the following as a potentially evaluated subexpression (3.2), but subexpressions of logical AND (5.14), logical OR (5.15), and conditional (5.16) operations that are not evaluated are not considered [*Note:* an overloaded operator invokes a function *end note*]:
 - this (5.1) unless it appears as the *postfix-expression* in a class member access expression, including the result of the implicit transformation in the body of a non-static member function (9.3.1);
 - an invocation of a function other than a constexpr function or a constexpr constructor [*Note:* overload resolution (13.3) is applied as usual *end note*];

- a lambda-expression (5.1.1);
- an Ivalue-to-rvalue conversion (4.1) unless it is applied to
 - an Ivalue of integral type that refers to a non-volatile const variable or static data member initialized with constant expressions, or
 - an Ivalue of literal type that refers to a non-volatile object defined with constexpr, or that refers to a sub-object of such an object;
- an *id-expression* that refers to a variable or data member of reference type;
- a type conversion from a floating-point type to an integral type (4.9) unless the conversion is directly applied to a floating-point literal;
- a dynamic cast (5.2.7);
- a type conversion from a pointer or pointer-to-member type to a literal type [*Note*: a user-defined conversion invokes a function end note];
- a pseudo-destructor call (5.2.4);
- a class member access (5.2.5) unless its *postfix-expression* is of trivial or literal type or of pointer to trivial or literal type;
- increment or decrement operations (5.2.6, 5.3.2);
- a typeid expression (5.2.8) whose operand is of a polymorphic class type;
- a new-expression (5.3.4);
- a delete-expression (5.3.5);
- a subtraction (5.7) where both operands are pointers;
- a relational (5.9) or equality (5.10) operator where at least one of the operands is a pointer;
- an assignment or a compound assignment (5.17); or
- a throw-expression (15.1).
- A constant expression is an *integral constant expression* if it is of integral or enumeration type. [*Note:* such expressions may be used as array bounds (8.3.4, 5.3.4), as case expressions (6.4.2), as bit-field lengths (9.6), as enumerator initializers (7.2), as static member initializers (9.4.2), and as integral or enumeration non-type template arguments (14.3). *end note*]
- 4 If an expression of literal class type is used in a context where an integral constant expression is required, then that class type shall have a single non-explicit conversion function to an integral or enumeration type and that conversion function shall be constexpr. [Example:

```
struct A {
  constexpr A(int i) : val(i) { }
  constexpr operator int() { return val; }
  constexpr operator long() { return 43; }
private:
  int val;
```

5 An expression is a *potential constant expression* if it is a constant expression when all occurrences of function parameters are replaced by arbitrary constant expressions of the appropriate type.

Chapter 6 Statements

[stmt.stmt]

1 Except as indicated, statements are executed in sequence.

statement:

labeled-statement expression-statement compound-statement selection-statement iteration-statement jump-statement declaration-statement try-block

6.1 Labeled statement [stmt.label]

A statement can be labeled.

labeled-statement:

identifier: statement

case constant-expression: statement

default : statement

An identifier label declares the identifier. The only use of an identifier label is as the target of a goto. The scope of a label is the function in which it appears. Labels shall not be redeclared within a function. A label can be used in a goto statement before its definition. Labels have their own name space and do not interfere with other identifiers.

2 Case labels and default labels shall occur only in switch statements.

6.2 Expression statement

[stmt.expr]

Expression statements have the form

```
expression-statement: expression_{opt};
```

The expression is evaluated and its value is discarded. The Ivalue-to-rvalue (4.1), array-to-pointer (4.2), and function-to-pointer (4.3) standard conversions are not applied to the expression. All side effects from an expression statement are completed before the next statement is executed. An expression statement with the expression missing is called a null statement. [*Note:* Most statements are expression statements — usually assignments or function calls. A null statement is useful to carry a label just before the } of a compound statement and to supply a null body to an iteration statement such as a while statement (6.5.1). — end note]

6.3 Compound statement or block

[stmt.block]

So that several statements can be used where one is expected, the compound statement (also, and equivalently, called

6.4 Selection statements Statements 120

```
"block") is provided.

compound-statement:
{ statement-seqopt }

statement-seq:
 statement
 statement-seq statement
```

A compound statement defines a local scope (3.3). [Note: a declaration is a statement (6.7). —end note]

6.4 Selection statements [stmt.select]

Selection statements choose one of several flows of control.

```
selection-statement:
    if (condition) statement
    if (condition) statement else statement
    switch (condition) statement

condition:
    expression
    type-specifier-seq declarator = assignment-expression
```

In clause 6, the term *substatement* refers to the contained *statement* or *statements* that appear in the syntax notation. The substatement in a *selection-statement* (each substatement, in the else form of the if statement) implicitly defines a local scope (3.3). If the substatement in a selection-statement is a single statement and not a *compound-statement*, it is as if it was rewritten to be a compound-statement containing the original substatement. [*Example*:

```
if (x)
   int i;

can be equivalently rewritten as
  if (x) {
    int i;
  }
```

Thus after the if statement, i is no longer in scope. — end example]

- The rules for *conditions* apply both to *selection-statements* and to the for and while statements (6.5). The *declarator* shall not specify a function or an array. The *type-specifier-seq* shall not contain typedef and shall not declare a new class or enumeration. If the auto *type-specifier* appears in the *type-specifier-seq*, the *type-specifier-seq* shall contain no other type-specifiers except *cv-qualifiers*, and the type of the identifier being declared is deduced from the *assignment-expression* as described in 7.1.6.4.
- A name introduced by a declaration in a *condition* (either introduced by the *type-specifier-seq* or the *declarator* of the condition) is in scope from its point of declaration until the end of the substatements controlled by the condition. If the name is re-declared in the outermost block of a substatement controlled by the condition, the declaration that re-declares the name is ill-formed. [*Example:*

121 Statements 6.4 Selection statements

— end example]

4 The value of a *condition* that is an initialized declaration in a statement other than a switch statement is the value of the declared variable contextually converted to bool (clause 4). If that conversion is ill-formed, the program is ill-formed. The value of a *condition* that is an initialized declaration in a switch statement is the value of the declared variable if it has integral or enumeration type, or of that variable implicitly converted to integral or enumeration type otherwise. The value of a *condition* that is an expression is the value of the expression, contextually converted to bool for statements other than switch; if that conversion is ill-formed, the program is ill-formed. The value of the condition will be referred to as simply "the condition" where the usage is unambiguous.

5 If a *condition* can be syntactically resolved as either an expression or the declaration of a local name, it is interpreted as a declaration.

6.4.1 The if statement [stmt.if]

If the condition (6.4) yields true the first substatement is executed. If the else part of the selection statement is present and the condition yields false, the second substatement is executed. In the second form of if statement (the one including else), if the first substatement is also an if statement then that inner if statement shall contain an else part.⁷⁷⁾

6.4.2 The switch statement

[stmt.switch]

- 1 The switch statement causes control to be transferred to one of several statements depending on the value of a condition.
- The condition shall be of integral type, enumeration type, or of a class type for which a single non-explicit conversion function to integral or enumeration type exists (12.3). If the condition is of class type, the condition is converted by calling that conversion function, and the result of the conversion is used in place of the original condition for the remainder of this section. Integral promotions are performed. Any statement within the switch statement can be labeled with one or more case labels as follows:

```
case constant-expression:
```

where the *constant-expression* shall be an integral constant expression (5.19). The integral constant expression is implicitly converted to the promoted type of the switch condition. No two of the case constants in the same switch shall have the same value after conversion to the promoted type of the switch condition.

3 There shall be at most one label of the form

default :

within a switch statement.

- 4 Switch statements can be nested; a case or default label is associated with the smallest switch enclosing it.
- When the switch statement is executed, its condition is evaluated and compared with each case constant. If one of the case constants is equal to the value of the condition, control is passed to the statement following the matched case label. If no case constant matches the condition, and if there is a default label, control passes to the statement labeled by the default label. If no case matches and if there is no default then none of the statements in the switch is executed.

⁷⁷⁾In other words, the else is associated with the nearest un-elsed if.

6.5 Iteration statements Statements 122

case and default labels in themselves do not alter the flow of control, which continues unimpeded across such labels. To exit from a switch, see break, 6.6.1. [*Note:* usually, the substatement that is the subject of a switch is compound and case and default labels appear on the top-level statements contained within the (compound) substatement, but this is not required. Declarations can appear in the substatement of a *switch-statement*. — *end note*]

6.5 Iteration statements [stmt.iter]

1 Iteration statements specify looping.

```
iteration-statement:
    while (condition) statement
    do statement while (expression);
    for (for-init-statement condition<sub>opt</sub>; expression<sub>opt</sub>) statement
for-init-statement:
    expression-statement
    simple-declaration
```

[Note: a for-init-statement ends with a semicolon. — end note]

The substatement in an *iteration-statement* implicitly defines a local scope (3.3) which is entered and exited each time through the loop.

If the substatement in an iteration-statement is a single statement and not a *compound-statement*, it is as if it was rewritten to be a compound-statement containing the original statement. [*Example:*

```
while (--x >= 0)
   int i;

can be equivalently rewritten as
  while (--x >= 0) {
   int i;
}
```

- Thus after the while statement, i is no longer in scope. end example]
- 4 [Note: The requirements on conditions in iteration statements are described in 6.4. end note]
- 5 A loop that, outside of the for-init-statement in the case of a for statement,
 - performs no I/O operations, and
 - does not access or modify volatile objects, and
 - performs no synchronization or atomic operations

may be assumed by the implementation to terminate. [*Note:* This is intended to allow compiler transformations, such as removal of empty loops, even when termination cannot be proven. —*end note*]

6.5.1 The while statement

[stmt.while]

In the while statement the substatement is executed repeatedly until the value of the condition (6.4) becomes false. The test takes place before each execution of the substatement.

123 Statements 6.5 Iteration statements

When the condition of a while statement is a declaration, the scope of the variable that is declared extends from its point of declaration (3.3.1) to the end of the while *statement*. A while statement of the form

The object created in a condition is destroyed and created with each iteration of the loop. [Example:

```
struct A {
   int val;
   A(int i) : val(i) { }
   ~A() { }
   operator bool() { return val != 0; }
};
int i = 1;
while (A a = i) {
   //...
   i = 0;
}
```

In the while-loop, the constructor and destructor are each called twice, once for the condition that succeeds and once for the condition that fails. — end example]

6.5.2 The do statement [stmt.do]

- The expression is contextually converted to bool (clause 4); if that conversion is ill-formed, the program is ill-formed.
- In the do statement the substatement is executed repeatedly until the value of the expression becomes false. The test takes place after each execution of the statement.

6.5.3 The for statement [stmt.for]

1 The for statement

for (for-init-statement condition_{opt}; expression_{opt}) statement

is equivalent to

6.6 Jump statements Statements 124

```
{
    for-init-statement
    while (condition) {
        statement
        expression;
    }
}
```

except that names declared in the *for-init-statement* are in the same declarative-region as those declared in the *condition*, and except that a continue in *statement* (not enclosed in another iteration statement) will execute *expression* before re-evaluating *condition*. [*Note:* Thus the first statement specifies initialization for the loop; the condition (6.4) specifies a test, made before each iteration, such that the loop is exited when the condition becomes false; the expression often specifies incrementing that is done after each iteration. — *end note*]

- 2 Either or both of the condition and the expression can be omitted. A missing *condition* makes the implied while clause equivalent to while (true).
- If the *for-init-statement* is a declaration, the scope of the name(s) declared extends to the end of the *for-statement*. [Example:

— end example]

6.6 Jump statements

[stmt.jump]

1 Jump statements unconditionally transfer control.

```
jump-statement:
    break ;
    continue ;
    return expression<sub>opt</sub> ;
    goto identifier ;
```

On exit from a scope (however accomplished), destructors (12.4) are called for all constructed objects with automatic storage duration (3.7.2) (named objects or temporaries) that are declared in that scope, in the reverse order of their declaration. Transfer out of a loop, out of a block, or back past an initialized variable with automatic storage duration involves the destruction of variables with automatic storage duration that are in scope at the point transferred from but not at the point transferred to. (See 6.7 for transfers into blocks). [*Note:* However, the program can be terminated (by calling std::exit() or std::abort() (18.4), for example) without destroying class objects with automatic storage duration. —end note]

6.6.1 The break statement

[stmt.break]

The break statement shall occur only in an *iteration-statement* or a switch statement and causes termination of the smallest enclosing *iteration-statement* or switch statement; control passes to the statement following the terminated

125 Statements 6.7 Declaration statement

statement, if any.

6.6.2 The continue statement

[stmt.cont]

The continue statement shall occur only in an *iteration-statement* and causes control to pass to the loop-continuation portion of the smallest enclosing *iteration-statement*, that is, to the end of the loop. More precisely, in each of the statements

a continue not contained in an enclosed iteration statement is equivalent to goto contin.

6.6.3 The return statement

[stmt.return]

- A function returns to its caller by the return statement.
- A return statement without an expression can be used only in functions that do not return a value, that is, a function with the return type void, a constructor (12.1), or a destructor (12.4). A return statement with an expression of non-void type can be used only in functions returning a value; the value of the expression is returned to the caller of the function. The expression is implicitly converted to the return type of the function in which it appears. A return statement can involve the construction and copy of a temporary object (12.2). [Note: A copy operation associated with a return statement may be elided or considered as an rvalue for the purpose of overload resolution in selecting a constructor (12.8). —end note] Flowing off the end of a function is equivalent to a return with no value; this results in undefined behavior in a value-returning function.
- A return statement with an expression of type "cv void" can be used only in functions with a return type of cv void; the expression is evaluated just before the function returns to its caller.

6.6.4 The goto statement

[stmt.goto]

The goto statement unconditionally transfers control to the statement labeled by the identifier. The identifier shall be a label (6.1) located in the current function.

6.7 Declaration statement [stmt.dcl]

A declaration statement introduces one or more new identifiers into a block; it has the form

declaration-statement:

block-declaration

If an identifier introduced by a declaration was previously declared in an outer block, the outer declaration is hidden for the remainder of the block, after which it resumes its force.

- Variables with automatic storage duration (3.7.2) are initialized each time their *declaration-statement* is executed. Variables with automatic storage duration declared in the block are destroyed on exit from the block (6.6).
- 3 It is possible to transfer into a block, but not in a way that bypasses declarations with initialization. A program that

jumps⁷⁸⁾ from a point where a local variable with automatic storage duration is not in scope to a point where it is in scope is ill-formed unless the variable has trivial type (3.9) and is declared without an *initializer* (8.5). [Example:

. 771

The zero-initialization (8.5) of all local objects with static storage duration (3.7.1) is performed before any other initialization takes place. A local object of trivial or literal type (3.9) with static storage duration initialized with *constant-expressions* is initialized before its block is first entered. An implementation is permitted to perform early initialization of other local objects with static storage duration under the same conditions that an implementation is permitted to statically initialize an object with static storage duration in namespace scope (3.6.2). Otherwise such an object is initialized the first time control passes through its declaration; such an object is considered initialized upon the completion of its initialization. If the initialization exits by throwing an exception, the initialization is not complete, so it will be tried again the next time control enters the declaration. If control re-enters the declaration (recursively) while the object is being initialized, the behavior is undefined. [*Example*:

— end example]

The destructor for a local object with static storage duration will be executed if and only if the variable was constructed. [*Note:* 3.6.3 describes the order in which local objects with static storage duration are destroyed. — *end note*]

6.8 Ambiguity resolution

[stmt.ambig]

There is an ambiguity in the grammar involving *expression-statements* and *declarations*: An *expression-statement* with a function-style explicit type conversion (5.2.3) as its leftmost subexpression can be indistinguishable from a *declaration* where the first *declarator* starts with a (. In those cases the *statement* is a *declaration*. [*Note:* To disambiguate, the whole *statement* might have to be examined to determine if it is an *expression-statement* or a *declaration*. This disambiguates many examples. [*Example:* assuming T is a *simple-type-specifier* (7.1.6),

```
T(a)->m = 7;  // expression-statement
T(a)++;  // expression-statement
T(a,5)<<c;  // expression-statement
```

⁷⁸⁾The transfer from the condition of a switch statement to a case label is considered a jump in this respect.

In the last example above, g, which is a pointer to T, is initialized to double(3). This is of course ill-formed for semantic reasons, but that does not affect the syntactic analysis. — end example

2 The remaining cases are declarations. [Example:

```
class T {
    // ...
 public:
    T();
    T(int);
    T(int, int);
 };
                         // declaration
 T(a);
 T(*b)();
                         // declaration
 T(c)=7;
                         // declaration
                         // declaration
 T(d), e, f=3;
 extern int h;
                         // declaration
 T(g)(h,2);
— end example ] — end note ]
```

The disambiguation is purely syntactic; that is, the meaning of the names occurring in such a statement, beyond whether they are *type-names* or not, is not generally used in or changed by the disambiguation. Class templates are instantiated as necessary to determine if a qualified name is a *type-name*. Disambiguation precedes parsing, and a statement disambiguated as a declaration may be an ill-formed declaration. If, during parsing, a name in a template parameter is bound differently than it would be bound during a trial parse, the program is ill-formed. No diagnostic is required. [*Note:* This can occur only when the name is declared earlier in the declaration. — *end note*] [*Example:*

```
struct T1 {
  T1 operator()(int x) { return T1(x); }
  int operator=(int x) { return x; }
  T1(int) { }
};
struct T2 { T2(int){ } };
int a, (*(*b)(T2))(int), c, d;
void f() {
  // disambiguation requires this to be parsed as a declaration:
  T1(a) = 3,
  T2(4),
                                     // T2 will be declared as
  (*(*b)(T2(c)))(int(d));
                                     // a variable of type T1
                                     // but this will not allow
                                     // the last part of the
                                     // declaration to parse
                                     // properly since it depends
```

// on T2 being a type-name

}

— end example]

Declarations specify how names are to be interpreted. Declarations have the form

```
declaration-sea:
      declaration
      declaration-seq declaration
declaration:
      block-declaration
      function-definition
      template-declaration
       explicit-instantiation
      explicit-specialization
      linkage-specification
      namespace-definition
block-declaration:
      simple-declaration
      asm-definition
      namespace-alias-definition
      using-declaration
      using-directive
      static_assert-declaration
      alias-declaration
alias-declaration:
      using identifier = type-id
simple-declaration:
      decl-specifier-seq_{opt} init-declarator-list_{opt};
static_assert-declaration:
       static_assert ( constant-expression , string-literal ) ;
```

[Note: asm-definitions are described in 7.4, and linkage-specifications are described in 7.5. Function-definitions are described in 8.4 and template-declarations are described in clause 14. Namespace-definitions are described in 7.3.1, using-declarations are described in 7.3.3 and using-directives are described in 7.3.4. —end note] The simple-declaration

```
decl-specifier-seq_{opt} init-declarator-list_{opt};
```

is divided into two parts: *decl-specifiers*, the components of a *decl-specifier-seq*, are described in 7.1 and *declarators*, the components of an *init-declarator-list*, are described in clause 8.

A declaration occurs in a scope (3.3); the scope rules are summarized in 3.4. A declaration that declares a function or defines a class, namespace, template, or function also has one or more scopes nested within it. These nested scopes, in

7.1 Specifiers Declarations 130

turn, can have declarations nested within them. Unless otherwise stated, utterances in clause 7 about components in, of, or contained by a declaration or subcomponent thereof refer only to those components of the declaration that are *not* nested within scopes nested within the declaration.

In a *simple-declaration*, the optional *init-declarator-list* can be omitted only when declaring a class (clause 9) or enumeration (7.2), that is, when the *decl-specifier-seq* contains either a *class-specifier*, an *elaborated-type-specifier* with a *class-key* (9.1), or an *enum-specifier*. In these cases and whenever a *class-specifier* or *enum-specifier* is present in the *decl-specifier-seq*, the identifiers in these specifiers are among the names being declared by the declaration (as *class-names*, *enum-names*, or *enumerators*, depending on the syntax). In such cases, and except for the declaration of an unnamed bit-field (9.6), the *decl-specifier-seq* shall introduce one or more names into the program, or shall redeclare a name introduced by a previous declaration. [*Example*:

```
enum { };  // ill-formed
typedef class { };  // ill-formed

—end example ]
```

4 In a *static_assert-declaration* the *constant-expression* shall be a constant expression (5.19) that can be contextually converted to bool (clause 4). If the value of the expression when so converted is true, the declaration has no effect. Otherwise, the program is ill-formed, and the resulting diagnostic message (1.4) shall include the text of the *string-literal*, except that characters not in the basic source character set (2.2) are not required to appear in the diagnostic message. [*Example*:

```
static_assert(sizeof(long) >= 8, "64-bit code generation required for this library.");
— end example]
```

- 5 Each *init-declarator* in the *init-declarator-list* contains exactly one *declarator-id*, which is the name declared by that *init-declarator* and hence one of the names declared by the declaration. The *type-specifiers* (7.1.6) in the *decl-specifier-seq* and the recursive *declarator* structure of the *init-declarator* describe a type (8.3), which is then associated with the name being declared by the *init-declarator*.
- 6 If the *decl-specifier-seq* contains the typedef specifier, the declaration is called a *typedef declaration* and the name of each *init-declarator* is declared to be a *typedef-name*, synonymous with its associated type (7.1.3). If the *decl-specifier-seq* contains no typedef specifier, the declaration is called a *function declaration* if the type associated with the name is a function type (8.3.5) and an *object declaration* otherwise.
- 7 Syntactic components beyond those found in the general form of declaration are added to a function declaration to make a *function-definition*. An object declaration, however, is also a definition unless it contains the extern specifier and has no initializer (3.1). A definition causes the appropriate amount of storage to be reserved and any appropriate initialization (8.5) to be done.
- 8 Only in function declarations for constructors, destructors, and type conversions can the *decl-specifier-seq* be omitted.⁷⁹⁾

7.1 Specifiers [dcl.spec]

1 The specifiers that can be used in a declaration are

⁷⁹⁾The "implicit int" rule of C is no longer supported.

```
decl-specifier:
    storage-class-specifier
    type-specifier
    function-specifier
    friend
    typedef
    constexpr
    alignment-specifier

decl-specifier-seq:
    decl-specifier
```

2 The longest sequence of *decl-specifiers* that could possibly be a type name is taken as the *decl-specifier-seq* of a *decla-ration*. The sequence shall be self-consistent as described below. [*Example:*

```
typedef char* Pc;
static Pc;  // error: name missing
```

Here, the declaration static Pc is ill-formed because no name was specified for the static variable of type Pc. To get a variable called Pc, a *type-specifier* (other than const or volatile) has to be present to indicate that the *typedef-name* Pc is the name being (re)declared, rather than being part of the *decl-specifier* sequence. For another example,

3 [*Note:* since signed, unsigned, long, and short by default imply int, a *type-name* appearing after one of those specifiers is treated as the name being (re)declared. [*Example:*

7.1.1 Storage class specifiers

[dcl.stc]

The storage class specifiers are

```
storage-class-specifier:
    register
    static
    extern
    mutable
```

At most one *storage-class-specifier* shall appear in a given *decl-specifier-seq*. If a *storage-class-specifier* appears in a *decl-specifier-seq*, there can be no typedef specifier in the same *decl-specifier-seq* and the *init-declarator-list* of the declaration shall not be empty (except for global anonymous unions, which shall be declared static (9.5)). The *storage-class-specifier* applies to the name declared by each *init-declarator* in the list and not to any names declared by other specifiers. A *storage-class-specifier* shall not be specified in an explicit specialization (14.7.3) or an explicit instantiation (14.7.2) directive.

2 The register specifier shall be applied only to names of objects declared in a block (6.3) or to function parameters (8.4). It specifies that the named object has automatic storage duration (3.7.2). An object declared without a *storage-class-specifier* at block scope or declared as a function parameter has automatic storage duration by default.

3 A register specifier is a hint to the implementation that the object so declared will be heavily used. [*Note:* the hint can be ignored and in most implementations it will be ignored if the address of the object is taken. — end note]

- 4 The static specifier can be applied only to names of objects and functions and to anonymous unions (9.5). There can be no static function declarations within a block, nor any static function parameters. A static specifier used in the declaration of an object declares the object to have static storage duration (3.7.1). A static specifier can be used in declarations of class members; 9.4 describes its effect. For the linkage of a name declared with a static specifier, see 3.5.
- The extern specifier can be applied only to the names of objects and functions. The extern specifier cannot be used in the declaration of class members or function parameters. For the linkage of a name declared with an extern specifier, see 3.5. [Note: The extern keyword can also be used in explicit-instantiations and linkage-specifications, but it is not a storage-class-specifier in such contexts. —end note]
- A name declared in a namespace scope without a *storage-class-specifier* has external linkage unless it has internal linkage because of a previous declaration and provided it is not declared const. Objects declared const and not explicitly declared extern have internal linkage.
- The linkages implied by successive declarations for a given entity shall agree. That is, within a given scope, each declaration declaring the same object name or the same overloading of a function name shall imply the same linkage. Each function in a given set of overloaded functions can have a different linkage, however. [Example:

```
// f() has internal linkage
static char* f();
char* f()
                                      //f() still has internal linkage
  { /* ... */ }
                                      // g() has external linkage
char* g();
static char* g()
                                      // error: inconsistent linkage
  { /* ... */ }
void h();
inline void h();
                                      // external linkage
inline void 1();
void 1();
                                      // external linkage
inline void m();
extern void m();
                                      // external linkage
static void n();
inline void n();
                                      // internal linkage
static int a;
                                      // a has internal linkage
                                      // error: two definitions
int a;
static int b;
                                      // b has internal linkage
extern int b;
                                      // b still has internal linkage
int c;
                                      // c has external linkage
static int c;
                                      // error: inconsistent linkage
```

```
extern int d; // d has external linkage static int d; // error: inconsistent linkage

— end example]
```

8 The name of a declared but undefined class can be used in an extern declaration. Such a declaration can only be used in ways that do not require a complete class type. [Example:

— end example]

9 The mutable specifier can be applied only to names of class data members (9.2) and cannot be applied to names declared const or static, and cannot be applied to reference members. [*Example*:

- end example]

The mutable specifier on a class data member nullifies a const specifier applied to the containing class object and permits modification of the mutable class member even though the rest of the object is *const* (7.1.6.1).

7.1.2 Function specifiers

[dcl.fct.spec]

1 Function-specifiers can be used only in function declarations.

```
function-specifier:
inline
virtual
explicit
```

- 2 A function declaration (8.3.5, 9.3, 11.4) with an inline specifier declares an *inline function*. The inline specifier indicates to the implementation that inline substitution of the function body at the point of call is to be preferred to the usual function call mechanism. An implementation is not required to perform this inline substitution at the point of call; however, even if this inline substitution is omitted, the other rules for inline functions defined by 7.1.2 shall still be respected.
- A function defined within a class definition is an inline function. The inline specifier shall not appear on a block scope function declaration.⁸⁰⁾ If the inline specifier is used in a friend declaration, that declaration shall be a definition or the function shall have previously been declared inline.

 $^{^{80)}}$ The inline keyword has no effect on the linkage of a function.

An inline function shall be defined in every translation unit in which it is used and shall have exactly the same definition in every case (3.2). [Note: a call to the inline function may be encountered before its definition appears in the translation unit. —end note] If the definition of a function appears in a translation unit before its first declaration as inline, the program is ill-formed. If a function with external linkage is declared inline in one translation unit, it shall be declared inline in all translation units in which it appears; no diagnostic is required. An inline function with external linkage shall have the same address in all translation units. A static local variable in an extern inline function always refers to the same object. A string literal in the body of an extern inline function is the same object in different translation units. [Note: A string literal appearing in a default argument expression is not in the body of an inline function merely because the expression is used in a function call from that inline function. —end note]

- 5 The virtual specifier shall be used only in the initial declaration of a non-static class member function; see 10.3.
- 6 The explicit specifier shall be used only in the declaration of a constructor or conversion function within its class definition; see 12.3.1 and 12.3.2.

7.1.3 The typedef specifier

[dcl.typedef]

Declarations containing the *decl-specifier* typedef declare identifiers that can be used later for naming fundamental (3.9.1) or compound (3.9.2) types. The typedef specifier shall not be used in a *function-definition* (8.4), and it shall not be combined in a *decl-specifier-seq* with any other kind of specifier except a *type-specifier*.

```
typedef-name: identifier
```

A name declared with the typedef specifier becomes a *typedef-name*. Within the scope of its declaration, a *typedef-name* is syntactically equivalent to a keyword and names the type associated with the identifier in the way described in clause 8. A *typedef-name* is thus a synonym for another type. A *typedef-name* does not introduce a new type the way a class declaration (9.1) or enum declaration does. [*Example*: after

```
typedef int MILES, *KLICKSP;

the constructions
   MILES distance;
   extern KLICKSP metricp;

are all correct declarations; the type of distance is int and that of metricp is "pointer to int." — end example]
```

A typedef-name can also be introduced by an *alias-declaration*. The *identifier* following the using keyword becomes a *typedef-name*. It has the same semantics as if it were introduced by the typedef specifier. In particular, it does not define a new type and it shall not appear in the *type-id*. [Example:

3 In a given non-class scope, a typedef specifier can be used to redefine the name of any type declared in that scope to refer to the type to which it already refers. [Example:

```
typedef struct s { /* ... */ } s;
typedef int I;
typedef int I;
typedef I I;

—end example ]
```

4 In a given class scope, a typedef specifier can be used to redefine any *class-name* declared in that scope that is not also a *typedef-name* to refer to the type to which it already refers. [*Example:*

— end example]

5 In a given scope, a typedef specifier shall not be used to redefine the name of any type declared in that scope to refer to a different type. [*Example*:

```
class complex { /* ... */ };
typedef int complex;  // error: redefinition

— end example ]
```

6 Similarly, in a given scope, a class or enumeration shall not be declared with the same name as a *typedef-name* that is declared in that scope and refers to a type other than the class or enumeration itself. [*Example:*

```
typedef int complex;
class complex { /* ... */ };  // error: redefinition

—end example ]
```

7 [*Note:* A typedef-name that names a class type, or a cv-qualified version thereof, is also a class-name (9.1). If a typedef-name is used to identify the subject of an elaborated-type-specifier (7.1.6.3), a class definition (clause 9), a constructor declaration (12.1), or a destructor declaration (12.4), the program is ill-formed. — end note] [Example:

8 If the typedef declaration defines an unnamed class (or enum), the first *typedef-name* declared by the declaration to be that class type (or enum type) is used to denote the class type (or enum type) for linkage purposes only (3.5). [*Example:*

```
— end example]
```

If a typedef TD names a type that is a reference to a type T, an attempt to create the type "Ivalue reference to cv TD" creates the type "Ivalue reference to T," while an attempt to create the type "rvalue reference to cv TD" creates the type TD. [Example:

7.1.4 The friend specifier

[dcl.friend]

The friend specifier is used to specify access to class members; see 11.4.

7.1.5 The constexpr specifier

[dcl.constexpr]

The constexpr specifier shall be applied only to the definition of an object, function, or function template, or to the declaration of a static data member of a literal type (3.9). [*Note:* function parameters cannot be declared constexpr. — end note] [Example:

- end example]
- A constexpr specifier used in a function declaration declares that function to be a *constexpr function*. Similarly, a constexpr specifier used in a constructor declaration declares that constructor to be a *constexpr constructor*. Constexpr functions and constexpr constructors are implicitly inline (7.1.2). A constexpr function shall not be virtual (10.3).
- 3 The definition of a constexpr function shall satisfy the following constraints:
 - its return type shall be a literal type
 - each of its parameter types shall be a literal type

— its function-body shall be a compound-statement of the form

```
{ return expression; }
```

where *expression* is a potential constant expression (5.19)

— every implicit conversion used in converting *expression* to the function return type (8.5) shall be one of those allowed in a constant expression (5.19).

[Example:

```
constexpr int square(int x)
                                  // OK
  { return x * x; }
constexpr long long_max()
  { return 2147483647; }
                                  // OK
constexpr int abs(int x)
                                  // OK
  { return x < 0 ? -x : x; }
constexpr void f(int x)
                                  // error: return type is void
  { /* ... */ }
constexpr int prev(int x)
                                  // error: use of decrement
  { return --x; }
constexpr int g(int x, int n) { //error: body not just "return expr"
  int r = 1;
  while (--n > 0) r *= x;
 return r;
```

- end example]
- 4 The definition of a constexpr constructor shall satisfy the following constraints:
 - the *compound-statement* of its *function-body* shall be empty
 - every non-static data member and base class sub-object shall be initialized (12.6.2)
 - every constructor involved in initializing non-static data members and base class sub-objects shall be a constexpr constructor invoked with potential constant expression arguments, if any.

A trivial copy constructor is also a constexpr constructor.

[Example:

```
struct Length {
   explicit constexpr Length(int i = 0) : val(i) { }
private:
   int val;
};

— end example ]
```

If the instantiated template specialization of a constexpr function template would fail to satisfy the requirements for a constexpr function, the constexpr specifier is ignored and the specialization is not a constexpr function.

6 A constexpr specifier used in a non-static member function definition declares that member function to be const (9.3.1). [*Note:* the constexpr specifier has no other effect on the function type. — *end note*] The class of which that function is a member shall be a literal type (3.9). [*Example:*

```
class debug_flag {
 public:
   explicit debug_flag(bool);
                                    // error: debug_flag not
   constexpr bool is_on();
                                    // literal type
 private:
   bool flag;
 };
 constexpr int bar(int x, int y) \#OK
     { return x + y + x*y; }
 // ...
                                    // error: redefinition of bar
 int bar(int x, int y)
     { return x * 2 + 3 * y; }
— end example ]
```

7 A constexpr specifier used in an object declaration declares the object as const. Such an object shall be initialized, and every expression that appears in its initializer (8.5) shall be a constant expression. Every implicit conversion used in converting the initializer expressions shall be one of those allowed in a constant expression (5.19). [Example:

```
struct pixel {
  int x, y;
};
constexpr pixel ur = { 1294, 1024 };//OK
constexpr pixel origin;  //error: initializer missing

—end example]
```

7.1.6 Type specifiers [dcl.type]

The type-specifiers are

```
type-specifier:
    simple-type-specifier
    class-specifier
    enum-specifier
    elaborated-type-specifier
    typename-specifier
    cv-qualifier

type-specifier-seq:
    type-specifier type-specifier-seqopt
```

- 2 As a general rule, at most one *type-specifier* is allowed in the complete *decl-specifier-seq* of a *declaration* or in a type-specifier-seq. The only exceptions to this rule are the following:
 - const can be combined with any type specifier except itself.

- volatile can be combined with any type specifier except itself.
- signed or unsigned can be combined with char, long, short, or int.
- short or long can be combined with int.
- long can be combined with double.
- long can be combined with long.
- auto can be combined with any type specifier except itself.
- 3 At least one type-specifier that is not a cv-qualifier is required in a declaration unless it declares a constructor, destructor or conversion function.⁸¹⁾
- 4 [*Note: class-specifiers* and *enum-specifiers* are discussed in clause 9 and 7.2, respectively. The remaining *type-specifiers* are discussed in the rest of this section. *end note*]

7.1.6.1 The cv-qualifiers

[dcl.type.cv]

- There are two *cv-qualifiers*, const and volatile. If a *cv-qualifier* appears in a *decl-specifier-seq*, the *init-declarator-list* of the declaration shall not be empty. [*Note:* 3.9.3 describes how cv-qualifiers affect object and function types. *end note*] Redundant cv-qualifications are ignored. [*Note:* for example, these could be introduced by typedefs. *end note*]
- 2 An object declared in namespace scope with a const-qualified type has internal linkage unless it is explicitly declared extern or unless it was previously declared to have external linkage. A variable of non-volatile const-qualified integral or enumeration type initialized by an integral constant expression can be used in integral constant expressions (5.19). [*Note:* as described in 8.5, the definition of an object or subobject of const-qualified type must specify an initializer or be subject to default-initialization. end note]
- A pointer or reference to a cv-qualified type need not actually point or refer to a cv-qualified object, but it is treated as if it does; a const-qualified access path cannot be used to modify an object even if the object referenced is a non-const object and can be modified through some other access path. [*Note:* cv-qualifiers are supported by the type system so that they cannot be subverted without casting (5.2.11). end note]
- 4 Except that any class member declared mutable (7.1.1) can be modified, any attempt to modify a const object during its lifetime (3.8) results in undefined behavior. [Example:

⁸¹⁾There is no special provision for a *decl-specifier-seq* that lacks a *type-specifier* or that has a *type-specifier* that only specifies *cv-qualifiers*. The "implicit int" rule of C is no longer supported.

```
*ip = 4;
                                           // defined: *ip points to i, a non-const object
     const int* ciq = new const int (3);
                                                    // initialized as required
     int* iq = const_cast<int*>(ciq);
                                                    // cast required
     *iq = 4;
                                                    // undefined: modifies a const object
5 For another example
     struct X {
        mutable int i;
        int j;
     };
     struct Y {
        X x;
        Y();
     };
     const Y y;
                                           // well-formed: mutable member can be modified
     y.x.i++;
                                           // ill-formed: const-qualified member modified
     y.x.j++;
     Y* p = const_cast < Y*>(&y);
                                           // cast away const-ness of y
     p->x.i = 99;
                                           // well-formed: mutable member can be modified
     p->x.j = 99;
                                           // undefined: modifies a const member
```

- 6 If an attempt is made to refer to an object defined with a volatile-qualified type through the use of an Ivalue with a non-volatile-qualified type, the program behaviour is undefined.
- 7 [*Note:* volatile is a hint to the implementation to avoid aggressive optimization involving the object because the value of the object might be changed by means undetectable by an implementation. See 1.9 for detailed semantics. In general, the semantics of volatile are intended to be the same in C++ as they are in C. *end note*]

7.1.6.2 Simple type specifiers

[dcl.type.simple]

1 The simple type specifiers are

— end example]

```
simple-type-specifier:
      ::_{opt} nested-name-specifier_{opt} type-name
      ::_{opt} nested-name-specifier template simple-template-id
      char16_t
      char32_t
      wchar_t
      bool
      short
      int
      long
      signed
      unsigned
      float
      double
      void
      auto
      decltype ( expression )
type-name:
      class-name
      enum-name
      typedef-name
```

The auto specifier is a placeholder for a type to be deduced (7.1.6.4). The other *simple-type-specifiers* specify either a previously-declared user-defined type or one of the fundamental types (3.9.1). Table 9 summarizes the valid combinations of *simple-type-specifiers* and the types they specify.

Table 9: simple-type-specifiers and the types they specify

Specifier(s)	Туре
type-name	the type named
char	"char"
unsigned char	"unsigned char"
signed char	"signed char"
char16_t	"char16_t"
char32_t	"char32_t"
bool	"bool"
unsigned	"unsigned int"
unsigned int	"unsigned int"
signed	"int"
signed int	"int"
int	"int"
unsigned short int	"unsigned short int"
unsigned short	"unsigned short int"
unsigned long int	"unsigned long int"
unsigned long	"unsigned long int"
unsigned long long int	"unsigned long long int"
unsigned long long	"unsigned long long int"

Specifier(s)	Туре
type-name	the type named
signed long int	"long int"
signed long	"long int"
signed long long int	"long long int"
signed long long	"long long int"
long long int	"long long int"
long long	"long long int"
long int	"long int"
long	"long int"
signed short int	"short int"
signed short	"short int"
short int	"short int"
short	"short int"
wchar_t	"wchar_t"
float	"float"
double	"double"
long double	"long double"
void	"void"
auto	placeholder for a type to be deduced
decltype(expression)	the type as defined below

- When multiple *simple-type-specifiers* are allowed, they can be freely intermixed with other *decl-specifiers* in any order. [*Note:* It is implementation-defined whether objects of char type and certain bit-fields (9.6) are represented as signed or unsigned quantities. The signed specifier forces char objects and bit-fields to be signed; it is redundant in other contexts. *end note*]
- 4 The type denoted by decltype(e) is defined as follows:
 - if e is an *id-expression* or a class member access (5.2.5), decltype(e) is the type of the entity named by e. If there is no such entity, or if e names a set of overloaded functions, the program is ill-formed;
 - otherwise, if e is a function call (5.2.2) or an invocation of an overloaded operator (parentheses around e are ignored), decltype(e) is the return type of that function;
 - otherwise, if e is an lvalue, decltype(e) is T&, where T is the type of e;
 - otherwise, decltype(e) is the type of e.

The operand of the decltype specifier is an unevaluated operand (clause 5).

[Example:

```
decltype((a->x));  // type is const double&

—end example]
```

7.1.6.3 Elaborated type specifiers

[dcl.type.elab]

```
elaborated-type-specifier:

class-key::_{opt} nested-name-specifier_{opt} identifier

class-key::_{opt} nested-name-specifier_{opt} template_{opt} simple-template-id

enum-key::_{opt} nested-name-specifier_{opt} identifier
```

If an *elaborated-type-specifier* is the sole constituent of a declaration, the declaration is ill-formed unless it is an explicit specialization (14.7.3), an explicit instantiation (14.7.2) or it has one of the following forms:

```
class-key identifier;

friend class-key::_{opt} identifier;

friend class-key::_{opt} simple-template-id;

friend class-key::_{opt} nested-name-specifier identifier;

friend class-key::_{opt} nested-name-specifier template_{opt} simple-template-id;
```

2 3.4.4 describes how name lookup proceeds for the *identifier* in an *elaborated-type-specifier*. If the *identifier* resolves to a *class-name* or *enum-name*, the *elaborated-type-specifier* introduces it into the declaration the same way a *simple-type-specifier* introduces its *type-name*. If the *identifier* resolves to a *typedef-name*, the *elaborated-type-specifier* is ill-formed. [*Note:* this implies that, within a class template with a template *type-parameter* T, the declaration

```
friend class T;
is ill-formed. — end note]
```

The class-key or enum-key present in the elaborated-type-specifier shall agree in kind with the declaration to which the name in the elaborated-type-specifier refers. This rule also applies to the form of elaborated-type-specifier that declares a class-name or friend class since it can be construed as referring to the definition of the class. Thus, in any elaborated-type-specifier, the enum-key shall be used to refer to an enumeration (7.2), the union class-key shall be used to refer to a union (clause 9), and either the class or struct class-key shall be used to refer to a class (clause 9) declared using the class or struct class-key. The enum-key used in an elaborated-type-specifier need not match the one in the enumeration's definition. [Example:

```
enum class E { a, b };
enum E x = E::a;  // OK

—end example ]
```

7.1.6.4 auto specifier

[dcl.spec.auto]

The auto type-specifier has two meanings depending on the context of its use. In a decl-specifier seq that contains at least one type-specifier (in addition to auto) that is not a cv-qualifier, the auto type-specifier specifies that the object named in the declaration has automatic storage duration. The decl-specifier-seq shall contain no storage-class-specifiers. This use of the auto specifier shall only be applied to names of objects declared in a block (6.3) or to function parameters (8.4).

Otherwise (auto appearing with no type specifiers other than *cv-qualifiers*), the The auto *type-specifier* signifies that the type of an object being declared shall be deduced from its initializer or specified explicitly at the end of a function declarator. The name of the object being declared shall not appear in the initializer expression.

The auto *type-specifier* may appear with a function declarator with a late-specified return type (8.3.5) in any context where such a declarator is valid, and the use of auto is replaced by the type specified at the end of the declarator.

Otherwise, the type of the object is deduced from its initializer. The name of the object being declared shall not appear in the initializer expression. This use of *auto* is allowed when declaring objects in a block (6.3), in namespace scope (3.3.5), and in a *for-init-statement* (6.5.3). The *decl-specifier-seq* shall be followed by one or more *init-declarators*, each of which shall have a non-empty *initializer* of either of the following forms:

- 4 The auto type-specifier can also be used in declaring an object in the condition of a selection statement (6.4) or an iteration statement (6.5), in the type-specifier-seq in a new-type-id (5.3.4), and in declaring a static data member with a constant-initializer that appears within the member-specification of a class definition (9.4.2).
- 5 A program that uses auto in a context not explicitly allowed in this section is ill-formed.
- Once the type of a *declarator-id* has been determined according to 8.3, the type of the declared variable using the *declarator-id* is determined from the type of its initializer using the rules for template argument deduction. Let T be the type that has been determined for a variable identifier d. Obtain P from T by replacing the occurrences of auto with a new invented type template parameter U. Let A be the type of the initializer expression for d. The type deduced for the variable d is then the deduced type determined using the rules of template argument deduction from a function call (14.8.2.1), where P is a function template parameter type and A is the corresponding argument type. If the deduction fails, the declaration is ill-formed.
- If the list of declarators contains more than one declarator, the type of each declared variable is determined as described above. If the type deduced for the template parameter U is not the same in each deduction, the program is ill-formed.

```
[Example:
```

```
const auto &i = expr;
```

The type of i is the deduced type of the parameter u in the call f (expr) of the following invented function template:

```
template <class U> void f(const U& u);
```

```
— end example ]
```

7.1.7 Alignment specifier

[dcl.align]

The alignment specifier has the form

```
alignment-specifier:
    alignas (constant-expression)
    alignas (type-id)
```

- 2 When the alignment specifier is of the form alignas (constant-expression):
 - the constant expression shall be an integral constant expression
 - if the constant expression evaluates to a fundamental alignment, the alignment requirement of the declared object shall be the specified fundamental alignment
 - if the constant expression evaluates to an extended alignment and the implementation supports that alignment in the context of the declaration, the alignment of the declared object shall be that alignment
 - if the constant expression evaluates to an extended alignment and the implementation does not support that alignment in the context of the declaration, the program is ill-formed
 - if the constant expression evaluates to zero, the alignment specifier shall have no effect
 - otherwise, the program is ill-formed.
- 3 When the alignment specifier is of the form alignas (*type-id*), it shall have the same effect as alignas (alignof (*type-id*)) (5.3.6).
- 4 When multiple alignment specifiers are specified for an object, the alignment requirement shall be set to the strictest specified alignment.
- 5 The combined effect of all alignment specifiers in a declaration shall not specify an alignment that is less strict than the alignment that would otherwise be required for the object being declared.
- 6 An alignment specifier shall not be specified in a declaration of a typedef, a bit-field, a reference, a function parameter or return type, or an object declared with the register storage-class specifier. [*Note:* in short, the specifier can be used on automatic variables, namespace scope variables, and members of class types (as long as they are not bit-fields). In other words, it cannot be used in contexts where it would become part of a type so it would affect name mangling, name lookup, or ordering of function templates. end note]
- 7 If the defining declaration of an object has an alignment specifier, any non-defining declaration of that object shall either specify equivalent alignment or have no alignment specifier. No diagnostic is required if declarations of an object have different alignment specifiers in different translation units.
- 8 [Example: An aligned buffer with an alignment requirement of A and holding N elements of type T other than char, signed char, or unsigned char can be declared as:

```
T alignas(T) alignas(A) buffer[N];
```

Specifying alignas (T) in the alignment specifier list ensures that the final requested algnment will not be weaker than alignof (T), and therefore the program will not be ill-formed. — *end example*]

9 [*Note:* the alignment of a union type can be strengthened by applying the alignment specifier to any member of the union. — *end note*]

[Note: the std::aligned_union template (20.4.7) can be used to create a union containing a type with a non-trivial constructor or destructor. —end note]

7.2 Enumeration declarations

[dcl.enum]

An enumeration is a distinct type (3.9.1) with named constants. Its name becomes an *enum-name*, within its scope.

[Example:

```
enum-name:
       identifier
enum-specifier:
       enum-key identifier<sub>opt</sub> enum-base<sub>opt</sub> { enumerator-list<sub>opt</sub> }
       enum-key identifier<sub>opt</sub> enum-base<sub>opt</sub> { enumerator-list , }
enum-key:
       enum
       enum class
       enum struct
enum-base:
       : type-specifier-seq
enumerator-list:
       enumerator-definition
       enumerator-list, enumerator-definition
enumerator-definition:
       enumerator
       enumerator = constant-expression
enumerator:
       identifier
```

The enumeration type declared with an *enum-key* of only enum is an *unscoped enumeration*, and its *enumerators* are *unscoped enumerators*. The *enum-keys* enum class and enum struct are semantically equivalent; an enumeration type declared with one of these is a *scoped enumeration*, and its *enumerators* are *scoped enumerators*. The *type-specifier-seq* of an *enum-base* shall name an integral type; any cv-qualification is ignored. The identifiers in an *enumerator-list* are declared as constants, and can appear wherever constants are required. An *enumerator-definition* with = gives the associated *enumerator* the value indicated by the *constant-expression*. The *constant-expression* shall be an integral constant expression. If the first *enumerator* has no *initializer*, the value of the corresponding constant is zero. An *enumerator-definition* without an *initializer* gives the *enumerator* the value obtained by increasing the value of the previous *enumerator* by one.

```
enum { a, b, c=0 };
enum { d, e, f=e+2 };

defines a, c, and d to be zero, b and e to be 1, and f to be 3. — end example ]
```

- Each enumeration defines a type that is different from all other types. Each enumeration also has an *underlying type*. The underlying type can be explicitly specified using *enum-base*; if not explicitly specified, the underlying type of a scoped enumeration type is int. In these cases, the underlying type is said to be *fixed*. Following the closing brace of an *enum-specifier*, each enumerator has the type of its enumeration. If the underlying type is fixed, the type of each *enumerator* prior to the closing brace is the underlying type; if the initializing value of an *enumerator* cannot be represented by the underlying type, the program is ill-formed. If the underlying type is not fixed, the type of each enumerator is the type of its initializing value:
 - If an initializer is specified for an enumerator, the initializing value has the same type as the expression.
 - If no initializer is specified for the first enumerator, the initializing value has an unspecified integral type.
 - Otherwise the type of the initializing value is the same as the type of the initializing value of the preceding enumerator unless the incremented value is not representable in that type, in which case the type is an unspecified integral type sufficient to contain the incremented value.

- 4 For an enumeration whose underlying type is not fixed, the underlying type is an integral type that can represent all the enumerator values defined in the enumeration. If no integral type can represent all the enumerator values, the enumeration is ill-formed. It is implementation-defined which integral type is used as the underlying type except that the underlying type shall not be larger than int unless the value of an enumerator cannot fit in an int or unsigned int. If the *enumerator-list* is empty, the underlying type is as if the enumeration had a single enumerator with value 0.
- For an enumeration whose underlying type is fixed, the values of the enumeration are the values of the underlying type. Otherwise, for an enumeration where e_{min} is the smallest enumerator and e_{max} is the largest, the values of the enumeration are the values in the range b_{min} to b_{max} , defined as follows: Let K be 1 for a two's complement representation and 0 for a one's complement or sign-magnitude representation. b_{max} is the smallest value greater than or equal to $max(|e_{min}| K, |e_{max}|)$ and equal to $2^M 1$, where M is a non-negative integer. b_{min} is zero if e_{min} is non-negative and $-(b_{max} + K)$ otherwise. The size of the smallest bit-field large enough to hold all the values of the enumeration type is max(M, 1) if b_{min} is zero and M + 1 otherwise. It is possible to define an enumeration that has values not defined by any of its enumerators.
- 6 Two enumeration types are layout-compatible if they have the same *underlying type*.
- The value of an enumerator or an object of an unscoped enumeration type is converted to an integer by integral promotion (4.5). [Example:

makes color a type describing various colors, and then declares col as an object of that type, and cp as a pointer to an object of that type. The possible values of an object of type color are red, yellow, green, blue these values can be converted to the integral values 0, 1, 20, and 21. Since enumerations are distinct types, objects of type color can be assigned only values of type color.

Note that this implicit enum to int conversion is not provided for a scoped enumeration:

- 8 An expression of arithmetic or enumeration type can be converted to an enumeration type explicitly. The value is unchanged if it is in the range of enumeration values of the enumeration type; otherwise the resulting enumeration value is unspecified.
- Each *enum-name* and each unscoped *enumerator* is declared in the scope that immediately contains the *enum-specifier*. Each scoped *enumerator* is declared in the scope of the enumeration. These names obey the scope rules defined for all names in (3.3) and (3.4). [Example:

```
enum direction { left='l', right='r' };
 void g() {
                                      // OK
    direction d;
    d = left;
                                      // OK
    d = direction::right;
                                      // OK
  enum class altitude { high='h', low='l' };
 void h() {
    altitude a;
                                      // OK
                                      // error: high not in scope
    a = high;
    a = altitude::low;
                                      //OK
— end example ] An enumerator declared in class scope can be referred to using the class member access operators (::,
. (dot) and -> (arrow)), see 5.2.5. [ Example:
  struct X {
    enum direction { left='l', right='r' };
    int f(int i) { return i==left ? 0 : i==right ? 1 : 2; }
 };
 void g(X* p) {
   direction d;
                                      // error: direction not in scope
    int i;
    i = p \rightarrow f(left);
                                     // error: left not in scope
    i = p->f(X::right);
                                      // OK
                                      // OK
    i = p \rightarrow f(p \rightarrow left);
 }
— end example ]
```

7.3 Namespaces [basic.namespace]

1 A namespace is an optionally-named declarative region. The name of a namespace can be used to access entities declared in that namespace; that is, the members of the namespace. Unlike other declarative regions, the definition of a namespace can be split over several parts of one or more translation units.

2 The outermost declarative region of a translation unit is a namespace; see 3.3.5.

7.3.1 Namespace definition

[namespace.def]

1 The grammar for a namespace-definition is

```
namespace-name:
      original-namespace-name
      namespace-alias
original-namespace-name:
      identifier
namespace-definition:
      named-namespace-definition
      unnamed-namespace-definition
named-namespace-definition:
      original-namespace-definition
      extension-namespace-definition
original-namespace-definition:
       inline<sub>opt</sub> namespace identifier { namespace-body }
extension-namespace-definition:
       inline<sub>opt</sub> namespace original-namespace-name { namespace-body }
unnamed-namespace-definition:
       inline<sub>opt</sub> namespace { namespace-body }
namespace-body:
      declaration-seq<sub>opt</sub>
```

- 2 The *identifier* in an *original-namespace-definition* shall not have been previously defined in the declarative region in which the *original-namespace-definition* appears. The *identifier* in an *original-namespace-definition* is the name of the namespace. Subsequently in that declarative region, it is treated as an *original-namespace-name*.
- 3 The *original-namespace-name* in an *extension-namespace-definition* shall have previously been defined in an *original-namespace-definition* in the same declarative region.
- 4 Every *namespace-definition* shall appear in the global scope or in a namespace scope (3.3.5).
- 5 Because a namespace-definition contains declarations in its namespace-body and a namespace-definition is itself a declaration, it follows that namespace-definitions can be nested. [Example:

The *enclosing namespaces* of a declaration are those namespaces in which the declaration lexically appears, except for a redeclaration of a namespace member outside its original namespace (e.g., a definition as specified in 7.3.1.2). Such a redeclaration has the same enclosing namespaces as the original declaration. [*Example:*

```
extern void h();  //... so this declares Q::V::h
}
void V::C::m() {  // enclosing namespaces are the global namespace, Q, and Q::V
}
```

— end example]

- 7 If the optional initial inline keyword appears in a *namespace-definition* for a particular namespace, that namespace is declared to be an *inline namespace*. The inline keyword may be used on an *extension-namespace-definition* only if it was previously used on the *original-namespace-definition* for that namespace.
- Members of an inline namespace can be used in most respects as though they were members of the enclosing namespace. Specifically, the inline namespace and its enclosing namespace are considered to be associated namespaces (3.4.2) of one another, and a *using-directive* (7.3.4) that names the inline namespace is implicitly inserted into the enclosing namespace. Furthermore, each member of the inline namespace can subsequently be explicitly instantiated (14.7.2) or explicitly specialized (14.7.3) as though it were a member of the enclosing namespace. Finally, looking up a name in the enclosing namespace via explicit qualification (3.4.3.2) will include members of the inline namespace brought in by the *using-directive* even if there are declarations of that name in the enclosing namespace.
- These properties are transitive: if a namespace N contains an inline namespace M, which in turn contains an inline namespace O, then the members of O can be used as though they were members of M or N. The set of namespaces consisting of the innermost non-inline namespace enclosing an inline namespace O, together with any intervening inline namespaces, is the *enclosing namespace set* of O.

7.3.1.1 Unnamed namespaces

[namespace.unnamed]

An unnamed-namespace-definition behaves as if it were replaced by

```
namespace unique { /* empty body */ }
using namespace unique ;
namespace unique { namespace-body }
```

where all occurrences of *unique* in a translation unit are replaced by the same identifier and this identifier differs from all other identifiers in the entire program.⁸²⁾ [*Example*:

⁸²⁾ Although entities in an unnamed namespace might have external linkage, they are effectively qualified by a name unique to their translation unit and therefore can never be seen from any other translation unit.

2 The use of the static keyword is deprecated when declaring objects in a namespace scope (see annex D); the *unnamed-namespace* provides a superior alternative.

7.3.1.2 Namespace member definitions

[namespace.memdef]

Members (including explicit specializations of templates (14.7.3)) of a namespace can be defined within that namespace. [*Example*:

```
namespace X {
   void f() { /* ... */ }
}
```

— end example]

2 Members (including explicit specializations of templates (14.7.3)) of a named namespace can also be defined outside that namespace by explicit qualification (3.4.3.2) of the name being defined, provided that the entity being defined was already declared in the namespace and the definition appears after the point of declaration in a namespace that encloses the declaration's namespace. [Example:

— end example]

3 Every name first declared in a namespace is a member of that namespace. If a friend declaration in a non-local class first declares a class or function⁸³ the friend class or function is a member of the innermost enclosing namespace. The name of the friend is not found by unqualified lookup (3.4.1) or by qualified lookup (3.4.3) until a matching declaration is provided in that namespace scope (either before or after the class definition granting friendship). If a friend function is called, its name may be found by the name lookup that considers functions from namespaces and classes associated with the types of the function arguments (3.4.2). If the name in a friend declaration is neither qualified nor a template-id

⁸³⁾ this implies that the name of the class or function is unqualified.

and the declaration is a function or an *elaborated-type-specifier*, the lookup to determine whether the entity has been previously declared shall not consider any scopes outside the innermost enclosing namespace. [*Note:* the other forms of friend declarations cannot declare a new member of the innermost enclosing namespace and thus follow the usual lookup rules. — *end note*] [*Example:*

```
// Assume f and g have not yet been defined.
 void h(int);
 template <class T> void f2(T);
 namespace A {
    class X {
      friend void f(X);
                                      /\!/ A::f(X) is a friend
      class Y {
                                      // A::g is a friend
        friend void g();
        friend void h(int);
                                      /\!/ A::h is a friend
                                      // :: h not considered
        friend void f2<>(int);
                                      //::f2<>(int) is a friend
     };
    };
    // A::f, A::g and A::h are not visible here
    void g() { f(x); }
                                       // definition of A::g
   void f(X) \{ /* ... */ \}
                                       // definition of A::f
    void h(int) { /* ... */ }
                                       // definition of A::h
    // A::f, A::g and A::h are visible here and known to be friends
 }
 using A::x;
 void h() {
   A::f(x);
                                       // error: f is not a member of A::X
    A::X::f(x);
    A::X::Y::g();
                                       // error: g is not a member of A::X::Y
— end example ]
```

7.3.2 Namespace alias

[namespace.alias]

A namespace-alias-definition declares an alternate name for a namespace according to the following grammar:

```
namespace-alias:
    identifier
namespace-alias-definition:
    namespace identifier = qualified-namespace-specifier;
qualified-namespace-specifier:
    ::_opt_nested-name-specifier_opt_namespace-name
```

2 The *identifier* in a *namespace-alias-definition* is a synonym for the name of the namespace denoted by the *qualified-namespace-specifier* and becomes a *namespace-alias*. [*Note:* when looking up a *namespace-name* in a *namespace-alias-definition*, only namespace names are considered, see 3.4.6. — end note]

In a declarative region, a *namespace-alias-definition* can be used to redefine a *namespace-alias* declared in that declarative region to refer only to the namespace to which it already refers. [*Example:* the following declarations are well-formed:

4 A namespace-name or namespace-alias shall not be declared as the name of any other entity in the same declarative region. A namespace-name defined at global scope shall not be declared as the name of any other entity in any global scope of the program. No diagnostic is required for a violation of this rule by declarations in different translation units.

7.3.3 The using declaration

[namespace.udecl]

A using-declaration introduces a name into the declarative region in which the using-declaration appears. That name is a synonym for the name of some entity declared elsewhere.

```
using-declaration:
    using typename<sub>opt</sub> ::opt nested-name-specifier unqualified-id;
    using :: unqualified-id;
```

The member name specified in a *using-declaration* is declared in the declarative region in which the *using-declaration* appears. [*Note:* only the specified name is so declared; specifying an enumeration name in a *using-declaration* does not declare its enumerators in the *using-declaration*'s declarative region. —*end note*] If a *using-declaration* names a constructor (3.4.3.1), it implicitly declares a set of constructors in the class in which the *using-declaration* appears (12.9); otherwise the name specified in a *using-declaration* is a synonym for the name of some entity declared elsewhere.

2 Every using-declaration is a declaration and a member-declaration and so can be used in a class definition. [Example:

3 In a *using-declaration* used as a *member-declaration*, the *nested-name-specifier* shall name a base class of the class being defined. Such a *using-declaration* If such a *using-declaration* names a constructor, the *nested-name-specifier* shall name a direct base class of the class being defined; otherwise it introduces the set of declarations found by member name lookup (10.2, 3.4.3.1). [*Example*:

- 4 [Note: Since constructors and destructors do not have names, a using-declaration cannot refer to a constructor or a destructor for a base class. Since specializations of member templates for conversion functions are not found by name lookup, they are not considered when a using-declaration specifies a conversion function (14.5.2). —end note] If an assignment operator brought from a base class into a derived class scope has the signature of a copy-assignment operator for the derived class (12.8), the using-declaration does not by itself suppress the implicit declaration of the derived class copy-assignment operator; the copy-assignment operator from the base class is hidden or overridden by the implicitly-declared copy-assignment operator of the derived class, as described below.
- 5 A using-declaration shall not name a template-id. [Example:

- end example]
- 6 A using-declaration shall not name a namespace.
- 7 A using-declaration shall not name a scoped enumerator.
- 8 A using-declaration for a class member shall be a member-declaration. [Example:

```
— end example]
```

Members declared by a *using-declaration* can be referred to by explicit qualification just like other member names (3.4.3.2). In a *using-declaration*, a prefix :: refers to the global namespace. [*Example*:

— end example]

— end example]

10 A *using-declaration* is a *declaration* and can therefore be used repeatedly where (and only where) multiple declarations are allowed. [*Example*:

```
{\tt namespace} \ {\tt A} \ \{
  int i;
}
namespace A1 {
  using A::i;
  using A::i;
                       // OK: double declaration
void f() {
  using A::i;
  using A::i;
                       // error: double declaration
struct B {
  int i;
};
struct X : B {
  using B::i;
                       // error: double member declaration
  using B::i;
};
```

Draft

The entity declared by a *using-declaration* shall be known in the context using it according to its definition at the point of the *using-declaration*. Definitions added to the namespace after the *using-declaration* are not considered when a use of the name is made. [*Example:*

```
namespace A {
    void f(int);
                         // f is a synonym for A::f;
 using A::f;
                         // that is, for A::f(int).
 namespace A {
    void f(char);
 void foo() {
                         // calls f(int),
    f('a');
                         // even though f (char) exists.
 void bar() {
    using A::f;
                         // f is a synonym for A::f;
                         // that is, for A::f(int) and A::f(char).
    f('a');
                         // calls f (char)
— end example]
```

- 12 [Note: partial specializations of class templates are found by looking up the primary class template and then considering all partial specializations of that template. If a using-declaration names a class template, partial specializations introduced after the using-declaration are effectively visible because the primary template is visible (14.5.5). —end note]
- Since a *using-declaration* is a declaration, the restrictions on declarations of the same name in the same declarative region (3.3) also apply to *using-declarations*. [*Example*:

```
namespace A {
  int x;
namespace B {
  int i;
  struct g { };
  struct x { };
  void f(int);
  void f(double);
  void g(char);
                     // OK: hides struct g
}
void func() {
  int i;
  using B::i;
                     // error: i declared twice
  void f(char);
```

```
using B::f;
                     // OK: each f is a function
f(3.5);
                     // calls B::f(double)
using B::g;
g('a');
                     // calls B::g(char)
struct g g1;
                     // g1 has class type B::g
using B::x;
                     // OK: hides struct B::x
using A::x;
x = 99;
                     // assigns to A::x
                     // x1 has class type B::x
struct x x1;
```

— end example]

If a function declaration in namespace scope or block scope has the same name and the same parameter types as a function introduced by a *using-declaration*, and the declarations do not declare the same function, the program is ill-formed. [*Note:* two *using-declarations* may introduce functions with the same name and the same parameter types. If, for a call to an unqualified function name, function overload resolution selects the functions introduced by such *using-declarations*, the function call is ill-formed. [*Example:*

```
namespace B {
   void f(int);
   void f(double);
 namespace C {
   void f(int);
   void f(double);
   void f(char);
 }
 void h() {
   using B::f;
                       //B::f(int) and B::f(double)
   using C::f;
                       //C::f(int), C::f(double), and C::f(char)
   f('h');
                       // calls C::f(char)
   f(1);
                       // error: ambiguous: B::f(int) or C::f(int)?
                       // error: f(int) conflicts with C::f(int) and B::f(int)
   void f(int);
— end example ] — end note ]
```

When a *using-declaration* brings names from a base class into a derived class scope, member functions and member function templates in the derived class override and/or hide member functions and member function templates with the same name, parameter-type-list (8.3.5), and cv-qualification in a base class (rather than conflicting). [Note: For using-declarations that name a constructor, see 12.9. —end note] [Example:

```
struct B {
   virtual void f(int);
   virtual void f(char);
   void g(int);
   void h(int);
};
```

```
struct D : B {
  using B::f;
  void f(int);
                      // OK: D::f(int) overrides B::f(int);
  using B::g;
                      // OK
  void g(char);
  using B::h;
  void h(int);
                      // OK: D::h(int) hides B::h(int)
};
void k(D* p)
  p->f(1);
                      // calls D::f(int)
  p->f('a');
                      // calls B::f(char)
  p->g(1);
                      // calls B::g(int)
  p->g('a');
                      // calls D::g(char)
```

— end example]

- 16 [Note: two using-declarations may introduce functions with the same name and the same parameter types. If, for a call to an unqualified function name, function overload resolution selects the functions introduced by such using-declarations, the function call is ill-formed. —end note]
- 17 For the purpose of overload resolution, the functions which are introduced by a *using-declaration* into a derived class will be treated as though they were members of the derived class. In particular, the implicit this parameter shall be treated as if it were a pointer to the derived class rather than to the base class. This has no effect on the type of the function, and in all other respects the function remains a member of the base class.
- The access rules for inheriting constructors are specified in 12.9; otherwise all All instances of the name mentioned in a using-declaration shall be accessible. In particular, if a derived class uses a using-declaration to access a member of a base class, the member name shall be accessible. If the name is that of an overloaded member function, then all functions named shall be accessible. The base class members mentioned by a using-declaration shall be visible in the scope of at least one of the direct base classes of the class where the using-declaration is specified. [Note: because a using-declaration designates a base class member (and not a member subobject or a member function of a base class subobject), a using-declaration cannot be used to resolve inherited member ambiguities. For example,

```
struct A { int x(); };
struct B : A { };
struct C : A {
   using A::x;
   int x(int);
};
struct D : B, C {
   using C::x;
   int x(double);
};
```

```
int f(D* d) {
   return d->x();  // ambiguous: B::x or C::x
}
—end note]
```

The alias created by the *using-declaration* has the usual accessibility for a *member-declaration*. [Note: A using-declaration that names a constructor does not create aliases; see 12.9 for the pertinent accessibility rules. —end note] [Example:

- 20 [*Note*: use of *access-declarations* (11.3) is deprecated; member *using-declarations* provide a better alternative. *end note*]
- If a *using-declaration* uses the keyword typename and specifies a dependent name (14.6.2), the name introduced by the *using-declaration* is treated as a *typedef-name* (7.1.3).

7.3.4 Using directive [namespace.udir]

using-directive:

```
using namespace ::_{opt} nested-name-specifier _{opt} namespace-name;
```

- 1 A *using-directive* shall not appear in class scope, but may appear in namespace scope or in block scope. [*Note:* when looking up a *namespace-name* in a *using-directive*, only namespace names are considered, see 3.4.6. *end note*]
- 2 A *using-directive* specifies that the names in the nominated namespace can be used in the scope in which the *using-directive* appears after the *using-directive*. During unqualified name lookup (3.4.1), the names appear as if they were declared in the nearest enclosing namespace which contains both the *using-directive* and the nominated namespace. [*Note:* in this context, "contains" means "contains directly or indirectly". *end note*]
- 3 A using-directive does not add any members to the declarative region in which it appears. [Example:

```
namespace A {
  int i;
  namespace B {
    namespace C {
    int i;
  }
}
```

```
using namespace A::B::C;
    void f1() {
      i = 5;
                      // OK, C::i visible in B and hides A::i
  }
  namespace D {
    using namespace B;
    using namespace C;
    void f2() {
      i = 5;
                      // ambiguous, B::C::i or A::i?
  }
  void f3() {
                      // uses A::i
    i = 5;
void f4() {
                      // ill-formed; neither i is visible
  i = 5;
```

— end example]

4 The *using-directive* is transitive: if a scope contains a *using-directive* that nominates a second namespace that itself contains *using-directives*, the effect is as if the *using-directives* from the second namespace also appeared in the first. [*Example*:

```
namespace M {
    int i;
  namespace N {
    int i;
    using namespace M;
  void f() {
    using namespace N;
                        // error: both M::i and N::i are visible
For another example,
  {\tt namespace}\ {\tt A}\ \{
    int i;
  }
  namespace B {
    int i;
    int j;
    namespace C {
      namespace D {
         using namespace A;
```

— end example]

— end note]

- If a namespace is extended by an *extension-namespace-definition* after a *using-directive* for that namespace is given, the additional members of the extended namespace and the members of namespaces nominated by *using-directives* in the *extension-namespace-definition* can be used after the *extension-namespace-definition*.
- 6 If name lookup finds a declaration for a name in two different namespaces, and the declarations do not declare the same entity and do not declare functions, the use of the name is ill-formed. [*Note:* in particular, the name of an object, function or enumerator does not hide the name of a class or enumeration declared in a different namespace. For example,

```
namespace A {
  class X { };
  extern "C"
                int g();
  extern "C++" int h();
}
namespace B {
  void X(int);
  extern "C"
                int g();
  extern "C++" int h();
using namespace A;
using namespace B;
void f() {
  X(1);
                      // error: name X found in two namespaces
  g();
                      // okay: name g refers to the same entity
                      // error: name h found in two namespaces
  h();
}
```

During overload resolution, all functions from the transitive search are considered for argument matching. The set of declarations found by the transitive search is unordered. [*Note:* in particular, the order in which namespaces were considered and the relationships among the namespaces implied by the *using-directives* do not cause preference to be given to any of the declarations found by the search. — *end note*] An ambiguity exists if the best match finds two functions with the same signature, even if one is in a namespace reachable through *using-directives* in the namespace of the other.⁸⁴⁾ [*Example:*

⁸⁴⁾ During name lookup in a class hierarchy, some ambiguities may be resolved by considering whether one member hides the other along some

7.4 The asm declaration Declaration 162

```
namespace D {
  int d1;
  void f(char);
using namespace D;
                      // OK: no conflict with D::d1
int d1;
namespace E {
  int e;
  void f(int);
namespace D {
                      // namespace extension
  int d2;
  using namespace E;
  void f(int);
void f() {
                      // error: ambiguous ::d1 or D::d1?
  d1++;
  ::d1++;
                      // OK
  D::d1++;
                      // OK
  d2++;
                      // OK: D::d2
  e++:
                      // OK: E::e
                      // error: ambiguous: D::f(int) or E::f(int)?
  f(1);
  f('a');
                      // OK: D::f(char)
```

— end example]

7.4 The asm declaration

[dcl.asm]

An asm declaration has the form

```
asm-definition:
    asm (string-literal);
```

The asm declaration is conditionally-supported; its meaning is implementation-defined. [*Note:* Typically it is used to pass information through the implementation to an assembler. — *end note*]

7.5 Linkage specifications

[dcl.link]

All function types, function names with external linkage, and variable names with external linkage have a *language linkage*. [*Note:* Some of the properties associated with an entity with language linkage are specific to each implementation and are not described here. For example, a particular language linkage may be associated with a particular form of representing names of objects and functions with external linkage, or with a particular calling convention, etc. — *end note*] The default language linkage of all function types, function names, and variable names is C++ language linkage. Two function types with different language linkages are distinct types even if they are otherwise identical.

paths (10.2). There is no such disambiguation when considering the set of names found as a result of following using-directives.

2 Linkage (3.5) between C++ and non-C++ code fragments can be achieved using a *linkage-specification*:

The *string-literal* indicates the required language linkage. This International Standard specifies the semantics for the *string-literals* "C" and "C++". Use of a *string-literal* other than "C" or "C++" is conditionally-supported, with implementation-defined semantics. [*Note:* Therefore, a linkage-specification with a *string-literal* that is unknown to the implementation requires a diagnostic. — *end note*] [*Note:* It is recommended that the spelling of the *string-literal* be taken from the document defining that language. For example, Ada (not ADA) and Fortran or FORTRAN, depending on the vintage. — *end note*]

Every implementation shall provide for linkage to functions written in the C programming language, "C", and linkage to C++ functions, "C++". [*Example:*

4 Linkage specifications nest. When linkage specifications nest, the innermost one determines the language linkage. A linkage specification does not establish a scope. A *linkage-specification* shall occur only in namespace scope (3.3). In a *linkage-specification*, the specified language linkage applies to the function types of all function declarators, function names with external linkage, and variable names with external linkage declared within the *linkage-specification*. [Example:

```
extern "C" void f1(void(*pf)(int));
                                       // the name f1 and its function type have C language
                                       // linkage; pf is a pointer to a C function
extern "C" typedef void FUNC();
FUNC f2;
                                       // the name f2 has C++ language linkage and the
                                       // function's type has C language linkage
extern "C" FUNC f3;
                                       // the name of function f3 and the function's type
                                       // have C language linkage
void (*pf2)(FUNC*);
                                       // the name of the variable pf2 has C++ linkage and
                                       // the type of pf2 is pointer to C++ function that
                                       // takes one parameter of type pointer to C function
extern "C" {
  static void f4();
                                       // the name of the function f4 has
                                       // internal linkage (not C language
                                       // linkage) and the function's type
                                       // has C language linkage.
}
extern "C" void f5() {
  extern void f4();
                                       // OK: Name linkage (internal)
                                       // and function type linkage (C
                                       // language linkage) gotten from
                                       // previous declaration.
```

— end example] A C language linkage is ignored for the names of class members and the member function type of class member functions. [Example:

```
extern "C" typedef void FUNC_c();
class C {
   void mf1(FUNC_c*);
                                       // the name of the function mf1 and the member
                                       // function's type have C++ language linkage; the
                                       // parameter has type pointer to C function
                                       // the name of the function mf2 and the member
   FUNC_c mf2;
                                       // function's type have C++ language linkage
   static FUNC_c* q;
                                       // the name of the data member q has C++ language
                                       // linkage and the data member's type is pointer to
                                       // C function
};
extern "C" {
  class X {
                                       // the name of the function mf and the member
  void mf();
                                       // function's type have C++ language linkage
  void mf2(void(*)());
                                       // the name of the function mf2 has C++ language
                                       // linkage; the parameter has type pointer to
                                       // C function
  };
```

— end example]

If two declarations of the same function or object specify different *linkage-specifications* (that is, the *linkage-specifications* of these declarations specify different *string-literals*), the program is ill-formed if the declarations appear in the same translation unit, and the one definition rule (3.2) applies if the declarations appear in different translation units. Except for functions with C++ linkage, a function declaration without a linkage specification shall not precede the first linkage specification for that function. A function can be declared without a linkage specification after an explicit linkage specification has been seen; the linkage explicitly specified in the earlier declaration is not affected by such a function declaration.

At most one function with a particular name can have C language linkage. Two declarations for a function with C language linkage with the same function name (ignoring the namespace names that qualify it) that appear in different namespace scopes refer to the same function. Two declarations for an object with C language linkage with the same name (ignoring the namespace names that qualify it) that appear in different namespace scopes refer to the same object. [Note: because of the one definition rule (3.2), only one definition for a function or object with C linkage may appear in the program; that is, such a function or object must not be defined in more than one namespace scope. For example,

```
namespace A {
  extern "C" int f();
  extern "C" int g() { return 1; }
  extern "C" int h();
namespace B {
  extern "C" int f();
                                          // A::f and B::f refer
                                          // to the same function
  extern "C" int g() { return 1; } //ill-formed, the function g
                                          // with C language linkage
                                          // has two definitions
}
int A::f() { return 98; }
                                          //definition for the function f
                                          // with C language linkage
extern "C" int h() { return 97; }
                                          // definition for the function h
                                          // with C language linkage
                                          // A::h and::h refer to the same function
```

— end note]

7 A declaration directly contained in a *linkage-specification* is treated as if it contains the extern specifier (7.1.1) for the purpose of determining the linkage of the declared name and whether it is a definition. Such a declaration shall not specify a storage class. [*Example:*

- end example]
- 8 [*Note:* because the language linkage is part of a function type, when a pointer to C function (for example) is dereferenced, the function to which it refers is considered a C function. *end note*]
- 9 Linkage from C++ to objects defined in other languages and to objects defined in C++ from other languages is implementation-defined and language-dependent. Only where the object layout strategies of two language implementations are similar enough can such linkage be achieved.

Chapter 8 Declarators

[dcl.decl]

1 A declarator declares a single object, function, or type, within a declaration. The *init-declarator-list* appearing in a declaration is a comma-separated sequence of declarators, each of which can have an initializer.

```
init-declarator-list:
    init-declarator
    init-declarator-list , init-declarator
init-declarator:
    declarator initializer<sub>opt</sub>
```

- The two components of a *declaration* are the specifiers (*decl-specifier-seq*; 7.1) and the declarators (*init-declarator-list*). The specifiers indicate the type, storage class or other properties of the objects, functions or typedefs being declared. The declarators specify the names of these objects, functions or typedefs, and (optionally) modify the type of the specifiers with operators such as * (pointer to) and () (function returning). Initial values can also be specified in a declarator; initializers are discussed in 8.5 and 12.6.
- 3 Each *init-declarator* in a declaration is analyzed separately as if it was in a declaration by itself. 85)
- 4 Declarators have the syntax

```
declarator:
direct-declarator
ptr-operator declarator
```

```
85) A declaration with several declarators is usually equivalent to the corresponding sequence of declarations each with a single declarator. That is T D1, D2, ... Dn; is usually equivalent to T D1; T D2; ... T Dn; where T is a decl-specifier-seq and each Di is an init-declarator. The exception occurs when a name introduced by one of the declarators hides a type name used by the dcl-specifiers, so that when the same dcl-specifiers are used in a subsequent declaration, they do not have the same meaning, as in struct S ...; S S, T; // declare two instances of struct S which is not equivalent to struct S ...; S S; S T; // error
```

8.1 Type names Declarators 168

```
direct-declarator:
       declarator-id
       direct-declarator (parameter-declaration-clause)
                cv-qualifier-seq<sub>opt</sub> ref-qualifier<sub>opt</sub> exception-specification<sub>opt</sub>
        direct-declarator ( parameter-declaration-clause )
                cv-qualifier-seq<sub>opt</sub> ref-qualifier<sub>opt</sub> exception-specification<sub>opt</sub> -> type-id
       direct-declarator [constant-expression<sub>opt</sub>]
        ( declarator )
ptr-operator:
       * cv-qualifier-seq<sub>opt</sub>
        &
       &&
        :: opt nested-name-specifier * cv-qualifier-seqopt
cv-qualifier-seq:
       cv-qualifier cv-qualifier-seq<sub>opt</sub>
cv-qualifier:
       const
        volatile
ref-qualifier:
        &&
declarator-id:
        ... opt id-expression
        ::_{opt} nested-name-specifier_{opt} class-name
```

A *class-name* has special meaning in a declaration of the class of that name and when qualified by that name using the scope resolution operator :: (5.1, 12.1, 12.4).

8.1 Type names [dcl.name]

To specify type conversions explicitly, and as an argument of sizeof, alignof, new, or typeid, the name of a type shall be specified. This can be done with a *type-id*, which is syntactically a declaration for an object or function of that type that omits the name of the object or function.

```
type-id:
    type-specifier-seq abstract-declarator<sub>opt</sub>

type-specifier-seq:
    type-specifier-type-specifier-seq<sub>opt</sub>

abstract-declarator:
    ptr-operator abstract-declarator<sub>opt</sub>
    direct-abstract-declarator
    . . .
```

```
direct-abstract-declarator:
    direct-abstract-declaratoropt (parameter-declaration-clause)
        cv-qualifier-seqopt ref-qualifieropt exception-specificationopt

        direct-abstract-declaratoropt (parameter-declaration-clause)
        cv-qualifier-seqopt ref-qualifieropt exception-specificationopt -> type-id

        direct-abstract-declaratoropt [constant-expressionopt]
        (abstract-declarator)
```

It is possible to identify uniquely the location in the *abstract-declarator* where the identifier would appear if the construction were a declarator in a declaration. The named type is then the same as the type of the hypothetical identifier. [*Example*:

name respectively the types "int," "pointer to int," "array of 3 pointers to int," "pointer to array of 3 int," "function of (no parameters) returning pointer to int," and "pointer to a function of (double) returning int." — end example]

A type can also be named (often more easily) by using a typedef (7.1.3).

8.2 Ambiguity resolution

[dcl.ambig.res]

The ambiguity arising from the similarity between a function-style cast and a declaration mentioned in 6.8 can also occur in the context of a declaration. In that context, the choice is between a function declaration with a redundant set of parentheses around a parameter name and an object declaration with a function-style cast as the initializer. Just as for the ambiguities mentioned in 6.8, the resolution is to consider any construct that could possibly be a declaration a declaration. [*Note:* a declaration can be explicitly disambiguated by a nonfunction-style cast, by an = to indicate initialization or by removing the redundant parentheses around the parameter name. — end note] [Example:

- The ambiguity arising from the similarity between a function-style cast and a *type-id* can occur in different contexts. The ambiguity appears as a choice between a function-style cast expression and a declaration of a type. The resolution is that any construct that could possibly be a *type-id* in its syntactic context shall be considered a *type-id*.
- 3 [Example:

— end example]

```
#include <cstddef>
     char *p;
     void *operator new(std::size_t, int);
     void foo() {
       const int x = 63;
       new (int(*p)) int;
                                         // new-placement expression
                                        // new type-id
       new (int(*[x]));
4 For another example,
     template <class T>
     struct S {
       T *p;
     };
     S<int()>x;
                                         // type-id
     S<int(1)> y;
                                         // expression (ill-formed)
5 For another example,
     void foo() {
       sizeof(int(1));
                                         // expression
       sizeof(int());
                                         // type-id (ill-formed)
6 For another example,
     void foo() {
                                         // expression
        (int(1));
                                         // type-id (ill-formed)
        (int())1;
   — end example ]
```

Another ambiguity arises in a *parameter-declaration-clause* of a function declaration, or in a *type-id* that is the operand of a sizeof or typeid operator, when a *type-name* is nested in parentheses. In this case, the choice is between the declaration of a parameter of type pointer to function and the declaration of a parameter with redundant parentheses around the *declarator-id*. The resolution is to consider the *type-name* as a *simple-type-specifier* rather than a *declarator-id*. [Example:

For another example,

8.3 Meaning of declarators

[dcl.meaning]

- A list of declarators appears after an optional (clause 7) decl-specifier-seq (7.1). Each declarator contains exactly one declarator-id; it names the identifier that is declared. An unqualified-id occurring in a declarator-id shall be a simple identifier except for the declaration of some special functions (12.3, 12.4, 13.5) and for the declaration of template specializations or partial specializations (14.7). A declarator-id shall not be qualified except for the definition of a member function (9.3) or static data member (9.4) outside of its class, the definition or explicit instantiation of a function or variable member of a namespace outside of its namespace, or the definition of a previously declared explicit specialization outside of its namespace, or the declaration of a friend function that is a member of another class or namespace (11.4). When the declarator-id is qualified, the declaration shall refer to a previously declared member of the class or namespace to which the qualifier refers (or of an inline namespace within that scope (7.3.1)), and the member shall not have been introduced by a using-declaration in the scope of the class or namespace nominated by the nested-name-specifier of the declarator-id. [Note: if the qualifier is the global:: scope resolution operator, the declarator-id refers to a name declared in the global namespace scope. —end note]
- 2 An auto, A static, extern, register, mutable, friend, inline, virtual, or typedef specifier applies directly to each *declarator-id* in an *init-declarator-list*; the type specified for each *declarator-id* depends on both the *decl-specifier-seq* and its *declarator*.
- 3 Thus, a declaration of a particular identifier has the form

T D

where T is a *decl-specifier-seq* and D is a declarator. Following is a recursive procedure for determining the type specified for the contained *declarator-id* by such a declaration.

4 First, the decl-specifier-seq determines a type. In a declaration

T D

the *decl-specifier-seq* T determines the type T. [*Example:* in the declaration int unsigned i;

the type specifiers int unsigned determine the type "unsigned int" (7.1.6.2). — end example

- 5 In a declaration T D where D is an unadorned identifier the type of this identifier is "T."
- 6 In a declaration T D where D has the form

(DI)

the type of the contained declarator-id is the same as that of the contained declarator-id in the declaration

T D1

Parentheses do not alter the type of the embedded *declarator-id*, but they can alter the binding of complex declarators.

8.3.1 Pointers [dcl.ptr]

In a declaration T D where D has the form

```
* cv-qualifier-seqopt D1
```

and the type of the identifier in the declaration T D1 is "derived-declarator-type-list T," then the type of the identifier of D is "derived-declarator-type-list cv-qualifier-seq pointer to T." The cv-qualifiers apply to the pointer and not to the object pointed to.

2 [Example: the declarations

```
const int ci = 10, *pc = &ci, *const cpc = pc, **ppc;
int i, *p, *const cp = &i;
```

declare ci, a constant integer; pc, a pointer to a constant integer; cpc, a constant pointer to a constant integer; ppc, a pointer to a pointer to a constant integer; i, an integer; p, a pointer to integer; and cp, a constant pointer to integer. The value of ci, cpc, and cp cannot be changed after initialization. The value of pc can be changed, and so can the object pointed to by cp. Examples of some correct operations are

```
i = ci;
*cp = ci;
pc++;
pc = cpc;
pc = p;
ppc = &pc;
```

Examples of ill-formed operations are

```
ci = 1;  // error
ci++;  // error
*pc = 2;  // error
cp = &ci;  // error
cpc++;  // error
p = pc;  // error
ppc = &p;  // error
```

Each is unacceptable because it would either change the value of an object declared const or allow it to be changed through a cv-unqualified pointer later, for example:

3 See also 5.17 and 8.5.

4 [*Note*: there are no pointers to references; see 8.3.2. Since the address of a bit-field (9.6) cannot be taken, a pointer can never point to a bit-field. — *end note*]

8.3.2 References [dcl.ref]

In a declaration T D where D has either of the forms

```
& D1
&& D1
```

and the type of the identifier in the declaration T D1 is "derived-declarator-type-list T," then the type of the identifier of D is "derived-declarator-type-list reference to T." Cv-qualified references are ill-formed except when the cv-qualifiers are introduced through the use of a typedef (7.1.3) or of a template type argument (14.3), in which case the cv-qualifiers are ignored. [Example:

```
typedef int& A;
const A aref = 3;  //ill-formed; non-const reference initialized with rvalue
```

The type of aref is "reference to int", not "const reference to int". — end example] [Note: a reference can be thought of as a name of an object. — end note] A declarator that specifies the type "reference to cv void" is ill-formed.

- A reference type that is declared using & is called an *lvalue reference*, and a reference type that is declared using & is called an *rvalue reference*. Lvalue references and rvalue references are distinct types. Except where explicitly noted, they are semantically equivalent and commonly referred to as references.
- 3 [Example:

```
void f(double& a) { a += 3.14; }
// ...
double d = 0;
f(d);
```

declares a to be a reference parameter of f so the call f(d) will add 3.14 to d.

```
int v[20];
// ...
int& g(int i) { return v[i]; }
// ...
g(3) = 7;
```

declares the function g() to return a reference to an integer so g(3)=7 will assign 7 to the fourth element of the array v. For another example,

```
struct link {
    link* next;
};
link* first;

void h(link*& p) {  // p is a reference to pointer
    p->next = first;
    first = p;
```

```
p = 0;
}

void k() {
    link* q = new link;
    h(q);
}
```

declares p to be a reference to a pointer to link so h(q) will leave q with the value zero. See also 8.5.3. —end example

- 4 It is unspecified whether or not a reference requires storage (3.7).
- There shall be no references to references, no arrays of references, and no pointers to references. The declaration of a reference shall contain an *initializer* (8.5.3) except when the declaration contains an explicit extern specifier (7.1.1), is a class member (9.2) declaration within a class definition, or is the declaration of a parameter or a return type (8.3.5); see 3.1. A reference shall be initialized to refer to a valid object or function. [*Note:* in particular, a null reference cannot exist in a well-defined program, because the only way to create such a reference would be to bind it to the "object" obtained by dereferencing a null pointer, which causes undefined behavior. As described in 9.6, a reference cannot be bound directly to a bit-field. *end note*]

8.3.3 Pointers to members [dcl.mptr]

In a declaration T D where D has the form

```
::_{opt} nested-name-specifier * cv-qualifier-seq_{opt} D1
```

and the *nested-name-specifier* names a class, and the type of the identifier in the declaration T D1 is "derived-declarator-type-list T," then the type of the identifier of D is "derived-declarator-type-list cv-qualifier-seq pointer to member of class nested-name-specifier of type T."

2 [Example:

```
struct X {
   void f(int);
   int a;
};
struct Y;

int X::* pmi = &X::a;
void (X::* pmf)(int) = &X::f;
double X::* pmd;
char Y::* pmc;
```

declares pmi, pmf, pmd and pmc to be a pointer to a member of X of type int, a pointer to a member of X of type void(int), a pointer to a member of X of type double and a pointer to a member of Y of type char respectively. The declaration of pmd is well-formed even though X has no members of type double. Similarly, the declaration of pmc is well-formed even though Y is an incomplete type. pmi and pmf can be used like this:

```
X obj;
// ...
obj.*pmi = 7;  // assign 7 to an integer
```

```
// member of obj
(obj.*pmf)(7); // call a function member of obj
// with the argument 7
```

— end example]

A pointer to member shall not point to a static member of a class (9.4), a member with reference type, or "cv void." [Note: see also 5.3 and 5.5. The type "pointer to member" is distinct from the type "pointer", that is, a pointer to member is declared only by the pointer to member declarator syntax, and never by the pointer declarator syntax. There is no "reference-to-member" type in C++. —end note]

8.3.4 Arrays [dcl.array]

In a declaration T D where D has the form

```
D1 [constant-expression<sub>opt</sub>]
```

and the type of the identifier in the declaration T D1 is "derived-declarator-type-list T," then the type of the identifier of D is an array type; if the type of the identifier of D contains the auto type deduction type-specifier, the program is ill-formed. T is called the array element type; this type shall not be a reference type, the (possibly cv-qualified) type void, a function type or an abstract class type. If the constant-expression (5.19) is present, it shall be an integral constant expression and its value shall be greater than zero. The constant expression specifies the bound of (number of elements in) the array. If the value of the constant expression is N, the array has N elements numbered 0 to N-1, and the type of the identifier of D is "derived-declarator-type-list array of N T." An object of array type contains a contiguously allocated non-empty set of N subobjects of type T. If the constant expression is omitted, the type of the identifier of D is "derived-declarator-type-list array of unknown bound of T," see 3.9. Any type of the form "cv-qualifier-seq array of N T" is adjusted to "array of N cv-qualifier-seq T," and similarly for "array of unknown bound of T." [Example:

```
typedef int A[5], AA[2][3];
typedef const A CA;  // type is "array of 5 const int"
typedef const AA CAA;  // type is "array of 2 array of 3 const int"

—end example][Note: an "array of N cv-qualifier-seq T" has cv-qualified type; see 3.9.3. —end note]
```

- 2 An array can be constructed from one of the fundamental types (except void), from a pointer, from a pointer to member, from a class, from an enumeration type, or from another array.
- When several "array of" specifications are adjacent, a multidimensional array is created; the constant expressions that specify the bounds of the arrays can be omitted only for the first member of the sequence. [Note: this elision is useful for function parameters of array types, and when the array is external and the definition, which allocates storage, is given elsewhere. —end note] The first constant-expression can also be omitted when the declarator is followed by an initializer (8.5). In this case the bound is calculated from the number of initial elements (say, N) supplied (8.5.1), and the type of the identifier of D is "array of N T."
- 4 [Example:

```
float fa[17], *afp[17];
```

declares an array of float numbers and an array of pointers to float numbers. For another example,

```
static int x3d[3][5][7];
```

declares a static three-dimensional array of integers, with rank $3 \times 5 \times 7$. In complete detail, x3d is an array of three items; each item is an array of five arrays; each of the latter arrays is an array of seven integers. Any of the expressions x3d, x3d[i], x3d[i][j], x3d[i][j][k] can reasonably appear in an expression. — end example]

- 5 [*Note*: conversions affecting lvalues of array type are described in 4.2. Objects of array types cannot be modified, see 3.10. end note]
- 6 Except where it has been declared for a class (13.5.5), the subscript operator [] is interpreted in such a way that E1 [E2] is identical to *((E1)+(E2)). Because of the conversion rules that apply to +, if E1 is an array and E2 an integer, then E1 [E2] refers to the E2-th member of E1. Therefore, despite its asymmetric appearance, subscripting is a commutative operation.
- A consistent rule is followed for multidimensional arrays. If E is an *n*-dimensional array of rank $i \times j \times ... \times k$, then E appearing in an expression is converted to a pointer to an (n-1)-dimensional array with rank $j \times ... \times k$. If the * operator, either explicitly or implicitly as a result of subscripting, is applied to this pointer, the result is the pointed-to (n-1)-dimensional array, which itself is immediately converted into a pointer.
- 8 [Example: consider

```
int x[3][5];
```

Here x is a 3×5 array of integers. When x appears in an expression, it is converted to a pointer to (the first of three) five-membered arrays of integers. In the expression x[i] which is equivalent to *(x+i), x is first converted to a pointer as described; then x+i is converted to the type of x, which involves multiplying i by the length of the object to which the pointer points, namely five integer objects. The results are added and indirection applied to yield an array (of five integers), which in turn is converted to a pointer to the first of the integers. If there is another subscript the same argument applies again; this time the result is an integer. — end example]

9 [*Note:* it follows from all this that arrays in C++ are stored row-wise (last subscript varies fastest) and that the first subscript in the declaration helps determine the amount of storage consumed by an array but plays no other part in subscript calculations. — end note]

8.3.5 Functions [dcl.fct]

- In a declaration T D where D has the form
 - D1 (parameter-declaration-clause) cv-qualifier-seq_{opt} ref-qualifier_{opt} exception-specification_{opt}

and the type of the contained *declarator-id* in the declaration T D1 is "*derived-declarator-type-list* T," the type of the *declarator-id* in D is "*derived-declarator-type-list* function of (*parameter-declaration-clause*) *cv-qualifier-seq*_{opt} ref-qualifier_{opt} returning T."; a type of this form is a *function type*⁸⁶)

2 In a declaration T D where D has the form

D1 (parameter-declaration-clause) cv-qualifier-seq $_{opt}$ ref-qualifier $_{opt}$ exception-specification $_{opt}$ \rightarrow type-id

and the type of the contained *declarator-id* in the declaration T D1 is "derived-declarator-type-list T," T shall be the single type-specifier auto and the derived-declarator-type-list shall be empty. Then the type of the declarator-id in D is

⁸⁶⁾ As indicated by the syntax, cv-qualifiers are a significant component in function return types.

"function of (parameter-declaration-clause) cv-qualifier-seq_{opt} ref-qualifier_{opt} returning type-id." Such a function type has a late-specified return type.

The *type-id* in this form includes the longest possible sequence of *abstract-declarators*. [*Note:* This resolves the ambiguous binding of array and function declarators. [*Example:*

```
—end example]—end note]
```

4 A type of either form is a *function type*. 87)

```
parameter-declaration-clause:
    parameter-declaration-list<sub>opt</sub> ...opt
    parameter-declaration-list , ...

parameter-declaration-list:
    parameter-declaration
    parameter-declaration
    parameter-declaration-list , parameter-declaration

parameter-declaration:
    decl-specifier-seq declarator
    decl-specifier-seq declarator = assignment-expression
    decl-specifier-seq abstract-declarator<sub>opt</sub>
    decl-specifier-seq abstract-declarator<sub>opt</sub> = assignment-expression
```

The parameter-declaration-clause determines the arguments that can be specified, and their processing, when the function is called. [Note: the parameter-declaration-clause is used to convert the arguments specified on the function call; see 5.2.2. —end note] If the parameter-declaration-clause is empty, the function takes no arguments. The parameter list (void) is equivalent to the empty parameter list. Except for this special case, void shall not be a parameter type (though types derived from void, such as void*, can). If the parameter-declaration-clause terminates with an ellipsis or a function parameter pack (14.5.3), the number of arguments shall be equal to or greater than the number of parameters that do not have a default argument and are not function parameter packs. Where syntactically correct and where "..." is not part of an abstract-declarator, ", ..." is synonymous with "...". [Example: the declaration

```
int printf(const char*, ...);
```

declares a function that can be called with varying numbers and types of arguments.

```
printf("hello world");
printf("a=%d b=%d", a, b);
```

However, the first argument must be of a type that can be converted to a const char* — end example] [Note: the standard header <cstdarg> contains a mechanism for accessing arguments passed using the ellipsis (see 5.2.2 and 18.8). — end note]

A single name can be used for several different functions in a single scope; this is function overloading (clause 13). All declarations for a function shall agree exactly in both the return type and the parameter-type-list. The type of a function is determined using the following rules. The type of each parameter (including function parameter packs) is determined from its own *decl-specifier-seq* and *declarator*. After determining the type of each parameter, any parameter of type

⁸⁷⁾As indicated by syntax, cv-qualifiers are a signficant component in function return types.

"array of T" or "function returning T" is adjusted to be "pointer to T" or "pointer to function returning T," respectively. After producing the list of parameter types, several transformations take place upon these types to determine the function type. Any *cv-qualifier* modifying a parameter type is deleted. [*Example*: the type void(*)(const int) becomes void(*)(int) — *end example*] Such *cv-qualifiers* affect only the definition of the parameter within the body of the function; they do not affect the function type. If a *storage-class-specifier* modifies a parameter type, the specifier is deleted. [*Example*: register char* becomes char* — *end example*] Such *storage-class-specifiers* affect only the definition of the parameter within the body of the function; they do not affect the function type. The resulting list of transformed parameter types and the presence or absence of the ellipsis or a function parameter pack is the function's *parameter-type-list*.

A *cv-qualifier-seq* shall only be part of the function type for a non-static member function, the function type to which a pointer to member refers, or the top-level function type of a function typedef declaration. The effect of a *cv-qualifier-seq* in a function declarator is not the same as adding cv-qualification on top of the function type. In the latter case, the cv-qualifiers are ignored. [*Example:*

—end example] A ref-qualifier shall only be part of the function type for a non-static member function, the function type to which a pointer to member refers, or the top-level function type of a function typedef declaration. The return type, the parameter-type-list, the ref-qualifier, and the cv-qualifier-seq, but not the default arguments (8.3.6) or the exception specification (15.4), are part of the function type. [Note: function types are checked during the assignments and initializations of pointer-to-functions, reference-to-functions, and pointer-to-member-functions. —end note]

8 [Example: the declaration

```
int fseek(FILE*, long, int);
```

declares a function taking three arguments of the specified types, and returning int (7.1.6). — end example

- If the type of a parameter includes a type of the form "pointer to array of unknown bound of T" or "reference to array of unknown bound of T," the program is ill-formed. Functions shall not have a return type of type array or function, although they may have a return type of type pointer or reference to such things. There shall be no arrays of functions, although there can be arrays of pointers to functions. Types shall not be defined in return or parameter types. The type of a parameter or the return type for a function definition shall not be an incomplete class type (possibly cv-qualified) unless the function definition is nested within the *member-specification* for that class (including definitions in nested classes defined within the class).
- 10 A typedef of function type may be used to declare a function but shall not be used to define a function (8.4). [Example:

⁸⁸⁾ This excludes parameters of type "ptr-arr-seq T2" where T2 is "pointer to array of unknown bound of T" and where ptr-arr-seq means any sequence of "pointer to" and "array of" derived declarator types. This exclusion applies to the parameters of the function, and if a parameter is a pointer to function or pointer to member function then to its parameters also, etc.

—end example] A typedef of a function type whose declarator includes a cv-qualifier-seq shall be used only to declare the function type for a non-static member function, to declare the function type to which a pointer to member refers, or to declare the top-level function type of another function typedef declaration. [Example:

- An identifier can optionally be provided as a parameter name; if present in a function definition (8.4), it names a parameter (sometimes called "formal argument"). [*Note:* in particular, parameter names are also optional in function definitions and names used for a parameter in different declarations and the definition of a function need not be the same. If a parameter name is present in a function declaration that is not a definition, it cannot be used outside of the *parameter-declaration-clause* since it goes out of scope at the end of the function declarator (3.3). *end note*]
- 12 [Example: the declaration

```
int i,
    *pi,
    f(),
    *fpi(int),
    (*pif)(const char*, const char*),
    (*fpif(int))(int);
```

declares an integer i, a pointer pi to an integer, a function f taking no arguments and returning an integer, a function fpi taking an integer argument and returning a pointer to an integer, a pointer pif to a function which takes two pointers to constant characters and returns an integer, a function fpif taking an integer argument and returning a pointer to a function that takes an integer argument and returns an integer. It is especially useful to compare fpi and pif. The binding of *fpi(int) is *(fpi(int)), so the declaration suggests, and the same construction in an expression requires, the calling of a function fpi, and then using indirection through the (pointer) result to yield an integer. In the declarator (*pif)(const char*, const char*), the extra parentheses are necessary to indicate that indirection through a pointer to a function yields a function, which is then called. —end example] [Note: typedefs and late-specified return types are sometimes convenient when the return type of a function is complex. For example, the function fpif above could have been declared

```
typedef int IFUNC(int);
IFUNC* fpif(int);
or
auto fpif(int)->int(*)(int)
```

A late-specified return type is most useful for a type that would be more complicated to specify before the declarator-id:

```
template <class T, class U> auto add(T t, U u) -> decltype(t + u);
```

rather than

```
template <class T, class U> decltype((*(T*)0) + (*(U*)0)) add(T t, U u); — end note]
```

A declarator-id or abstract-declarator containing an ellipsis shall only be used in a parameter-declaration. Such a parameter-declaration is a parameter pack (14.5.3). When it is part of a parameter-declaration-clause, the parameter pack is a function parameter pack (14.5.3). [Note: Otherwise, the parameter-declaration is part of a template-parameter-list and the parameter pack is a template parameter pack; see 14.1. —end note] A function parameter pack, if present, shall occur at the end of the parameter-declaration-list. The type T of the declarator-id of the function parameter pack shall contain a template parameter pack; each template parameter pack in T is expanded by the function parameter pack. [Example:

```
template<typename... T> void f(T (* ...t)(int, int);
int add(int, int);
float subtract(int, int);

void g() {
  f(add, subtract);
}

—end example]
```

There is a syntactic ambiguity when an ellipsis occurs at the end of a *parameter-declaration-clause* without a preceding comma. In this case, the ellipsis is parsed as part of the *abstract-declarator* if the type of the parameter names a template parameter pack that has not been expanded; otherwise, it is parsed as part of the *parameter-declaration-clause*.⁸⁹⁾

8.3.6 Default arguments

[dcl.fct.default]

- If an expression is specified in a parameter declaration this expression is used as a default argument. Default arguments will be used in calls where trailing arguments are missing.
- 2 [Example: the declaration

```
void point(int = 3, int = 4);
```

declares a function that can be called with zero, one, or two arguments of type int. It can be called in any of these ways: point(1,2); point(1); point();

The last two calls are equivalent to point (1,4) and point (3,4), respectively. — end example]

- 3 A default argument expression shall be specified only in the *parameter-declaration-clause* of a function declaration or in a *template-parameter* (14.1). It shall not be specified for a parameter pack. If it is specified in a *parameter-declaration-clause*, it shall not occur within a *declarator* or *abstract-declarator* of a *parameter-declaration*. ⁹⁰⁾
- For non-template functions, default arguments can be added in later declarations of a function in the same scope. Declarations in different scopes have completely distinct sets of default arguments. That is, declarations in inner scopes

⁸⁹⁾One can explicitly disambiguate the parse either by introducing a comma (so the ellipsis will be parsed as part of the *parameter-declaration-clause*) or by introducing a name for the parameter (so the ellipsis will be parsed as part of the *declarator-id*).

⁹⁰⁾ This means that default arguments cannot appear, for example, in declarations of pointers to functions, references to functions, or typedef declarations.

do not acquire default arguments from declarations in outer scopes, and vice versa. In a given function declaration, all parameters subsequent to a parameter with a default argument shall have default arguments supplied in this or previous declarations. A default argument shall not be redefined by a later declaration (not even to the same value). [Example:

```
void g(int = 0, ...);
                                     // OK, ellipsis is not a parameter so it can follow
                                     // a parameter with a default argument
void f(int, int);
void f(int, int = 7);
void h() {
  f(3);
                                     // OK, calls f(3, 7)
  void f(int = 1, int);
                                     // error: does not use default
                                     // from surrounding scope
}
void m() {
  void f(int, int);
                                     // has no defaults
  f(4);
                                     // error: wrong number of arguments
  void f(int, int = 5);
                                     // OK
  f(4);
                                     //OK, calls f(4, 5);
                                     // error: cannot redefine, even to
  void f(int, int = 5);
                                     // same value
}
void n() {
                                     // OK, calls f(6, 7)
  f(6);
}
```

- —end example] For a given inline function defined in different translation units, the accumulated sets of default arguments at the end of the translation units shall be the same; see 3.2. If a friend declaration specifies a default argument expression, that declaration shall be a definition and shall be the only declaration of the function or function template in the translation unit.
- A default argument expression is implicitly converted (clause 4) to the parameter type. The default argument expression has the same semantic constraints as the initializer expression in a declaration of a variable of the parameter type, using the copy-initialization semantics (8.5). The names in the expression are bound, and the semantic constraints are checked, at the point where the default argument expression appears. Name lookup and checking of semantic constraints for default arguments in function templates and in member functions of class templates are performed as described in 14.7.1. [Example: in the following code, g will be called with the value f(2):

—end example] [Note: in member function declarations, names in default argument expressions are looked up as

described in 3.4.1. Access checking applies to names in default argument expressions as described in clause 11. — end note]

6 Except for member functions of class templates, the default arguments in a member function definition that appears outside of the class definition are added to the set of default arguments provided by the member function declaration in the class definition. Default arguments for a member function of a class template shall be specified on the initial declaration of the member function within the class template. [Example:

7 Local variables shall not be used in default argument expressions. [Example:

```
void f() {
  int i;
  extern void g(int x = i);  //error
  // ...
}
```

— end example]

8 The keyword this shall not be used in a default argument of a member function. [Example:

```
class A {
  void f(A* p = this) { }  //error
};
```

— end example]

Default arguments are evaluated each time the function is called. The order of evaluation of function arguments is unspecified. Consequently, parameters of a function shall not be used in default argument expressions, even if they are not evaluated. Parameters of a function declared before a default argument expression are in scope and can hide namespace and class member names. [Example:

—end example] Similarly, a non-static member shall not be used in a default argument expression, even if it is not evaluated, unless it appears as the id-expression of a class member access expression (5.2.5) or unless it is used to form a pointer to member (5.3.1). [Example: the declaration of X::mem1() in the following example is ill-formed because no object is supplied for the non-static member X::a used as an initializer.

The declaration of X::mem2() is meaningful, however, since no object is needed to access the static member X::b. Classes, objects, and members are described in clause 9. —end example] A default argument is not part of the type of a function. [Example:

```
int f(int = 0);

void h() {
   int j = f(1);
   int k = f();
   // OK, means f(0)
}

int (*p1)(int) = &f;
int (*p2)() = &f;
   // error: type mismatch
```

—end example] When a declaration of a function is introduced by way of a using-declaration (7.3.3), any default argument information associated with the declaration is made known as well. If the function is redeclared thereafter in the namespace with additional default arguments, the additional arguments are also known at any point following the redeclaration where the using-declaration is in scope.

A virtual function call (10.3) uses the default arguments in the declaration of the virtual function determined by the static type of the pointer or reference denoting the object. An overriding function in a derived class does not acquire default arguments from the function it overrides. [Example:

8.4 Function definitions Declarators 184

— end example]

8.4 Function definitions [dcl.fct.def]

Function definitions have the form

```
function-definition:

decl-specifier-seq_{opt} declarator function-body

decl-specifier-seq_{opt} declarator = default;

decl-specifier-seq_{opt} declarator = delete;

function-body:

ctor-initializer_{opt} compound-statement

function-try-block
```

Any informal reference to the body of a function should be interpreted as a reference to the non-terminal function-body.

2 The declarator in a function-definition shall have the form

```
D1 (parameter-declaration-clause) cv-qualifier-seq<sub>opt</sub> ref-qualifier<sub>opt</sub> exception-specification<sub>opt</sub>
```

as described in 8.3.5. A function shall be defined only in namespace or class scope.

3 [Example: a simple example of a complete function definition is

```
int max(int a, int b, int c) {
  int m = (a > b) ? a : b;
  return (m > c) ? m : c;
}
```

Here int is the decl-specifier-seq; max(int a, int b, int c) is the declarator; { /* ... */ } is the function-body.
— end example]

- 4 A ctor-initializer is used only in a constructor; see 12.1 and 12.6.
- 5 A *cv-qualifier-seq* or a *ref-qualifier* (or both) can be part of a non-static member function declaration, non-static member function definition, or pointer to member function only (8.3.5); see 9.3.2.
- 6 [Note: unused parameters need not be named. For example,

```
void print(int a, int) {
   std::printf("a = %d\n",a);
}
```

- end note]
- 7 In the *function-body*, a *function-local predefined variable* denotes a local object of static storage duration that is implicitly defined (see 3.3.2).
- 8 The function-local predefined variable __func__ is defined as if a definition of the form

```
static const char __func__[] = "function-name";
```

had been provided, where *function-name* is an implementation-defined string. It is unspecified whether such a variable has an address distinct from that of any other object in the program.⁹¹⁾

⁹¹⁾Implementations are permitted to provide additional predefined variables with names that are reserved to the implementation (17.4.3.2.2). If a predefined variable is not used (3.2), its string value need not be present in the program image.

185 Declarators 8.4 Function definitions

decl-specifier-seq_opt declarator = default ;

is called an *explicitly-defaulted* definition. Only special member functions may be explicitly defaulted, and the implementation shall define them as if they had implicit definitions (12.1, 12.4, 12.8). A special member function that would be implicitly defined as deleted shall not be explicitly defaulted. A special member function is *user-provided* if it is user-declared and not explicitly defaulted on its first declaration. A user-provided explicitly-defaulted function is defined at the point where it is explicitly defaulted. [*Note:* while an implicitly-declared special member function is inline (clause 12), an explicitly-defaulted definition may be non-inline. Non-inline definitions are user-provided, and hence non-trivial (12.1, 12.4, 12.8). This rule enables efficient execution and concise definition while enabling a stable binary interface to an evolving code base. — *end note*] [*Example:*

```
struct trivial {
   trivial() = default;
   trivial(const trivial&) = default;
   trivial& operator =(const trivial&) = default;
    ~trivial() = default;
 };
 struct nontrivial1 {
   nontrivial1();
 };
 nontrivial1::nontrivial1() = default;
                                                     // not inline
 struct nontrivial2 {
   nontrivial2();
 };
 inline nontrivial2::nontrivial2() = default;
                                                     // not first declaration
 struct nontrivial3 {
   virtual ~nontrivial3() = 0;
                                                     // virtual
 };
 inline nontrivial3::~nontrivial3() = default;
                                                    // not first declaration
— end example ]
```

10 A function definition of the form:

decl-specifier-seq $_{opt}$ declarator = delete ;

8.5 Initializers Declarators 186

is called a *deleted* definition. A function with a deleted definition is also called a *deleted function*. A deleted definition of a function shall be the first declaration of the function. [*Example*:

```
struct sometype {
  sometype();
};
sometype::sometype() = delete; // ill-formed; not first declaration
```

—end example] A deleted function is implicitly inline. [Note: the one-definition rule (3.2) applies to deleted definitions. —end note] A program that refers to a deleted function implicitly or explicitly, other than to declare it, is ill-formed. [Note: this includes calling the function implicitly or explicitly and forming a pointer or pointer-to-member to the function. It applies even for references in expressions that are not potentially-evaluated. If a function is overloaded, it is referenced only if the function is selected by overload resolution. —end note] [Example: One can enforce non-default initialization and non-integral initialization with

— end example] [Example: One can prevent use of a class in certain new expressions by using deleted definitions of a user-declared operator new for that class.

```
struct sometype {
  void *operator new(std::size_t) = delete;
  void *operator new[](std::size_t) = delete;
};
sometype *p = new sometype;  // error, deleted class operator new
sometype *p = new sometype[3];  // error, deleted class operator new[]
--- end example ]
```

8.5 Initializers [dcl.init]

A declarator can specify an initial value for the identifier being declared. The identifier designates an object or reference being initialized. The process of initialization described in the remainder of 8.5 applies also to initializations specified by other syntactic contexts, such as the initialization of function parameters with argument expressions (5.2.2) or the initialization of return values (6.6.3).

```
initializer:
    = initializer-clause
        ( expression-list )

initializer-clause:
        assignment-expression
        { initializer-list , opt }
        { }

initializer-list:
        initializer-clause . . . opt
        initializer-clause . . . opt
        initializer-list , initializer-clause . . . opt
        initializer-clause . . . . opt
        initializer-clause . . . opt
        initializer-clau
```

187 Declarators 8.5 Initializers

Automatic, register, static, and external variables of namespace scope can be initialized by arbitrary expressions involving literals and previously declared variables and functions. [Example:

```
int f(int);
int a = 2;
int b = f(a);
int c(b);
```

- 3 [Note: default argument expressions are more restricted; see 8.3.6.
- 4 The order of initialization of static objects is described in 3.6 and 6.7. end note]
- 5 To zero-initialize an object of type T means:
 - if T is std::nullptr_t, the object is set to the value of nullptr;
 - otherwise, if T is a scalar type (3.9), the object is set to the value 0 (zero), taken as an integral constant expression, converted to T:⁹²⁾
 - if T is a non-union class type, each non-static data member and each base-class subobject is zero-initialized;
 - if T is a union type, the object's first named data member⁹³⁾ is zero-initialized;
 - if T is an array type, each element is zero-initialized;
 - if T is a reference type, no initialization is performed.

To default-initialize an object of type T means:

- if T is a non-trivial class type (clause 9), the default constructor for T is called (and the initialization is ill-formed if T has no accessible default constructor);
- if T is an array type, each element is default-initialized;
- otherwise, the object is zero-initialized.

To value-initialize an object of type T means:

- if T is a class type (clause 9) with a user-provided constructor (12.1), then the default constructor for T is called (and the initialization is ill-formed if T has no accessible default constructor);
- if T is a non-union class type without a user-provided constructor, then every non-static data member and baseclass component of T is value-initialized;⁹⁴⁾
- if T is an array type, then each element is value-initialized;
- otherwise, the object is zero-initialized
- A program that calls for default-initialization or value-initialization of an entity of reference type is ill-formed. If T is a cv-qualified type, the cv-unqualified version of T is used for these definitions of zero-initialization, default-initialization, and value-initialization.

⁹²⁾As specified in 4.10, converting an integral constant expression whose value is 0 to a pointer type results in a null pointer value.

⁹³⁾ This member must not be static, by virtue of the requirements in 9.5.

⁹⁴⁾Value-initialization for such a class object may be implemented by zero-initializing the object and then calling the default constructor.

8.5 Initializers Declarators 188

7 Every object of static storage duration shall be zero-initialized at program startup before any other initialization takes place. [*Note:* in some cases, additional initialization is done later. — *end note*]

8 An object whose initializer is an empty set of parentheses, i.e., (), shall be value-initialized.

[Note: since () is not permitted by the syntax for initializer,

```
X a();
```

is not the declaration of an object of class X, but the declaration of a function taking no argument and returning an X. The form () is permitted in certain other initialization contexts (5.3.4, 5.2.3, 12.6.2). — end note]

- If no initializer is specified for an object, and the object is of (possibly cv-qualified) non-trivial class type (or array thereof), the object shall be default-initialized; if the object is of const-qualified type, the underlying class type shall have a user-provided default constructor. Otherwise, if no initializer is specified for a non-static object, the object and its subobjects, if any, have an indeterminate initial value⁹⁵⁾; if the object or any of its subobjects are of const-qualified type, the program is ill-formed.
- 10 An initializer for a static member is in the scope of the member's class. [Example:

- end example]
- The form of initialization (using parentheses or =) is generally insignificant, but does matter when the initializer or the entity being initialized has a class type; see below. A parenthesized initializer can be a list of expressions only when the entity being initialized has a class type.
- The initialization that occurs in argument passing, function return, throwing an exception (15.1), handling an exception (15.3), and brace-enclosed initializer lists (8.5.1) is called *copy-initialization* and is equivalent to the form

```
T x = a;
```

The initialization that occurs in new expressions (5.3.4), static_cast expressions (5.2.9), functional notation type conversions (5.2.3), and base and member initializers (12.6.2) is called *direct-initialization* and is equivalent to the form

```
T x(a);
```

14 If T is a scalar type, then a declaration of the form

```
T x = \{ a \};
```

is equivalent to

⁹⁵⁾ This does not apply to aggregate objects with automatic storage duration initialized with an incomplete brace-enclosed initializer-list; see 8.5.1.

189 Declarators 8.5 Initializers

```
T x = a;
```

15 The semantics of initializers are as follows. The *destination type* is the type of the object or reference being initialized and the *source type* is the type of the initializer expression. The source type is not defined when the initializer is brace-enclosed or when it is a parenthesized list of expressions.

- If the destination type is a reference type, see 8.5.3.
- If the destination type is an array of characters, an array of char16_t, an array of char32_t, or an array of wchar_t, and the initializer is a string literal, see 8.5.2.
- Otherwise, if the destination type is an array, see 8.5.1.
- If the destination type is a (possibly cv-qualified) class type:
 - If the class is an aggregate (8.5.1), and the initializer is a brace-enclosed list, see 8.5.1.
 - If the initialization is direct-initialization, or if it is copy-initialization where the cv-unqualified version of the source type is the same class as, or a derived class of, the class of the destination, constructors are considered. The applicable constructors are enumerated (13.3.1.3), and the best one is chosen through overload resolution (13.3). The constructor so selected is called to initialize the object, with the initializer expression(s) as its argument(s). If no constructor applies, or the overload resolution is ambiguous, the initialization is ill-formed.
 - Otherwise (i.e., for the remaining copy-initialization cases), user-defined conversion sequences that can convert from the source type to the destination type or (when a conversion function is used) to a derived class thereof are enumerated as described in 13.3.1.4, and the best one is chosen through overload resolution (13.3). If the conversion cannot be done or is ambiguous, the initialization is ill-formed. The function selected is called with the initializer expression as its argument; if the function is a constructor, the call initializes a temporary of the cv-unqualified version of the destination type. The temporary is an rvalue. The result of the call (which is the temporary for the constructor case) is then used to direct-initialize, according to the rules above, the object that is the destination of the copy-initialization. In certain cases, an implementation is permitted to eliminate the copying inherent in this direct-initialization by constructing the intermediate result directly into the object being initialized; see 12.2, 12.8.
- Otherwise, if the source type is a (possibly cv-qualified) class type, conversion functions are considered. The applicable conversion functions are enumerated (13.3.1.5), and the best one is chosen through overload resolution (13.3). The user-defined conversion so selected is called to convert the initializer expression into the object being initialized. If the conversion cannot be done or is ambiguous, the initialization is ill-formed.
- Otherwise, the initial value of the object being initialized is the (possibly converted) value of the initializer expression. Standard conversions (clause 4) will be used, if necessary, to convert the initializer expression to the cv-unqualified version of the destination type; no user-defined conversions are considered. If the conversion cannot be done, the initialization is ill-formed. [Note: an expression of type "cv1 T" can initialize an object of type "cv2 T" independently of the cv-qualifiers cv1 and cv2.

```
int a;
const int b = a;
int c = b;

—end note]
```

8.5 Initializers Declarators 190

An *initializer-clause* followed by an ellipsis is a pack expansion (14.5.3).

8.5.1 Aggregates [dcl.init.aggr]

1 An *aggregate* is an array or a class (clause 9) with no user-provided constructors (12.1), no private or protected non-static data members (clause 11), no base classes (clause 10), and no virtual functions (10.3).

When an aggregate is initialized the *initializer* can contain an *initializer-clause* consisting of a brace-enclosed, commaseparated list of *initializer-clause*s for the members of the aggregate, written in increasing subscript or member order. If the aggregate contains subaggregates, this rule applies recursively to the members of the subaggregate. [Example:

```
struct A {
   int x;
   struct B {
    int i;
    int j;
   } b;
} a = { 1, { 2, 3 } };
```

initializes a.x with 1, a.b.i with 2, a.b.j with 3. — end example]

- 3 An aggregate that is a class can also be initialized with a single expression not enclosed in braces, as described in 8.5.
- 4 An array of unknown size initialized with a brace-enclosed *initializer-list* containing n *initializer-clauses*, where n shall be greater than zero, is defined as having n elements (8.3.4). [Example:

```
int x[] = { 1, 3, 5 };
```

declares and initializes x as a one-dimensional array that has three elements since no size was specified and there are three initializers. — *end example*] An empty initializer list {} shall not be used as the *initializer-clause* for an array of unknown bound. 96)

5 Static data members and anonymous bit fields are not considered members of the class for purposes of aggregate initialization. [Example:

```
struct A {
   int i;
   static int s;
   int j;
   int :17;
   int k;
} a = { 1, 2, 3 };
```

Here, the second initializer 2 initializes a.j and not the static data member A::s, and the third initializer 3 initializes a.k and not the anonymous bit field before it. —end example]

6 An *initializer-list* is ill-formed if the number of *initializer-clauses* exceeds the number of members or elements to initialize. [*Example*:

```
char cv[4] = { 'a', 's', 'd', 'f', 0 };  // error
```

⁹⁶⁾ The syntax provides for empty *initializer-lists*, but nonetheless C++ does not have zero length arrays.

191 Declarators 8.5 Initializers

```
is ill-formed. — end example]
```

7 If there are fewer *initializer-clauses* in the list than there are members in the aggregate, then each member not explicitly initialized shall be value-initialized (8.5). [Example:

```
struct S { int a; char* b; int c; };
S ss = { 1, "asdf" };
```

initializes ss.a with 1, ss.b with "asdf", and ss.c with the value of an expression of the form int(), that is, 0.

—end example]

struct S { };
struct A {

8

S s; int i; } a = { { } , 3 };

If an aggregate class C contains a subaggregate member m that has no members for purposes of aggregate initialization, the *initializer-clause* for m shall not be omitted from an *initializer-list* for an object of type C unless the *initializer-clause*s for all members of C following m are also omitted. [Example:

```
struct S { } s;
struct A {
  S s1;
  int i1;
  S s2;
  int i2;
  S s3;
  int i3;
a = {
  { },
              // Required initialization
  Ο,
              // Required initialization
  s.
};
              // Initialization not required for A::s3 because A::i3 is also not initialized
```

— end example]

- 9 If an incomplete or empty initializer-list leaves a member of reference type uninitialized, the program is ill-formed.
- When initializing a multi-dimensional array, the *initializer-clauses* initialize the elements with the last (rightmost) index of the array varying the fastest (8.3.4). [*Example*:

8.5 Initializers Declarators 192

initializes the first column of y (regarded as a two-dimensional array) and leaves the rest zero. —end example]

Braces can be elided in an *initializer-list* as follows. If the *initializer-list* begins with a left brace, then the succeeding comma-separated list of *initializer-clauses* initializes the members of a subaggregate; it is erroneous for there to be more *initializer-clauses* than members. If, however, the *initializer-list* for a subaggregate does not begin with a left brace, then only enough *initializer-clauses* from the list are taken to initialize the members of the subaggregate; any remaining *initializer-clauses* are left to initialize the next member of the aggregate of which the current subaggregate is a member. [*Example:*

```
float y[4][3] = {
    { 1, 3, 5 },
    { 2, 4, 6 },
    { 3, 5, 7 },
};
```

is a completely-braced initialization: 1, 3, and 5 initialize the first row of the array y[0], namely y[0][0], y[0][1], and y[0][2]. Likewise the next two lines initialize y[1] and y[2]. The initializer ends early and therefore y[3]s elements are initialized as if explicitly initialized with an expression of the form float(), that is, are initialized with 0.0. In the following example, braces in the *initializer-list* are elided; however the *initializer-list* has the same effect as the completely-braced *initializer-list* of the above example,

```
float y[4][3] = {
  1, 3, 5, 2, 4, 6, 3, 5, 7
};
```

The initializer for y begins with a left brace, but the one for y[0] does not, therefore three elements from the list are used. Likewise the next three are taken successively for y[1] and y[2]. — end example]

All implicit type conversions (clause 4) are considered when initializing the aggregate member with an assignment-expression. If the assignment-expression can initialize a member, the member is initialized. Otherwise, if the member is itself a subaggregate, brace elision is assumed and the assignment-expression is considered for the initialization of the first member of the subaggregate. [Note: As specified above, brace elision cannot apply to subaggregates with no members for purposes of aggregate initialization; an initializer-clause for the entire subobject is required. — end note]

[Example:

```
struct A {
   int i;
   operator int();
};
struct B {
   A a1, a2;
   int z;
};
A a;
B b = { 4, a, a };
```

Braces are elided around the *initializer-clause* for b.a1.i.b.a1.i is initialized with 4, b.a2 is initialized with a, b.z is initialized with whatever a.operator int() returns. — end example

193 Declarators 8.5 Initializers

13 [*Note*: An aggregate array or an aggregate class may contain members of a class type with a user-provided constructor (12.1). Initialization of these aggregate objects is described in 12.6.1. — end note

- When an aggregate with static storage duration is initialized with a brace-enclosed *initializer-list*, if all the member initializer expressions are constant expressions, and the aggregate is a trivial type, the initialization shall be done during the static phase of initialization (3.6.2); otherwise, it is unspecified whether the initialization of members with constant expressions takes place during the static phase or during the dynamic phase of initialization.
- When a union is initialized with a brace-enclosed initializer, the braces shall only contain an *initializer-clause* for the first member of the union. [*Example:*

— end example]

- 16 [*Note*: As described above, the braces around the *initializer-clause* for a union member can be omitted if the union is a member of another aggregate. *end note*]
- 17 The full-expressions in an *initializer-clause* are evaluated in the order in which they appear.

8.5.2 Character arrays

[dcl.init.string]

A char array (whether plain char, signed char, or unsigned char), char16_t array, char32_t array, or wchar_t array can be initialized by a *string-literal* (optionally enclosed in braces) with no prefix, with a u prefix, with a U prefix, or with an L prefix, respectively; successive characters of the *string-literal* initialize the members of the array. [*Example*:

```
char msg[] = "Syntax error on line %s\n";
```

shows a character array whose members are initialized with a *string-literal*. Note that because '\n' is a single character and because a trailing '\0' is appended, sizeof (msg) is 25. — *end example*]

2 There shall not be more initializers than there are array elements. [Example:

```
char cv[4] = "asdf"; // error
```

is ill-formed since there is no space for the implied trailing ' $\0$ '. — end example

8.5.3 References [dcl.init.ref]

A variable declared to be a T& or T&&, that is, "reference to type T" (8.3.2), shall be initialized by an object, or function, of type T or by an object that can be converted into a T. [Example:

8.5 Initializers Declarators 194

— end example]

- 2 A reference cannot be changed to refer to another object after initialization. Note that initialization of a reference is treated very differently from assignment to it. Argument passing (5.2.2) and function value return (6.6.3) are initializations.
- The initializer can be omitted for a reference only in a parameter declaration (8.3.5), in the declaration of a function return type, in the declaration of a class member within its class definition (9.2), and where the extern specifier is explicitly used. [Example:

- 4 Given types "cv1 T1" and "cv2 T2," "cv1 T1" is reference-related to "cv2 T2" if T1 is the same type as T2, or T1 is a base class of T2. "cv1 T1" is reference-compatible with "cv2 T2" if T1 is reference-related to T2 and cv1 is the same cv-qualification as, or greater cv-qualification than, cv2. For purposes of overload resolution, cases for which cv1 is greater cv-qualification than cv2 are identified as reference-compatible with added qualification (see 13.3.3.2). In all cases where the reference-related or reference-compatible relationship of two types is used to establish the validity of a reference binding, and T1 is a base class of T2, a program that necessitates such a binding is ill-formed if T1 is an inaccessible (clause 11) or ambiguous (10.2) base class of T2.
- 5 A reference to type "cvl T1" is initialized by an expression of type "cv2 T2" as follows:
 - If the initializer expression
 - is an Ivalue (but is not a bit-field), and "cv1 T1" is reference-compatible with "cv2 T2," or
 - has a class type (i.e., T2 is a class type) and can be implicitly converted to an Ivalue of type "cv3 T3," where "cv1 T1" is reference-compatible with "cv3 T3"⁹⁷) (this conversion is selected by enumerating the applicable conversion functions (13.3.1.6) and choosing the best one through overload resolution (13.3)),

then the reference is bound directly to the initializer expression lvalue in the first case, and the reference is bound to the lvalue result of the conversion in the second case. In these cases the reference is said to *bind directly* to the initializer expression. [*Note:* the usual lvalue-to-rvalue (4.1), array-to-pointer (4.2), and function-to-pointer (4.3) standard conversions are not needed, and therefore are suppressed, when such direct bindings to lvalues are done.

—end note]

[Example:

⁹⁷⁾ This requires a conversion function (12.3.2) returning a reference type.

195 Declarators 8.5 Initializers

— Otherwise, the reference shall be an Ivalue reference to a non-volatile const type (i.e., cv1 shall be const), or shall be an rvalue reference. [Example:

```
double& rd2 = 2.0;  // error: not an lvalue and reference not const
int i = 2;
double& rd3 = i;  // error: type mismatch and reference not const
double&& rd4 = i;  // OK: reference bound to temporary double
```

— end example]

— If the initializer expression is an rvalue, with T2 a class type, and "cv1 T1" is reference-compatible with "cv2 T2," the reference is bound to the object represented by the rvalue (see 3.10) or to a sub-object within that object.

[Example:

- end example]
- If the initializer expression is an rvalue, with T2 an array type, and "cv1 T1" is reference-compatible with "cv2 T2," the reference is bound to the object represented by the rvalue (see 3.10).
- Otherwise, a temporary of type "cvl T1" is created and initialized from the initializer expression using the rules for a non-reference copy initialization (8.5). The reference is then bound to the temporary. If T1 is reference-related to T2, cvl must be the same cv-qualification as, or greater cv-qualification than, cv2; otherwise, the program is ill-formed. [Example:

6 [Note: 12.2 describes the lifetime of temporaries bound to references. —end note]

8.5 Initializers Declarators 196

1 A class is a type. Its name becomes a *class-name* (9.1) within its scope.

```
class-name:
identifier
simple-template-id
```

Class-specifiers and *elaborated-type-specifiers* (7.1.6.3) are used to make *class-names*. An object of a class consists of a (possibly empty) sequence of members and base class objects.

```
class-specifier:
        class-head { member-specification<sub>opt</sub> }

class-head:
        class-key identifier<sub>opt</sub> base-clause<sub>opt</sub>
        class-key nested-name-specifier identifier base-clause<sub>opt</sub>
        class-key nested-name-specifier<sub>opt</sub> simple-template-id base-clause<sub>opt</sub>
        class-key:
        class
        struct
        union
```

A class-specifier where the class-head omits the optional identifier defines an unnamed class.

- A *class-name* is inserted into the scope in which it is declared immediately after the *class-name* is seen. The *class-name* is also inserted into the scope of the class itself; this is known as the *injected-class-name*. For purposes of access checking, the injected-class-name is treated as if it were a public member name. A *class-specifier* is commonly referred to as a class definition. A class is considered defined after the closing brace of its *class-specifier* has been seen even though its member functions are in general not yet defined.
- Complete objects and member subobjects of class type shall have nonzero size. [Note: class objects can be assigned, passed as arguments to functions, and returned by functions (except objects of classes for which copying has been restricted; see 12.8). Other plausible operators, such as equality comparison, can be defined by the user; see 13.5.

 end note]
- 4 A *union* is a class defined with the *class-key* union; it holds only one data member at a time (9.5). [*Note*: aggregates of class type are described in 8.5.1. *end note*]
- 5 A trivial class is a class that:
 - has a trivial default constructor (12.1),

⁹⁸⁾Base class subobjects are not so constrained.

- has a trivial copy constructor (12.8),
- has a trivial copy assignment operator (13.5.3, 12.8), and
- has a trivial destructor (12.4).

[Note: in particular, a trivial class does not have virtual functions or virtual base classes. — end note]

- 6 A standard-layout class is a class that:
 - has no non-static data members of type non-standard-layout class (or array of such types) or reference,
 - has no virtual functions (10.3) and no virtual base classes (10.1),
 - has the same access control (clause 11) for all non-static data members,
 - has no non-standard-layout base classes,
 - either has no non-static data members in the most-derived class and at most one base class with non-static data members, or has no base classes with non-static data members, and
 - has no base classes of the same type as the first non-static data member.⁹⁹⁾
- 7 A *standard-layout struct* is a standard-layout class defined with the *class-key* struct or the *class-key* class. A *standard-layout union* is a standard-layout class defined with the *class-key* union.
- 8 [*Note:* standard-layout classes are useful for communicating with code written in other programming languages. Their layout is specified in 9.2. *end note*]
- 9 A *POD struct* is a class that is both a trivial class and a standard-layout class, and has no non-static data members of type non-POD struct, non-POD union (or array of such types). Similarly, a *POD union* is a union that is both a trivial class and a standard layout class, and has no non-static data members of type non-POD struct, non-POD union (or array of such types). A *POD class* is a class that is either a POD struct or a POD union.

[Example:

```
struct N {
                        // neither trivial nor standard-layout
  int i;
  int j;
  virtual ~N();
};
struct T {
                        // trivial but not standard-layout
  int i;
private:
  int j;
struct SL {
                        // standard-layout but not trivial
  int i;
  int j;
  ~SL();
```

⁹⁹⁾This ensures that two subobjects that have the same class type and that belong to the same most-derived object are not allocated at the same address (5.10).

199 Classes 9.1 Class names

10 If a *class-head* contains a *nested-name-specifier*, the *class-specifier* shall refer to a class that was previously declared directly in the class or namespace to which the *nested-name-specifier* refers (i.e., neither inherited nor introduced by a *using-declaration*), and the *class-specifier* shall appear in a namespace enclosing the previous declaration.

9.1 Class names [class.name]

1 A class definition introduces a new type. [Example:

```
struct X { int a; };
struct Y { int a; };
X a1;
Y a2;
int a3;
```

declares three variables of three different types. This implies that

```
a1 = a2;  // error: Y assigned to X
a1 = a3;  // error: int assigned to X
```

are type mismatches, and that

```
int f(X);
int f(Y);
```

declare an overloaded (clause 13) function f() and not simply a single function f() twice. For the same reason,

```
struct S { int a; };
struct S { int a; };  // error, double definition
```

is ill-formed because it defines S twice. — end example]

A class declaration introduces the class name into the scope where it is declared and hides any class, object, function, or other declaration of that name in an enclosing scope (3.3). If a class name is declared in a scope where an object, function, or enumerator of the same name is also declared, then when both declarations are in scope, the class can be referred to only using an *elaborated-type-specifier* (3.4.4). [*Example:*

```
struct stat {
    // ...
};

stat gstat;

// use plain stat to
    // define variable
```

9.1 Class names Classes 200

—end example] A declaration consisting solely of class-key identifier; is either a redeclaration of the name in the current scope or a forward declaration of the identifier as a class name. It introduces the class name into the current scope. [Example:

— end example] [Note: Such declarations allow definition of classes that refer to each other. [Example:

```
class Vector;

class Matrix {
    // ...
    friend Vector operator*(const Matrix&, const Vector&);
};

class Vector {
    // ...
    friend Vector operator*(const Matrix&, const Vector&);
};
```

Declaration of friends is described in 11.4, operator functions in 13.5. — end example] — end note]

[Note: An elaborated-type-specifier (7.1.6.3) can also be used as a type-specifier as part of a declaration. It differs from a class declaration in that if a class of the elaborated name is in scope the elaborated name will refer to it. —end note [Example:

201 Classes 9.2 Class members

4 [Note: The declaration of a class name takes effect immediately after the *identifier* is seen in the class definition or *elaborated-type-specifier*. For example,

```
class A * A;
```

first specifies A to be the name of a class and then redefines it as the name of a pointer to an object of that class. This means that the elaborated form class A must be used to refer to the class. Such artistry with names can be confusing and is best avoided. — end note]

5 A typedef-name (7.1.3) that names a class type, or a cv-qualified version thereof, is also a class-name. If a typedef-name that names a cv-qualified class type is used where a class-name is required, the cv-qualifiers are ignored. A typedef-name shall not be used as the identifier in a class-head.

9.2 Class members [class.mem]

```
member-specification:
       member-declaration member-specification<sub>opt</sub>
       access-specifier: member-specification<sub>opt</sub>
member-declaration:
       decl-specifier-seq_{opt} member-declarator-list_{opt};
      function-definition; opt
       :: opt nested-name-specifier template opt unqualified-id;
       using-declaration
       static_assert-declaration
       template-declaration
member-declarator-list:
       member-declarator
       member-declarator-list, member-declarator
member-declarator:
      declarator pure-specifieropt
       declarator\ constant-initializer_{opt}
       identifier_{opt}: constant-expression
pure-specifier:
       = 0
constant-initializer:
       = constant-expression
```

- The *member-specification* in a class definition declares the full set of members of the class; no member can be added elsewhere. Members of a class are data members, member functions (9.3), nested types, and enumerators. Data members and member functions are static or non-static; see 9.4. Nested types are classes (9.1, 9.7) and enumerations (7.2) defined in the class, and arbitrary types declared as members by use of a typedef declaration (7.1.3). The enumerators of an enumeration (7.2) defined in the class are members of the class. Except when used to declare friends (11.4) or to introduce the name of a member of a base class into a derived class (7.3.3,11.3), *member-declarations* declare members of the class, and each such *member-declaration* shall declare at least one member name of the class. A member shall not be declared twice in the *member-specification*, except that a nested class or member class template can be declared and then later defined.
- A class is considered a completely-defined object type (3.9) (or complete type) at the closing } of the *class-specifier*. Within the class *member-specification*, the class is regarded as complete within function bodies, default arguments,

9.2 Class members Classes 202

exception-specifications (including such things in nested classes). Otherwise it is regarded as incomplete within its own class member-specification.

- 3 [*Note*: a single name can denote several function members provided their types are sufficiently different (clause 13).

 end note]
- 4 A member-declarator can contain a constant-initializer only if it declares a static member (9.4) of const type, see 9.4.2.
- 5 A member can be initialized using a constructor; see 12.1. [*Note:* see clause 12 for a description of constructors and other special member functions. *end note*]
- 6 A member shall not be declared to have automatic storage duration (auto, register) or with the extern or register storage-class-specifier.
- 7 The *decl-specifier-seq* is omitted in constructor, destructor, and conversion function declarations only. The *member-declarator-list* can be omitted only after a *class-specifier* or an *enum-specifier* or in a friend declaration (11.4). A *pure-specifier* shall be used only in the declaration of a virtual function (10.3).
- 8 Non-static (9.4) data members shall not have incomplete types. In particular, a class C shall not contain a non-static member of class C, but it can contain a pointer or reference to an object of class C.
- 9 [Note: See 5.1 for restrictions on the use of non-static data members and non-static member functions. —end note]
- 10 [*Note*: the type of a non-static member function is an ordinary function type, and the type of a non-static data member is an ordinary object type. There are no special member function types or data member types. *end note*]
- 11 [Example: A simple example of a class definition is

```
struct tnode {
  char tword[20];
  int count;
  tnode *left;
  tnode *right;
};
```

which contains an array of twenty characters, an integer, and two pointers to objects of the same type. Once this definition has been given, the declaration

```
tnode s, *sp;
```

declares s to be a tnode and sp to be a pointer to a tnode. With these declarations, sp->count refers to the count member of the object to which sp points; s.left refers to the left subtree pointer of the object s; and s.right->tword[0] refers to the initial character of the tword member of the right subtree of s. —end example]

- 12 Nonstatic data members of a (non-union) class with the same access control (clause 11) are allocated so that later members have higher addresses within a class object. The order of allocation of non-static data members with different access control is unspecified (11). Implementation alignment requirements might cause two adjacent members not to be allocated immediately after each other; so might requirements for space for managing virtual functions (10.3) and virtual base classes (10.1).
- 13 If T is the name of a class, then each of the following shall have a name different from T:
 - every static data member of class T;

203 Classes 9.3 Member functions

— every member function of class T [*Note:* this restriction does not apply to constructors, which do not have names (12.1) — end note];

- every member of class T that is itself a type;
- every enumerator of every member of class T that is an enumerated type; and
- every member of every anonymous union that is a member of class T.
- 14 In addition, if class T has a user-declared constructor (12.1), every non-static data member of class T shall have a name different from T.
- 15 Two standard-layout struct (clause 9) types are layout-compatible if they have the same number of non-static data members and corresponding non-static data members (in declaration order) have layout-compatible types (3.9).
- 16 Two standard-layout union (clause 9) types are layout-compatible if they have the same number of non-static data members and corresponding non-static data members (in any order) have layout-compatible types (3.9).
- If a standard-layout union contains two or more standard-layout structs that share a common initial sequence, and if the standard-layout union object currently contains one of these standard-layout structs, it is permitted to inspect the common initial part of any of them. Two standard-layout structs share a common initial sequence if corresponding members have layout-compatible types (and, for bit-fields, the same widths) for a sequence of one or more initial members.
- A pointer to a standard-layout struct object, suitably converted using a reinterpret_cast, points to its initial member (or if that member is a bit-field, then to the unit in which it resides) and vice versa. [Note: There might therefore be unnamed padding within a standard-layout struct object, but not at its beginning, as necessary to achieve appropriate alignment. —end note]

9.3 Member functions [class.mfct]

- 1 Functions declared in the definition of a class, excluding those declared with a friend specifier (11.4), are called member functions of that class. A member function may be declared static in which case it is a *static* member function of its class (9.4); otherwise it is a *non-static* member function of its class (9.3.1, 9.3.2).
- A member function may be defined (8.4) in its class definition, in which case it is an *inline* member function (7.1.2), or it may be defined outside of its class definition if it has already been declared but not defined in its class definition. A member function definition that appears outside of the class definition shall appear in a namespace scope enclosing the class definition. Except for member function definitions that appear outside of a class definition, and except for explicit specializations of member functions of class templates and member function templates (14.7) appearing outside of the class definition, a member function shall not be redeclared.
- An inline member function (whether static or non-static) may also be defined outside of its class definition provided either its declaration in the class definition or its definition outside of the class definition declares the function as inline. [Note: member functions of a class in namespace scope have external linkage. Member functions of a local class (9.8) have no linkage. See 3.5. —end note]
- 4 There shall be at most one definition of a non-inline member function in a program; no diagnostic is required. There may be more than one inline member function definition in a program. See 3.2 and 7.1.2.

9.3 Member functions Classes 204

If the definition of a member function is lexically outside its class definition, the member function name shall be qualified by its class name using the :: operator. [*Note:* a name used in a member function definition (that is, in the *parameter-declaration-clause* including the default arguments (8.3.6) or in the member function body) is looked up as described in 3.4. — end note] [Example:

```
struct X {
  typedef int T;
  static T count;
  void f(T);
};
void X::f(T t = count) { }
```

The member function f of class X is defined in global scope; the notation X::f specifies that the function f is a member of class X and in the scope of class X. In the function definition, the parameter type T refers to the typedef member T declared in class X and the default argument count refers to the static data member count declared in class X. — end example]

- 6 A static local variable in a member function always refers to the same object, whether or not the member function is inline.
- Member functions may be mentioned in friend declarations after their class has been defined.
- 8 Member functions of a local class shall be defined inline in their class definition, if they are defined at all.
- 9 [*Note:* a member function can be declared (but not defined) using a typedef for a function type. The resulting member function has exactly the same type as it would have if the function declarator were provided explicitly, see 8.3.5. For example,

9.3.1 Nonstatic member functions

Also see 14.3. — end note]

[class.mfct.non-static]

- A *non-static* member function may be called for an object of its class type, or for an object of a class derived (clause 10) from its class type, using the class member access syntax (5.2.5, 13.3.1.1). A non-static member function may also be called directly using the function call syntax (5.2.2, 13.3.1.1) from within the body of a member function of its class or of a class derived from its class.
- 2 If a non-static member function of a class X is called for an object that is not of type X, or of a type derived from X, the behavior is undefined.

205 Classes 9.3 Member functions

When an *id-expression* (5.1) that is not part of a class member access syntax (5.2.5) and not used to form a pointer to member (5.3.1) is used in the body of a non-static member function of class X, if name lookup (3.4.1) resolves the name in the *id-expression* to a non-static non-type member of some class C, the *id-expression* is transformed into a class member access expression (5.2.5) using (*this) (9.3.2) as the *postfix-expression* to the left of the . operator. [Note: if C is not X or a base class of X, the class member access expression is ill-formed. —end note] Similarly during name lookup, when an *unqualified-id* (5.1) used in the definition of a member function for class X resolves to a static member, an enumerator or a nested type of class X or of a base class of X, the *unqualified-id* is transformed into a *qualified-id* (5.1) in which the *nested-name-specifier* names the class of the member function. [Example:

```
struct tnode {
  char tword[20];
  int count;
  tnode *left;
  tnode *right;
  void set(char*, tnode* 1, tnode* r);
};
void tnode::set(char* w, tnode* 1, tnode* r) {
  count = strlen(w)+1;
  if (sizeof(tword)<=count)</pre>
      perror("tnode string too long");
  strcpy(tword,w);
  left = 1;
  right = r;
void f(tnode n1, tnode n2) {
  n1.set("abc",&n2,0);
  n2.set("def",0,0);
```

In the body of the member function tnode::set, the member names tword, count, left, and right refer to members of the object for which the function is called. Thus, in the call n1.set("abc",&n2,0), tword refers to n1.tword, and in the call n2.set("def",0,0), it refers to n2.tword. The functions strlen, perror, and strcpy are not members of the class tnode and should be declared elsewhere. -end example]

4 A non-static member function may be declared const, volatile, or const volatile. These *cv-qualifiers* affect the type of the this pointer (9.3.2). They also affect the function type (8.3.5) of the member function; a member function declared const is a *const* member function, a member function declared volatile is a *volatile* member function and a member function declared const volatile is a *const volatile* member function. [*Example*:

```
struct X {
  void g() const;
  void h() const volatile;
};
```

X:: g is a const member function and X:: h is a const volatile member function. — end example]

5 A non-static member function may be declared with a ref-qualifier (8.3.5); see 13.3.1.

¹⁰⁰⁾See, for example, <cstring> (21.5).

9.4 Static members Classes 206

6 A non-static member function may be declared virtual (10.3) or pure virtual (10.4).

9.3.2 The this pointer

[class.this]

In the body of a non-static (9.3) member function, the keyword this is an rvalue expression whose value is the address of the object for which the function is called. The type of this in a member function of a class X is X*. If the member function is declared const, the type of this is const X*, if the member function is declared volatile, the type of this is volatile X*, and if the member function is declared const volatile, the type of this is const volatile X*.

In a const member function, the object for which the function is called is accessed through a const access path; therefore, a const member function shall not modify the object and its non-static data members. [Example:

```
struct s {
  int a;
  int f() const;
  int g() { return a++; }
  int h() const { return a++; } #error
};
int s::f() const { return a; }
```

The a++ in the body of s::h is ill-formed because it tries to modify (a part of) the object for which s::h() is called. This is not allowed in a const member function because this is a pointer to const; that is, *this has const type.

—end example]

- 3 Similarly, volatile semantics (7.1.6.1) apply in volatile member functions when accessing the object and its non-static data members.
- 4 A *cv-qualified* member function can be called on an object-expression (5.2.5) only if the object-expression is as cv-qualified or less-cv-qualified than the member function. [*Example*:

```
void k(s& x, const s& y) {
    x.f();
    x.g();
    y.f();
    y.g();
    // error
}
```

The call y.g() is ill-formed because y is const and s::g() is a non-const member function, that is, s::g() is less-qualified than the object-expression y. — end example]

Constructors (12.1) and destructors (12.4) shall not be declared const, volatile or const volatile. [*Note:* However, these functions can be invoked to create and destroy objects with cv-qualified types, see (12.1) and (12.4). — end note]

9.4 Static members [class.static]

A data or function member of a class may be declared static in a class definition, in which case it is a *static member* of the class.

207 Classes 9.4 Static members

A static member s of class X may be referred to using the *qualified-id* expression X::s; it is not necessary to use the class member access syntax (5.2.5) to refer to a static member. A static member may be referred to using the class member access syntax, in which case the *object-expression* is evaluated. [Example:

3 A static member may be referred to directly in the scope of its class or in the scope of a class derived (clause 10) from its class; in this case, the static member is referred to as if a *qualified-id* expression was used, with the *nested-name-specifier* of the *qualified-id* naming the class scope from which the static member is referenced. [*Example:*

- 4 If an *unqualified-id* (5.1) is used in the definition of a static member following the member's *declarator-id*, and name lookup (3.4.1) finds that the *unqualified-id* refers to a static member, enumerator, or nested type of the member's class (or of a base class of the member's class), the *unqualified-id* is transformed into a *qualified-id* expression in which the *nested-name-specifier* names the class scope from which the member is referenced. [*Note:* See 5.1 for restrictions on the use of non-static data members and non-static member functions. *end note*]
- 5 Static members obey the usual class member access rules (clause 11). When used in the declaration of a class member, the static specifier shall only be used in the member declarations that appear within the *member-specification* of the class definition. [*Note:* it cannot be specified in member declarations that appear in namespace scope. *end note*]

9.4.1 Static member functions

[class.static.mfct]

- 1 [*Note*: the rules described in 9.3 apply to static member functions. end note]
- 2 [Note: a static member function does not have a this pointer (9.3.2). —end note] A static member function shall not be virtual. There shall not be a static and a non-static member function with the same name and the same parameter types (13.1). A static member function shall not be declared const, volatile, or const volatile.

9.4.2 Static data members

[class.static.data]

A static data member is not part of the subobjects of a class. There is only one copy of a static data member shared

9.5 Unions Classes 208

by all the objects of the class.

The declaration of a static data member in its class definition is not a definition and may be of an incomplete type other than cv-qualified void. The definition for a static data member shall appear in a namespace scope enclosing the member's class definition. In the definition at namespace scope, the name of the static data member shall be qualified by its class name using the :: operator. The *initializer* expression in the definition of a static data member is in the scope of its class (3.3.6). [Example:

```
class process {
   static process* run_chain;
   static process* running;
};

process* process::running = get_main();
process* process::run_chain = running;
```

The static data member run_chain of class process is defined in global scope; the notation process::run_chain specifies that the member run_chain is a member of class process and in the scope of class process. In the static data member definition, the *initializer* expression refers to the static data member running of class process. — end example]

[Note: once the static data member has been defined, it exists even if no objects of its class have been created. [Example: in the example above, run_chain and running exist even if no objects of class process are created by the program. —end example] —end note]

- If a static data member is of const literal type, its declaration in the class definition can specify a *constant-initializer*. A static data member of literal type can be declared in the class definition with the constexpr specifier; if so, its declaration shall specify a *constant-initializer*. In both these cases, the member may appear in integral constant expressions. The member shall still be defined in a namespace scope if it is used in the program and the namespace scope definition shall not contain an *initializer*.
- 4 There shall be exactly one definition of a static data member that is used in a program; no diagnostic is required; see 3.2. Unnamed classes and classes contained directly or indirectly within unnamed classes shall not contain static data members.
- 5 Static data members of a class in namespace scope have external linkage (3.5). A local class shall not have static data members.
- 6 Static data members are initialized and destroyed exactly like non-local objects (3.6.2, 3.6.3).
- 7 A static data member shall not be mutable (7.1.1).

9.5 Unions [class.union]

In a union, at most one of the data members can be active at any time, that is, the value of at most one of the data members can be stored in a union at any time. [Note: one special guarantee is made in order to simplify the use of unions: If a standard-layout union contains several standard-layout structs that share a common initial sequence (9.2), and if an object of this standard-layout union type contains one of the standard-layout structs, it is permitted to inspect the common initial sequence of any of standard-layout struct members; see 9.2. —end note] The size of a union is sufficient to contain the largest of its data members. Each data member is allocated as if it were the sole member of a struct. A union can have member functions (including constructors and destructors), but not virtual (10.3) functions. A

209 Classes 9.5 Unions

union shall not have base classes. A union shall not be used as a base class. An object of a non-trivial class (clause 9) shall not be a member of a union, nor shall an array of such objects. If a union contains a non-static data member or a member of reference type the program is ill-formed. [Note: If any non-static data member of a union has a non-trivial default constructor (12.1), copy constructor (12.8), copy assignment operator (12.8), or destructor (12.4), the corresponding member function of the union must be user-declared or it will be implicitly deleted (8.4) for the union.

—end note

[Example: Consider the following union:

```
union U {
  int i;
  float f;
  std::string s;
};
```

Since std::string (21.2) declares non-trivial versions of all of the special member functions, U will have an implicitly deleted default constructor, copy constructor, copy assignment operator, and destructor. To use U, some or all of these member functions must be user-declared.

Consider an object u of a union type U having non-static data members m of type M and n of type N. If M has a non-trivial destructor and N has a non-trivial constructor (for instance, if they declare or inherit virtual functions), the active member of u can be safely switched from m to n using the destructor and placement new operator as follows:

```
u.m.~M();
new (&u.n) N;
— end example]
```

2 A union of the form

```
union { member-specification } ;
```

is called an anonymous union; it defines an unnamed object of unnamed type. The *member-specification* of an anonymous union shall only define non-static data members. [*Note:* nested types and functions cannot be declared within an anonymous union. —*end note*] The names of the members of an anonymous union shall be distinct from the names of any other entity in the scope in which the anonymous union is declared. For the purpose of name lookup, after the anonymous union definition, the members of the anonymous union are considered to have been defined in the scope in which the anonymous union is declared. [*Example:*

```
void f() {
  union { int a; char* p; };
  a = 1;
  p = "Jennifer";
}
```

3 Here a and p are used like ordinary (nonmember) variables, but since they are union members they have the same address. —end example]

Anonymous unions declared in a named namespace or in the global namespace shall be declared static. Anonymous unions declared at block scope shall be declared with any storage class allowed for a block-scope variable, or with no storage class. A storage class is not allowed in a declaration of an anonymous union in a class scope. An anonymous

9.6 Bit-fields Classes 210

union shall not have private or protected members (clause 11). An anonymous union shall not have function members.

4 A union for which objects or pointers are declared is not an anonymous union. [Example:

The assignment to plain aa is ill-formed since the member name is not visible outside the union, and even if it were visible, it is not associated with any particular object. —end example] [Note: Initialization of unions with no user-declared constructors is described in (8.5.1). —end note]

A *union-like class* is a union or a class that has an anonymous union as a direct member. A union-like class X has a set of *variant members*. If X is a union its variant members are the non-static data members; otherwise, its variant members are the non-static data members of X.

9.6 Bit-fields [class.bit]

A *member-declarator* of the form

```
identifier_{opt}: constant-expression
```

specifies a bit-field; its length is set off from the bit-field name by a colon. The bit-field attribute is not part of the type of the class member. The *constant-expression* shall be an integral constant expression with a value greater than or equal to zero. The value of the integral constant expression may be larger than the number of bits in the object representation (3.9) of the bit-field's type; in such cases the extra bits are used as padding bits and do not participate in the value representation (3.9) of the bit-field. Allocation of bit-fields within a class object is implementation-defined. Alignment of bit-fields is implementation-defined. Bit-fields are packed into some addressable allocation unit. [*Note:* bit-fields straddle allocation units on some machines and not on others. Bit-fields are assigned right-to-left on some machines, left-to-right on others. — *end note*]

- A declaration for a bit-field that omits the *identifier* declares an *unnamed* bit-field. Unnamed bit-fields are not members and cannot be initialized. [*Note:* an unnamed bit-field is useful for padding to conform to externally-imposed layouts. *end note*] As a special case, an unnamed bit-field with a width of zero specifies alignment of the next bit-field at an allocation unit boundary. Only when declaring an unnamed bit-field may the value of the *constant-expression* be equal to zero.
- A bit-field shall not be a static member. A bit-field shall have integral or enumeration type (3.9.1). It is implementation-defined whether a plain (neither explicitly signed nor unsigned) char, short, int or long bit-field is signed or unsigned. A bool value can successfully be stored in a bit-field of any nonzero size. The address-of operator & shall not be applied to a bit-field, so there are no pointers to bit-fields. A non-const reference shall not be bound to a bit-field (8.5.3). [Note: if the initializer for a reference of type const T& is an Ivalue that refers to a bit-field, the reference is bound to a temporary initialized to hold the value of the bit-field; the reference is not bound to the bit-field directly. See 8.5.3. end note]
- 4 If the value true or false is stored into a bit-field of type bool of any size (including a one bit bit-field), the original bool value and the value of the bit-field shall compare equal. If the value of an enumerator is stored into a bit-field of the same enumeration type and the number of bits in the bit-field is large enough to hold all the values of that enumeration type (7.2), the original enumerator value and the value of the bit-field shall compare equal. [Example:

9.7 Nested class declarations

[class.nest]

A class can be declared within another class. A class declared within another is called a *nested* class. The name of a nested class is local to its enclosing class. The nested class is in the scope of its enclosing class. [*Note:* see 5.1 for restrictions on the use of non-static data members and non-static member functions. — *end note*]

```
[Example:
  int x;
  int y;
  struct enclose {
    int x;
    static int s;
    struct inner {
      void f(int i) {
                                      // OK: operand of size of is an unevaluated operand
         int a = sizeof(x);
        x = i;
                                      // error: assign to enclose::x
        s = i;
                                      // OK: assign to enclose::s
        ::x = i;
                                      // OK: assign to global x
                                      // OK: assign to global y
        y = i;
      void g(enclose* p, int i) {
        p->x = i;
                                      // OK: assign to enclose::x
    };
  };
  inner* p = 0;
                                      // error: inner not in scope
— end example]
```

2 Member functions and static data members of a nested class can be defined in a namespace scope enclosing the definition of their class. [*Example*:

```
struct enclose {
  struct inner {
```

9.8 Local class declarations Classes 212

```
static int x;
void f(int i);
};
};
int enclose::inner::x = 1;
void enclose::inner::f(int i) { /* ... */ }

— end example]
```

If class X is defined in a namespace scope, a nested class Y may be declared in class X and later defined in the definition of class X or be later defined in a namespace scope enclosing the definition of class X. [Example:

4 Like a member function, a friend function (11.4) defined within a nested class is in the lexical scope of that class; it obeys the same rules for name binding as a static member function of that class (9.4), but it has no special access rights to members of an enclosing class.

9.8 Local class declarations

[class.local]

A class can be declared within a function definition; such a class is called a *local* class. The name of a local class is local to its enclosing scope. The local class is in the scope of the enclosing scope, and has the same access to names outside the function as does the enclosing function. Declarations in a local class can use only type names, static variables, extern variables and functions, and enumerators from the enclosing scope. [*Example*:

```
int x;
 void f() {
   static int s;
   int x;
   extern int g();
   struct local {
      int g() { return x; }
                                     // error: x is auto has automatic storage duration
      int h() { return s; }
                                     // OK
      int k() { return ::x; }
                                     // OK
      int 1() { return g(); }
                                     // OK
   };
 }
 local* p = 0;
                                    // error: local not in scope
— end example]
```

- 2 An enclosing function has no special access to members of the local class; it obeys the usual access rules (clause 11). Member functions of a local class shall be defined within their class definition, if they are defined at all.
- If class X is a local class a nested class Y may be declared in class X and later defined in the definition of class X or be later defined in the same scope as the definition of class X. A class nested within a local class is a local class.
- 4 A local class shall not have static data members.

9.9 Nested type names

[class.nested.type]

1 Type names obey exactly the same scope rules as other names. In particular, type names defined within a class definition cannot be used outside their class without qualification. [*Example*:

— end example]

9.9 Nested type names

Chapter 10 Derived classes

[class.derived]

1 A list of base classes can be specified in a class definition using the notation:

```
base-clause:
: base-specifier-list

base-specifier ... opt
base-specifier ... opt
base-specifier:
:: opt nested-name-specifier opt class-name
virtual access-specifier opt :: opt nested-name-specifier opt class-name
access-specifier virtual opt :: opt nested-name-specifier opt class-name
access-specifier:
private
protected
public
```

- The *class-name* in a *base-specifier* shall not be an incompletely defined class (clause class); this class is called a *direct base class* for the class being defined. During the lookup for a base class name, non-type names are ignored (3.3.8). If the name found is not a *class-name*, the program is ill-formed. A class B is a base class of a class D if it is a direct base class of D or a direct base class of one of D's base classes. A class is an *indirect* base class of another if it is a base class but not a direct base class. A class is said to be (directly or indirectly) *derived* from its (direct or indirect) base classes. [*Note:* see clause class.access for the meaning of *access-specifier.*—*end note*] Unless redeclared in the derived class, members of a base class are also considered to be members of the derived class. The base class members are said to be *inherited* by the derived class. Inherited members can be referred to in expressions in the same manner as other members of the derived class, unless their names are hidden or ambiguous (10.2). [*Note:* the scope resolution operator:: (5.1) can be used to refer to a direct or indirect base member explicitly. This allows access to a name that has been redeclared in the derived class. A derived class can itself serve as a base class subject to access control; see class.access.base. A pointer to a derived class can be implicitly converted to a pointer to an accessible unambiguous base class (4.10). An lvalue of a derived class type can be bound to a reference to an accessible unambiguous base class (8.5.3). —*end note*]
- 3 The *base-specifier-list* specifies the type of the *base class subobjects* contained in an object of the derived class type. [*Example:*

```
struct Base {
  int a, b, c;
};
struct Derived : Base {
```

```
int b;
};
struct Derived2 : Derived {
  int c;
};
```

Here, an object of class Derived2 will have a subobject of class Derived which in turn will have a subobject of class Base. — end example]

- A base-specifier followed by an ellipsis is a pack expansion (14.5.3).
- The order in which the base class subobjects are allocated in the most derived object (1.8) is unspecified. [Note: a derived class and its base class subobjects can be represented by a directed acyclic graph (DAG) where an arrow means "directly derived from." A DAG of subobjects is often referred to as a "subobject lattice."



- The arrows need not have a physical representation in memory. end note
- [Note: initialization of objects representing base classes can be specified in constructors; see class.base.init. —end
- [Note: A base class subobject might have a layout (3.7) different from the layout of a most derived object of the same type. A base class subobject might have a polymorphic behavior (12.7) different from the polymorphic behavior of a most derived object of the same type. A base class subobject may be of zero size (clause class); however, two subobjects that have the same class type and that belong to the same most derived object must not be allocated at the same address (5.10). — end note

10.1 Multiple base classes

[class.mi]

A class can be derived from any number of base classes. [Note: the use of more than one direct base class is often called multiple inheritance. — end note] [Example:

```
class A { /* ... */ };
class B { /* ... */ };
class C { /* ... */ };
class D : public A, public B, public C \{ /* ... */ \};
```

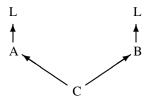
— end example]

2 [Note: the order of derivation is not significant except as specified by the semantics of initialization by constructor (12.6.2), cleanup (12.4), and storage layout (9.2, class.access.spec). — end note

A class shall not be specified as a direct base class of a derived class more than once. [*Note:* a class can be an indirect base class more than once and can be a direct and an indirect base class. There are limited things that can be done with such a class. The non-static data members and member functions of the direct base class cannot be referred to in the scope of the derived class. However, the static members, enumerations and types can be unambiguously referred to. — *end note*] [*Example:*

— end example]

A base class specifier that does not contain the keyword virtual, specifies a *non-virtual* base class. A base class specifier that contains the keyword virtual, specifies a *virtual* base class. For each distinct occurrence of a non-virtual base class in the class lattice of the most derived class, the most derived object (1.8) shall contain a corresponding distinct base class subobject of that type. For each distinct base class that is specified virtual, the most derived object shall contain a single base class subobject of that type. [*Example:* for an object of class type C, each distinct occurrence of a (non-virtual) base class L in the class lattice of C corresponds one-to-one with a distinct L subobject within the object of type C. Given the class C defined above, an object of class C will have two subobjects of class L as shown below.



5 In such lattices, explicit qualification can be used to specify which subobject is meant. The body of function C::f could refer to the member next of each L subobject:

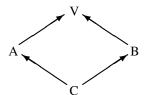
```
void C::f() { A::next = B::next; } // well-formed
```

Without the A:: or B:: qualifiers, the definition of C::f above would be ill-formed because of ambiguity (10.2).

6 For another example,

```
class V { /* ... */ };
class A : virtual public V { /* ... */ };
class B : virtual public V { /* ... */ };
class C : public A, public B { /* ... */ };
```

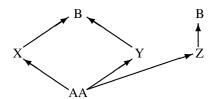
for an object c of class type C, a single subobject of type V is shared by every base subobject of c that has a virtual base class of type V. Given the class C defined above, an object of class C will have one subobject of class V, as shown below.



7 A class can have both virtual and non-virtual base classes of a given type.

```
class B { /* ... */ };
class X : virtual public B { /* ... */ };
class Y : virtual public B { /* ... */ };
class Z : public B { /* ... */ };
class AA : public X, public Y, public Z { /* ... */ };
```

For an object of class AA, all virtual occurrences of base class B in the class lattice of AA correspond to a single B subobject within the object of type AA, and every other occurrence of a (non-virtual) base class B in the class lattice of AA corresponds one-to-one with a distinct B subobject within the object of type AA. Given the class AA defined above, class AA has two subobjects of class B: Z's B and the virtual B shared by X and Y, as shown below.



— end example]

10.2 Member name lookup

[class.member.lookup]

- Member name lookup determines the meaning of a name (*id-expression*) in a class scope (3.3.6). Name lookup can result in an *ambiguity*, in which case the program is ill-formed. For an *id-expression*, name lookup begins in the class scope of this; for a *qualified-id*, name lookup begins in the scope of the *nested-name-specifier*. Name lookup takes place before access control (3.4, clause class.access).
- 2 The following steps define the result of name lookup for a member name f in a class scope C.
- The *lookup set* for f in C, called S(f,C), consists of two component sets: the *declaration set*, a set of members named f; and the *subobject set*, a set of subobjects where declarations of these members (possibly including *using-declarations*) were found. In the declaration set, *using-declarations* are replaced by the members they designate, and type declarations (including injected-class-names) are replaced by the types they designate. S(f,C) is calculated as follows:
- 4 If C contains a declaration of the name f, the declaration set contains every declaration of f declared in C that satisfies the requirements of the language construct in which the lookup occurs. [Note: Looking up a name in an elaborated-type-specifier (3.4.4) or base-specifier (clause 10), for instance, ignores all non-type declarations, while looking up a name in

a nested-name-specifier (3.4.3) ignores function, object, and enumerator declarations. As another example, looking up a name in a using-declaration (7.3.3) includes the declaration of a class or enumeration that would ordinarily be hidden by another declaration of that name in the same scope. —end note] If the resulting declaration set is not empty, the subobject set contains C itself, and calculation is complete.

- Otherwise (i.e., C does not contain a declaration of f or the resulting declaration set is empty), S(f,C) is initially empty. If C has base classes, calculate the lookup set for f in each direct base class subobject B_i , and merge each such lookup set $S(f,B_i)$ in turn into S(f,C).
- 6 The following steps define the result of merging lookup set $S(f, B_i)$ into the intermediate S(f, C):
 - If each of the subobject members of $S(f,B_i)$ is a base class subobject of at least one of the subobject members of S(f,C), or if $S(f,B_i)$ is empty, S(f,C) is unchanged and the merge is complete. Conversely, if each of the subobject members of S(f,C) is a base class subobject of at least one of the subobject members of $S(f,B_i)$, or if S(f,C) is empty, the new S(f,C) is a copy of $S(f,B_i)$.
 - Otherwise, if the declaration sets of $S(f,B_i)$ and S(f,C) differ, the merge is ambiguous: the new S(f,C) is a lookup set with an invalid declaration set and the union of the subobject sets. In subsequent merges, an invalid declaration set is considered different from any other.
 - Otherwise, the new S(f,C) is a lookup set with the shared set of declarations and the union of the subobject sets.
- 7 The result of name lookup for f in C is the declaration set of S(f,C). If it is an invalid set, the program is ill-formed. [Example:

```
struct A { int x; };
                                                //S(x,A) = \{ \{ A : : x \}, \{ A \} \}
struct B { float x; };
                                                //S(x,B) = \{ \{ B : :x \}, \{ B \} \}
struct C: public A, public B { };
                                                //S(x,C) = \{ invalid, \{ A in C, B in C \} \}
struct D: public virtual C { };
                                                //S(x,D) = S(x,C)
struct E: public virtual C { char x; }; //S(x,E) = \{ \{ E : : x \}, \{ E \} \}
struct F: public D, public E { };
                                                //S(x,F) = S(x,E)
int main() {
  Ff;
  f.x = 0;
                                                // OK, lookup finds E::x
}
```

S(x,F) is unambiguous because the A and B base subobjects of D are also base subobjects of E, so S(x,D) is discarded in the first merge step. — end example

If the name of an overloaded function is unambiguously found, overloading resolution (13.3) also takes place before access control. Ambiguities can often be resolved by qualifying a name with its class name. [Example:

```
struct A {
   int f();
};

struct B {
   int f();
};

struct C : A, B {
   int f() { return A::f() + B::f(); }
};
```

```
— end example]
```

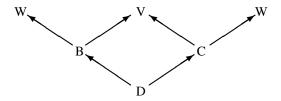
9 [Note: A static member, a nested type or an enumerator defined in a base class T can unambiguously be found even if an object has more than one base class subobject of type T. Two base class subobjects share the non-static member subobjects of their common virtual base classes. —end note] [Example:

```
struct V {
  int v;
};
struct A {
  int a;
  static int
  enum { e };
struct B : A, virtual V { };
struct C : A, virtual V { };
struct D : B, C { };
void f(D* pd) {
  pd->v++;
                       // OK: only one ♥ (virtual)
                       // OK: only one s (static)
  pd->s++;
  int i = pd \rightarrow e;
                       // OK: only one e (enumerator)
  pd->a++;
                       // error, ambiguous: two as in D
```

— end example]

10 [*Note:* When virtual base classes are used, a hidden declaration can be reached along a path through the subobject lattice that does not pass through the hiding declaration. This is not an ambiguity. The identical use with non-virtual base classes is an ambiguity; in that case there is no unique instance of the name that hides all the others. — end note] [Example:

```
struct V { int f(); int x; };
struct W { int g(); int y; };
struct B : virtual V, W {
  int f(); int x;
  int g(); int y;
};
struct C : virtual V, W { };
```



Draft

— end example]

11 [Note: The names declared in V and the left-hand instance of W are hidden by those in B, but the names declared in the right-hand instance of W are not hidden at all. —end note]

— end example]

An explicit or implicit conversion from a pointer to or an lvalue of a derived class to a pointer or reference to one of its base classes shall unambiguously refer to a unique object representing the base class. [*Example*:

— end example]

13 [*Note*: Even if the result of name lookup is unambiguous, use of a name found in multiple subobjects might still be ambiguous (4.11, 5.2.5, 11.2). — end note] [Example:

```
struct B1 {
  void f();
  static void f(int);
  int i;
};
struct B2 {
  void f(double);
};
struct I1: B1 { };
struct I2: B1 { };
struct D: I1, I2, B2 {
  using B1::f;
  using B2::f;
  void g() {
    f();
                                  // Ambiguous conversion of this
    f(0);
                                  // Unambiguous (static)
```

10.3 Virtual functions Derived classes 222

10.3 Virtual functions [class.virtual]

1 Virtual functions support dynamic binding and object-oriented programming. A class that declares or inherits a virtual function is called a *polymorphic class*.

If a virtual member function vf is declared in a class Base and in a class Derived, derived directly or indirectly from Base, a member function vf with the same name, parameter-type-list (8.3.5), cv-qualification, and ref-qualifier (or absence of same) as Base::vf is declared, then Derived::vf is also virtual (whether or not it is so declared) and it overrides [101] Base::vf. For convenience we say that any virtual function overrides itself. Then in any well-formed class, for each virtual function declared in that class or any of its direct or indirect base classes there is a unique final overrider that overrides that function and every other overrider of that function. The rules for member lookup (10.2) are used to determine the final overrider for a virtual function in the scope of a derived class but ignoring names introduced by using-declarations. [Example:

```
struct A {
   virtual void f();
 };
 struct B : virtual A {
   virtual void f();
 struct C : B , virtual A {
   using A::f;
 };
 void foo() {
   C c;
                        // calls B::f, the final overrider
   c.f();
   c.C::f();
                        // calls A::f because of the using-declaration
 }
— end example ]
```

3 [Note: a virtual member function does not have to be visible to be overridden, for example,

```
struct B {
   virtual void f();
};
struct D : B {
   void f(int);
```

¹⁰¹⁾A function with the same name but a different parameter list (clause over) as a virtual function is not necessarily virtual and does not override. The use of the virtual specifier in the declaration of an overriding function is legal but redundant (has empty semantics). Access control (clause class.access) is not considered in determining overriding.

223 Derived classes 10.3 Virtual functions

```
};
struct D2 : D {
  void f();
};
```

the function f(int) in class D hides the virtual function f() in its base class B; D::f(int) is not a virtual function. However, f() declared in class D2 has the same name and the same parameter list as B::f(), and therefore is a virtual function that overrides the function B::f() even though B::f() is not visible in class D2. — end note

- 4 Even though destructors are not inherited, a destructor in a derived class overrides a base class destructor declared virtual; see class.dtor and class.free.
- The return type of an overriding function shall be either identical to the return type of the overridden function or *covariant* with the classes of the functions. If a function D::f overrides a function B::f, the return types of the functions are covariant if they satisfy the following criteria:
 - both are pointers to classes or references to classes ¹⁰²
 - the class in the return type of B::f is the same class as the class in the return type of D::f, or is an unambiguous and accessible direct or indirect base class of the class in the return type of D::f
 - both pointers or references have the same cv-qualification and the class type in the return type of D::f has the same cv-qualification as or less cv-qualification than the class type in the return type of B::f.
- 6 If the return type of D::f differs from the return type of B::f, the class type in the return type of D::f shall be complete at the point of declaration of D::f or shall be the class type D. When the overriding function is called as the final overrider of the overridden function, its result is converted to the type returned by the (statically chosen) overridden function (5.2.2). [Example:

```
class B { };
class D : private B { friend class Derived; };
struct Base {
  virtual void vf1();
  virtual void vf2();
  virtual void vf3();
  virtual B*
               vf4();
  virtual B*
                vf5();
  void f();
};
struct No_good : public Base {
  D* vf4();
                 // error: B (base class of D) inaccessible
};
class A;
struct Derived : public Base {
    void vf1();
                    // virtual and overrides Base::vf1()
    void vf2(int); // not virtual, hides Base::vf2()
    char vf3();
                    // error: invalid difference in return type only
    D* vf4();
                     // OK: returns pointer to derived class
```

¹⁰²⁾Multi-level pointers to classes or references to multi-level pointers to classes are not allowed.

10.3 Virtual functions Derived classes 224

```
A* vf5();
                       // error: returns pointer to incomplete class
    void f();
};
void g() {
  Derived d;
  Base* bp = \&d;
                                     // standard conversion:
                                     //Derived* to Base*
  bp->vf1();
                                     // calls Derived::vf1()
  bp->vf2();
                                     // calls Base::vf2()
  bp->f();
                                     // calls Base::f() (not virtual)
                                     // calls Derived::pf() and converts the
  B* p = bp->vf4();
                                     // result to B*
  Derived* dp = &d;
  D* q = dp - vf4();
                                     // calls Derived::pf() and does not
                                     // convert the result to B*
  dp->vf2();
                                     // ill-formed: argument mismatch
```

- end example]
- 7 [*Note:* the interpretation of the call of a virtual function depends on the type of the object for which it is called (the dynamic type), whereas the interpretation of a call of a non-virtual member function depends only on the type of the pointer or reference denoting that object (the static type) (5.2.2). *end note*]
- 8 [*Note:* the virtual specifier implies membership, so a virtual function cannot be a nonmember (7.1.2) function. Nor can a virtual function be a static member, since a virtual function call relies on a specific object for determining which function to invoke. A virtual function declared in one class can be declared a friend in another class. end note
- 9 A virtual function declared in a class shall be defined, or declared pure (10.4) in that class, or both; but no diagnostic is required (3.2).
- 10 [Example: here are some uses of virtual functions with multiple base classes:

225 Derived classes 10.3 Virtual functions

In class D above there are two occurrences of class A and hence two occurrences of the virtual member function A::f. The final overrider of B1::A::f is B1::f and the final overrider of B2::A::f is B2::f.

11 The following example shows a function that does not have a unique final overrider:

```
struct A {
   virtual void f();
};

struct VB1 : virtual A {
    void f();
};

struct VB2 : virtual A {
   void f();
};

struct Error : VB1, VB2 {
   // ill-formed
};

struct Okay : VB1, VB2 {
   void f();
}:
```

Both VB1::f and VB2::f override A::f but there is no overrider of both of them in class Error. This example is therefore ill-formed. Class Okay is well formed, however, because Okay::f is a final overrider.

12 The following example uses the well-formed classes from above.

```
struct VB1a : virtual A {
};

struct Da : VB1a, VB2 {
};

void foe() {
   VB1a* vb1ap = new Da;
   vb1ap->f();
}
// calls VB2::f
```

— end example]

13 Explicit qualification with the scope operator (5.1) suppresses the virtual call mechanism. [Example:

10.4 Abstract classes Derived classes 226

```
class B { public: virtual void f(); };
class D : public B { public: void f(); };
void D::f() { /* ... */ B::f(); }
```

Here, the function call in D::f really does call B::f and not D::f. —end example]

14 A function with a deleted definition (8.4) shall not override a function that does not have a deleted definition. Likewise, a function that does not have a deleted definition shall not override a function with a deleted definition.

10.4 Abstract classes [class.abstract]

- The abstract class mechanism supports the notion of a general concept, such as a shape, of which only more concrete variants, such as circle and square, can actually be used. An abstract class can also be used to define an interface for which derived classes provide a variety of implementations.
- An abstract class is a class that can be used only as a base class of some other class; no objects of an abstract class can be created except as subobjects of a class derived from it. A class is abstract if it has at least one *pure virtual function*. [Note: such a function might be inherited: see below. —end note] A virtual function is specified pure by using a pure-specifier (9.2) in the function declaration in the class definition. A pure virtual function need be defined only if called with, or as if with (12.4), the qualified-id syntax (5.1). [Example:

— end example] [Note: a function declaration cannot provide both a pure-specifier and a definition — end note] [Example:

```
struct C {
  virtual void f() = 0 { };  // ill-formed
};
```

— end example]

3 An abstract class shall not be used as a parameter type, as a function return type, or as the type of an explicit conversion. Pointers and references to an abstract class can be declared. [Example:

```
shape x;  // error: object of abstract class
shape* p;  // OK
shape f();  // error
void g(shape);  // error
shape& h(shape&);  // OK
```

227 Derived classes 10.4 Abstract classes

```
— end example]
```

4 A class is abstract if it contains or inherits at least one pure virtual function for which the final overrider is pure virtual. [*Example*:

```
class ab_circle : public shape {
  int radius;
public:
  void rotate(int) { }
  // ab_circle::draw() is a pure virtual
};
```

Since shape::draw() is a pure virtual function ab_circle::draw() is a pure virtual by default. The alternative declaration,

would make class circle nonabstract and a definition of circle::draw() must be provided. —end example

- [*Note:* an abstract class can be derived from a class that is not abstract, and a pure virtual function may override a virtual function which is not pure. *end note*]
- 6 Member functions can be called from a constructor (or destructor) of an abstract class; the effect of making a virtual call (10.3) to a pure virtual function directly or indirectly for the object being created (or destroyed) from such a constructor (or destructor) is undefined.

10.4 Abstract classes Derived classes 228

Chapter 11 Member access control [class.access]

- 1 A member of a class can be
 - private; that is, its name can be used only by members and friends of the class in which it is declared.
 - protected; that is, its name can be used only by members and friends of the class in which it is declared, by classes derived from that class, and by their friends (see 11.5).
 - public; that is, its name can be used anywhere without access restriction.
- 2 A member of a class can also access all the names to which the class has access. A local class of a member function may access the same names that the member function itself may access. ¹⁰³⁾
- 3 Members of a class defined with the keyword class are private by default. Members of a class defined with the keywords struct or union are public by default. [Example:

— end example]

Access control is applied uniformly to all names, whether the names are referred to from declarations or expressions. [Note: access control applies to names nominated by friend declarations (11.4) and using-declarations (7.3.3). —end note] In the case of overloaded function names, access control is applied to the function selected by overload resolution. [Note: because access control applies to names, if access control is applied to a typedef name, only the accessibility of the typedef name itself is considered. The accessibility of the entity referred to by the typedef is not considered. For example,

```
class A {
   class B { };
public:
   typedef B BB;
};
void f() {
```

¹⁰³⁾Access permissions are thus transitive and cumulative to nested and local classes.

```
// OK, typedef name A::BB is public
    A::BB x;
    A::B y;
                          // access error, A:: B is private
— end note]
```

- It should be noted that it is access to members and base classes that is controlled, not their visibility. Names of members are still visible, and implicit conversions to base classes are still considered, when those members and base classes are inaccessible. The interpretation of a given construct is established without regard to access control. If the interpretation established makes use of inaccessible member names or base classes, the construct is ill-formed.
- All access controls in clause 11 affect the ability to access a class member name from a particular scope. For purposes of access control, the base-specifiers of a class and the definitions of class members that appear outside of the class definition are considered to be within the scope of that class. In particular, access controls apply as usual to member names accessed as part of a function return type, even though it is not possible to determine the access privileges of that use without first parsing the rest of the function declarator. Similarly, access control for implicit calls to the constructors, the conversion functions, or the destructor called to create and destroy a static data member is performed as if these calls appeared in the scope of the member's class. [Example:

```
class A {
  typedef int I;
                    // private member
  I f();
  friend I g(I);
  static I x;
protected:
    struct B { };
};
A::I A::f() { return 0; }
A::I g(A::I p = A::x);
A::I g(A::I p) { return 0; }
A::I A::x = 0;
struct D: A::B, A { };
```

- Here, all the uses of A:: I are well-formed because A::f and A::x are members of class A and g is a friend of class A. This implies, for example, that access checking on the first use of A:: I must be deferred until it is determined that this use of A:: I is as the return type of a member of class A. Similarly, the use of A:: B as a base-specifier is well-formed because D is derived from A, so checking of base-specifiers must be deferred until the entire base-specifier-list has been seen. — end example]
- The names in a default argument expression (8.3.6) are bound at the point of declaration, and access is checked at that point rather than at any points of use of the default argument expression. Access checking for default arguments in function templates and in member functions of class templates is performed as described in 14.7.1.
- The names in a default template-argument (14.1) have their access checked in the context in which they appear rather than at any points of use of the default template-argument. [Example:

```
class B { };
template <class T> class C {
```

```
protected:
   typedef T TT;
};

template <class U, class V = typename U::TT>
class D : public U { };

D <C<B> >* d;  // access error, C::TT is protected

—end example]
```

11.1 Access specifiers

[class.access.spec]

Member declarations can be labeled by an *access-specifier* (clause 10):

```
access-specifier: member-specification<sub>opt</sub>
```

An *access-specifier* specifies the access rules for members following it until the end of the class or until another *access-specifier* is encountered. [*Example*:

— end example]

2 Any number of access specifiers is allowed and no particular order is required. [Example:

— end example]

- 3 [Note: the effect of access control on the order of allocation of data members is described in 9.2. end note]
- When a member is redeclared within its class definition, the access specified at its redeclaration shall be the same as at its initial declaration. [*Example*:

```
struct S {
  class A;
private:
  class A { };  // error: cannot change access
```

```
};
— end example]
```

5 [Note: In a derived class, the lookup of a base class name will find the injected-class-name instead of the name of the base class in the scope in which it was declared. The injected-class-name might be less accessible than the name of the base class in the scope in which it was declared. — end note

[Example:

```
class A { };
class B : private A { };
class C : public B {
                      // error: injected-class-name A is inaccessible
  A *p;
  ::A *q;
};
```

— end example]

11.2 Accessibility of base classes and base class members

[class.access.base]

- If a class is declared to be a base class (clause 10) for another class using the public access specifier, the public members of the base class are accessible as public members of the derived class and protected members of the base class are accessible as protected members of the derived class. If a class is declared to be a base class for another class using the protected access specifier, the public and protected members of the base class are accessible as protected members of the derived class. If a class is declared to be a base class for another class using the private access specifier, the public and protected members of the base class are accessible as private members of the derived class¹⁰⁴⁾.
- In the absence of an access-specifier for a base class, public is assumed when the derived class is defined with the class-key struct and private is assumed when the class is defined with the class-key class. [Example:

```
class B { /* ... */ };
class D1 : private B { /* ... */ };
class D2 : public B { /* ... */ };
class D3 : B { /* ... */ };
                                 // B private by default
struct D4 : public B { /* ... */ };
struct D5 : private B { /* ... */ };
struct D6 : B { /* ... */ };
                               // B public by default
class D7 : protected B { /* ... */ };
struct D8 : protected B { /* ... */ };
```

Here B is a public base of D2, D4, and D6, a private base of D1, D3, and D5, and a protected base of D7 and D8. — end example]

[Note: A member of a private base class might be inaccessible as an inherited member name, but accessible directly. Because of the rules on pointer conversions (4.10) and explicit casts (5.4), a conversion from a pointer to a derived class to a pointer to an inaccessible base class might be ill-formed if an implicit conversion is used, but well-formed if an explicit cast is used. For example,

¹⁰⁴⁾ As specified previously in clause 11, private members of a base class remain inaccessible even to derived classes unless friend declarations within the base class definition are used to grant access explicitly.

```
class B {
 public:
    int mi;
                                       // non-static member
                                       // static member
   static int si;
 };
 class D : private B {
 };
 class DD : public D {
    void f();
 void DD::f() {
   mi = 3;
                                       // error: mi is private in D
    si = 3;
                                       // error: si is private in D
   ::B b;
   b.mi = 3;
                                       // OK (b.mi is different from this->mi)
    b.si = 3;
                                       // OK (b.si is different from this->si)
    ::B::si = 3;
                                       // OK
                                       // error: B is a private base class
    ::B* bp1 = this;
    ::B* bp2 = (::B*)this;
                                       // OK with cast
   bp2->mi = 3;
                                       // OK: access through a pointer to B.
 }
— end note]
```

- 4 A base class B of N is accessible at R, if
 - an invented public member of B would be a public member of N, or
 - R occurs in a member or friend of class N, and an invented public member of B would be a private or protected member of N, or
 - R occurs in a member or friend of a class P derived from N, and an invented public member of B would be a private or protected member of P, or
 - there exists a class S such that B is a base class of S accessible at R and S is a base class of N accessible at R.

[Example:

11.3 Access declarations Member access control 234

```
// B is an accessible base class of S and S is an accessible
// base class of N.
}
};
— end example]
```

- If a base class is accessible, one can implicitly convert a pointer to a derived class to a pointer to that base class (4.10, 4.11). [Note: it follows that members and friends of a class X can implicitly convert an X* to a pointer to a private or protected immediate base class of X. —end note] The access to a member is affected by the class in which the member is named. This naming class is the class in which the member name was looked up and found. [Note: this class can be explicit, e.g., when a qualified-id is used, or implicit, e.g., when a class member access operator (5.2.5) is used (including cases where an implicit "this->" is added). If both a class member access operator and a qualified-id are used to name the member (as in p->T::m), the class naming the member is the class named by the nested-name-specifier of the qualified-id (that is, T). —end note] A member m is accessible at the point R when named in class N if
 - m as a member of N is public, or
 - m as a member of N is private, and R occurs in a member or friend of class N, or
 - m as a member of N is protected, and R occurs in a member or friend of class N, or in a member or friend of a class P derived from N, where m as a member of P is public, private, or protected, or
 - there exists a base class B of N that is accessible at R, and m is accessible at R when named in class B. [Example:

If a class member access operator, including an implicit "this->," is used to access a non-static data member or non-static member function, the reference is ill-formed if the left operand (considered as a pointer in the "." operator case) cannot be implicitly converted to a pointer to the naming class of the right operand. [*Note:* this requirement is in addition to the requirement that the member be accessible as named. — *end note*]

11.3 Access declarations [class.access.dcl]

The access of a member of a base class can be changed in the derived class by mentioning its *qualified-id* in the derived class definition. Such mention is called an *access declaration*. The effect of an access declaration *qualified-id*; is defined to be equivalent to the declaration using *qualified-id*;. ¹⁰⁵

¹⁰⁵⁾ Access declarations are deprecated; member using-declarations (7.3.3) provide a better means of doing the same things. In earlier versions of the

235 Member access control 11.4 Friends

```
[Example:
  class A {
  public:
    int z;
    int z1;
  };
  class B : public A {
    int a;
  public:
    int b, c;
    int bf();
  protected:
    int x;
    int y;
  };
  class D : private B {
    int d;
  public:
    B::c;
                        // adjust access to B::c
    B::z;
                        // adjust access to A::z
    A::z1;
                        // adjust access to A::z1
    int e;
    int df();
  protected:
    B::x;
                        // adjust access to B::x
    int g;
  };
  class X : public D {
    int xf();
  };
  int ef(D&);
  int ff(X&);
```

The external function ef can use only the names c, z, z1, e, and df. Being a member of D, the function df can use the names b, c, z, z1, bf, x, y, d, e, df, and g, but not a. Being a member of B, the function bf can use the members a, b, c, z, z1, bf, x, and y. The function xf can use the public and protected names from D, that is, c, z, z1, e, and df (public), and x, and g (protected). Thus the external function ff has access only to c, z, z1, e, and df. If D were a protected or private base class of X, xf would have the same privileges as before, but ff would have no access at all. — end example]

11.4 Friends [class.friend]

A friend of a class is a function or class that is given permission to use the private and protected member names from

C++ language, access declarations were more limited; they were generalized and made equivalent to *using-declarations* in the interest of simplicity. Programmers are encouraged to use *using-declarations*, rather than the new capabilities of access declarations, in new code.

11.4 Friends Member access control 236

the class. A class specifies its friends, if any, by way of friend declarations. Such declarations give special access rights to the friends, but they do not make the nominated friends members of the befriending class. [Example: the following example illustrates the differences between members and friends:

```
class X {
   int a;
   friend void friend_set(X*, int);
public:
   void member_set(int);
};

void friend_set(X* p, int i) { p->a = i; }
void X::member_set(int i) { a = i; }

void f() {
   X obj;
   friend_set(&obj,10);
   obj.member_set(10);
}

— end example]
```

Declaring a class to be a friend implies that the names of private and protected members from the class granting friendship can be accessed in the *base-specifiers* and member declarations of the befriended class. [*Example:*

```
class A {
   class B { };
    friend class X;
 };
 struct X : A::B {
                       // OK: A:: B accessible to friend
    A::B mx;
                        // OK: A:: B accessible to member of friend
    class Y {
      A::B my;
                        // OK: A:: B accessible to nested member of friend
    };
 };
— end example ] A class shall not be defined in a friend declaration. [Example:
 class X {
    enum { a=100 };
    friend class Y;
 };
 class Y {
    int v[X::a];
                        // OK, Y is a friend of X
 class Z {
                        // error: X::a is private
    int v[X::a];
 };
```

237 Member access control 11.4 Friends

```
— end example]
```

3 A friend declaration that does not declare a function shall have one of the following forms:

```
friend elaborated-type-specifier ;
friend simple-type-specifier ;
friend typename-specifier ;
```

[Note: a friend declaration may be the declaration in a template-declaration (clause 14, 14.5.4). — end note] If the type specifier in a friend declaration designates a (possibly cv-qualified) class type, that class is declared as a friend; otherwise, the friend declaration is ignored. [Example:

```
class C;
 typedef C Ct;
 class X1 {
                        // OK: class C is a friend
    friend C;
 };
  class X2 {
    friend Ct;
                        // OK: class C is a friend
    friend D;
                        // error: no type-name D in scope
    friend class D; // OK: elaborated-type-specifier declares new class
 };
 template <typename T> class R {
    friend T;
 };
 R<C> rc;
                        //class C is a friend of R<C>
                        // OK: "friend int;" is ignored
 R<int> Ri;
— end example ]
```

- 4 A function first declared in a friend declaration has external linkage (3.5). Otherwise, the function retains its previous linkage (7.1.1).
- When a friend declaration refers to an overloaded name or operator, only the function specified by the parameter types becomes a friend. A member function of a class X can be a friend of a class Y. [*Example:*

A function can be defined in a friend declaration of a class if and only if the class is a non-local class (9.8), the function name is unqualified, and the function has namespace scope. [Example:

11.4 Friends Member access control 238

// not the definition of a member function

— end example]

};

- 7 Such a function is implicitly inline. A friend function defined in a class is in the (lexical) scope of the class in which it is defined. A friend function defined outside the class is not (3.4.1).
- 8 No storage-class-specifier shall appear in the decl-specifier-seq of a friend declaration.
- 9 A name nominated by a friend declaration shall be accessible in the scope of the class containing the friend declaration. The meaning of the friend declaration is the same whether the friend declaration appears in the private, protected or public (9.2) portion of the class *member-specification*.
- 10 Friendship is neither inherited nor transitive. [Example:

```
class A {
  friend class B;
  int a;
};
class B {
  friend class C;
};
class C {
  void f(A* p) {
    p->a++;
                       // error: C is not a friend of A
                       // despite being a friend of a friend
  }
};
class D : public B
  void f(A* p) {
                       // error: D is not a friend of A
    p->a++;
                       // despite being derived from a friend
  }
};
```

— end example]

If a friend declaration appears in a local class (9.8) and the name specified is an unqualified name, a prior declaration is looked up without considering scopes that are outside the innermost enclosing non-class scope. For a friend function declaration, if there is no prior declaration, the program is ill-formed. For a friend class declaration, if there is no prior declaration, the class that is specified belongs to the innermost enclosing non-class scope, but if it is subsequently referenced, its name is not found by name lookup until a matching declaration is provided in the innermost enclosing nonclass scope. [Example:

```
class X;
void a();
void f() {
  class Y;
```

— end example]

11.5 Protected member access

[class.protected]

An additional access check beyond those described earlier in clause 11 is applied when a non-static data member or non-static member function is a protected member of its naming class (11.2)¹⁰⁶) As described earlier, access to a protected member is granted because the reference occurs in a friend or member of some class C. If the access is to form a pointer to member (5.3.1), the *nested-name-specifier* shall name C or a class derived from C. All other accesses involve a (possibly implicit) object expression (5.2.5). In this case, the class of the object expression shall be C or a class derived from C. [*Example:*

```
class B {
protected:
  int i;
  static int j;
class D1 : public B {
class D2 : public B {
  friend void fr(B*,D1*,D2*);
  void mem(B*,D1*);
};
void fr(B* pb, D1* p1, D2* p2) {
  pb->i = 1;
                                    // ill-formed
                                    // ill-formed
  p1->i = 2;
  p2->i = 3;
                                    // OK (access through a D2)
  p2->B::i = 4;
                                    // OK (access through a D2, even though
                                    // naming class is B)
  int B::* pmi_B = &B::i;
                                    // ill-formed
  int B::* pmi_B2 = &D2::i;
                                    // OK (type of &D2::i is int B::*)
  B::j = 5;
                                    // OK (because refers to static member)
  D2::j = 6;
                                    // OK (because refers to static member)
```

 $^{^{106)}}$ This additional check does not apply to other members, e.g. static data members or enumerator member constants.

```
void D2::mem(B* pb, D1* p1) {
  pb->i = 1;
                                     // ill-formed
  p1->i = 2;
                                     // ill-formed
  i = 3;
                                     // OK (access through this)
  B::i = 4;
                                     // OK (access through this, qualification ignored)
  int B::* pmi_B = &B::i;
                                     // ill-formed
  int B::* pmi_B2 = &D2::i;
                                     // OK
  j = 5;
                                     // OK (because j refers to static member)
  B::j = 6;
                                     // OK (because B:: j refers to static member)
void g(B* pb, D1* p1, D2* p2) {
  pb->i = 1;
                                     // ill-formed
  p1->i = 2;
                                     // ill-formed
  p2->i = 3;
                                     // ill-formed
```

— end example]

— end example]

11.6 Access to virtual functions

[class.access.virt]

The access rules (clause 11) for a virtual function are determined by its declaration and are not affected by the rules for a function that later overrides it. [Example:

```
class B {
public:
  virtual int f();
class D : public B {
private:
  int f();
};
void f() {
  D d;
  B* pb = &d;
  D* pd = &d;
                                   // OK: B::f() is public,
  pb->f();
                                   //D::f() is invoked
  pd->f();
                                   // error: D::f() is private
```

2 Access is checked at the call point using the type of the expression used to denote the object for which the member function is called (B* in the example above). The access of the member function in the class in which it was defined (D

in the example above) is in general not known.

11.7 Multiple access

[class.paths]

1 If a name can be reached by several paths through a multiple inheritance graph, the access is that of the path that gives most access. [Example:

```
class W { public: void f(); };
class A : private virtual W { };
class B : public virtual W { };
class C : public A, public B {
  void f() { W::f(); } // OK
};
```

2 Since W::f() is available to C::f() along the public path through B, access is allowed. —end example]

11.8 Nested classes [class.access.nest]

A nested class is a member and as such has the same access rights as any other member. The members of an enclosing class have no special access to members of a nested class; the usual access rules (clause 11) shall be obeyed. [Example:

```
class E {
   int x;
   class B { };
   class I {
                                     // OK: E:: I can access E:: B
     B b;
      int y;
      void f(E* p, int i) {
        p->x = i;
                                     // OK: E:: I can access E::x
      }
   };
   int g(I*p) {
                                     // error: I::y is private
      return p->y;
 };
— end example]
```

11.8 Nested classes Member access control 242

Chapter 12 Special member functions

[special]

The default constructor (12.1), copy constructor and copy assignment operator (12.8), and destructor (12.4) are *special member functions*. [Note: The implementation will implicitly declare these member functions for a some class types when the program does not explicitly declare them, except as noted in 12.1. The implementation will implicitly define them if they are used, as specified in. See 12.1, 12.4 and 12.8. —end note] Programs shall not define implicitly-declared special member functions. Programs may explicitly refer to implicitly declared special member functions. [Example: a program may explicitly call, take the address of or form a pointer to member to an implicitly declared special member function.

- 2 [Note: the special member functions affect the way objects of class type are created, copied, and destroyed, and how values can be converted to values of other types. Often such special member functions are called implicitly. end note]
- Special member functions obey the usual access rules (clause 11). [*Example*: declaring a constructor protected ensures that only derived classes and friends can create objects using it. *end example*]

12.1 Constructors [class.ctor]

Constructors do not have names. A special declarator syntax using an optional sequence of *function-specifiers* (7.1.2) followed by the constructor's class name followed by a parameter list is used to declare or define the constructor. In such a declaration, optional parentheses around the constructor class name are ignored. [*Example:*

- 2 A constructor is used to initialize objects of its class type. Because constructors do not have names, they are never found during name lookup; however an explicit type conversion using the functional notation (5.2.3) will cause a constructor to be called to initialize an object. [Note: for initialization of objects of class type see 12.6. —end note]
- 3 A typedef-name shall not be used as the class-name in the declarator-id for a constructor declaration.
- 4 A constructor shall not be virtual (10.3) or static (9.4). A constructor can be invoked for a const, volatile or const volatile object. A constructor shall not be declared const, volatile, or const volatile (9.3.2). const and volatile semantics (7.1.6.1) are not applied on an object under construction. They come into effect when the constructor for the most derived object (1.8) ends. A constructor shall not be declared with a ref-qualifier.
- A default constructor for a class X is a constructor of class X that can be called without an argument. If there is no user-declared constructor for class X, a default constructor having no parameters is implicitly declared. An implicitlydeclared default constructor is an inline public member of its class. For a union-like class that has a variant member with a non-trivial default constructor, an implicitly-declared default constructor is defined as deleted (8.4). A default constructor is trivial if it is not user-provided (8.4) and if:
 - its class has no virtual functions (10.3) and no virtual base classes (10.1), and
 - all the direct base classes of its class have trivial default constructors, and
 - for all the non-static data members of its class that are of class type (or array thereof), each such class has a trivial default constructor.
- 6 Otherwise, the default constructor is *non-trivial*.
- A non-user-provided default constructor for a class is *implicitly defined* when it is used (3.2) to create an object of its class type (1.8). The implicitly-defined or explicitly-defaulted default constructor performs the set of initializations of the class that would be performed by a user-written default constructor for that class with no ctor-initializer (12.6.2) and an empty compound-statement. If that user-written default constructor would be ill-formed, the program is ill-formed. If that user-written default constructor would satisfy the requirements of a constexpr constructor (7.1.5), the implicitly-defined default constructor is constexpr. Before the non-user-provided default constructor for a class is implicitly defined, all the non-user-provided default constructors for its base classes and its non-static data members shall have been implicitly defined. [Note: an implicitly-declared default constructor has an exception-specification (15.4). An explicitly-defaulted definition has no implicit exception-specification. —end note]
- Default constructors are called implicitly to create class objects of static or automatic storage duration (3.7.1, 3.7.2) defined without an initializer (8.5), are called to create class objects of dynamic storage duration (3.7.3) created by a new-expression in which the new-initializer is omitted (5.3.4), or are called when the explicit type conversion syntax (5.2.3) is used. A program is ill-formed if the default constructor for an object is implicitly used and the constructor is not accessible (clause 11).
- [Note: 12.6.2 describes the order in which constructors for base classes and non-static data members are called and describes how arguments can be specified for the calls to these constructors. — end note]
- 10 A copy constructor (12.8) is used to copy objects of class type.
 - A union member shall not be of a class type (or array thereof) that has a non-trivial constructor.
- 11 No return type (not even void) shall be specified for a constructor. A return statement in the body of a constructor shall not specify a return value. The address of a constructor shall not be taken.

A functional notation type conversion (5.2.3) can be used to create new objects of its type. [*Note:* The syntax looks like an explicit call of the constructor. — *end note*] [*Example:*

```
complex zz = complex(1,2.3);
cprint( complex(7.8,1.2) );
```

- end example]
- An object created in this way is unnamed. [*Note:* 12.2 describes the lifetime of temporary objects. *end note*] [*Note:* explicit constructor calls do not yield lyalues, see 3.10. *end note*]
- 14 [*Note*: some language constructs have special semantics when used during construction; see 12.6.2 and 12.7. end note]
- During the construction of a const object, if the value of the object or any of its subobjects is accessed through an Ivalue that is not obtained, directly or indirectly, from the constructor's this pointer, the value of the object or subobject thus obtained is unspecified. [*Example:*

```
struct C;
 void no_opt(C*);
 struct C {
   int c;
   C() : c(0) { no_opt(this); }
 };
 const C cobj;
 void no_opt(C* cptr) {
   int i = cobj.c * 100;
                                     // value of cobj.c is unspecified
   cptr->c = 1;
   cout << cobj.c * 100</pre>
                                     // value of cobj.c is unspecified
         << '\n';
 }
— end example ]
```

12.2 Temporary objects

[class.temporary]

Temporaries of class type are created in various contexts: binding an rvalue to a reference (8.5.3), returning an rvalue (6.6.3), a conversion that creates an rvalue (4.1, 5.2.9, 5.2.11, 5.4), throwing an exception (15.1), entering a *handler* (15.3), and in some initializations (8.5). [*Note:* the lifetime of exception objects is described in 15.1. — *end note*] Even when the creation of the temporary object is avoided (12.8), all the semantic restrictions shall be respected as if the temporary object had been created. [*Example:* even if the copy constructor is not called, all the semantic restrictions, such as accessibility (clause 11), shall be satisfied. — *end example*]

```
[Example:
```

```
class X {
public:
   X(int);
```

- Here, an implementation might use a temporary in which to construct X(2) before passing it to f() using X's copyconstructor; alternatively, X(2) might be constructed in the space used to hold the argument. Also, a temporary might be used to hold the result of f(X(2)) before copying it to b using X's copy-constructor; alternatively, f()'s result might be constructed in b. On the other hand, the expression a=f(a) requires a temporary for the result of f(a), which is then assigned to a. —end example]
- When an implementation introduces a temporary object of a class that has a non-trivial constructor (12.1, 12.8), it shall ensure that a constructor is called for the temporary object. Similarly, the destructor shall be called for a temporary with a non-trivial destructor (12.4). Temporary objects are destroyed as the last step in evaluating the full-expression (1.9) that (lexically) contains the point where they were created. This is true even if that evaluation ends in throwing an exception. The value computations and side effects of destroying a temporary object are associated only with the full-expression, not with any specific subexpression.
- 4 There are two contexts in which temporaries are destroyed at a different point than the end of the full-expression. The first context is when a default constructor is called to initialize an element of an array. If the constructor has one or more default arguments, the destruction of every temporary created in a default argument expression is sequenced before the construction of the next array element, if any.
- The second context is when a reference is bound to a temporary. The temporary to which the reference is bound or the temporary that is the complete object of a subobject to which the reference is bound persists for the lifetime of the reference except as specified below. A temporary bound to a reference member in a constructor's ctor-initializer (12.6.2) persists until the constructor exits. A temporary bound to a reference parameter in a function call (5.2.2) persists until the completion of the full expression containing the call. A temporary bound to the returned value in a function return statement (6.6.3) persists until the function exits. The destruction of a temporary whose lifetime is not extended by being bound to a reference is sequenced before the destruction of every temporary which is constructed earlier in the same full-expression. If the lifetime of two or more temporaries to which references are bound ends at the same point, these temporaries are destroyed at that point in the reverse order of the completion of their construction. In addition, the destruction of temporaries bound to references shall take into account the ordering of destruction of objects with static or automatic storage duration (3.7.1, 3.7.2); that is, if obj1 is an object with the same storage duration as the temporary and created before obj1 is destroyed; if obj2 is an object with the same storage duration as the temporary and created after the temporary is created the temporary shall be destroyed after obj2 is destroyed. [Example:

```
struct S {
   S();
   S(int);
   friend S operator+(const S&, const S&);
```

```
~S();
};
S obj1;
const S& cr = S(16)+S(23);
S obj2;
```

the expression C(16)+C(23) creates three temporaries. A first temporary T1 to hold the result of the expression C(16), a second temporary T2 to hold the result of the expression C(23), and a third temporary T3 to hold the result of the addition of these two expressions. The temporary T3 is then bound to the reference cr. It is unspecified whether T1 or T2 is created first. On an implementation where T1 is created before T2, it is guaranteed that T2 is destroyed before T1. The temporaries T1 and T2 are bound to the reference parameters of operator+; these temporaries are destroyed at the end of the full expression containing the call to operator+. The temporary T3 bound to the reference cr is destroyed at the end of cr's lifetime, that is, at the end of the program. In addition, the order in which T3 is destroyed takes into account the destruction order of other objects with static storage duration. That is, because obj1 is constructed before T3, and T3 is constructed before obj2, it is guaranteed that obj2 is destroyed before T3, and that T3 is destroyed before obj1. —end example]

12.3 Conversions [class.conv]

Type conversions of class objects can be specified by constructors and by conversion functions. These conversions are called *user-defined conversions* and are used for implicit type conversions (clause 4), for initialization (8.5), and for explicit type conversions (5.4, 5.2.9).

- 2 User-defined conversions are applied only where they are unambiguous (10.2, 12.3.2). Conversions obey the access control rules (clause 11). Access control is applied after ambiguity resolution (3.4).
- 3 [Note: See 13.3 for a discussion of the use of conversions in function calls as well as examples below. —end note]
- 4 At most one user-defined conversion (constructor or conversion function) is implicitly applied to a single value.

[Example:

User-defined conversions are used implicitly only if they are unambiguous. A conversion function in a derived class does not hide a conversion function in a base class unless the two functions convert to the same type. Function overload resolution (13.3.3) selects the best conversion function to perform the conversion. [*Example:*

12.3.1 Conversion by constructor

[class.conv.ctor]

A constructor declared without the *function-specifier* explicit that can be called with a single parameter specifies a conversion from the type of its first parameter to the type of its class. Such a constructor is called a converting constructor. [*Example:*

— end example]

An explicit constructor constructs objects just like non-explicit constructors, but does so only where the direct-initialization syntax (8.5) or where casts (5.2.9, 5.4) are explicitly used. A default constructor may be an explicit constructor; such a constructor will be used to perform default-initialization or value-initialization (8.5). [Example:

```
struct Z {
  explicit Z();
  explicit Z(int);
};
Za;
                                      // OK: default-initialization performed
Z a1 = 1;
                                      // error: no implicit conversion
Z = Z(1);
                                      // OK: direct initialization syntax used
Z a2(1);
                                      // OK: direct initialization syntax used
Z* p = new Z(1);
                                      // OK: direct initialization syntax used
Z a4 = (Z)1;
                                      // OK: explicit cast used
```

```
Z a5 = static_cast<Z>(1);  // OK: explicit cast used
— end example ]
```

3 A non-explicit copy-constructor (12.8) is a converting constructor. An implicitly-declared copy constructor is not an explicit constructor; it may be called for implicit type conversions.

12.3.2 Conversion functions

[class.conv.fct]

A member function of a class X with a name of the form

```
conversion-function-id:
    operator conversion-type-id

conversion-type-id:
    type-specifier-seq conversion-declaratoropt

conversion-declarator:
    ptr-operator conversion-declaratoropt
```

specifies a conversion from X to the type specified by the *conversion-type-id*. Such member functions are called conversion functions. Classes, enumerations, and *typedef-names* shall not be declared in the *type-specifier-seq*. Neither parameter types nor return type can be specified. The type of a conversion function (8.3.5) is "function taking no parameter returning *conversion-type-id*." A conversion function is never used to convert a (possibly cv-qualified) object to the (possibly cv-qualified) same object type (or a reference to it), to a (possibly cv-qualified) base class of that type (or a reference to it), or to (possibly cv-qualified) void. ¹⁰⁷⁾

[Example:

```
struct X {
   operator int();
};

void f(X a) {
   int i = int(a);
   i = (int)a;
   i = a;
}
```

In all three cases the value assigned will be converted by X::operator int(). —end example]

2 A conversion function may be explicit (7.1.2), in which case it is only considered as a user-defined conversion for direct-initialization (8.5). Otherwise, user-defined conversions are not restricted to use in assignments and initializations. [Example:

```
class Y { };
struct Z {
   explicit operator Y() const;
};
void h(Z z) {
```

¹⁰⁷⁾ Even though never directly called to perform a conversion, such conversion functions can be declared and can potentially be reached through a call to a virtual conversion function in a base class

— end example]

The *conversion-type-id* shall not represent a function type nor an array type. The *conversion-type-id* in a *conversion-function-id* is the longest possible sequence of *conversion-declarators*. [Note: this prevents ambiguities between the declarator operator * and its expression counterparts. [Example:

The * is the pointer declarator and not the multiplication operator. — end example] — end note]

- 4 Conversion functions are inherited.
- 5 Conversion functions can be virtual.
- 6 Conversion functions cannot be declared static.

12.4 Destructors [class.dtor]

- A special declarator syntax using an optional *function-specifier* (7.1.2) followed by $\tilde{}$ followed by the destructor's class name followed by an empty parameter list is used to declare the destructor in a class definition. In such a declaration, the $\tilde{}$ followed by the destructor's class name can be enclosed in optional parentheses; such parentheses are ignored. A *typedef-name* shall not be used as the *class-name* following the \sim in the declarator for a destructor declaration.
- A destructor is used to destroy objects of its class type. A destructor takes no parameters, and no return type can be specified for it (not even void). The address of a destructor shall not be taken. A destructor shall not be static. A destructor can be invoked for a const, volatile or const volatile object. A destructor shall not be declared const, volatile or const volatile or const volatile semantics (7.1.6.1) are not applied on an object under destruction. They stop being in effect when the destructor for the most derived object (1.8) starts. A destructor shall not be declared with a *ref-qualifier*.
- If a class has no user-declared destructor, a destructor is declared implicitly. An implicitly-declared destructor is an inline public member of its class. If the class is a union-like class that has a variant member with a non-trivial destructor, an implicitly-declared destructor is defined as deleted (8.4). A destructor is *trivial* if it is not user-provided and if:
 - all of the direct base classes of its class have trivial destructors and

- for all of the non-static data members of its class that are of class type (or array thereof), each such class has a trivial destructor.
- 4 Otherwise, the destructor is *non-trivial*.
- 5 A non-user-provided destructor is *implicitly defined* when it is used to destroy an object of its class type (3.7). A program is ill-formed if the class for which a destructor is implicitly defined or explicitly defaulted has:
 - a non-static data member of class type (or array thereof) with an inaccessible destructor, or
 - a base class with an inaccessible destructor.

Before the non-user-provided destructor for a class is implicitly defined, all the non-user-defined destructors for its base classes and its non-static data members shall have been implicitly defined. [*Note:* an implicitly-declared destructor has an *exception-specification* (15.4). An explictly defaulted definition has no implicit *exception-specification*. — *end note*]

- After executing the body of the destructor and destroying any automatic objects allocated within the body, a destructor for class X calls the destructors for X's direct non-variant members, the destructors for X's direct base classes and, if X is the type of the most derived class (12.6.2), its destructor calls the destructors for X's virtual base classes. All destructors are called as if they were referenced with a qualified name, that is, ignoring any possible virtual overriding destructors in more derived classes. Bases and members are destroyed in the reverse order of the completion of their constructor (see 12.6.2). A return statement (6.6.3) in a destructor might not directly return to the caller; before transferring control to the caller, the destructors for the members and bases are called. Destructors for elements of an array are called in reverse order of their construction (see 12.6).
- 7 A destructor can be declared virtual (10.3) or pure virtual (10.4); if any objects of that class or any derived class are created in the program, the destructor shall be defined. If a class has a base class with a virtual destructor, its destructor (whether user- or implicitly- declared) is virtual.
- 8 [Note: some language constructs have special semantics when used during destruction; see 12.7. —end note]

A union member shall not be of a class type (or array thereof) that has a non-trivial destructor.

- Destructors are invoked implicitly (1) for a constructed object with static storage duration (3.7.1) at program termination (3.6.3), (2) for a constructed object with automatic storage duration (3.7.2) when the block in which the object is created exits (6.7), (3) for a constructed temporary object when the lifetime of the temporary object ends (12.2), (4) for a constructed object allocated by a *new-expression* (5.3.4), through use of a *delete-expression* (5.3.5), (5) in several situations due to the handling of exceptions (15.3). A program is ill-formed if an object of class type or array thereof is declared and the destructor for the class is not accessible at the point of the declaration. Destructors can also be invoked explicitly.
- At the point of definition of a virtual destructor (including an implicit definition (12.8)), the non-array deallocation function is looked up in the scope of the destructor's class (10.2), and, if no declaration is found, the function is looked up in the global scope. If the result of this lookup is ambiguous or inaccessible, or if the lookup selects a placement deallocation function, the program is ill-formed. [*Note:* this assures that a deallocation function corresponding to the dynamic type of an object is available for the *delete-expression* (12.5). *end note*]
- In an explicit destructor call, the destructor name appears as a followed by a *type-name* that names the destructor's class type. The invocation of a destructor is subject to the usual rules for member functions (9.3), that is, if the object is not of the destructor's class type and not of a class derived from the destructor's class type, the program has undefined behavior (except that invoking delete on a null pointer has no effect). [*Example*:

— end note]

```
struct B {
  virtual ~B() { }
struct D : B {
  ~D() { }
};
D D_object;
typedef B B_alias;
B* B_ptr = &D_object;
void f() {
  D_object.B::~B();
                                    // calls B's destructor
  B_ptr->~B();
                                    // calls D's destructor
  B_ptr->~B_alias();
                                    // calls D's destructor
  B_ptr->B_alias::~B();
                                   // calls B's destructor
  B_ptr->B_alias::~B_alias();
                                   // calls B's destructor
```

— end example] [Note: an explicit destructor call must always be written using a member access operator (5.2.5) or a qualified-id (5.1); in particular, the unary-expression ~X() in a member function is not an explicit destructor call (5.3.1). — end note]

12 [Note: explicit calls of destructors are rarely needed. One use of such calls is for objects placed at specific addresses using a new-expression with the placement option. Such use of explicit placement and destruction of objects can be necessary to cope with dedicated hardware resources and for writing memory management facilities. For example,

- Once a destructor is invoked for an object, the object no longer exists; the behavior is undefined if the destructor is invoked for an object whose lifetime has ended (3.8). [*Example:* if the destructor for an automatic object is explicitly invoked, and the block is subsequently left in a manner that would ordinarily invoke implicit destruction of the object, the behavior is undefined. *end example*]
- 14 [*Note:* the notation for explicit call of a destructor can be used for any scalar type name (5.2.4). Allowing this makes it possible to write code without having to know if a destructor exists for a given type. For example,

```
typedef int I;
I* p;
p->I::~I();

— end note]
```

12.5 Free store [class.free]

- 1 Any allocation function for a class T is a static member (even if not explicitly declared static).
- 2 [Example:

— end example]

- When an object is deleted with a *delete-expression* (5.3.5), a *deallocation function* (operator delete() for non-array objects or operator delete[] () for arrays) is (implicitly) called to reclaim the storage occupied by the object (3.7.3.2).
- 4 If a *delete-expression* begins with a unary: operator, the deallocation function's name is looked up in global scope. Otherwise, if the *delete-expression* is used to deallocate a class object whose static type has a virtual destructor, the deallocation function is the one selected at the point of definition of the dynamic type's virtual destructor (12.4). Otherwise, if the *delete-expression* is used to deallocate an object of class T or array thereof, the static and dynamic types of the object shall be identical and the deallocation function's name is looked up in the scope of T. If this lookup fails to find the name, the name is looked up in the global scope. If the result of the lookup is ambiguous or inaccessible, or if the lookup selects a placement deallocation function, the program is ill-formed.
- When a *delete-expression* is executed, the selected deallocation function shall be called with the address of the block of storage to be reclaimed as its first argument and (if the two-parameter style is used) the size of the block as its second argument. ¹⁰⁹
- 6 Any deallocation function for a class X is a static member (even if not explicitly declared static). [Example:

¹⁰⁸⁾ A similar provision is not needed for the array version of operator delete because 5.3.5 requires that in this situation, the static type of the *delete-expression*'s operand be the same as its dynamic type.

¹⁰⁹⁾ If the static type in the *delete-expression* is different from the dynamic type and the destructor is not virtual the size might be incorrect, but that case is already undefined; see 5.3.5.

```
class X {
   void operator delete(void*);
   void operator delete[](void*, std::size_t);
};

class Y {
   void operator delete(void*, std::size_t);
   void operator delete[](void*);
};

— end example]
```

7 Since member allocation and deallocation functions are static they cannot be virtual. [Note: however, when the cast-expression of a delete-expression refers to an object of class type, because the deallocation function actually called is looked up in the scope of the class that is the dynamic type of the object, if the destructor is virtual, the effect is the same. For example,

```
struct B {
  virtual ~B();
  void operator delete(void*, std::size_t);
};

struct D : B {
  void operator delete(void*);
};

void f() {
  B* bp = new D;
  delete bp;  //1: uses D::operator delete(void*)
}
```

Here, storage for the non-array object of class D is deallocated by D::operator delete(), due to the virtual destructor. — end note] [Note: virtual destructors have no effect on the deallocation function actually called when the cast-expression of a delete-expression refers to an array of objects of class type. For example,

```
— end note]
```

Access to the deallocation function is checked statically. Hence, even though a different one might actually be executed, the statically visible deallocation function is required to be accessible. [Example: for the call on line //1 above, if B::operator delete() had been private, the delete expression would have been ill-formed. —end example]

12.6 Initialization [class.init]

- When no initializer is specified for an object of (possibly cv-qualified) class type (or array thereof), or the initializer has the form (), the object is initialized as specified in 8.5.
- 2 An object of class type (or array thereof) can be explicitly initialized; see 12.6.1 and 12.6.2.
- When an array of class objects is initialized (either explicitly or implicitly), the constructor shall be called for each element of the array, following the subscript order; see 8.3.4. [*Note:* destructors for the array elements are called in reverse order of their construction. end note]

12.6.1 Explicit initialization

[class.expl.init]

An object of class type can be initialized with a parenthesized *expression-list*, where the *expression-list* is construed as an argument list for a constructor that is called to initialize the object. Alternatively, a single *assignment-expression* can be specified as an *initializer* using the = form of initialization. Either direct-initialization semantics or copy-initialization semantics apply; see 8.5. [*Example*:

```
struct complex {
  complex();
  complex(double);
  complex(double,double);
};
complex sqrt(complex,complex);
complex a(1);
                                     // initialize by a call of
                                     //complex(double)
complex b = a;
                                     // initialize by a copy of a
complex c = complex(1,2);
                                     // construct complex(1,2)
                                     // using complex(double, double)
                                     // copy it into c
complex d = sqrt(b,c);
                                     // call sqrt(complex,complex)
                                     // and copy the result into d
                                     // initialize by a call of
complex e;
                                     //complex()
complex f = 3;
                                     // construct complex(3) using
                                     //complex(double)
                                     // copy it into f
complex g = \{ 1, 2 \};
                                     // error: constructor is required
```

- end example [Note: overloading of the assignment operator (13.5.3) has no effect on initialization. end note
- When an aggregate (whether class or array) contains members of class type and is initialized by a brace-enclosed *initializer-list* (8.5.1), each such member is copy-initialized (see 8.5) by the corresponding *assignment-expression*. If there are fewer *initializers* in the *initializer-list* than members of the aggregate, each member not explicitly initialized

256

shall be value-initialized (8.5). [Note: 8.5.1 describes how assignment-expressions in an initializer-list are paired with the aggregate members they initialize. — end note] [Example:

```
complex v[6] = \{ 1, complex(1,2), complex(), 2 \};
```

Here, complex::complex(double) is called for the initialization of v[0] and v[3], complex::complex(double, double) is called for the initialization of v[1], complex::complex() is called for the initialization v[2], v[4], and v[5]. For another example,

```
struct X {
  int i;
  float f;
  complex c;
} x = \{ 99, 88.8, 77.7 \};
```

Here, x.i is initialized with 99, x.f is initialized with 88.8, and complex::complex(double) is called for the initialization of x.c. —end example] [Note: braces can be elided in the initializer-list for any aggregate, even if the aggregate has members of a class type with user-defined type conversions; see 8.5.1. — end note

- [Note: if T is a class type with no default constructor, any declaration of an object of type T (or array thereof) is ill-formed if no *initializer* is explicitly specified (see 12.6 and 8.5). — end note
- 4 [Note: the order in which objects with static storage duration are initialized is described in 3.6.2 and 6.7. —end note]

12.6.2 Initializing bases and members

[class.base.init]

In the definition of a constructor for a class, initializers for direct and virtual base subobjects and non-static data members can be specified by a ctor-initializer, which has the form

```
ctor-initializer:
       : mem-initializer-list
mem-initializer-list:
       mem-initializer ...ont
       mem-initializer, mem-initializer-list...opt
mem-initializer:
       mem-initializer-id (expression-list<sub>opt</sub>)
mem-initializer-id:
       ::_{opt} nested-name-specifier<sub>opt</sub> class-name
       identifier
```

2 Names in a mem-initializer-id are looked up in the scope of the constructor's class and, if not found in that scope, are looked up in the scope containing the constructor's definition. [Note: if the constructor's class contains a member with the same name as a direct or virtual base class of the class, a mem-initializer-id naming the member or base class and composed of a single identifier refers to the class member. A mem-initializer-id for the hidden base class may be specified using a qualified name. — end note] Unless the mem-initializer-id names the constructor's class, a non-static data member of the constructor's class or a direct or virtual base of that class, the mem-initializer is ill-formed. A mem-initializer-list can initialize a base class using any name that denotes that base class type. [Example:

```
struct A { A(); };
 typedef A global_A;
 struct B { };
```

```
struct C: public A, public B { C(); };
C::C(): global_A() { }  // mem-initializer for base A
```

— end example]

A mem-initializer-list can delegate to another constructor of the constructor's class using any name that denotes the constructor's class itself. If a mem-initializer-id designates the constructor's class, it shall be the only mem-initializer; the constructor is a delegating constructor, and the constructor selected by the mem-initializer is the target constructor. The principal constructor is the first constructor invoked in the construction of an object (that is, not a target constructor for that object's construction). The target constructor is selected by overload resolution. Once the target constructor returns, the body of the delegating constructor is executed. If a constructor delegates to itself directly or indirectly, the program is ill-formed; no diagnostic is required. [Example:

— end example] If a mem-initializer-id is ambiguous because it designates both a direct non-virtual base class and an inherited virtual base class, the mem-initializer is ill-formed. [Example:

- end example] A ctor-initializer may initialize the member of an anonymous union that is a member of the constructor's class. If a ctor-initializer specifies more than one mem-initializer for the same member, for the same base class or for multiple members of the same union (including members of anonymous unions), the ctor-initializer is ill-formed.
- The *expression-list* in a *mem-initializer* is used to initialize the base class or non-static data member subobject denoted by the *mem-initializer-id*. The semantics of a *mem-initializer* are as follows:
 - if the *expression-list* of the *mem-initializer* is omitted, the base class or member subobject is value-initialized (see 8.5);
 - otherwise, the subobject indicated by *mem-initializer-id* is direct-initialized using *expression-list* as the *initializer* (see 8.5).

[Example:

```
struct B1 { B1(int); /* ... */ };
struct B2 { B2(int); /* ... */ };
struct D : B1, B2 {
  D(int);
  B1 b;
  const int c;
};
```

```
D::D(int a) : B2(a+1), B1(a+2), c(a+3), b(a+4)
  { /* ... */ }
D d(10);
```

— end example The initialization of each base and member constitutes a full-expression. Any expression in a mem*initializer* is evaluated as part of the full-expression that performs the initialization.

- If a given non-static data member or base class is not named by a mem-initializer-id (including the case where there is no mem-initializer-list because the constructor has no ctor-initializer), then
 - If the entity is a non-static non-variant data member of (possibly cv-qualified) class type (or array thereof) or a base class, and the entity class is a non-trivial class, the entity is default-initialized (8.5). If the entity is a non-static data member of a const-qualified type, the entity class shall have a user-provided default constructor.
 - Otherwise, the entity is not initialized. If the entity is of const-qualified type or reference type, or of a (possibly cy-qualified) trivial class type (or array thereof) containing (directly or indirectly) a member of a const-qualified type, the program is ill-formed.

After the call to a constructor for class X has completed, if a member of X is neither specified in the constructor's meminitializers, nor default-initialized, nor value-initialized, nor given a value during execution of the compound-statement of the body of the constructor, the member has indeterminate value.

- Initialization shall proceed in the following order:
 - First, and only for the constructor of the most derived class as described below, virtual base classes shall be initialized in the order they appear on a depth-first left-to-right traversal of the directed acyclic graph of base classes, where "left-to-right" is the order of appearance of the base class names in the derived class base-specifierlist.
 - Then, direct base classes shall be initialized in declaration order as they appear in the base-specifier-list (regardless of the order of the mem-initializers).
 - Then, non-static data members shall be initialized in the order they were declared in the class definition (again regardless of the order of the mem-initializers).
 - Finally, the *compound-statement* of the constructor body is executed.

[Note: the declaration order is mandated to ensure that base and member subobjects are destroyed in the reverse order of initialization. — end note]

All subobjects representing virtual base classes are initialized by the constructor of the most derived class (1.8). If the constructor of the most derived class does not specify a mem-initializer for a virtual base class V, then V's default constructor is called to initialize the virtual base class subobject. If V does not have an accessible default constructor, the initialization is ill-formed. A mem-initializer naming a virtual base class shall be ignored during execution of the constructor of any class that is not the most derived class. [Example:

```
struct V {
  V();
  V(int);
};
struct A : virtual V \{
```

```
A();
  A(int);
};
struct B : virtual V {
  B();
  B(int);
};
struct C : A, B, virtual V {
  C();
  C(int);
};
A::A(int i) : V(i) { /* ... */ }
B::B(int i) { /* ... */ }
C::C(int i) { /* ... */ }
V v(1);
                     // use V(int)
A a(2);
                      // use V(int)
B b(3);
                      // use V()
Cc(4);
                      // use V()
```

7 Names in the *expression-list* of a *mem-initializer* are evaluated in the scope of the constructor for which the *mem-initializer* is specified. [*Example*:

```
class X {
   int a;
   int b;
   int i;
   int j;
public:
   const int& r;
   X(int i): r(a), b(i), i(i), j(this->i) { }
};
```

initializes X::r to refer to X::a, initializes X::b with the value of the constructor parameter i, initializes X::i with the value of the constructor parameter i, and initializes X::j with the value of X::i; this takes place each time an object of class X is created. — end example] [Note: because the mem-initializer are evaluated in the scope of the constructor, the this pointer can be used in the expression-list of a mem-initializer to refer to the object being initialized. — end note]

Member functions (including virtual member functions, 10.3) can be called for an object under construction. Similarly, an object under construction can be the operand of the typeid operator (5.2.8) or of a dynamic_cast (5.2.7). However, if these operations are performed in a *ctor-initializer* (or in a function called directly or indirectly from a *ctor-initializer*) before all the *mem-initializers* for base classes have completed, the result of the operation is undefined. [*Example:*

```
class A {
public:
   A(int);
```

— end example]

```
};
class B : public A {
  int j;
public:
  int f();
  B() : A(f()),
                       // undefined: calls member function
                        // but base A not yet initialized
  j(f()) { }
                        // well-defined: bases are all initialized
};
class C {
public:
  C(int);
class D : public B, C {
  int i;
public:
  D() : C(f()),
                       // undefined: calls member function
                       // but base C not yet initialized
  i(f()) { }
                        // well-defined: bases are all initialized
};
```

- end example]
- 9 [Note: 12.7 describes the result of virtual function calls, typeid and dynamic_casts during construction for the well-defined cases; that is, describes the polymorphic behavior of an object under construction. —end note]
- A *mem-initializer* followed by an ellipsis is a pack expansion (14.5.3) that initializes the base classes specified by a pack expansion in the *base-specifier-list* for the class. [*Example:*

```
template<class... Mixins>
class X : public Mixins... {
public:
    X(const Mixins&... mixins) : Mixins(mixins)... { }
};

—end example]
```

12.7 Construction and destruction

[class.cdtor]

For an object of non-trivial class type (clause 9), before the constructor begins execution and after the destructor finishes execution, referring to any non-static member or base class of the object results in undefined behavior. [Example:

```
struct X { int i; };
struct Y : X { Y(); };  // non-trivial
struct A { int a; };
struct B : public A { int j; Y y; };  // non-trivial
```

```
extern B bobj;
     B* pb = \&bobj;
                                                    // OK
     int* p1 = &bobj.a;
                                                    // undefined, refers to base class member
     int* p2 = &bobj.y.i;
                                                    // undefined, refers to member's member
     A* pa = &bobj;
                                                    // undefined, upcast to a base class type
                                                    // definition of bobj
     B bobj;
     extern X xobj;
     int* p3 = &xobj.i;
                                                   //OK, X is a trivial class
     X xobj;
2 For another example,
     struct W { int j; };
     struct X : public virtual W { };
     struct Y {
        int *p;
       X x;
        Y(): p(&x.j) { // undefined, x is not yet constructed
     };
    — end example ]
```

To explicitly or implicitly convert a pointer (an Ivalue) referring to an object of class X to a pointer (reference) to a direct or indirect base class B of X, the construction of X and the construction of all of its direct or indirect bases that directly or indirectly derive from B shall have started and the destruction of these classes shall not have completed, otherwise the conversion results in undefined behavior. To form a pointer to (or access the value of) a direct non-static member of an object obj, the construction of obj shall have started and its destruction shall not have completed, otherwise the computation of the pointer value (or accessing the member value) results in undefined behavior. [Example:

```
struct A { };
struct B : virtual A { };
struct C : B { };
struct D : virtual A { D(A*); };
struct X { X(A*); };
struct E : C, D, X {
  E() : D(this),
                         // undefined: upcast from E* to A*
                         // might use path E* \rightarrow D* \rightarrow A*
                         // but D is not constructed
                         //D((C*)this), // defined:
                         /\!/ E* \rightarrow C* defined because E() has started
                         // and C* \rightarrow A* defined because
                         // C fully constructed
  X(this) {
                         // defined: upon construction of X,
                         // C/B/D/A sublattice is fully constructed
  }
};
```

— end example]

Member functions, including virtual functions (10.3), can be called during construction or destruction (12.6.2). When a virtual function is called directly or indirectly from a constructor (including from the *mem-initializer* for a data member) or from a destructor, and the object to which the call applies is the object under construction or destruction, the function called is the one defined in the constructor or destructor's own class or in one of its bases, but not a function overriding it in a class derived from the constructor or destructor's class, or overriding it in one of the other base classes of the most derived object (1.8). If the virtual function call uses an explicit class member access (5.2.5) and the object-expression refers to the object under construction or destruction but its type is neither the constructor or destructor's own class or one of its bases, the result of the call is undefined. [Example:

```
struct V {
  virtual void f();
  virtual void g();
};
struct A : virtual V {
  virtual void f();
struct B : virtual V {
  virtual void g();
  B(V*, A*);
};
struct D : A, B {
  virtual void f();
  virtual void g();
  D() : B((A*)this, this) { }
};
B::B(V* v, A* a) {
  f();
                      // calls V::f, not A::f
                      // calls B::g, not D::g
  g();
  v->g();
                      // v is base of B, the call is well-defined, calls B::g
  a->f();
                      // undefined behavior, a's type not a base of B
```

- end example]
- The typeid operator (5.2.8) can be used during construction or destruction (12.6.2). When typeid is used in a constructor (including from the *mem-initializer* for a data member) or in a destructor, or used in a function called (directly or indirectly) from a constructor or destructor, if the operand of typeid refers to the object under construction or destruction, typeid yields the std::type_info object representing the constructor or destructor's class. If the operand of typeid refers to the object under construction or destruction and the static type of the operand is neither the constructor or destructor's class nor one of its bases, the result of typeid is undefined.
- 6 Dynamic_casts (5.2.7) can be used during construction or destruction (12.6.2). When a dynamic_cast is used in a constructor (including from the *mem-initializer* for a data member) or in a destructor, or used in a function called (directly or indirectly) from a constructor or destructor, if the operand of the dynamic_cast refers to the object under

construction or destruction, this object is considered to be a most derived object that has the type of the constructor or destructor's class. If the operand of the dynamic_cast refers to the object under construction or destruction and the static type of the operand is not a pointer to or object of the constructor or destructor's own class or one of its bases, the dynamic_cast results in undefined behavior.

[Example:

```
struct V {
    virtual void f();
 struct A : virtual V { };
 struct B : virtual V {
    B(V*, A*);
 };
 struct D : A, B {
   D() : B((A*)this, this) { }
 };
 B::B(V* v, A* a) {
    typeid(*this);
                                       // type_info for B
    typeid(*v);
                                       // well-defined: *v has type V, a base of B
                                       // yields type_info for B
    typeid(*a);
                                       // undefined behavior: type A not a base of B
    dynamic_cast<B*>(v);
                                       // well-defined: v of type V*, V base of B
                                       // results in B*
    dynamic_cast<B*>(a);
                                       // undefined behavior,
                                       // a has type A*, A not a base of B
 }
— end example]
```

12.8 Copying class objects

[class.copy]

- A class object can be copied in two ways, by initialization (12.1, 8.5), including for function argument passing (5.2.2) and for function value return (6.6.3), and by assignment (5.17). Conceptually, these two operations are implemented by a copy constructor (12.1) and copy assignment operator (13.5.3).
- A non-template constructor for class X is a *copy* constructor if its first parameter is of type X&, const X&, volatile X& or const volatile X&, and either there are no other parameters or else all other parameters have default arguments (8.3.6).¹¹⁰⁾ [Example: X::X(const X&) and X::X(X&,int=1) are copy constructors.

```
struct X {
    X(int);
    X(const X&, int = 1);
};
```

¹¹⁰⁾ Because a template constructor or a constructor whose first parameter is an rvalue reference is never a copy constructor, the presence of such a constructor does not suppress the implicit declaration of a copy constructor. Such constructors participate in overload resolution with other constructors, including copy constructors, and, if selected, will be used to copy an object.

— end example] — end note] [Note: if a class X only has a copy constructor with a parameter of type X&, an initializer of type const X or volatile X cannot initialize an object of type (possibly cv-qualified) X. [Example:

A declaration of a constructor for a class X is ill-formed if its first parameter is of type (optionally cv-qualified) X and either there are no other parameters or else all other parameters have default arguments. A member function template is never instantiated to perform the copy of a class object to an object of its class type. [Example:

```
struct S {
   template<typename T> S(T);
};

S f();

void g() {
   S a( f() );  // does not instantiate member template
}
```

4 If the class definition does not explicitly declare a copy constructor, one is declared *implicitly*. If the class is a union-like class that has a variant member with a non-trivial copy constructor, an implicitly-declared copy constructor is defined as deleted (8.4). Thus, for the class definition

```
struct X {
   X(const X&, int);
};
```

— end example]

a copy constructor is implicitly-declared. If the user-declared constructor is later defined as

```
X::X(const X& x, int i =0) { /* ... */ }
```

then any use of X's copy constructor is ill-formed because of the ambiguity; no diagnostic is required.

5 The implicitly-declared copy constructor for a class X will have the form

```
X::X(const X&)
```

if

- each direct or virtual base class B of X has a copy constructor whose first parameter is of type const B& or const volatile B&, and
- for all the non-static data members of X that are of a class type M (or array thereof), each such class type has a copy constructor whose first parameter is of type const M& or const volatile M&. 111)

Otherwise, the implicitly declared copy constructor will have the form

```
X::X(X&)
```

An implicitly-declared copy constructor is an inline public member of its class.

- 6 A copy constructor for class X is *trivial* if it is not user-provided (8.4) and if
 - class X has no virtual functions (10.3) and no virtual base classes (10.1), and
 - each direct base class of X has a trivial copy constructor, and
 - for all the non-static data members of X that are of class type (or array thereof), each such class type has a trivial copy constructor;

otherwise the copy constructor is non-trivial.

- A non-user-provided copy constructor is *implicitly defined* if it is used to initialize an object of its class type from a copy of an object of its class type or of a class type derived from its class type ¹¹². [*Note:* the copy constructor is implicitly defined even if the implementation elided its use (12.2). —*end note*] A program is ill-formed if the class for which a copy constructor is implicitly defined or explicitly defaulted has:
 - a non-static data member of class type (or array thereof) with an inaccessible or ambiguous copy constructor, or
 - a base class with an inaccessible or ambiguous copy constructor.

Before the non-user-provided copy constructor for a class is implicitly defined, all non-user-provided copy constructors for its direct and virtual base classes and its non-static data members shall have been implicitly defined. [*Note:* an implicitly-declared copy constructor has an *exception-specification* (15.4). An explicitly-defaulted definition has no implicit *exception-specification*. — *end note*]

- The implicitly-defined or explicitly-defaulted copy constructor for class X performs a memberwise copy of its subobjects. The order of copying is the same as the order of initialization of bases and members in a user-defined constructor (see 12.6.2). Each subobject is copied in the manner appropriate to its type:
 - if the subobject is of class type, the copy constructor for the class is used;
 - if the subobject is an array, each element is copied, in the manner appropriate to the element type;

¹¹¹⁾ This implies that the reference parameter of the implicitly-declared copy constructor cannot bind to a volatile lvalue; see C.1.8.

¹¹²⁾ See 8.5 for more details on direct and copy initialization.

— if the subobject is of scalar type, the built-in assignment operator is used.

Virtual base class subobjects shall be copied only once by the implicitly-defined copy constructor (see 12.6.2).

A user-declared *copy* assignment operator X::operator= is a non-static non-template member function of class X with exactly one parameter of type X, X&, const X&, volatile X& or const volatile X&.¹¹³⁾ [*Note:* an overloaded assignment operator must be declared to have only one parameter; see 13.5.3. —*end note*] [*Note:* more than one form of copy assignment operator may be declared for a class. —*end note*] [*Note:* if a class X only has a copy assignment operator with a parameter of type X&, an expression of type const X cannot be assigned to an object of type X. [*Example:*

If the class definition does not explicitly declare a copy assignment operator, one is declared *implicitly*. If the class is a union-like class that has a variant member with a non-trivial copy assignment operator, an implicitly-declared copy assignment operator is defined as deleted (8.4). The implicitly-declared copy assignment operator for a class X will have

the form

```
X& X::operator=(const X&)
```

— end example] — end note]

if

- each direct base class B of X has a copy assignment operator whose parameter is of type const B&, const volatile B& or B, and
- for all the non-static data members of X that are of a class type M (or array thereof), each such class type has a copy assignment operator whose parameter is of type const M&, const volatile M& or M. 114)

Otherwise, the implicitly declared copy assignment operator will have the form

```
X& X::operator=(X&)
```

The implicitly-declared copy assignment operator for class X has the return type X&; it returns the object for which the assignment operator is invoked, that is, the object assigned to. An implicitly-declared copy assignment operator is an inline public member of its class. Because a copy assignment operator is implicitly declared for a class if not declared by the user, a base class copy assignment operator is always hidden by the copy assignment operator of a derived class (13.5.3). A using-declaration (7.3.3) that brings in from a base class an assignment operator with a parameter type

¹¹³⁾ Because a template assignment operator or an assignment operator taking an rvalue reference parameter is never a copy assignment operator, the presence of such an assignment operator does not suppress the implicit declaration of a copy assignment operator. Such assignment operators participate in overload resolution with other assignment operators, including copy assignment operators, and, if selected, will be used to assign an object.

¹¹⁴⁾ This implies that the reference parameter of the implicitly-declared copy assignment operator cannot bind to a volatile lvalue; see C.1.8.

that could be that of a copy-assignment operator for the derived class is not considered an explicit declaration of a copy-assignment operator and does not suppress the implicit declaration of the derived class copy-assignment operator; the operator introduced by the *using-declaration* is hidden by the implicitly-declared copy-assignment operator in the derived class.

- 11 A copy assignment operator for class X is *trivial* if it is not user-provided and if
 - class X has no virtual functions (10.3) and no virtual base classes (10.1), and
 - each direct base class of X has a trivial copy assignment operator, and
 - for all the non-static data members of X that are of class type (or array thereof), each such class type has a trivial copy assignment operator;

otherwise the copy assignment operator is non-trivial.

- A non-user-provided copy assignment operator is *implicitly defined* when an object of its class type is assigned a value of its class type or a value of a class type derived from its class type. A program is ill-formed if the class for which a copy assignment operator is implicitly defined or explicitly defaulted has:
 - a non-static data member of const type, or
 - a non-static data member of reference type, or
 - a non-static data member of class type (or array thereof) with an inaccessible copy assignment operator, or
 - a base class with an inaccessible copy assignment operator.

Before the non-user-provided copy assignment operator for a class is implicitly defined, all non-user-provided copy assignment operators for its direct base classes and its non-static data members shall have been implicitly defined. [*Note:* an implicitly-declared copy assignment operator has an *exception-specification* (15.4). An explicitly-defaulted definition has no implicit *exception-specification*. — *end note*]

- The implicitly-defined or explicitly-defaulted copy assignment operator for class X performs memberwise assignment of its subobjects. The direct base classes of X are assigned first, in the order of their declaration in the *base-specifier-list*, and then the immediate non-static data members of X are assigned, in the order in which they were declared in the class definition. Each subobject is assigned in the manner appropriate to its type:
 - if the subobject is of class type, the copy assignment operator for the class is used (as if by explicit qualification; that is, ignoring any possible virtual overriding functions in more derived classes);
 - if the subobject is an array, each element is assigned, in the manner appropriate to the element type;
 - if the subobject is of scalar type, the built-in assignment operator is used.

It is unspecified whether subobjects representing virtual base classes are assigned more than once by the implicitly-defined or explicitly-defaulted copy assignment operator. [Example:

```
struct V { };
struct A : virtual V { };
struct B : virtual V { };
struct C : B, A { };
```

It is unspecified whether the virtual base class subobject V is assigned twice by the implicitly-defined copy assignment operator for C. — end example]

- 14 A program is ill-formed if the copy constructor or the copy assignment operator for an object is implicitly used and the special member function is not accessible (clause 11). [*Note:* Copying one object into another using the copy constructor or the copy assignment operator does not change the layout or size of either object. *end note*]
- 15 When certain criteria are met, an implementation is allowed to omit the copy construction of a class object, even if the copy constructor and/or destructor for the object have side effects. In such cases, the implementation treats the source and target of the omitted copy operation as simply two different ways of referring to the same object, and the destruction of that object occurs at the later of the times when the two objects would have been destroyed without the optimization. This elision of copy operations is permitted in the following circumstances (which may be combined to eliminate multiple copies):
 - in a return statement in a function with a class return type, when the expression is the name of a non-volatile automatic object with the same cv-unqualified type as the function return type, the copy operation can be omitted by constructing the automatic object directly into the function's return value
 - in a *throw-expression*, when the operand is the name of a non-volatile automatic object, the copy operation from the operand to the exception object (15.1) can be omitted by constructing the automatic object directly into the exception object
 - when a temporary class object that has not been bound to a reference (12.2) would be copied to a class object with the same cv-unqualified type, the copy operation can be omitted by constructing the temporary object directly into the target of the omitted copy
 - when the *exception-declaration* of an exception handler (clause 15) declares an object of the same type (except for cv-qualification) as the exception object (15.1), the copy operation can be omitted by treating the *exception-declaration* as an alias for the exception object if the meaning of the program will be unchanged except for the execution of constructors and destructors for the object declared by the *exception-declaration*.

[Example:

```
class Thing {
public:
   Thing();
   ~Thing();
   Thing(const Thing&);
};

Thing f() {
   Thing t;
   return t;
}

Thing t2 = f();
```

Here the criteria for elision can be combined to eliminate two calls to the copy constructor of class Thing: the copying of the local automatic object t into the temporary object for the return value of function f() and the copying of that temporary object into object t2. Effectively, the construction of the local object t can be viewed as directly initializing the global object t2, and that object's destruction will occur at program exit. — end example]

¹¹⁵⁾ Because only one object is destroyed instead of two, and one copy constructor is not executed, there is still one object destroyed for each one constructed.

When the criteria for elision of a copy operation are met and the object to be copied is designated by an Ivalue, overload resolution to select the constructor for the copy is first performed as if the object were designated by an rvalue. If overload resolution fails, or if the type of the first parameter of the selected constructor is not an rvalue reference to the object's type (possibly cv-qualified), overload resolution is performed again, considering the object as an Ivalue. [Note: This two-stage overload resolution must be performed regardless of whether copy elision will occur. It determines the constructor to be called if elision is not performed, and the selected constructor must be accessible even if the call is elided. —end note]

```
[Example:
  class Thing {
  public:
    Thing();
    ~Thing();
    Thing(Thing&&);
  private:
    Thing(const Thing&);
  Thing f(bool b) {
    Thing t;
    if (b)
      throw t;
                                      // OK: Thing (Thing&&) used (or elided) to throw t
                                      // OK: Thing(Thing&&) used (or elided) to return t
    return t;
  Thing t2 = f(false);
                                      // OK: Thing(Thing&&) used (or elided) to construct of t2
```

12.9 Inheriting Constructors

— end example]

[class.inhctor]

- A using-declaration (7.3.3) that names a constructor implicitly declares a set of *inheriting constructors*. The *candidate set of inherited constructors* and notional constructors that result from the transformation of defaulted parameters as follows:
 - all non-template constructors of X, and
 - for each non-template constructor of X that has at least one parameter with a default argument, the set of constructors that results from omitting any ellipsis parameter specification and successively omitting parameters with a default argument from the end of the parameter-type-list, and
 - all constructor templates of X, and
 - for each constructor template of X that has at least one parameter with a default argument, the set of constructor templates that results from omitting any ellipsis parameter specification and successively omitting parameters with a default argument from the end of the parameter-type-list.
- 2 The constructor characteristics of a constructor or constructor template are
 - the template parameter list (14.1), if any,

- the parameter-type-list (8.3.5),
- the exception-specification (15.4),
- absence or presence of explicit (12.3.1), and
- absence or presence of constexpr (7.1.5).
- For each non-template constructor in the candidate set of inherited constructors other than a constructor having no parameters or a copy constructor having a single parameter, a constructor is implicitly declared with the same constructor characteristics unless there is a user-declared constructor with the same signature in the class where the using-declaration appears. Similarly, for each constructor template in the candidate set of inherited constructors, a constructor template is implicitly declared with the same constructor characteristics unless there is an equivalent user-declared constructor template (14.5.6.1) in the class where the using-declaration appears. [Note: Default arguments are not inherited. — end note]
- A constructor so declared has the same access as the corresponding constructor in X. It is deleted if the corresponding constructor in X is deleted (8.4).
- [Note: Default and copy constructors may be implicitly declared as specified in 12.1 and 12.8. end note]
- [Example:

```
struct B1 {
  B1(int);
};
struct B2 {
  B2(int = 13, int = 42);
};
struct D1 : B1 {
  using B1::B1;
};
struct D2 : B2 {
  using B2::B2;
```

The candidate set of inherited constructors in D1 for B1 is

- B1(const B1&)
- B1(int)

The set of constructors present in D1 is

- D1(), implicitly declared default constructor, ill-formed if used
- D1(const D1&), implicitly declared copy constructor, not inherited
- D1(int), implicitly declared inheriting constructor

The candidate set of inherited constructors in D2 for B2 is

```
- B2(const B2&)
- B2(int = 13, int = 42)
- B2(int = 13)
- B2()
```

The set of constructors present in D2 is

- D2(), implicitly declared default constructor, not inherited
- D2(const D2&), implicitly declared copy constructor, not inherited
- D2(int, int), implicitly declared inheriting constructor
- D2(int), implicitly declared inheriting constructor
- end example]
- [Note: If two using-declarations declare inheriting constructors with the same signatures, the program is ill-formed (9.2, 13.1), because an implicitly-declared constructor introduced by the first using-declaration is not a user-declared constructor and thus does not preclude another declaration of a constructor with the same signature by a subsequent using-declaration. [Example:

```
struct B1 {
  B1(int);
};
struct B2 {
  B2(int);
};
struct D1 : B1, B2 {
  using B1::B1;
  using B2::B2;
};
                      // ill-formed: attempts to declare D1(int) twice
struct D2 : B1, B2 {
  using B1::B1;
  using B2::B2;
  D2(int);
                      // OK: user declaration supersedes both implicit declarations
};
```

—end example]—end note]

An inheriting constructor for a class is implicitly defined when it is used (3.2) to create an object of its class type (1.8). An implicitly-defined inheriting constructor performs the set of initializations of the class that would be performed by a user-written inline constructor for that class with a *mem-initializer-list* whose only *mem-initializer* has a *mem-initializer-id* that names the base class named in the *nested-name-specifier* of the *using-declaration* and an *expression-list* as specified below, and where the *compound-statement* in its function body is empty (12.6.2). If that user-written constructor would be ill-formed, the program is ill-formed. Each *expression* in the *expression-list* is of the form static_cast<T&&>(p), where p is the name of the corresponding constructor parameter and T is the declared type of p.

9 [Example:

```
struct B1 {
 B1(int) { }
};
struct B2 {
  B2(double) { }
};
struct D1 : B1 {
                      // implicitly declares D1(int)
  using B1::B1;
  int x;
};
void test() {
                      // OK: d.x is not initialized
 D1 d(6);
  D1 e;
                      // error: D1 has no default constructor
struct D2 : B2 {
  using B2::B2;
                      // OK: implicitly declares D2(double)
  B1 b;
};
D2 f(1.0);
                      // error: B1 has no default constructor
template< class T >
struct D : T {
                    // declares all constructors from class T
  using T::T;
  ~D() { std::clog << "Destroying wrapper" << std::endl; }
};
```

Class template D wraps any class and forwards all of its contructors, while writing a message to the standard log whenever an object of class D is destroyed. — end example]

Chapter 13 Overloading

[over]

- When two or more different declarations are specified for a single name in the same scope, that name is said to be *overloaded*. By extension, two declarations in the same scope that declare the same name but with different types are called *overloaded declarations*. Only function declarations can be overloaded; object and type declarations cannot be overloaded.
- When an overloaded function name is used in a call, which overloaded function declaration is being referenced is determined by comparing the types of the arguments at the point of use with the types of the parameters in the overloaded declarations that are visible at the point of use. This function selection process is called *overload resolution* and is defined in 13.3. [*Example:*

13.1 Overloadable declarations

[over.load]

- Not all function declarations can be overloaded. Those that cannot be overloaded are specified here. A program is ill-formed if it contains two such non-overloadable declarations in the same scope. [*Note:* this restriction applies to explicit declarations in a scope, and between such declarations and declarations made through a *using-declaration* (7.3.3). It does not apply to sets of functions fabricated as a result of name lookup (e.g., because of *using-directives*) or overload resolution (e.g., for operator functions). *end note*]
- 2 Certain function declarations cannot be overloaded:
 - Function declarations that differ only in the return type cannot be overloaded.
 - Member function declarations with the same name and the same parameter-type-list cannot be overloaded if any of them is a static member function declaration (9.4). Likewise, member function template declarations with the same name, the same parameter-type-list, and the same template parameter lists cannot be overloaded if any of them is a static member function template declaration. The types of the implicit object parameters constructed for the member functions for the purpose of overload resolution (13.3.1) are not considered when comparing parameter-type-lists for enforcement of this rule. In contrast, if there is no static member function declaration among a set of member function declarations with the same name and the same parameter-type-list, then these member function declarations can be overloaded if they differ in the type of their implicit object parameter. [Example: the following illustrates this distinction:

```
class X {
   static void f();
   void f();
                                     // ill-formed
                                     // ill-formed
   void f() const;
   void f() const volatile;
                                     // ill-formed
   void g();
                                     // OK: no static g
   void g() const;
   void g() const volatile;
                                     // OK: no static g
 };
— end example]
```

— Member function declarations with the same name and the same parameter-type-list as well as member function template declarations with the same name, the same parameter-type-list, and the same template parameter lists, cannot be overloaded if any of them, but not all, have a ref-qualifier (8.3.5). [Example:

```
class Y {
   void h() &;
                                       // OK
   void h() const &;
                                       // OK, all declarations have a ref-qualifier
   void h() &&;
   void i() &;
   void i() const;
                                       // ill-formed, prior declaration of i
                                       // has a ref-qualifier
 };
— end example]
```

- [Note: as specified in 8.3.5, function declarations that have equivalent parameter declarations declare the same function and therefore cannot be overloaded:
 - Parameter declarations that differ only in the use of equivalent typedef "types" are equivalent. A typedef is not a separate type, but only a synonym for another type (7.1.3). [Example:

```
typedef int Int;
 void f(int i);
 void f(Int i);
                                    // OK: redeclaration of f(int)
 void f(int i) { /* ... */ }
 void f(Int i) { /* ... */ }
                                    // error: redefinition of f(int)
— end example ]
```

Enumerations, on the other hand, are distinct types and can be used to distinguish overloaded function declarations. [Example:

```
enum E { a };
 void f(int i) { /* ... */ }
 void f(E i) { /* ... */ }
— end example]
```

— Parameter declarations that differ only in a pointer * versus an array [] are equivalent. That is, the array declaration is adjusted to become a pointer declaration (8.3.5). Only the second and subsequent array dimensions are significant in parameter types (8.3.4). [Example:

— Parameter declarations that differ only in that one is a function type and the other is a pointer to the same function type are equivalent. That is, the function type is adjusted to become a pointer to function type (8.3.5). [Example:

— Parameter declarations that differ only in the presence or absence of const and/or volatile are equivalent. That is, the const and volatile type-specifiers for each parameter type are ignored when determining which function is being declared, defined, or called. [Example:

Only the const and volatile type-specifiers at the outermost level of the parameter type specification are ignored in this fashion; const and volatile type-specifiers buried within a parameter type specification are significant and can be used to distinguish overloaded function declarations. In particular, for any type T, "pointer to T," "pointer to const T," and "pointer to volatile T" are considered distinct parameter types, as are "reference to T," "reference to const T," and "reference to volatile T."

— Two parameter declarations that differ only in their default arguments are equivalent. [Example: consider the following:

¹¹⁶⁾ When a parameter type includes a function type, such as in the case of a parameter type that is a pointer to function, the const and volatile type-specifiers at the outermost level of the parameter type specifications for the inner function type are also ignored.

```
void f (int i, int j);
 void f (int i, int j = 99);
                                    // OK: redeclaration of f(int, int)
 void f (int i = 88, int j);
                                    // OK: redeclaration of f(int, int)
                                    // OK: overloaded declaration of f
 void f ();
 void prog () {
                                    //OK: call f(int, int)
     f (1, 2);
     f (1);
                                    //OK: call f(int, int)
     f ();
                                    //Error: f(int, int) or f()?
 }
—end example] —end note]
```

13.2 Declaration matching

struct B {

[over.dcl]

Two function declarations of the same name refer to the same function if they are in the same scope and have equivalent parameter declarations (13.1). A function member of a derived class is not in the same scope as a function member of the same name in a base class. [Example:

```
int f(int);
 };
  struct D : B {
    int f(char*);
 };
Here D::f(char*) hides B::f(int) rather than overloading it.
  void h(D* pd) {
                                     // error:
    pd->f(1);
                                     //D::f(char*) hides B::f(int)
                                     // OK
    pd->B::f(1);
    pd->f("Ben");
                                     // OK, calls D::f
— end example ]
```

2 A locally declared function is not in the same scope as a function in a containing scope. [Example:

```
int f(char*);
void g() {
  extern f(int);
  f("asdf");
                                   // error: f(int) hides f(char*)
                                   // so there is no f (char*) in this scope
}
void caller () {
  extern void callee(int, int);
    extern void callee(int);
                                  // hides callee(int, int)
```

Draft

3 Different versions of an overloaded member function can be given different access rules. [Example:

```
class buffer {
private:
    char* p;
    int size;
protected:
    buffer(int s, char* store) { size = s; p = store; }
public:
    buffer(int s) { p = new char[size = s]; }
};
```

— end example]

13.3 Overload resolution

[over.match]

- Overload resolution is a mechanism for selecting the best function to call given a list of expressions that are to be the arguments of the call and a set of *candidate functions* that can be called based on the context of the call. The selection criteria for the best function are the number of arguments, how well the arguments match the parameter-type-list of the candidate function, how well (for non-static member functions) the object matches the implied object parameter, and certain other properties of the candidate function. [*Note:* the function selected by overload resolution is not guaranteed to be appropriate for the context. Other restrictions, such as the accessibility of the function, can make its use in the calling context ill-formed. *end note*]
- Overload resolution selects the function to call in seven distinct contexts within the language:
 - invocation of a function named in the function call syntax (13.3.1.1.1);
 - invocation of a function call operator, a pointer-to-function conversion function, a reference-to-pointer-to-function conversion function, or a reference-to-function conversion function on a class object named in the function call syntax (13.3.1.1.2);
 - invocation of the operator referenced in an expression (13.3.1.2);
 - invocation of a constructor for direct-initialization (8.5) of a class object (13.3.1.3);
 - invocation of a user-defined conversion for copy-initialization (8.5) of a class object (13.3.1.4);
 - invocation of a conversion function for initialization of an object of a nonclass type from an expression of class type (13.3.1.5); and
 - invocation of a conversion function for conversion to an Ivalue to which a reference (8.5.3) will be directly bound (13.3.1.6).

Each of these contexts defines the set of candidate functions and the list of arguments in its own unique way. But, once the candidate functions and argument lists have been identified, the selection of the best function is the same in all cases:

— First, a subset of the candidate functions (those that have the proper number of arguments and meet certain other conditions) is selected to form a set of viable functions (13.3.2).

- Then the best viable function is selected based on the implicit conversion sequences (13.3.3.1) needed to match each argument to the corresponding parameter of each viable function.
- If a best viable function exists and is unique, overload resolution succeeds and produces it as the result. Otherwise overload resolution fails and the invocation is ill-formed. When overload resolution succeeds, and the best viable function is not accessible (clause 11) in the context in which it is used, the program is ill-formed.

13.3.1 Candidate functions and argument lists

[over.match.funcs]

- The subclauses of 13.3.1 describe the set of candidate functions and the argument list submitted to overload resolution in each of the seven contexts in which overload resolution is used. The source transformations and constructions defined in these subclauses are only for the purpose of describing the overload resolution process. An implementation is not required to use such transformations and constructions.
- 2 The set of candidate functions can contain both member and non-member functions to be resolved against the same argument list. So that argument and parameter lists are comparable within this heterogeneous set, a member function is considered to have an extra parameter, called the *implicit object parameter*, which represents the object for which the member function has been called. For the purposes of overload resolution, both static and non-static member functions have an implicit object parameter, but constructors do not.
- 3 Similarly, when appropriate, the context can construct an argument list that contains an *implied object argument* to denote the object to be operated on. Since arguments and parameters are associated by position within their respective lists, the convention is that the implicit object parameter, if present, is always the first parameter and the implied object argument, if present, is always the first argument.
- 4 For non-static member functions, the type of the implicit object parameter is
 - "Ivalue reference to cv X" for functions declared without a ref-qualifier or with the & ref-qualifier
 - "rvalue reference to cv X" for functions declared with the && ref-qualifier

where X is the class of which the function is a member and cv is the cv-qualification on the member function declaration. [Example: for a const member function of class X, the extra parameter is assumed to have type "reference to const X". —end example] For conversion functions, the function is considered to be a member of the class of the implicit object argument for the purpose of defining the type of the implicit object parameter. For non-conversion functions introduced by a using-declaration into a derived class, the function is considered to be a member of the derived class for the purpose of defining the type of the implicit object parameter. For static member functions, the implicit object parameter is considered to match any object (since if the function is selected, the object is discarded). [Note: no actual type is established for the implicit object parameter of a static member function, and no attempt will be made to determine a conversion sequence for that parameter (13.3.3). —end note]

- 5 During overload resolution, the implied object argument is indistinguishable from other arguments. The implicit object parameter, however, retains its identity since conversions on the corresponding argument shall obey these additional rules:
 - no temporary object can be introduced to hold the argument for the implicit object parameter; and
 - no user-defined conversions can be applied to achieve a type match with it.

For non-static member functions declared without a ref-qualifier, an additional rule applies:

- even if the implicit object parameter is not const-qualified, an rvalue temporary can be bound to the parameter as long as in all other respects the temporary can be converted to the type of the implicit object parameter. [*Note:* The fact that such a temporary is an rvalue does not affect the ranking of implicit conversion sequences (13.3.3.2).
 end note]
- 6 Because only one user-defined conversion is allowed in an implicit conversion sequence, special rules apply when selecting the best user-defined conversion (13.3.3, 13.3.3.1). [Example:

— end example]

In each case where a candidate is a function template, candidate function template specializations are generated using template argument deduction (14.8.3, 14.8.2). Those candidates are then handled as candidate functions in the usual way. A given name can refer to one or more function templates and also to a set of overloaded non-template functions. In such a case, the candidate functions generated from each function template are combined with the set of non-template candidate functions.

13.3.1.1 Function call syntax

[over.match.call]

Recall from 5.2.2, that a *function call* is a *postfix-expression*, possibly nested arbitrarily deep in parentheses, followed by an optional *expression-list* enclosed in parentheses:

```
(\ldots, (opt postfix-expression) \ldots)_{opt} (expression-list_{opt})
```

Overload resolution is required if the *postfix-expression* is the name of a function, a function template (14.5.6), an object of class type, or a set of pointers-to-function.

- 2 13.3.1.1.1 describes how overload resolution is used in the first two of the above cases to determine the function to call. 13.3.1.1.2 describes how overload resolution is used in the third of the above cases to determine the function to call.
- The fourth case arises from a *postfix-expression* of the form &F, where F names a set of overloaded functions. In the context of a function call, &F is treated the same as the name F by itself. Thus, (&F) (*expression-listopt*) is simply (F) (*expression-listopt*), which is discussed in 13.3.1.1.1. If the function selected by overload resolution according

¹¹⁷⁾ The process of argument deduction fully determines the parameter types of the function template specializations, i.e., the parameters of function template specializations contain no template parameter types. Therefore the function template specializations can be treated as normal (non-template) functions for the remainder of overload resolution.

to 13.3.1.1.1 is a non-static member function, the program is ill-formed. (The resolution of &F in other contexts is described in 13.4.)

13.3.1.1.1 Call to named function

[over.call.func]

Of interest in 13.3.1.1.1 are only those function calls in which the *postfix-expression* ultimately contains a name that denotes one or more functions that might be called. Such a *postfix-expression*, perhaps nested arbitrarily deep in parentheses, has one of the following forms:

```
postfix-expression:
    postfix-expression . id-expression
    postfix-expression -> id-expression
    primary-expression
```

These represent two syntactic subcategories of function calls: qualified function calls and unqualified function calls.

- In qualified function calls, the name to be resolved is an *id-expression* and is preceded by an -> or . operator. Since the construct A->B is generally equivalent to (*A).B, the rest of clause 13 assumes, without loss of generality, that all member function calls have been normalized to the form that uses an object and the . operator. Furthermore, clause 13 assumes that the *postfix-expression* that is the left operand of the . operator has type "cv T" where T denotes a class¹¹⁹. Under this assumption, the *id-expression* in the call is looked up as a member function of T following the rules for looking up names in classes (10.2). The function declarations found by that lookup constitute the set of candidate functions. The argument list is the *expression-list* in the call augmented by the addition of the left operand of the . operator in the normalized member function call as the implied object argument (13.3.1).
- In unqualified function calls, the name is not qualified by an -> or . operator and has the more general form of a primary-expression. The name is looked up in the context of the function call following the normal rules for name lookup in function calls (3.4). The function declarations found by that lookup constitute the set of candidate functions. Because of the rules for name lookup, the set of candidate functions consists (1) entirely of non-member functions or (2) entirely of member functions of some class T. In case (1), the argument list is the same as the expression-list in the call. In case (2), the argument list is the expression-list in the call augmented by the addition of an implied object argument as in a qualified function call. If the keyword this (9.3.2) is in scope and refers to class T, or a derived class of T, then the implied object argument is (*this). If the keyword this is not in scope or refers to another class, then a contrived object of type T becomes the implied object argument functions of T, the call is ill-formed.

13.3.1.1.2 Call to object of class type

[over.call.object]

- If the *primary-expression* E in the function call syntax evaluates to a class object of type "cv T", then the set of candidate functions includes at least the function call operators of T. The function call operators of T are obtained by ordinary lookup of the name operator() in the context of (E).operator().
- 2 In addition, for each non-explicit conversion function declared in T of the form

```
operator conversion-type-id () cv-qualifier;
```

¹¹⁸⁾ When F is a non-static member function, a reference of the form &A::f is a pointer-to-member, which cannot be used with the function-call syntax, and a reference of the form &F is an invalid use of the "&" operator on a non-static member function.

¹¹⁹⁾ Note that cy-qualifiers on the type of objects are significant in overload resolution for both Ivalue and class ryalue objects.

¹²⁰⁾ An implied object argument must be contrived to correspond to the implicit object parameter attributed to member functions during overload resolution. It is not used in the call to the selected function. Since the member functions all have the same implicit object parameter, the contrived object will not be the cause to select or reject a function.

where *cv-qualifier* is the same cv-qualification as, or a greater cv-qualification than, *cv*, and where *conversion-type-id* denotes the type "pointer to function of (P1,...,Pn) returning R", or the type "reference to pointer to function of (P1,...,Pn) returning R", a *surrogate call function* with the unique name *call-function* and having the form

```
R call-function (conversion-type-id F, P1 a1, ..., Pn an) { return F (a1, ..., an); }
```

is also considered as a candidate function. Similarly, surrogate call functions are added to the set of candidate functions for each non-explicit conversion function declared in a base class of T provided the function is not hidden within T by another intervening declaration¹²¹⁾.

- 3 If such a surrogate call function is selected by overload resolution, the corresponding conversion function will be called to convert E to the appropriate function pointer or reference, and the function will then be invoked with the arguments of the call. If the conversion function cannot be called (e.g., because of an ambiguity), the program is ill-formed.
- The argument list submitted to overload resolution consists of the argument expressions present in the function call syntax preceded by the implied object argument (E). [Note: when comparing the call against the function call operators, the implied object argument is compared against the implicit object parameter of the function call operator. When comparing the call against a surrogate call function, the implied object argument is compared against the first parameter of the surrogate call function. The conversion function from which the surrogate call function was derived will be used in the conversion sequence for that parameter since it converts the implied object argument to the appropriate function pointer or reference required by that first parameter. —end note] [Example:

```
int f1(int);
int f2(float);
typedef int (*fp1)(int);
typedef int (*fp2)(float);
struct A {
  operator fp1() { return f1; }
  operator fp2() { return f2; }
} a;
int i = a(1);  // calls f1 via pointer returned from
  // conversion function
```

— end example]

13.3.1.2 Operators in expressions

[over.match.oper]

If no operand of an operator in an expression has a type that is a class or an enumeration, the operator is assumed to be a built-in operator and interpreted according to clause 5. [*Note:* because ., .*, and :: cannot be overloaded, these operators are always built-in operators interpreted according to clause 5. ?: cannot be overloaded, but the rules in this subclause are used to determine the conversions to be applied to the second and third operands when they have class or enumeration type (5.16). — end note] [Example:

```
struct String {
   String (const String&);
   String (char*);
   operator char* ();
```

¹²¹⁾ Note that this construction can yield candidate call functions that cannot be differentiated one from the other by overload resolution because they have identical declarations or differ only in their return type. The call will be ambiguous if overload resolution cannot select a match to the call that is uniquely better than such undifferentiable functions.

— end example]

If either operand has a type that is a class or an enumeration, a user-defined operator function might be declared that implements this operator or a user-defined conversion can be necessary to convert the operand to a type that is appropriate for a built-in operator. In this case, overload resolution is used to determine which operator function or built-in operator is to be invoked to implement the operator. Therefore, the operator notation is first transformed to the equivalent function-call notation as summarized in Table 10 (where @ denotes one of the operators covered in the specified subclause).

rable 10: relationship between operator and function can notation					
Subclause	Expression	As member function	As non-member function		
13.5.1	@a	(a).operator@ ()	operator@ (a)		
13.5.2	a@b	(a).operator@ (b)	operator@ (a, b)		
13.5.3	a=b	(a).operator= (b)			
13.5.5	a[b]	(a).operator[](b)			
13.5.6	a->	(a).operator-> ()			
13.5.7	a@	(a).operator@ (0)	operator@ (a, 0)		

Table 10: relationship between operator and function call notation

- For a unary operator @ with an operand of a type whose cv-unqualified version is T1, and for a binary operator @ with a left operand of a type whose cv-unqualified version is T1 and a right operand of a type whose cv-unqualified version is T2, three sets of candidate functions, designated *member candidates*, *non-member candidates* and *built-in candidates*, are constructed as follows:
 - If T1 is a complete class type, the set of member candidates is the result of the qualified lookup of T1::operator@ (13.3.1.1.1); otherwise, the set of member candidates is empty.
 - The set of non-member candidates is the result of the unqualified lookup of operator@ in the context of the expression according to the usual rules for name lookup in unqualified function calls (3.4.2) except that all member functions are ignored. However, if no operand has a class type, only those non-member functions in the lookup set that have a first parameter of type T1 or "reference to (possibly cv-qualified) T1", when T1 is an enumeration type, or (if there is a right operand) a second parameter of type T2 or "reference to (possibly cv-qualified) T2", when T2 is an enumeration type, are candidate functions.
 - For the operator, the unary operator &, or the operator ->, the built-in candidates set is empty. For all other operators, the built-in candidates include all of the candidate operator functions defined in 13.6 that, compared to the given operator,
 - have the same operator name, and

- accept the same number of operands, and
- accept operand types to which the given operand or operands can be converted according to 13.3.3.1, and
- do not have the same parameter-type-list as any non-template non-member candidate.
- 4 For the built-in assignment operators, conversions of the left operand are restricted as follows:
 - no temporaries are introduced to hold the left operand, and
 - no user-defined conversions are applied to the left operand to achieve a type match with the left-most parameter
 of a built-in candidate.
- 5 For all other operators, no such restrictions apply.
- The set of candidate functions for overload resolution is the union of the member candidates, the non-member candidates, and the built-in candidates. The argument list contains all of the operands of the operator. The best function from the set of candidate functions is selected according to 13.3.2 and 13.3.3. [122] [Example:

- 7 If a built-in candidate is selected by overload resolution, the operands are converted to the types of the corresponding parameters of the selected operation function. Then the operator is treated as the corresponding built-in operator and
- interpreted according to clause 5.

 8 The second operand of operator -> is ignored in selecting an operator-> function, and is not an argument when the operator-> function is called. When operator-> returns, the operator -> is applied to the value returned, with the
- 9 If the operator is the operator,, the unary operator &, or the operator ->, and there are no viable functions, then the operator is assumed to be the built-in operator and interpreted according to clause 5.
- [Note: the lookup rules for operators in expressions are different than the lookup rules for operator function names in a function call, as shown in the following example:

```
struct A { };
void operator + (A, A);
struct B {
  void operator + (B);
  void f ();
```

original second operand. 123)

¹²²⁾ If the set of candidate functions is empty, overload resolution is unsuccessful.

¹²³⁾ If the value returned by the operator-> function has class type, this may result in selecting and calling another operator-> function. The process repeats until an operator-> function returns a value of non-class type.

13.3.1.3 Initialization by constructor

[over.match.ctor]

When objects of class type are direct-initialized (8.5), or copy-initialized from an expression of the same or a derived class type (8.5), overload resolution selects the constructor. For direct-initialization, the candidate functions are all the constructors of the class of the object being initialized. For copy-initialization, the candidate functions are all the converting constructors (12.3.1) of that class. The argument list is the *expression-list* within the parentheses of the initializer.

13.3.1.4 Copy-initialization of class by user-defined conversion

[over.match.copy]

- Under the conditions specified in 8.5, as part of a copy-initialization of an object of class type, a user-defined conversion can be invoked to convert an initializer expression to the type of the object being initialized. Overload resolution is used to select the user-defined conversion to be invoked. Assuming that "cv1 T" is the type of the object being initialized, with T a class type, the candidate functions are selected as follows:
 - The converting constructors (12.3.1) of T are candidate functions.
 - When the type of the initializer expression is a class type "cv S", the non-explicit conversion functions of S and its base classes are considered. Those that are not hidden within S and yield a type whose cv-unqualified version is the same type as T or is a derived class thereof are candidate functions. Conversion functions that return "reference to X" return lvalues or rvalues, depending on the type of reference, of type X and are therefore considered to yield X for this process of selecting candidate functions.
- In both cases, the argument list has one argument, which is the initializer expression. [*Note:* this argument will be compared against the first parameter of the constructors and against the implicit object parameter of the conversion functions. *end note*]

13.3.1.5 Initialization by conversion function

[over.match.conv]

- Under the conditions specified in 8.5, as part of an initialization of an object of nonclass type, a conversion function can be invoked to convert an initializer expression of class type to the type of the object being initialized. Overload resolution is used to select the conversion function to be invoked. Assuming that "cvI T" is the type of the object being initialized, and "cv S" is the type of the initializer expression, with S a class type, the candidate functions are selected as follows:
 - The conversion functions of S and its base classes are considered. Those non-explicit conversion functions that are not hidden within S and yield type T or a type that can be converted to type T via a standard conversion sequence

(13.3.3.1.1) are candidate functions. For direct-initialization, those explicit conversion functions that are not hidden within S and yield type T or a type that can be converted to type T with a qualification conversion (4.4) are also candidate functions. Conversion functions that return a cv-qualified type are considered to yield the cv-unqualified version of that type for this process of selecting candidate functions. Conversion functions that return "reference to cv2 X" return lvalues or rvalues, depending on the type of reference, of type "cv2 X" and are therefore considered to yield X for this process of selecting candidate functions.

The argument list has one argument, which is the initializer expression. [*Note*: this argument will be compared against the implicit object parameter of the conversion functions. — *end note*]

13.3.1.6 Initialization by conversion function for direct reference binding

[over.match.ref]

- Under the conditions specified in 8.5.3, a reference can be bound directly to an Ivalue that is the result of applying a conversion function to an initializer expression. Overload resolution is used to select the conversion function to be invoked. Assuming that "cv1 T" is the underlying type of the reference being initialized, and "cv S" is the type of the initializer expression, with S a class type, the candidate functions are selected as follows:
 - The conversion functions of S and its base classes are considered, except that for copy-initialization, only the non-explicit conversion functions are considered. Those that are not hidden within S and yield type "Ivalue reference to cv2 T2", where "cv1 T" is reference-compatible (8.5.3) with "cv2 T2", are candidate functions.
- The argument list has one argument, which is the initializer expression. [*Note:* this argument will be compared against the implicit object parameter of the conversion functions. *end note*]

13.3.2 Viable functions [over.match.viable]

- From the set of candidate functions constructed for a given context (13.3.1), a set of viable functions is chosen, from which the best function will be selected by comparing argument conversion sequences for the best fit (13.3.3). The selection of viable functions considers relationships between arguments and function parameters other than the ranking of conversion sequences.
- 2 First, to be a viable function, a candidate function shall have enough parameters to agree in number with the arguments in the list.
 - If there are m arguments in the list, all candidate functions having exactly m parameters are viable.
 - A candidate function having fewer than *m* parameters is viable only if it has an ellipsis in its parameter list (8.3.5). For the purposes of overload resolution, any argument for which there is no corresponding parameter is considered to "match the ellipsis" (13.3.3.1.3).
 - A candidate function having more than m parameters is viable only if the (m+1)-st parameter has a default argument (8.3.6). For the purposes of overload resolution, the parameter list is truncated on the right, so that there are exactly m parameters.
- Second, for F to be a viable function, there shall exist for each argument an *implicit conversion sequence* (13.3.3.1) that converts that argument to the corresponding parameter of F. If the parameter has reference type, the implicit conversion sequence includes the operation of binding the reference, and the fact that a reference to non-const cannot be bound to an rvalue can affect the viability of the function (see 13.3.3.1.4).

According to 8.3.6, parameters following the (m+1)-st parameter must also have default arguments.

13.3.3 Best Viable Function

[over.match.best]

- 1 Define ICSi(F) as follows:
 - if F is a static member function, ICS I(F) is defined such that ICS I(F) is neither better nor worse than ICS I(G) for any function G, and, symmetrically, ICS I(G) is neither better nor worse than ICS $I(F)^{125}$; otherwise,
 - let ICS*i*(F) denote the implicit conversion sequence that converts the *i*-th argument in the list to the type of the *i*-th parameter of viable function F. 13.3.3.1 defines the implicit conversion sequences and 13.3.3.2 defines what it means for one implicit conversion sequence to be a better conversion sequence or worse conversion sequence than another.

Given these definitions, a viable function F1 is defined to be a *better* function than another viable function F2 if for all arguments i, ICSi(F1) is not a worse conversion sequence than ICSi(F2), and then

- for some argument j, $ICS_j(F1)$ is a better conversion sequence than $ICS_j(F2)$, or, if not that,
- F1 is a non-template function and F2 is a function template specialization, or, if not that,
- F1 and F2 are function template specializations, and the function template for F1 is more specialized than the template for F2 according to the partial ordering rules described in 14.5.6.2, or, if not that,
- the context is an initialization by user-defined conversion (see 8.5, 13.3.1.5, and 13.3.1.6) and the standard conversion sequence from the return type of F1 to the destination type (i.e., the type of the entity being initialized) is a better conversion sequence than the standard conversion sequence from the return type of F2 to the destination type. [Example:

If there is exactly one viable function that is a better function than all other viable functions, then it is the one selected by overload resolution; otherwise the call is ill-formed ¹²⁶.

```
[Example:
```

2

```
void Fcn(const int*, short);
void Fcn(int*, int);
```

¹²⁵⁾ If a function is a static member function, this definition means that the first argument, the implied object parameter, has no effect in the determination of whether the function is better or worse than any other function.

¹²⁶⁾ The algorithm for selecting the best viable function is linear in the number of viable functions. Run a simple tournament to find a function W that is not worse than any opponent it faced. Although another function F that W did not face might be at least as good as W, F cannot be the best function because at some point in the tournament F encountered another function G such that F was not better than G. Hence, W is either the best function or there is no best function. So, make a second pass over the viable functions to verify that W is better than all other functions.

```
int i;
  short s = 0;
  void f() {
     Fcn(&i, s);
                                                  // is ambiguous because
                                                  /\!/&i \rightarrow int* is better than &i \rightarrow const int*
                                                  /\!/ but s \rightarrow short is also better than s \rightarrow int
     Fcn(&i, 1L);
                                                  // calls Fcn(int*, int), because
                                                  /\!/&i \rightarrow int* is better than &i \rightarrow const int*
                                                  // and 1L \rightarrow short and 1L \rightarrow int are indistinguishable
     Fcn(&i,'c');
                                                  // calls Fcn(int*, int), because
                                                  /\!/&i \rightarrow int* is better than &i \rightarrow const int*
                                                  /\!/ and c \rightarrow int is better than c \rightarrow short
  }
— end example]
```

If the best viable function resolves to a function for which multiple declarations were found, and if at least two of these declarations — or the declarations they refer to in the case of *using-declarations* — specify a default argument that made the function viable, the program is ill-formed. [*Example*:

13.3.3.1 Implicit conversion sequences

[over.best.ics]

- An *implicit conversion sequence* is a sequence of conversions used to convert an argument in a function call to the type of the corresponding parameter of the function being called. The sequence of conversions is an implicit conversion as defined in clause 4, which means it is governed by the rules for initialization of an object or reference by a single expression (8.5, 8.5.3).
- 2 Implicit conversion sequences are concerned only with the type, cv-qualification, and lvalue-ness of the argument and how these are converted to match the corresponding properties of the parameter. Other properties, such as the lifetime,

storage class, alignment, or accessibility of the argument and whether or not the argument is a bit-field are ignored. So, although an implicit conversion sequence can be defined for a given argument-parameter pair, the conversion from the argument to the parameter might still be ill-formed in the final analysis.

- 3 A well-formed implicit conversion sequence is one of the following forms:
 - a standard conversion sequence (13.3.3.1.1),
 - a user-defined conversion sequence (13.3.3.1.2), or
 - an ellipsis conversion sequence (13.3.3.1.3).
- 4 However, when considering the argument of a user-defined conversion function that is a candidate by 13.3.1.3 when invoked for the copying of the temporary in the second step of a class copy-initialization, or by 13.3.1.4, 13.3.1.5, or 13.3.1.6 in all cases, only standard conversion sequences and ellipsis conversion sequences are allowed.
- 5 For the case where the parameter type is a reference, see 13.3.3.1.4.
- When the parameter type is not a reference, the implicit conversion sequence models a copy-initialization of the parameter from the argument expression. The implicit conversion sequence is the one required to convert the argument expression to an rvalue of the type of the parameter. [Note: when the parameter has a class type, this is a conceptual conversion defined for the purposes of clause 13; the actual initialization is defined in terms of constructors and is not a conversion. —end note] Any difference in top-level cv-qualification is subsumed by the initialization itself and does not constitute a conversion. [Example: a parameter of type A can be initialized from an argument of type const A. The implicit conversion sequence for that case is the identity sequence; it contains no "conversion" from const A to A. —end example] When the parameter has a class type and the argument expression has the same type, the implicit conversion sequence is an identity conversion. When the parameter has a class type and the argument expression has a derived class type, the implicit conversion sequence is a derived-to-base Conversion from the derived class to the base class. [Note: there is no such standard conversion; this derived-to-base Conversion exists only in the description of implicit conversion sequences. —end note] A derived-to-base Conversion has Conversion rank (13.3.3.1.1).
- 7 In all contexts, when converting to the implicit object parameter or when converting to the left operand of an assignment operation only standard conversion sequences that create no temporary object for the result are allowed.
- 8 If no conversions are required to match an argument to a parameter type, the implicit conversion sequence is the standard conversion sequence consisting of the identity conversion (13.3.3.1.1).
- 9 If no sequence of conversions can be found to convert an argument to a parameter type or the conversion is otherwise ill-formed, an implicit conversion sequence cannot be formed.
- If several different sequences of conversions exist that each convert the argument to the parameter type, the implicit conversion sequence associated with the parameter is defined to be the unique conversion sequence designated the *ambiguous conversion sequence*. For the purpose of ranking implicit conversion sequences as described in 13.3.3.2, the ambiguous conversion sequence is treated as a user-defined sequence that is indistinguishable from any other user-defined conversion sequence. If a function that uses the ambiguous conversion sequence is selected as the best viable

¹²⁷⁾ The ambiguous conversion sequence is ranked with user-defined conversion sequences because multiple conversion sequences for an argument can exist only if they involve different user-defined conversions. The ambiguous conversion sequence is indistinguishable from any other user-defined conversion sequence because it represents at least two user-defined conversion sequences, each with a different user-defined conversion, and any other user-defined conversion sequence must be indistinguishable from at least one of them.

This rule prevents a function from becoming non-viable because of an ambiguous conversion sequence for one of its parameters. Consider this example,

class B;

function, the call will be ill-formed because the conversion of one of the arguments in the call is ambiguous.

The three forms of implicit conversion sequences mentioned above are defined in the following subclauses.

13.3.3.1.1 Standard conversion sequences

[over.ics.scs]

- Table 11 summarizes the conversions defined in clause 4 and partitions them into four disjoint categories: Lvalue Transformation, Qualification Adjustment, Promotion, and Conversion. [Note: these categories are orthogonal with respect to Ivalue-ness, cv-qualification, and data representation: the Lvalue Transformations do not change the cv-qualification or data representation of the type; the Qualification Adjustments do not change the Ivalue-ness or data representation of the type; and the Promotions and Conversions do not change the Ivalue-ness or cv-qualification of the type. —end note]
- 2 [Note: As described in clause 4, a standard conversion sequence is either the Identity conversion by itself (that is, no conversion) or consists of one to three conversions from the other four categories. At most one conversion from each category is allowed in a single standard conversion sequence. If there are two or more conversions in the sequence, the conversions are applied in the canonical order: Lvalue Transformation, Promotion or Conversion, Qualification Adjustment. end note]
- Each conversion in Table 11 also has an associated rank (Exact Match, Promotion, or Conversion). These are used to rank standard conversion sequences (13.3.3.2). The rank of a conversion sequence is determined by considering the rank of each conversion in the sequence and the rank of any reference binding (13.3.3.1.4). If any of those has Conversion rank, the sequence has Conversion rank; otherwise, if any of those has Promotion rank, the sequence has Exact Match rank.

13.3.3.1.2 User-defined conversion sequences

[over.ics.user]

- A user-defined conversion sequence consists of an initial standard conversion sequence followed by a user-defined conversion (12.3) followed by a second standard conversion sequence. If the user-defined conversion is specified by a constructor (12.3.1), the initial standard conversion sequence converts the source type to the type required by the argument of the constructor. If the user-defined conversion is specified by a conversion function (12.3.2), the initial standard conversion sequence converts the source type to the implicit object parameter of the conversion function.
- The second standard conversion sequence converts the result of the user-defined conversion to the target type for the sequence. Since an implicit conversion sequence is an initialization, the special rules for initialization by user-defined conversion apply when selecting the best user-defined conversion for a user-defined conversion sequence (see 13.3.3 and 13.3.3.1).

If it were not for this rule, f(A) would be eliminated as a viable function for the call f(b) causing overload resolution to select f(C) as the function to call even though it is not clearly the best choice. On the other hand, if an f(B) were to be declared then f(b) would resolve to that f(B) because the exact match with f(B) is better than any of the sequences required to match f(A).

Table 11: conversions

Conversion	Category	Rank	Subclause
No conversions required	Identity		
Lvalue-to-rvalue conversion	Lvalue Transformation	Exact Match	4.1
Array-to-pointer conversion			4.2
Function-to-pointer conversion			4.3
Qualification conversions	Qualification Adjustment		4.4
Integral promotions	Promotion	Promotion	4.5
Floating point promotion	Tromotion		4.6
Integral conversions		Conversion	4.7
Floating point conversions			4.8
Floating-integral conversions	Conversion		4.9
Pointer conversions			4.10
Pointer to member conversions			4.11
Boolean conversions			4.12

- If the user-defined conversion is specified by a specialization of a conversion function template, the second standard conversion sequence shall have exact match rank.
- 4 A conversion of an expression of class type to the same class type is given Exact Match rank, and a conversion of an expression of class type to a base class of that type is given Conversion rank, in spite of the fact that a copy constructor (i.e., a user-defined conversion function) is called for those cases.

13.3.3.1.3 Ellipsis conversion sequences

[over.ics.ellipsis]

1 An ellipsis conversion sequence occurs when an argument in a function call is matched with the ellipsis parameter specification of the function called (see 5.2.2).

13.3.3.1.4 Reference binding

[over.ics.ref]

When a parameter of reference type binds directly (8.5.3) to an argument expression, the implicit conversion sequence is the identity conversion, unless the argument expression has a type that is a derived class of the parameter type, in which case the implicit conversion sequence is a derived-to-base Conversion (13.3.3.1). [Example:

- —end example] If the parameter binds directly to the result of applying a conversion function to the argument expression, the implicit conversion sequence is a user-defined conversion sequence (13.3.3.1.2), with the second standard conversion sequence either an identity conversion or, if the conversion function returns an entity of a type that is a derived class of the parameter type, a derived-to-base Conversion.
- When a parameter of reference type is not bound directly to an argument expression, the conversion sequence is the one required to convert the argument expression to the underlying type of the reference according to 13.3.3.1. Concep-

tually, this conversion sequence corresponds to copy-initializing a temporary of the underlying type with the argument expression. Any difference in top-level cv-qualification is subsumed by the initialization itself and does not constitute a conversion.

- A standard conversion sequence cannot be formed if it requires binding an Ivalue reference to non-const to an rvalue (except when binding an implicit object parameter; see the special rules for that case in 13.3.1). [*Note:* this means, for example, that a candidate function cannot be a viable function if it has a non-const Ivalue reference parameter (other than the implicit object parameter) and the corresponding argument is a temporary or would require one to be created to initialize the Ivalue reference (see 8.5.3). end note]
- Other restrictions on binding a reference to a particular argument that are not based on the types of the reference and the argument do not affect the formation of a standard conversion sequence, however. [Example: a function with an "Ivalue reference to int" parameter can be a viable candidate even if the corresponding argument is an int bit-field. The formation of implicit conversion sequences treats the int bit-field as an int Ivalue and finds an exact match with the parameter. If the function is selected by overload resolution, the call will nonetheless be ill-formed because of the prohibition on binding a non-const Ivalue reference to a bit-field (8.5.3). end example]
- 5 The binding of a reference to an expression that is *reference-compatible with added qualification* influences the rank of a standard conversion; see 13.3.3.2 and 8.5.3.

13.3.3.2 Ranking implicit conversion sequences

[over.ics.rank]

- 1 13.3.3.2 defines a partial ordering of implicit conversion sequences based on the relationships *better conversion sequence* and *better conversion*. If an implicit conversion sequence S1 is defined by these rules to be a better conversion sequence than S2, then it is also the case that S2 is a *worse conversion sequence* than S1. If conversion sequence S1 is neither better than nor worse than conversion sequence S2, S1 and S2 are said to be *indistinguishable conversion sequences*.
- 2 When comparing the basic forms of implicit conversion sequences (as defined in 13.3.3.1)
 - a standard conversion sequence (13.3.3.1.1) is a better conversion sequence than a user-defined conversion sequence or an ellipsis conversion sequence, and
 - a user-defined conversion sequence (13.3.3.1.2) is a better conversion sequence than an ellipsis conversion sequence (13.3.3.1.3).
- Two implicit conversion sequences of the same form are indistinguishable conversion sequences unless one of the following rules applies:
 - Standard conversion sequence S1 is a better conversion sequence than standard conversion sequence S2 if
 - S1 is a proper subsequence of S2 (comparing the conversion sequences in the canonical form defined by 13.3.3.1.1, excluding any Lvalue Transformation; the identity conversion sequence is considered to be a subsequence of any non-identity conversion sequence) or, if not that,
 - the rank of S1 is better than the rank of S2, or S1 and S2 have the same rank and are distinguishable by the rules in the paragraph below, or, if not that,
 - S1 and S2 differ only in their qualification conversion and yield similar types T1 and T2 (4.4), respectively, and the cv-qualification signature of type T1 is a proper subset of the cv-qualification signature of type T2, and S1 is not the deprecated string literal array-to-pointer conversion (4.2). [Example:

```
int f(const int *);
int f(int *);
```

```
int i;
int j = f(&i);  // calls f(int*)

—end example] or, if not that,
```

— S1 and S2 are reference bindings (8.5.3) and neither refers to an implicit object parameter of a non-static member function declared without a *ref-qualifier*, and either S1 binds an Ivalue reference to an Ivalue and S2 binds an rvalue reference or S1 binds an rvalue reference to an rvalue and S2 binds an Ivalue reference.

[Example:

```
int i;
int f();
int g(const int&);
int g(const int&&);
                                     // calls g(const int&)
int j = g(i);
                                     // calls g(const int&&)
int k = g(f());
struct A {
  A& operator<<(int);
  void p() &;
  void p() &&;
};
A& operator << (A&&, char);
A() << 1;
                                     // calls A::operator<<(int)</pre>
A() << 'c';
                                     // calls operator<<(A&&, char)</pre>
A a;
                                     // calls A::operator<<(int)</pre>
a << 1;
                                     // calls operator<<(A&&, char)</pre>
a << 'c';
                                     // calls A::p()&&
A().p();
a.p();
                                     // calls A::p()&
```

— S1 and S2 are reference bindings (8.5.3), and the types to which the references refer are the same type except for top-level cv-qualifiers, and the type to which the reference initialized by S2 refers is more cv-qualified than the type to which the reference initialized by S1 refers. [Example:

— end example] or, if not that,

— User-defined conversion sequence U1 is a better conversion sequence than another user-defined conversion sequence U2 if they contain the same user-defined conversion function or constructor and if the second standard conversion sequence of U1 is better than the second standard conversion sequence of U2. [Example:

- end example]
- 4 Standard conversion sequences are ordered by their ranks: an Exact Match is a better conversion than a Promotion, which is a better conversion than a Conversion. Two conversion sequences with the same rank are indistinguishable unless one of the following rules applies:
 - A conversion that is not a conversion of a pointer, or pointer to member, to bool is better than another conversion that is such a conversion.
 - If class B is derived directly or indirectly from class A, conversion of B* to A* is better than conversion of B* to void*, and conversion of A* to void* is better than conversion of B* to void*.
 - If class B is derived directly or indirectly from class A and class C is derived directly or indirectly from B,
 - conversion of C* to B* is better than conversion of C* to A*, [Example:

- binding of an expression of type C to a reference of type B& is better than binding an expression of type C to a reference of type A&,
- conversion of A::* to B::* is better than conversion of A::* to C::*,
- conversion of C to B is better than conversion of C to A,
- conversion of B* to A* is better than conversion of C* to A*,

- binding of an expression of type B to a reference of type A& is better than binding an expression of type C to a reference of type A&,
- conversion of B::* to C::* is better than conversion of A::* to C::*, and
- conversion of B to A is better than conversion of C to A.

[Note: compared conversion sequences will have different source types only in the context of comparing the second standard conversion sequence of an initialization by user-defined conversion (see 13.3.3); in all other contexts, the source types will be the same and the target types will be different. — end note]

13.4 Address of overloaded function

[over.over]

- A use of an overloaded function name without arguments is resolved in certain contexts to a function, a pointer to function or a pointer to member function for a specific function from the overload set. A function template name is considered to name a set of overloaded functions in such contexts. The function selected is the one whose type matches the target type required in the context. The target can be
 - an object or reference being initialized (8.5, 8.5.3),
 - the left side of an assignment (5.17),
 - a parameter of a function (5.2.2),
 - a parameter of a user-defined operator (13.5),
 - the return value of a function, operator function, or conversion (6.6.3),
 - an explicit type conversion (5.2.3, 5.2.9, 5.4), or
 - a non-type template-parameter (14.3.2).

The overloaded function name can be preceded by the & operator. An overloaded function name shall not be used without arguments in contexts other than those listed. [Note: any redundant set of parentheses surrounding the overloaded function name is ignored (5.1). — *end note*]

- If the name is a function template, template argument deduction is done (14.8.2.2), and if the argument deduction succeeds, the resulting template argument list is used to generate a single function template specialization, which is added to the set of overloaded functions considered. [Note: As described in 14.8.1, if deduction fails and the function template name is followed by an explicit template argument list, the template-id is then examined to see whether it identifies a single function template specialization. If it does, the template-id is considered to be an Ivalue for that function template specialization. The target type is not used in that determination. — end note
- Non-member functions and static member functions match targets of type "pointer-to-function" or "reference-to-function." Nonstatic member functions match targets of type "pointer-to-member-function;" the function type of the pointer to member is used to select the member function from the set of overloaded member functions. If a non-static member function is selected, the reference to the overloaded function name is required to have the form of a pointer to member as described in 5.3.1.
- If more than one function is selected, any function template specializations in the set are eliminated if the set also contains a non-template function, and any given function template specialization F1 is eliminated if the set contains a second function template specialization whose function template is more specialized than the function template of F1

according to the partial ordering rules of 14.5.6.2. After such eliminations, if any, there shall remain exactly one selected function.

5 [Example:

```
int f(double);
int f(int);
int (*pfd)(double) = &f;
                                    // selects f (double)
int (*pfi)(int) = &f;
                                    // selects f(int)
                                    // error: type mismatch
int (*pfe)(...) = &f;
int (\&rfi)(int) = f;
                                    // selects f(int)
int (&rfd)(double) = f;
                                    // selects f (double)
void g() {
  (int (*)(int))&f;
                                    // cast expression as selector
}
```

The initialization of pfe is ill-formed because no f() with type int(...) has been declared, and not because of any ambiguity. For another example,

```
struct X {
  int f(int);
  static int f(long);
};
                                   // OK
int (X::*p1)(int) = &X::f;
       (*p2)(int) = &X::f;
                                   // error: mismatch
       (*p3)(long) = &X::f;
                                   // OK
int (X::*p4)(long) = &X::f;
                                   // error: mismatch
int (X::*p5)(int) = &(X::f);
                                  // error: wrong syntax for
                                   // pointer to member
       (*p6)(long) = &(X::f);
int
                                   // OK
```

- end example]
- 6 [Note: if f() and g() are both overloaded functions, the cross product of possibilities must be considered to resolve f(&g), or the equivalent expression f(g). —end note]
- 7 [*Note:* there are no standard conversions (clause 4) of one pointer-to-function type into another. In particular, even if B is a public base of D, we have

13.5 Overloaded operators

[over.oper]

A function declaration having one of the following *operator-function-ids* as its name declares an *operator function*. A function template declaration having one of the following *operator-function-ids* as its name declares an *operator*

function template. A specialization of an operator function template is also an operator function. An operator function is said to *implement* the operator named in its *operator-function-id*.

```
operator-function-id:
      operator operator
```

```
operator: one of
                       new∏
                                   delete[]
      new
            delete
                                              %
      !
                        <
                                  >
                                              +=
                                                                                          %=
            &:=
                        1=
                                   <<
                                              >>
                                                                                          !=
                                   \Pi
      <=
            >=
      ()
            []
```

[Note: the last two operators are function call (5.2.2) and subscripting (5.2.1). The operators new [], delete [], (), and [] are formed from more than one token. — end note]

Both the unary and binary forms of

can be overloaded.

The following operators cannot be overloaded:

```
::
       ?:
```

nor can the preprocessing symbols # and ## (clause 16).

Operator functions are usually not called directly; instead they are invoked to evaluate the operators they implement (13.5.1 - 13.5.7). They can be explicitly called, however, using the *operator-function-id* as the name of the function in the function call syntax (5.2.2). [Example:

```
complex z = a.operator+(b);
                                 // complex z = a+b;
void* p = operator new(sizeof(int)*n);
```

— end example]

- The allocation and deallocation functions, operator new, operator new[], operator delete and operator delete [], are described completely in 3.7.3. The attributes and restrictions found in the rest of this subclause do not apply to them unless explicitly stated in 3.7.3.
- An operator function shall either be a non-static member function or be a non-member function and have at least one parameter whose type is a class, a reference to a class, an enumeration, or a reference to an enumeration. It is not possible to change the precedence, grouping, or number of operands of operators. The meaning of the operators =, (unary) &, and, (comma), predefined for each type, can be changed for specific class and enumeration types by defining operator functions that implement these operators. Operator functions are inherited in the same manner as other base class functions.
- The identities among certain predefined operators applied to basic types (for example, $++a \equiv a+=1$) need not hold for operator functions. Some predefined operators, such as +=, require an operand to be an Ivalue when applied to basic types; this is not required by operator functions.

- 8 An operator function cannot have default arguments (8.3.6), except where explicitly stated below. Operator functions cannot have more or fewer parameters than the number required for the corresponding operator, as described in the rest of this subclause.
- Operators not mentioned explicitly in subclauses 13.5.3 through 13.5.7 act as ordinary unary and binary operators obeying the rules of 13.5.1 or 13.5.2.

13.5.1 Unary operators

[over.unary]

- A prefix unary operator shall be implemented by a non-static member function (9.3) with no parameters or a non-member function with one parameter. Thus, for any prefix unary operator @, @x can be interpreted as either x.operator@() or operator@(x). If both forms of the operator function have been declared, the rules in 13.3.1.2 determine which, if any, interpretation is used. See 13.5.7 for an explanation of the postfix unary operators ++ and --.
- 2 The unary and binary forms of the same operator are considered to have the same name. [*Note:* consequently, a unary operator can hide a binary operator from an enclosing scope, and vice versa. end note]

13.5.2 Binary operators

[over.binary]

A binary operator shall be implemented either by a non-static member function (9.3) with one parameter or by a non-member function with two parameters. Thus, for any binary operator @, x@y can be interpreted as either x.operator @(y) or operator @(x,y). If both forms of the operator function have been declared, the rules in 13.3.1.2 determine which, if any, interpretation is used.

13.5.3 Assignment [over.ass]

- An assignment operator shall be implemented by a non-static member function with exactly one parameter. Because a copy assignment operator = is implicitly declared for a class if not declared by the user (12.8), a base class assignment operator is always hidden by the copy assignment operator of the derived class.
- 2 Any assignment operator, even the copy assignment operator, can be virtual. [*Note:* for a derived class D with a base class B for which a virtual copy assignment has been declared, the copy assignment operator in D does not override B's virtual copy assignment operator. [*Example:*

```
struct B {
  virtual int operator= (int);
  virtual B& operator= (const B&);
};
struct D : B {
  virtual int operator= (int);
  virtual D& operator= (const B&);
};
D dobj1;
D dobj2;
B* bptr = &dobj1;
void f() {
  bptr->operator=(99);
                                  // calls D::operator=(int)
  *bptr = 99;
                                  // ditto
                                  // calls D::operator=(const B&)
  bptr->operator=(dobj2);
  *bptr = dobj2;
                                  // ditto
  dobj1 = dobj2;
                                  // calls implicitly-declared
```

```
//D::operator=(const D&)
 }
— end example ] — end note ]
```

13.5.4 Function call [over.call]

operator() shall be a non-static member function with an arbitrary number of parameters. It can have default arguments. It implements the function call syntax

```
postfix-expression (expression-listopt)
```

where the postfix-expression evaluates to a class object and the possibly empty expression-list matches the parameter list of an operator() member function of the class. Thus, a call x(arg1,...) is interpreted as x.operator()(arg1, ...) for a class object x of type T if T::operator()(T1, T2, T3) exists and if the operator is selected as the best match function by the overload resolution mechanism (13.3.3).

13.5.5 Subscripting [over.sub]

operator[] shall be a non-static member function with exactly one parameter. It implements the subscripting syntax

```
postfix-expression [ expression ]
```

Thus, a subscripting expression x[y] is interpreted as x.operator[](y) for a class object x of type T if T::operator [] (T1) exists and if the operator is selected as the best match function by the overload resolution mechanism (13.3.3).

13.5.6 Class member access

[over.ref]

operator-> shall be a non-static member function taking no parameters. It implements the class member access syntax that uses ->.

```
postfix-expression \rightarrow template<sub>opt</sub> id-expression
postfix-expression -> pseudo-destructor-name
```

An expression x->m is interpreted as (x.operator->())->m for a class object x of type T if T::operator->() exists and if the operator is selected as the best match function by the overload resolution mechanism (13.3).

13.5.7 Increment and decrement

[over.inc]

The user-defined function called operator++ implements the prefix and postfix ++ operator. If this function is a member function with no parameters, or a non-member function with one parameter of class or enumeration type, it defines the prefix increment operator ++ for objects of that type. If the function is a member function with one parameter (which shall be of type int) or a non-member function with two parameters (the second of which shall be of type int), it defines the postfix increment operator ++ for objects of that type. When the postfix increment is called as a result of using the ++ operator, the int argument will have value zero. [Example:

```
struct X {
       operator++();
                                     // prefix ++a
  Х&
        operator++(int);
  X
                                     // postfix a++
};
```

¹²⁸⁾ Calling operator++ explicitly, as in expressions like a.operator++(2), has no special properties: The argument to operator++ is 2.

```
struct Y { };
       operator++(Y&);
                                      // prefix ++b
       operator++(Y&, int);
                                      // postfix b++
 void f(X a, Y b) {
                                      //a.operator++();
    ++a;
                                      //a.operator++(0);
    a++:
    ++b;
                                      //operator++(b);
    b++;
                                      //operator++(b, 0);
    a.operator++();
                                      // explicit call: like ++a;
   a.operator++(0);
                                      // explicit call: like a++;
                                      // explicit call: like ++b;
   operator++(b);
    operator++(b, 0);
                                      // explicit call: like b++;
— end example ]
```

2 The prefix and postfix decrement operators -- are handled analogously.

13.6 Built-in operators

[over.built]

- These candidate operator functions that represent the built-in operators defined in clause 5 are specified in this subclause. These candidate functions participate in the operator overload resolution process as described in 13.3.1.2 and are used for no other purpose. [*Note:* because built-in operators take only operands with non-class type, and operator overload resolution occurs only when an operand expression originally has class or enumeration type, operator overload resolution can resolve to a built-in operator only when an operand has a class type that has a user-defined conversion to a non-class type appropriate for the operator, or when an operand has an enumeration type that can be converted to a type appropriate for the operator. Also note that some of the candidate operator functions given in this subclause are more permissive than the built-in operators themselves. As described in 13.3.1.2, after a built-in operator is selected by overload resolution the expression is subject to the requirements for the built-in operator given in clause 5, and therefore to any additional semantic constraints given there. If there is a user-written candidate with the same name and parameter types as a built-in candidate operator function, the built-in operator function is hidden and is not included in the set of candidate functions. *end note*]
- In this subclause, the term *promoted integral type* is used to refer to those integral types which are preserved by integral promotion (including e.g. int and long but excluding e.g. char). Similarly, the term *promoted arithmetic type* refers to floating types plus promoted integral types. [*Note:* in all cases where a promoted integral type or promoted arithmetic type is required, an operand of enumeration type will be acceptable by way of the integral promotions. *end note*]
- For every pair (T, VQ), where T is an arithmetic type, and VQ is either volatile or empty, there exist candidate operator functions of the form

```
VQ T& operator++(VQ T&);
T operator++(VQ T&, int);
```

4 For every pair (T, VQ), where T is an arithmetic type other than bool, and VQ is either volatile or empty, there exist candidate operator functions of the form

```
VQ T& operator--(VQ T&);
T operator--(VQ T&, int);
```

13.6 Built-in operators Overloading 300

5 For every pair (T, VQ), where T is a cv-qualified or cv-unqualified object type, and VQ is either volatile or empty, there exist candidate operator functions of the form

```
T*VQ& operator++(T*VQ&);
T*VQ& operator--(T*VQ&);
T* operator++(T*VQ&, int);
T* operator--(T*VQ&, int);
```

6 For every cv-qualified or cv-unqualified object type T, there exist candidate operator functions of the form

```
T& operator*(T*);
```

7 For every function type T, there exist candidate operator functions of the form

```
T\& operator*(T*);
```

8 For every type T, there exist candidate operator functions of the form

```
T* operator+(T*);
```

9 For every promoted arithmetic type T, there exist candidate operator functions of the form

```
T operator+(T);
T operator-(T);
```

For every promoted integral type T, there exist candidate operator functions of the form

```
T operator \sim (T);
```

For every quintuple (C1, C2, T, CV1, CV2), where C2 is a class type, C1 is the same type as C2 or is a derived class of C2, T is an object type or a function type, and CV1 and CV2 are cv-qualifier-seqs, there exist candidate operator functions of the form

```
CV12 T& operator->*(CV1 C1*, CV2 T C2::*);
```

where CV12 is the union of CV1 and CV2.

For every pair of promoted arithmetic types L and R, there exist candidate operator functions of the form

```
LR
        operator*(L, R);
LR
        operator/(L, R);
LR
        operator+(L, R);
LR
        operator-(L, R);
bool
        operator<(L, R);
bool
        operator>(L, R);
        operator<=(L, R);
bool
        operator>=(L, R);
bool
        operator==(L, R);
bool
        operator!=(L, R);
bool
```

where LR is the result of the usual arithmetic conversions between types L and R.

13 For every cv-qualified or cv-unqualified object type T there exist candidate operator functions of the form

```
T* operator+(T*, std::ptrdiff_t);
T& operator[](T*, std::ptrdiff_t);
T* operator-(T*, std::ptrdiff_t);
T* operator+(std::ptrdiff_t, T*);
T& operator[](std::ptrdiff_t, T*);
```

14 For every T, where T is a pointer to object type, there exist candidate operator functions of the form

```
std::ptrdiff_t operator-(T, T);
```

15 For every pointer or enumeration type T, there exist candidate operator functions of the form

```
bool operator<(T, T);
bool operator>(T, T);
bool operator>=(T, T);
bool operator>=(T, T);
bool operator==(T, T);
bool operator!=(T, T);
```

16 For every pointer to member type T, there exist candidate operator functions of the form

```
bool operator==(T, T);
bool operator!=(T, T);
```

17 For every pair of promoted integral types L and R, there exist candidate operator functions of the form

```
LR operator%(L, R);
LR operator&(L, R);
LR operator (L, R);
LR operator (L, R);
L operator (L, R);
L operator (L, R);
```

where LR is the result of the usual arithmetic conversions between types L and R.

For every triple (L, VQ, R), where L is an arithmetic type, VQ is either volatile or empty, and R is a promoted arithmetic type, there exist candidate operator functions of the form

```
VQ L& operator=(VQ L&, R);
VQ L& operator*=(VQ L&, R);
VQ L& operator/=(VQ L&, R);
VQ L& operator+=(VQ L&, R);
VQ L& operator-=(VQ L&, R);
```

For every pair (T, VQ), where T is any type and VQ is either volatile or empty, there exist candidate operator functions of the form

```
T*VQ\& operator=(T*VQ\&, T*);
```

For every pair (T, VQ), where T is an enumeration or pointer to member type and VQ is either volatile or empty, there exist candidate operator functions of the form

13.6 Built-in operators Overloading 302

```
VQ T\& operator=(VQ T\&, T);
```

For every pair (T, VQ), where T is a cv-qualified or cv-unqualified object type and VQ is either volatile or empty, there exist candidate operator functions of the form

```
T*VQ\& operator+=(T*VQ\&, std::ptrdiff_t);

T*VQ\& operator-=(T*VQ\&, std::ptrdiff_t);
```

For every triple (L, VQ, R), where L is an integral type, VQ is either volatile or empty, and R is a promoted integral type, there exist candidate operator functions of the form

```
VQ L& operator%=(VQ L&, R);
VQ L& operator<>=(VQ L&, R);
VQ L& operator>>=(VQ L&, R);
VQ L& operator&=(VQ L&, R);
VQ L& operator^=(VQ L&, R);
VQ L& operator|=(VQ L&, R);
```

23 There also exist candidate operator functions of the form

```
bool operator!(bool);
bool operator&&(bool, bool);
bool operator||(bool, bool);
```

24 For every pair of promoted arithmetic types L and R, there exist candidate operator functions of the form

```
LR operator?(bool, L, R);
```

where LR is the result of the usual arithmetic conversions between types L and R. [Note: as with all these descriptions of candidate functions, this declaration serves only to describe the built-in operator for purposes of overload resolution. The operator "?" cannot be overloaded. —end note]

For every type T, where T is a pointer or pointer-to-member type, there exist candidate operator functions of the form

```
T operator?(bool, T, T);
```

Chapter 14 Templates

[temp]

1 A template defines a family of classes or functions, or an alias for a family of types.

```
\label{template-declaration:} \begin{aligned} & \texttt{export}_{opt} & \texttt{template} & \texttt{<} \textit{template-parameter-list} > \textit{declaration} \\ & \textit{template-parameter-list:} \\ & \textit{template-parameter} \\ & \textit{template-parameter-list} \; , \; \textit{template-parameter} \end{aligned}
```

[*Note:* The > token following the *template-parameter-list* of a *template-declaration* may be the product of replacing a >> token by two consecutive > tokens (14.2). — *end note*]

The declaration in a template-declaration shall

- declare or define a function or a class, or
- define a member function, a member class or a static data member of a class template or of a class nested within a class template, or
- define a member template of a class or class template, or
- be an *alias-declaration*.

A template-declaration is a declaration. A template-declaration is also a definition if its declaration defines a function, a class, or a static data member.

- A template-declaration can appear only as a namespace scope or class scope declaration. In a function template declaration, the last component of the *declarator-id* shall be a *template-name* or *operator-function-id* (i.e., not a *template-id*). [Note: in a class template declaration, if the class name is a *simple-template-id*, the declaration declares a class template partial specialization (14.5.5). end note]
- 3 In a *template-declaration*, explicit specialization, or explicit instantiation the *init-declarator-list* in the declaration shall contain at most one declarator. When such a declaration is used to declare a class template, no declarator is permitted.
- A template name has linkage (3.5). A non-member function template can have internal linkage; any other template name shall have external linkage. Entities generated from a template with internal linkage are distinct from all entities generated in other translation units. A template, a template explicit specialization (14.7.3), and a class template partial specialization shall not have C linkage. Use of a linkage specification other than C or C++ with any of these constructs is conditionally-supported, with implementation-defined semantics. Template definitions shall obey the one definition rule (3.2). [*Note:* default arguments for function templates and for member functions of class templates are considered definitions for the purpose of template instantiation (14.5) and must also obey the one definition rule. *end note*]

- 5 A class template shall not have the same name as any other template, class, function, object, enumeration, enumerator, namespace, or type in the same scope (3.3), except as specified in (14.5.5). Except that a function template can be overloaded either by (non-template) functions with the same name or by other function templates with the same name (14.8.3), a template name declared in namespace scope or in class scope shall be unique in that scope.
- 6 A *template-declaration* may be preceded by the export keyword. Such a template is said to be *exported*. Declaring exported a class template is equivalent to declaring exported all of its non-inline member functions, static data members, member classes, member class templates, and non-inline member function templates.
- 7 If a template is exported in one translation unit, it shall be exported in all translation units in which it appears; no diagnostic is required. A declaration of an exported template shall appear with the export keyword before any point of instantiation (14.6.4.1) of that template in that translation unit. In addition, the first declaration of an exported template containing the export keyword shall not follow the definition of that template. The export keyword shall not be used in a friend declaration.
- 8 Templates defined in an unnamed namespace, inline functions, and inline function templates shall not be exported. An exported non-class template shall be defined only once in a program; no diagnostic is required. An exported non-class template need only be declared (and not necessarily defined) in a translation unit in which it is instantiated.
- 9 A non-exported non-class template shall be defined in every translation unit in which it is implicitly instantiated (14.7.1), unless the corresponding specialization is explicitly instantiated (14.7.2) in some translation unit; no diagnostic is required.
- 10 [*Note:* an implementation may require that a translation unit containing the definition of an exported template be compiled before any translation unit containing an instantiation of that template. *end note*]
- 11 A template-declaration that declares a template alias (14.5.7) shall not be exported.

14.1 Template parameters

[temp.param]

1 The syntax for *template-parameters* is:

```
type-parameter: \\ type-parameter \\ parameter-declaration \\ type-parameter: \\ class ...opt identifier_{opt} \\ class identifier_{opt} = type-id \\ typename ...opt identifier_{opt} \\ typename identifier_{opt} = type-id \\ template < template-parameter-list > class ...opt identifier_{opt} \\ template < template-parameter-list > class identifier_{opt} = id-expression \\ template < template-parameter-list > class identifier_{opt} = id-expression \\ template < template-parameter-list > class identifier_{opt} = id-expression \\ template < template-parameter-list > class identifier_{opt} = id-expression \\ template < template-parameter-list > class identifier_{opt} = id-expression \\ template < template-parameter-list > class identifier_{opt} = id-expression \\ template < template-parameter-list > class identifier_{opt} = id-expression \\ template < template-parameter-list > class identifier_{opt} = id-expression \\ template < template-parameter-list > class identifier_{opt} = id-expression \\ template < template-parameter-list > class identifier_{opt} = id-expression \\ template < template-parameter-list > class identifier_{opt} = id-expression \\ template < template-parameter-list > class identifier_{opt} = id-expression \\ template < template-parameter-list > class identifier_{opt} = id-expression \\ template < template-parameter-list > class identifier_{opt} = id-expression \\ template < template-parameter-list > class identifier_{opt} = id-expression \\ template < template-parameter-list > class identifier_{opt} = id-expression \\ template < template-parameter-list > class identifier_{opt} = id-expression \\ template < template-parameter-list > class identifier_{opt} = id-expression \\ template < template-parameter-list > class identifier_{opt} = id-expression \\ template < template-parameter-list > class identifier_{opt} = id-expression \\ template < template-parameter-list > class identifier_{opt} = id-expression \\ template < template-parameter-list > class identifier_{opt} = id-expression \\ templater-parameter-list > class identifie
```

[*Note:* The > token following the *template-parameter-list* of a *type-parameter* may be the product of replacing a >> token by two consecutive > tokens (14.2). — *end note*]

There is no semantic difference between class and typename in a *template-parameter*. typename followed by an *unqualified-id* names a template type parameter. typename followed by a *qualified-id* denotes the type in a non-type parameter-declaration. A storage class shall not be specified in a *template-parameter* declaration. [Note: a template

¹²⁹⁾ Since template *template-parameters* and template *template-arguments* are treated as types for descriptive purposes, the terms *non-type parameter* and *non-type argument* are used to refer to non-type, non-template parameters and arguments.

parameter may be a class template. For example,

```
template<class T> class myarray { /* ... */ };

template<class K, class V, template<class T> class C = myarray>
class Map {
    C<K> key;
    C<V> value;
};

— end note]
```

A type-parameter whose identifier does not follow an ellipsis defines its identifier to be a typedef-name (if declared with class or typename) or template-name (if declared with template) in the scope of the template declaration. [Note: because of the name lookup rules, a template-parameter that could be interpreted as either a non-type template-parameter or a type-parameter (because its identifier is the name of an already existing class) is taken as a type-parameter. For example,

Here, the template f has a *type-parameter* called T, rather than an unnamed non-type *template-parameter* of class T. — *end note*]

- 4 A non-type template-parameter shall have one of the following (optionally cv-qualified) types:
 - integral or enumeration type,
 - pointer to object or pointer to function,
 - reference to object or reference to function,
 - pointer to member.
- 5 [Note: other types are disallowed either explicitly below or implicitly by the rules governing the form of template-arguments (14.3). —end note] The top-level cv-qualifiers on the template-parameter are ignored when determining its type.
- A non-type non-reference *template-parameter* is not an Ivalue. It shall not be assigned to or in any other way have its value changed. A non-type non-reference *template-parameter* cannot have its address taken. When a non-type non-reference *template-parameter* is used as an initializer for a reference, a temporary is always used. [*Example:*

7 A non-type template-parameter shall not be declared to have floating point, class, or void type. [Example:

— end example]

8 A non-type *template-parameter* of type "array of T" or "function returning T" is adjusted to be of type "pointer to T" or "pointer to function returning T", respectively. [*Example:*

- end example]
- 9 A default template-argument is a template-argument (14.3) specified after = in a template-parameter. A default template-argument may be specified for any kind of template-parameter (type, non-type, template) that is not a template parameter pack. A default template-argument may be specified in a template declaration. A default template-argument shall not be specified in the template-parameter-lists of the definition of a member of a class template that appears outside of the member's class. A default template-argument shall not be specified in a friend class template declaration. If a friend function template declaration specifies a default template-argument, that declaration shall be a definition and shall be the only declaration of the function template in the translation unit.
- The set of default *template-arguments* available for use with a template declaration or definition is obtained by merging the default arguments from the definition (if in scope) and all declarations in scope in the same way default function arguments are (8.3.6). [Example:

```
template<class T1, class T2 = int> class A;
template<class T1 = int, class T2> class A;
is equivalent to
  template<class T1 = int, class T2 = int> class A;

— end example]
```

If a *template-parameter* of a class template has a default *template-argument*, each subsequent *template-parameter* shall either have a default *template-argument* supplied or be a template parameter pack. If a *template-parameter* of a class template is a template parameter pack, it shall be the last *template-parameter*. [*Note:* These are not requirements for function templates because template arguments might be deduced (14.8.2). [*Example:*

```
template<class T1 = int, class T2> class B;  // error

--end example ] --end note ]
```

12 A template-parameter shall not be given default arguments by two different declarations in the same scope. [Example:

```
template<class T = int> class X;
template<class T = int> class X { /*... */ }; // error

—end example]
```

13 The scope of a *template-parameter* extends from its point of declaration until the end of its template. In particular, a *template-parameter* can be used in the declaration of subsequent *template-parameters* and their default arguments. [Example:

```
template<class T, T* p, class U = T> class X { /* ... */ }; template<class T> void f(T* p = new T);
```

- end example]
- 14 A template-parameter shall not be used in its own default argument.
- When parsing a default *template-argument* for a non-type *template-parameter*, the first non-nested > is taken as the end of the *template-parameter-list* rather than a greater-than operator. [*Example*:

16 A *template-parameter* of a template *template-parameter* is permitted to have a default *template-argument*. When such default arguments are specified, they apply to the template *template-parameter* in the scope of the template *template-parameter*. [Example:

17 If a *template-parameter* is a *type-parameter* with an ellipsis prior to its optional *identifier* or is a *parameter-declaration* that declares a parameter pack (8.3.5), then the *template-parameter* is a template parameter pack (14.5.3). [*Example:*

14.2 Names of template specializations

[temp.names]

A template specialization (14.7) can be referred to by a *template-id*:

```
simple-template-id:
    template-name < template-argument-list<sub>opt</sub> >

template-id:
    simple-template-id
    operator-function-id < template-argument-list<sub>opt</sub> >

template-name:
    identifier

template-argument-list:
    template-argument ...opt
    template-argument:
    constant-expression
    type-id
    id-expression
```

[*Note:* the name lookup rules (3.4) are used to associate the use of a name with a template declaration; that is, to identify a name as a *template-name*. — *end note*]

- 2 For a template-name to be explicitly qualified by the template arguments, the name must be known to refer to a template.
- After name lookup (3.4) finds that a name is a *template-name*, or that an *operator-function-id* refers to a set of overloaded functions any member of which is a function template, if this is followed by a <, the < is always taken as the delimiter of a *template-argument-list* and never as the less-than operator. When parsing a *template-argument-list*, the first non-nested > 130) is taken as the ending delimiter rather than a greater-than operator. Similarly, the first non-nested >> is treated as two consecutive but distinct > tokens, the first of which is taken as the end of the *template-argument-list* and completes the *template-id*. [*Note:* The second > token produced by this replacement rule may terminate an enclosing *template-id* construct or it may be part of a different construct (e.g. a cast). *end note*] [*Example:*

¹³⁰⁾ A > that encloses the *type-id* of a dynamic_cast, static_cast, reinterpret_cast or const_cast, or which encloses the *template-arguments* of a subsequent *template-id*, is considered nested for the purpose of this description.

```
— end example]
```

When the name of a member template specialization appears after . or -> in a *postfix-expression*, or after a *nested-name-specifier* in a *qualified-id*, and the *postfix-expression* or *qualified-id* explicitly depends on a *template-parameter* (14.6.2) but does not refer to a member of the current instantiation (14.6.2.1), the member template name must be prefixed by the keyword template. Otherwise the name is assumed to name a non-template. [*Example*:

- end example]
- 5 If a name prefixed by the keyword template is not the name of a template, the program is ill-formed. [Note: the keyword template may not be applied to non-template members of class templates. —end note] [Note: as is the case with the typename prefix, the template prefix is allowed in cases where it is not strictly necessary; i.e., when the nested-name-specifier or the expression on the left of the -> or . is not dependent on a template-parameter, or the use does not appear in the scope of a template. —end note]
- 6 A simple-template-id that names a class template specialization is a class-name (clause 9).
- 7 A *template-id* that names a template alias specialization is a *type-name*.

14.3 Template arguments

[temp.arg]

There are three forms of *template-argument*, corresponding to the three forms of *template-parameter*: type, non-type and template. The type and form of each *template-argument* specified in a *template-id* shall match the type and form specified for the corresponding parameter declared by the template in its *template-parameter-list*. When the parameter declared by the template is a template parameter pack, it will correspond to zero or more *template-arguments*. [*Example:*

```
template<class T> class Array {
   T* v;
   int sz;
public:
   explicit Array(int);
   T& operator[](int);
   T& elem(int i) { return v[i]; }
};

Array<int> v1(20);
typedef std::complex<double> dcomplex;  // std::complex is a standard  // library template

Array<dcomplex> v2(30);
Array<dcomplex> v3(40);
```

```
void bar() {
  v1[3] = 7;
  v2[3] = v3.elem(4) = dcomplex(7,8);
}
—end example]
```

2 In a *template-argument*, an ambiguity between a *type-id* and an expression is resolved to a *type-id*, regardless of the form of the corresponding *template-parameter*. [Example:

The name of a *template-argument* shall be accessible at the point where it is used as a *template-argument*. [*Note:* if the name of the *template-argument* is accessible at the point where it is used as a *template-argument*, there is no further access restriction in the resulting instantiation where the corresponding *template-parameter* name is used. —*end note*] [*Example:*

— end example] For a template-argument that is a class type or a class template, the template definition has no special access rights to the members of the template-argument. [Example:

```
template <template <class TT> class T> class A {
  typename T<int>::S s;
};

template <class U> class B {
private:
  struct S { /* ... */ };
```

¹³¹⁾ There is no such ambiguity in a default *template-argument* because the form of the *template-parameter* determines the allowable forms of the *template-argument*.

```
};

A<B> b;  // ill-formed: A has no access to B::S

—end example]
```

4 When template argument packs or default *template-arguments* are used, a *template-argument* list can be empty. In that case the empty <> brackets shall still be used as the *template-argument-list*. [*Example:*

5 An explicit destructor call (12.4) for an object that has a type that is a class template specialization may explicitly specify the *template-arguments*. [*Example*:

- end example]
- 6 If the use of a *template-argument* gives rise to an ill-formed construct in the instantiation of a template specialization, the program is ill-formed.
- When the template in a *template-id* is an overloaded function template, both non-template functions in the overload set and function templates in the overload set for which the *template-arguments* do not match the *template-parameters* are ignored. If none of the function templates have matching *template-parameters*, the program is ill-formed.
- 8 A *template-argument* followed by an ellipsis is a pack expansion (14.5.3). A *template-argument* pack expansion shall not occur in a *simple-template-id* whose *template-name* refers to a class template unless the *template-parameter-list* of that class template declares a template parameter pack.

14.3.1 Template type arguments

[temp.arg.type]

- 1 A template-argument for a template-parameter which is a type shall be a type-id.
- 2 A type without linkage (3.5) shall not be used as a *template-argument* for a template *type-parameter*.

[Example:

```
template <class T> class X { /* ... */ };
void f() {
   struct S { /* ... */ };
```

```
X<S> x3;  // error: local type used as template-argument
X<S*> x4;  // error: pointer to local type used as template-argument
}
```

- end example] [Note: a template type argument may be an incomplete type (3.9). end note]
- 3 If a declaration acquires a function type through a type dependent on a *template-parameter* and this causes a declaration that does not use the syntactic form of a function declarator to have function type, the program is ill-formed. [*Example*:

— end example]

4 If a *template-argument* for a *template-parameter* T names a type that is a reference to a type A, an attempt to create the type "Ivalue reference to cv T" creates the type "Ivalue reference to A," while an attempt to create the type "revalue reference to cv T" creates the type T [Example:

— end example]

14.3.2 Template non-type arguments

[temp.arg.nontype]

- 1 A template-argument for a non-type, non-template template-parameter shall be one of:
 - an integral constant expression; or
 - the name of a non-type template-parameter; or
 - the address of an object or function with external linkage, including function templates and function *template-ids* but excluding non-static class members, expressed as & *id-expression* where the & is optional if the name refers to a function or array, or if the corresponding *template-parameter* is a reference; or
 - a constant expression that evaluates to a null pointer value (4.10); or
 - a constant expression that evaluates to a null member pointer value (4.11); or
 - a pointer to member expressed as described in 5.3.1.
- 2 [*Note:* A string literal (2.13.4) does not satisfy the requirements of any of these categories and thus is not an acceptable *template-argument*. [*Example:*

3 [Note: Addresses of array elements and names or addresses of non-static class members are not acceptable template-arguments. [Example:

4 [Note: Temporaries, unnamed lvalues, and named lvalues that do not have external linkage are not acceptable template-arguments when the corresponding template-parameter has reference type. [Example:

- The following conversions are performed on each expression used as a non-type *template-argument*. If a non-type *template-argument* cannot be converted to the type of the corresponding *template-parameter* then the program is ill-formed.
 - for a non-type *template-parameter* of integral or enumeration type, integral promotions (4.5) and integral conversions (4.7) are applied.
 - for a non-type *template-parameter* of type pointer to object, qualification conversions (4.4) and the array-to-pointer conversion (4.2) are applied; if the *template-argument* is of type std::nullptr_t, the null pointer conversion (4.10) is applied. [*Note*: In particular, neither the null pointer conversion for a zero-valued integral constant expression (4.10) nor the derived-to-base conversion (4.10) are applied. Although 0 is a valid *template-argument* for a non-type *template-parameter* of integral type, it is not a valid *template-argument* for a non-type

template-parameter of pointer type. However, both (int*)0 and nullptr are valid template-arguments for a non-type template-parameter of type "pointer to int." — end note]

- For a non-type *template-parameter* of type reference to object, no conversions apply. The type referred to by the reference may be more cv-qualified than the (otherwise identical) type of the *template-argument*. The *template-parameter* is bound directly to the *template-argument*, which shall be an Ivalue.
- For a non-type *template-parameter* of type pointer to function, the function-to-pointer conversion (4.3) is applied; if the *template-argument* is of type std::nullptr_t, the null pointer conversion (4.10) is applied. If the *template-argument* represents a set of overloaded functions (or a pointer to such), the matching function is selected from the set (13.4).
- For a non-type *template-parameter* of type reference to function, no conversions apply. If the *template-argument* represents a set of overloaded functions, the matching function is selected from the set (13.4).
- For a non-type *template-parameter* of type pointer to member function, if the *template-argument* is of type std::mullptr_t, the null member pointer conversion (4.11) is applied; otherwise, no conversions apply. If the *template-argument* represents a set of overloaded member functions, the matching member function is selected from the set (13.4).
- For a non-type *template-parameter* of type pointer to data member, qualification conversions (4.4) are applied; if the *template-argument* is of type std::nullptr_t, the null member pointer conversion (4.11) is applied.

[Example:

```
template<const int* pci> struct X { /* ... */ };
 int ai[10];
 X<ai> xi;
                                      // array to pointer and qualification conversions
 struct Y { /* ... */ };
 template<const Y& b> struct Z { /* ... */ };
 Yy;
 Z<y>z;
                                      // no conversion, but note extra cv-qualification
 template<int (&pa)[5]> struct W { /* ... */ };
 int b[5];
 W<b> w;
                                      // no conversion
 void f(char);
 void f(int);
 template<void (*pf)(int)> struct A { /* ... */ };
                                      // selects f(int)
 A<&f> a;
— end example]
```

14.3.3 Template template arguments

[temp.arg.template]

A template-argument for a template template-parameter shall be the name of a class template or a template alias, expressed as id-expression. When the template-argument names a class template, only primary class templates are

considered when matching the template argument with the corresponding parameter; partial specializations are not considered even if their parameter lists match that of the template template parameter.

Any partial specializations (14.5.5) associated with the primary class template are considered when a specialization based on the template *template-parameter* is instantiated. If a specialization is not visible at the point of instantiation, and it would have been selected had it been visible, the program is ill-formed; no diagnostic is required. [*Example*:

```
template<class T> class A {
                                       // primary template
    int x;
  };
  template<class T> class A<T*> { // partial specialization
  };
  template<template<class U> class V> class C {
    V<int> y;
    V<int*> z;
  };
  C<A> c;
                                       // V<int> within C<A> uses the primary template,
                                       // so c.y.x has type int
                                       // V<int*> within C<A> uses the partial specialization,
                                       // so c.z.x has type long
— end example ]
[Example:
  template<class T> class A { /* ... */ };
  template<class T, class U = T> class B { /* ... */ };
  template <class ... Types> class C { /* ... */ };
  template<template<class> class P> class X { /* ... */ };
  template<template<class ...> class Q> class Y { /* ... */ };
  X<A> xa;
  X<B> xb;
                         // ill-formed: default arguments for the parameters of a template argument are ignored
  X<C>xc;
                         // ill-formed: a template parameter pack does not match a template parameter
 Y<A> ya;
                         // ill-formed: a template parameter pack does not match a template parameter
                         // ill-formed: a template parameter pack does not match a template parameter
  Y < B > yb;
                         // OK
  Y<C> yc;
— end example ]
```

A template-argument matches a template template-parameter (call it P) when each of the template parameters in the template-parameter-list of the template-argument's corresponding class template or template alias (call it A) matches the corresponding template parameter in the template-parameter-list of P. When P's template-parameter-list contains a template parameter pack (14.5.3), the template parameter pack will match zero or more template parameters or template parameter packs in the template-parameter-list of A with the same type and form as the template parameter pack in P (ignoring whether those template parameters are template parameter packs) [Example:

```
template <class T> struct eval;
```

14.4 Type equivalence Templates 316

```
template <template <class, class...> class TT, class T1, class... Rest>
struct eval<TT<T1, Rest...>> { };
template <class T1> struct A;
template <class T1, class T2> struct B;
template <int N> struct C;
template <class T1, int N> struct D;
template <class T1, class T2, int N = 17> struct E;
eval<A<int>> eA;
                                  // OK: matches partial specialization of eval
eval<B<int, float>> eB;
                                  // OK: matches partial specialization of eval
eval<C<17>> eC;
                                  // error: C does not match TT in partial specialization
eval<D<int, 17>> eD;
                                  // error: D does not match TT in partial specialization
eval<E<int, float>> eE;
                                  // error: E does not match TT in partial specialization
```

— end example]

14.4 Type equivalence

[temp.type]

- Two template-ids refer to the same class or function if
 - their template-names refer to the same template, and
 - their corresponding type template-arguments are the same type, and
 - their corresponding non-type template arguments of integral or enumeration type have identical values, and
 - their corresponding non-type template-arguments of pointer type refer to the same external object or function or are both the null pointer value, and
 - their corresponding non-type *template-arguments* of pointer-to-member type refer to the same class member or are both the null member pointer value, and
 - their corresponding non-type *template-arguments* of reference type refer to the same external object or function, and
 - their corresponding template *template-arguments* refer to the same template.

[Example:

```
template<class E, int size> class buffer { /* ... */ };
buffer<char,2*512> x;
buffer<char,1024> y;

declares x and y to be of the same type, and
  template<class T, void(*err_fct)()> class list { /* ... */ };
  list<int,&error_handler1> x1;
  list<int,&error_handler2> x2;
  list<int,&error_handler2> x3;
  list<char,&error_handler2> x4;
```

declares x2 and x3 to be of the same type. Their type differs from the types of x1 and x4.

```
template<template<class> class TT> struct X { };
template<class> struct Y { };
template<class T> using Z = Y<T>;
X<Y> y;
X<Z> z;
```

declares y and z to be of the same type. — end example]

14.5 Template declarations

[temp.decls]

A *template-id*, that is, the *template-name* followed by a *template-argument-list* shall not be specified in the declaration of a primary template declaration. [*Example:*

```
template<class T1, class T2, int I> class A<T1, T2, I> { };  // error
template<class T1, int I> void sort<T1, I>(T1 data[I]);  // error
```

- end example] [Note: however, this syntax is allowed in class template partial specializations (14.5.5). end note]
- 2 For purposes of name lookup and instantiation, default arguments of function templates and default arguments of member functions of class templates are considered definitions; each default argument is a separate definition which is unrelated to the function template definition or to any other default arguments.
- 3 Because an *alias-declaration* cannot declare a *template-id*, it is not possible to partially or explicitly specialize a template alias.

14.5.1 Class templates [temp.class]

A class *template* defines the layout and operations for an unbounded set of related types. [*Example:* a single class template List might provide a common definition for list of int, list of float, and list of pointers to Shapes. — *end example*]

[Example: An array class template might be declared like this:

```
template<class T> class Array {
  T* v;
  int sz;
public:
  explicit Array(int);
  T& operator[](int);
  T& elem(int i) { return v[i]; }
};
```

- 2 The prefix template <class T> specifies that a template is being declared and that a *type-name* T will be used in the declaration. In other words, Array is a parameterized type with T as its parameter. *end example*]
- When a member function, a member class, a static data member or a member template of a class template is defined outside of the class template definition, the member definition is defined as a template definition in which the *template-parameters* are those of the class template. The names of the template parameters used in the definition of the member may be different from the template parameter names used in the class template definition. The template argument list following the class template name in the member definition shall name the parameters in the same order as the one used

in the template parameter list of the member. Each template parameter pack shall be expanded with an ellipsis in the template argument list. [Example:

```
template<class T1, class T2> struct A {
   void f1();
   void f2();
 };
 template<class T2, class T1> void A<T2,T1>::f1() { }
                                                           // OK
 template<class T2, class T1> void A<T1,T2>::f2() { }
                                                           // error
 template<class ... Types> struct B {
   void f3();
   void f4();
 };
 template<class ... Types> void B<Types ...>::f3() { }
                                                             // OK
 template<class ... Types> void B<Types>::f4() { }
                                                             // error
— end example ]
```

4 In a redeclaration, partial specialization, explicit specialization or explicit instantiation of a class template, the *class-key* shall agree in kind with the original class template declaration (7.1.6.3).

14.5.1.1 Member functions of class templates

[temp.mem.func]

A member function of a class template may be defined outside of the class template definition in which it is declared. [*Example:*

```
template<class T> class Array {
   T* v;
   int sz;
public:
   explicit Array(int);
   T& operator[](int);
   T& elem(int i) { return v[i]; }
};
```

declares three function templates. The subscript function might be defined like this:

```
template<class T> T& Array<T>::operator[](int i) {
  if (i<0 || sz<=i) error("Array: range error");
  return v[i];
}</pre>
```

— end example]

The *template-arguments* for a member function of a class template are determined by the *template-arguments* of the type of the object for which the member function is called. [*Example:* the *template-argument* for Array<T>:: operator [] () will be determined by the Array to which the subscripting operation is applied.

14.5.1.2 Member classes of class templates

[temp.mem.class]

A class member of a class template may be defined outside the class template definition in which it is declared. [*Note:* the class member must be defined before its first use that requires an instantiation (14.7.1). For example,

14.5.1.3 Static data members of class templates

[temp.static]

A definition for a static data member may be provided in a namespace scope enclosing the definition of the static member's class template. [Example:

```
template<class T> class X {
    static T s;
};
template<class T> T X<T>::s = 0;

--end example]
```

14.5.2 Member templates

[temp.mem]

A template can be declared within a class or class template; such a template is called a member template. A member template can be defined within or outside its class definition or class template definition. A member template of a class template that is defined outside of its class template definition shall be specified with the *template-parameters* of the class template followed by the *template-parameters* of the member template. [*Example:*

```
template<class T> struct string {
  template<class T2> int compare(const T2&);
  template<class T2> string(const string<T2>& s) { /* ... */ }
};

template<class T> template<class T2> int string<T>::compare(const T2& s) {
}

—end example ]
```

A local class shall not have member templates. Access control rules (clause 11) apply to member template names. A destructor shall not be a member template. A normal (non-template) member function with a given name and type and

a member function template of the same name, which could be used to generate a specialization of the same type, can both be declared in a class. When both exist, a use of that name and type refers to the non-template member unless an explicit template argument list is supplied. [Example:

```
template <class T> struct A {
       void f(int);
       template <class T2> void f(T2);
     };
     template <> void A<int>::f(int) { }
                                                                 // non-template member
     template <> template <> void A<int>::f<>(int) { }
                                                                 // template member
     int main() {
       A<char> ac;
       ac.f(1);
                          // non-template
       ac.f('c');
                          // template
       ac.f<>(1);
                          // template
   — end example ]
3 A member function template shall not be virtual. [Example:
     template <class T> struct AA {
       template <class C> virtual void g(C);
                                                  // error
       virtual void f();
                                                  // OK
     };
   — end example]
```

4 A specialization of a member function template does not override a virtual function from a base class. [Example:

5 A specialization of a conversion function template is referenced in the same way as a non-template conversion function that converts to the same type. [*Example:*

```
struct A {
   template <class T> operator T*();
};
template <class T> A::operator T*(){ return 0; }
template <> A::operator char*(){ return 0; }  // specialization
```

- —end example] [Note: because the explicit template argument list follows the function template name, and because conversion member function templates and constructor member function templates are called without using a function name, there is no way to provide an explicit template argument list for these function templates. —end note]
- A specialization of a conversion function template is not found by name lookup. Instead, any conversion function templates visible in the context of the use are considered. For each such operator, if argument deduction succeeds (14.8.2.3), the resulting specialization is used as if found by name lookup.
- 7 A using-declaration in a derived class cannot refer to a specialization of a conversion function template in a base class.
- 8 Overload resolution (13.3.3.2) and partial ordering (14.5.6.2) are used to select the best conversion function among multiple specializations of conversion function templates and/or non-template conversion functions.

14.5.3 Variadic templates

[temp.variadic]

A template parameter pack is a template parameter that accepts zero or more template arguments. [Example:

2 A function parameter pack is a function parameter that accepts zero or more function arguments. [Example:

- end example]
- 3 A parameter pack is either a template parameter pack or a function parameter pack.
- 4 A pack expansion is a sequence of tokens that names one or more parameter packs, followed by an ellipsis. The sequence of tokens is called the *pattern of the expansion*; its syntax depends on the context in which the expansion occurs. Pack expansions can occur in the following contexts:
 - In an expression-list (5.2); the pattern is an assignment-expression.

- In an *initializer-list* (8.5); the pattern is an *initializer-clause*.
- In a base-specifier-list (10); the pattern is a base-specifier.
- In a mem-initializer-list (12.6.2); the pattern is a mem-initializer.
- In a template-argument-list (14.3); the pattern is a template-argument.
- In an exception-specification (15.4); the pattern is a type-id.

```
[Example:
```

— end example]

A parameter pack whose name appears within the pattern of a pack expansion is expanded by that pack expansion. An appearance of the name of a parameter pack is only expanded by the innermost enclosing pack expansion. The pattern of a pack expansion shall name one or more parameter packs that are not expanded by a nested pack expansion. All of the parameter packs expanded by a pack expansion shall have the same number of arguments specified. An appearance of a name of a parameter pack that is not expanded is ill-formed. [Example:

```
template<typename...> struct Tuple {};
template<typename T1, typename T2> struct Pair {};
template<class ... Args1> struct zip {
  template<class ... Args2> struct with {
    typedef Tuple<Pair<Args1, Args2> ... > type;
  };
};
typedef zip<short, int>::with<unsigned short, unsigned>::type T1;
    // T1 is Tuple < Pair < short, unsigned short >, Pair < int, unsigned >>
typedef zip<short>::with<unsigned short, unsigned>::type T2;
    // error: different number of arguments specified for Args1 and Args2
template < class ... Args > void g(Args ... args) {
  f(const_cast<const Args*>(&args)...); // OK: "Args" and "args" are expanded
 f(5 ...);
                                           // error: pattern does not contain any parameter packs
                                           // error: parameter pack "args" is not expanded
  f(args);
                                          // OK: first "args" expanded within h, second "args" expanded within f
  f(h(args ...) + args ...);
  }
```

— end example]

The instantiation of an expansion produces a comma-separated list E_1 , E_2 , ..., E_N , where N is the number of elements in the pack expansion parameters. Each E_i is generated by instantiating the pattern and replacing each pack expansion parameter with its *i*th element. All of the E_i become elements in the enclosing list. [*Note:* The variety of list varies with the context: *expression-list*, *base-specifier-list*, *template-argument-list*, etc. — *end note*]

14.5.4 Friends [temp.friend]

A friend of a class or class template can be a function template or class template, a specialization of a function template or class template, or an ordinary (non-template) function or class. For a friend function declaration that is not a template declaration:

- if the name of the friend is a qualified or unqualified *template-id*, the friend declaration refers to a specialization of a function template, otherwise
- if the name of the friend is a *qualified-id* and a matching non-template function is found in the specified class or namespace, the friend declaration refers to that function, otherwise,
- if the name of the friend is a *qualified-id* and a matching specialization of a function template is found in the specified class or namespace, the friend declaration refers to that function template specialization, otherwise,
- the name shall be an *unqualified-id* that declares (or redeclares) an ordinary (non-template) function.

[Example:

```
template<class T> class task;
template<class T> task<T>* preempt(task<T>*);

template<class T> class task {
   friend void next_time();
   friend void process(task<T>*);
   friend task<T>* preempt<T>(task<T>*);
   template<class C> friend int func(C);

   friend class task<int>;
   template<class P> friend class frd;
};
```

Here, each specialization of the task class template has the function next_time as a friend; because process does not have explicit template-arguments, each specialization of the task class template has an appropriately typed function process as a friend, and this friend is not a function template specialization; because the friend preempt has an explicit template-argument <T>, each specialization of the task class template has the appropriate specialization of the function template preempt as a friend; and each specialization of the task class template has all specializations of the function template func as friends. Similarly, each specialization of the task class template has the class template specialization task<int> as a friend, and has all specializations of the class template frd as friends. — end example]

A friend template may be declared within a class or class template. A friend function template may be defined within a class or class template, but a friend class template may not be defined in a class or class template. In these cases, all specializations of the friend class or friend function template are friends of the class or class template granting friendship. [Example:

A template friend declaration specifies that all specializations of that template, whether they are implicitly instantiated (14.7.1), partially specialized (14.5.5) or explicitly specialized (14.7.3), are friends of the class containing the template friend declaration. [*Example:*

```
class X {
  template<class T> friend struct A;
  class Y { };
};

template<class T> struct A { X::Y ab; };  // OK
template<class T> struct A<T*> { X::Y ab; };  // OK

--end example ]
```

- When a function is defined in a friend function declaration in a class template, the function is instantiated when the function is used. The same restrictions on multiple declarations and definitions that apply to non-template function declarations and definitions also apply to these implicit definitions.
- 5 A member of a class template may be declared to be a friend of a non-template class. In this case, the corresponding member of every specialization of the class template is a friend of the class granting friendship. [Example:

```
template<class T> struct A {
   struct B { };
   void f();
};

class C {
   template<class T> friend struct A<T>::B;
   template<class T> friend void A<T>::f();
};
```

- end example]
- 6 [Note: a friend declaration may first declare a member of an enclosing namespace scope (14.6.5). —end note]
- A friend template shall not be declared in a local class.
- 8 Friend declarations shall not declare partial specializations. [Example:

```
template<class T> class A { };
class X {
  template<class T> friend class A<T*>; // error
};

—end example]
```

When a friend declaration refers to a specialization of a function template, the function parameter declarations shall not include default arguments, nor shall the inline specifier be used in such a declaration.

14.5.5 Class template partial specializations

[temp.class.spec]

1 A primary class template declaration is one in which the class template name is an identifier. A template declaration

in which the class template name is a *simple-template-id* is a *partial specialization* of the class template named in the *simple-template-id*. A partial specialization of a class template provides an alternative definition of the template that is used instead of the primary definition when the arguments in a specialization match those given in the partial specialization (14.5.5.1). The primary template shall be declared before any specializations of that template. A partial specialization shall be declared before the first use of a class template specialization that would make use of the partial specialization as the result of an implicit or explicit instantiation in every translation unit in which such a use occurs; no diagnostic is required.

- 2 When a partial specialization is used within the instantiation of an exported template, and the unspecialized template name is non-dependent in the exported template, a declaration of the partial specialization shall be declared before the definition of the exported template, in the translation unit containing that definition. A similar restriction applies to explicit specialization; see 14.7.
- Each class template partial specialization is a distinct template and definitions shall be provided for the members of a template partial specialization (14.5.5.3).
- 4 [Example:

The first declaration declares the primary (unspecialized) class template. The second and subsequent declarations declare partial specializations of the primary template. — *end example*]

The template parameters are specified in the angle bracket enclosed list that immediately follows the keyword template. For partial specializations, the template argument list is explicitly written immediately following the class template name. For primary templates, this list is implicitly described by the template parameter list. Specifically, the order of the template arguments is the sequence in which they appear in the template parameter list. [Example: the template argument list for the primary template in the example above is <T1, T2, T>. —end example] [Note: the template argument list shall not be specified in the primary template declaration. For example,

```
template<class T1, class T2, int I> class A<T1, T2, I> { };  // error

—end note]
```

6 A class template partial specialization may be declared or redeclared in any namespace scope in which its definition may be defined (14.5.1 and 14.5.2). [Example:

```
template<class T> struct A {
   struct C {
     template<class T2> struct B { };
   };
};

// partial specialization of A<T>::C::B<T2>
template<class T> template<class T2>
   struct A<T>::C::B<T2*> { };

A<short>::C::B<int*> absip;  // uses partial specialization
```

```
— end example]
```

Partial specialization declarations themselves are not found by name lookup. Rather, when the primary template name is used, any previously declared partial specializations of the primary template are also considered. One consequence is that a *using-declaration* which refers to a class template does not restrict the set of partial specializations which may be found through the *using-declaration*. [*Example:*

- 8 A non-type argument is non-specialized if it is the name of a non-type parameter. All other non-type arguments are specialized.
- 9 Within the argument list of a class template partial specialization, the following restrictions apply:
 - A partially specialized non-type argument expression shall not involve a template parameter of the partial specialization except when the argument expression is a simple *identifier*. [Example:

```
template <int I, int J> struct A {};
template <int I> struct A<I+5, I*2> {}; //error

template <int I, int J> struct B {};
template <int I> struct B<I, I> {}; //OK

--end example]
```

— The type of a template parameter corresponding to a specialized non-type argument shall not be dependent on a parameter of the specialization. [Example:

— end example]

— The argument list of the specialization shall not be identical to the implicit argument list of the primary template.

- The template parameter list of a specialization shall not contain default template argument values. ¹³²⁾
- An argument shall not contain an unexpanded parameter pack. If an argument is a pack expansion (14.5.3), it shall be the last argument in the template argument list.

14.5.5.1 Matching of class template partial specializations

[temp.class.spec.match]

- When a class template is used in a context that requires an instantiation of the class, it is necessary to determine whether the instantiation is to be generated using the primary template or one of the partial specializations. This is done by matching the template arguments of the class template specialization with the template argument lists of the partial specializations.
 - If exactly one matching specialization is found, the instantiation is generated from that specialization.
 - If more than one matching specialization is found, the partial order rules (14.5.5.2) are used to determine whether one of the specializations is more specialized than the others. If none of the specializations is more specialized than all of the other matching specializations, then the use of the class template is ambiguous and the program is ill-formed.
 - If no matches are found, the instantiation is generated from the primary template.
- 2 A partial specialization matches a given actual template argument list if the template arguments of the partial specialization can be deduced from the actual template argument list (14.8.2). [Example:

- end example]
- A non-type template argument can also be deduced from the value of an actual template argument of a non-type parameter of the primary template. [*Example*: the declaration of a2 above. *end example*]
- 4 In a type name that refers to a class template specialization, (e.g., A<int, int, 1>) the argument list shall match the template parameter list of the primary template. The template arguments of a specialization are deduced from the arguments of the primary template.

14.5.5.2 Partial ordering of class template specializations

[temp.class.order]

- 1 For two class template partial specializations, the first is at least as specialized as the second if, given the following rewrite to two function templates, the first function template is at least as specialized as the second according to the ordering rules for function templates (14.5.6.2):
 - the first function template has the same template parameters as the first partial specialization and has a single function parameter whose type is a class template specialization with the template arguments of the first partial specialization, and

¹³²⁾ There is no way in which they could be used.

- the second function template has the same template parameters as the second partial specialization and has a single function parameter whose type is a class template specialization with the template arguments of the second partial specialization.
- 2 [Example:

The partial specialization #2 is more specialized than the partial specialization #1 because the function template #B is more specialized than the function template #A according to the ordering rules for function templates. — end example]

14.5.5.3 Members of class template specializations

[temp.class.spec.mfunc]

The template parameter list of a member of a class template partial specialization shall match the template parameter list of the class template partial specialization. The template argument list of a member of a class template partial specialization shall match the template argument list of the class template partial specialization. A class template specialization is a distinct template. The members of the class template partial specialization are unrelated to the members of the primary template. Class template partial specialization members that are used in a way that requires a definition shall be defined; the definitions of members of the primary template are never used as definitions for members of a class template partial specialization. An explicit specialization of a member of a class template partial specialization is declared in the same way as an explicit specialization of the primary template. [Example:

```
// primary template
template < class T, int I > struct A {
  void f();
};
template<class T, int I> void A<T,I>::f() { }
// class template partial specialization
template<class T> struct A<T,2> {
  void f();
  void g();
  void h();
};
// member of class template partial specialization
template<class T> void A<T,2>::g() { }
// explicit specialization
template<> void A<char,2>::h() { }
int main() {
  A<char, 0> a0;
```

If a member template of a class template is partially specialized, the member template partial specializations are member templates of the enclosing class template; if the enclosing class template is instantiated (14.7.1, 14.7.2), a declaration for every member template partial specialization is also instantiated as part of creating the members of the class template specialization. If the primary member template is explicitly specialized for a given (implicit) specialization of the enclosing class template, the partial specialization of the member template are ignored for this specialization of the enclosing class template. If a partial specialization of the member template is explicitly specialized for a given (implicit) specialization of the enclosing class template, the primary member template and its other partial specializations are still considered for this specialization of the enclosing class template. [Example:

14.5.6 Function templates

[temp.fct]

A function template defines an unbounded set of related functions. [Example: a family of sort functions might be declared like this:

```
template<class T> class Array { };
template<class T> void sort(Array<T>&);

—end example ]
```

2 A function template can be overloaded with other function templates and with normal (non-template) functions. A normal function is not related to a function template (i.e., it is never considered to be a specialization), even if it has the

same name and type as a potentially generated function template specialization. [133]

14.5.6.1 Function template overloading

[temp.over.link]

1 It is possible to overload function templates so that two different function template specializations have the same type. [Example:

```
// file1.c
                                                    // file2.c
template<class T>
                                                   template<class T>
  void f(T*);
                                                     void f(T);
void g(int* p) {
                                                   void h(int* p) {
  f(p); // calls f<int>(int*)
                                                     f(p); // calls f<int*>(int*)
```

- end example]
- Such specializations are distinct functions and do not violate the one definition rule (3.2).
- The signature of a function template is defined in 1.3. The names of the template parameters are significant only for establishing the relationship between the template parameters and the rest of the signature. [Note: two distinct function templates may have identical function return types and function parameter lists, even if overload resolution alone cannot distinguish them.

```
template<class T> void f();
                                      // OK: overloads the first template
template<int I> void f();
                                      // distinguishable with an explicit template argument list
```

— end note]

When an expression that references a template parameter is used in the function parameter list or the return type in the declaration of a function template, the expression that references the template parameter is part of the signature of the function template. This is necessary to permit a declaration of a function template in one translation unit to be linked with another declaration of the function template in another translation unit and, conversely, to ensure that function templates that are intended to be distinct are not linked with one another. [Example:

```
template <int I, int J> A<I+J> f(A<I>, A<J>);
                                                // same as #1
template <int K, int L> A<K+L> f(A<K>, A<L>);
template <int I, int J> A<I-J> f(A<I>, A<J>); // different from #1
```

—end example] [Note: Most expressions that use template parameters use non-type template parameters, but it is possible for an expression to reference a type parameter. For example, a template type parameter can be used in the size of operator. — end note]

Two expressions involving template parameters are considered equivalent if two function definitions containing the expressions would satisfy the one definition rule (3.2), except that the tokens used to name the template parameters may differ as long as a token used to name a template parameter in one expression is replaced by another token that names the same template parameter in the other expression. [Example:

¹³³⁾ That is, declarations of non-template functions do not merely guide overload resolution of function template specializations with the same name. If such a non-template function is used in a program, it must be defined; it will not be implicitly instantiated using the function template definition.

— end example] Two expressions involving template parameters that are not equivalent are functionally equivalent if, for any given set of template arguments, the evaluation of the expression results in the same value.

- Two function templates are *equivalent* if they are declared in the same scope, have the same name, have identical template parameter lists, and have return types and parameter lists that are equivalent using the rules described above to compare expressions involving template parameters. Two function templates are *functionally equivalent* if they are equivalent except that one or more expressions that involve template parameters in the return types and parameter lists are functionally equivalent using the rules described above to compare expressions involving template parameters. If a program contains declarations of function templates that are functionally equivalent but not equivalent, the program is ill-formed; no diagnostic is required.
- 7 [*Note:* This rule guarantees that equivalent declarations will be linked with one another, while not requiring implementations to use heroic efforts to guarantee that functionally equivalent declarations will be treated as distinct. For example, the last two declarations are functionally equivalent and would cause a program to be ill-formed:

```
// Guaranteed to be the same
template <int I> void f(A<I>, A<I+10>);
template <int I> void f(A<I>, A<I+10>);

// Guaranteed to be different
template <int I> void f(A<I>, A<I+10>);
template <int I> void f(A<I>, A<I+11>);

// Ill-formed, no diagnostic required
template <int I> void f(A<I>, A<I+10>);
template <int I> void f(A<I>, A<I+10>);

// emplate <int I> void f(A<I>, A<I+10>);
// emplate <int I> void f(A<I>, A<I+10>);
```

14.5.6.2 Partial ordering of function templates

[temp.func.order]

- If a function template is overloaded, the use of a function template specialization might be ambiguous because template argument deduction (14.8.2) may associate the function template specialization with more than one function template declaration. *Partial ordering* of overloaded function template declarations is used in the following contexts to select the function template to which a function template specialization refers:
 - during overload resolution for a call to a function template specialization (13.3.3);
 - when the address of a function template specialization is taken;
 - when a placement operator delete that is a function template specialization is selected to match a placement operator new (3.7.3.2, 5.3.4);
 - when a friend function declaration (14.5.4), an explicit instantiation (14.7.2) or an explicit specialization (14.7.3) refers to a function template specialization.
- 2 Partial ordering selects which of two function templates is more specialized than the other by transforming each template in turn (see next paragraph) and performing template argument deduction using the function parameter types, or in the

- To produce the transformed template, for each type, non-type, or template template parameter (including template parameter packs thereof) synthesize a unique type, value, or class template respectively and substitute it for each occurrence of that parameter in the function type of the template.
- 4 Using the transformed function template's function parameter list, or in the case of a conversion function its transformed return type, perform type deduction against the function parameter list (or return type) of the other function. The mechanism for performing these deductions is given in 14.8.2.4.

[Example:

— end example]

```
template<class T> struct A { A(); };
template<class T> void f(T);
template<class T> void f(T*);
template<class T> void f(const T*);
template<class T> void g(T);
template<class T> void g(T&);
template<class T> void h(const T&);
template<class T> void h(A<T>&);
void m() {
  const int *p;
                     //f(const T*) is more specialized than f(T) or f(T*)
  f(p);
  float x;
  g(x);
                     // Ambiguous: g(T) or g(T&)
  A < int > z;
  h(z);
                     // overload resolution selects h(A<T>&)
  const A<int> z2;
                     // h(const T&) is called because h(A<T>&) is not callable
  h(z2);
}
```

5 The presence of unused ellipsis and default arguments has no effect on the partial ordering of function templates. [Example:

333 Templates 14.6 Name resolution

— end example]

14.5.7 Template aliases

[temp.alias]

- 1 A template alias declares a name for a family of types. The name of the template alias is a template-name.
- When a *template-id* refers to the specialization of a template alias, it is equivalent to the associated type obtained by substitution of its *template-arguments* for the *template-parameters* in the *type-id* of the template alias. [*Note:* A template alias name is never deduced. *end note*] [*Example:*

```
template<classT> struct Alloc { /* ... */ };
 template<classT> using Vec = vector<T, Alloc<T>>;
 Vec<int> v;
                      // same as vector<int, Alloc<int>> v;
 template<class T>
   void process(Vec<T>& v)
   { /* ... */ }
 template<class T>
   void process(vector<T, Alloc<T>>& w)
   { /* ... */ }
                     // error: redefinition
 template<template<class> class TT>
   void f(TT<int>);
 f(v);
                       // error: Vec not deduced
 template<template<class,class> class TT>
   void g(TT<int, allocator<int>>);
 g(v);
                      /\!/OK: TT = vector
— end example]
```

14.6 Name resolution [temp.res]

- Three kinds of names can be used within a template definition:
 - The name of the template itself, and names declared within the template itself.
 - Names dependent on a *template-parameter* (14.6.2).
 - Names from scopes which are visible within the template definition.
- A name used in a template declaration or definition and that is dependent on a *template-parameter* is assumed not to name a type unless the applicable name lookup finds a type name or the name is qualified by the keyword typename. [Example:

```
// no B declared here
class X;
template<class T> class Y {
```

14.6 Name resolution Templates 334

```
class Z;
                                        // forward declaration of member class
  void f() {
                                        // declare pointer to X
     X* a1;
     T* a2;
                                        // declare pointer to T
     Y* a3;
                                        // declare pointer to Y<T>
                                        // declare pointer to Z
     Z* a4;
     typedef typename T::A TA;
     TA* a5;
                                        // declare pointer to T's A
     typename T::A* a6;
                                        // declare pointer to T's A
     T::A* a7;
                                        // T:: A is not a type name:
                                        // multiply T:: A by a7; ill-formed,
                                        // no visible declaration of a7
     B* a8;
                                        // B is not a type name:
                                        // multiply B by a8; ill-formed,
                                        // no visible declarations of B and a8
  }
};
```

— end example]

When a *qualified-id* is intended to refer to a type that is not a member of the current instantiation (14.6.2.1) and its *nested-name-specifier* depends on a *template-parameter* (14.6.2), it shall be prefixed by the keyword typename, forming a *typename-specifier*. If the *qualified-id* in a *typename-specifier* does not denote a type, the program is ill-formed.

```
\label{typename-specifier:typename:opt} \begin{array}{ll} \text{typename} ::_{opt} & nested-name\text{-specifier identifier} \\ \text{typename} & ::_{opt} & nested-name\text{-specifier template}_{opt} & simple\text{-template-identifier} \\ \end{array}
```

4 If a specialization of a template is instantiated for a set of *template-arguments* such that the *qualified-id* prefixed by typename does not denote a type, the specialization is ill-formed. The usual qualified name lookup (3.4.3) is used to find the *qualified-id* even in the presence of typename. [Example:

- end example]

335 Templates 14.6 Name resolution

5 A qualified name used as the name in a *mem-initializer-id*, a *base-specifier*, or an *elaborated-type-specifier* is implicitly assumed to name a type, without the use of the typename keyword. [*Note:* the typename keyword is not permitted by the syntax of these constructs. — *end note*]

6 Within the definition of a class template or within the definition of a member of a class template, the keyword typename is not required when referring to the unqualified name of a previously declared member of the class template that declares a type. [Example:

— end example]

Knowing which names are type names allows the syntax of every template definition to be checked. No diagnostic shall be issued for a template definition for which a valid specialization can be generated. If no valid specialization can be generated for a template definition, and that template is not instantiated, the template definition is ill-formed, no diagnostic required. If a type used in a non-dependent name is incomplete at the point at which a template is defined but is complete at the point at which an instantiation is done, and if the completeness of that type affects whether or not the program is well-formed or affects the semantics of the program, the program is ill-formed; no diagnostic is required. [*Note:* if a template is instantiated, errors will be diagnosed according to the other rules in this Standard. Exactly when these errors are diagnosed is a quality of implementation issue. — end note] [Example:

```
int j;
template<class T> class X {
  void f(T t, int i, char* p) {
    t = i;
                        // diagnosed if X::f is instantiated
                        // and the assignment to t is an error
    p = i;
                        // may be diagnosed even if X::f is
                        // not instantiated
                        // may be diagnosed even if X::f is
    p = j;
                        // not instantiated
  }
  void g(T t) {
    +;
                        // may be diagnosed even if X::g is
                        // not instantiated
  }
};
```

— end example]

When looking for the declaration of a name used in a template definition, the usual lookup rules (3.4.1, 3.4.2) are used for non-dependent names. The lookup of names dependent on the template parameters is postponed until the actual template argument is known (14.6.2). [Example:

```
#include <iostream>
using namespace std;

template<class T> class Set {
   T* p;
```

14.6 Name resolution Templates 336

```
int cnt;
public:
    Set();
    Set<T>(const Set<T>&);
    void printall() {
        for (int i = 0; i < cnt; i++)
            cout << p[i] << '\n';
    }
};</pre>
```

in the example, i is the local variable i declared in printall, cnt is the member cnt declared in Set, and cout is the standard output stream declared in iostream. However, not every declaration can be found this way; the resolution of some names must be postponed until the actual *template-arguments* are known. For example, even though the name operator<< is known within the definition of printall() and a declaration of it can be found in <iostream>, the actual declaration of operator<< needed to print p[i] cannot be known until it is known what type T is (14.6.2). — *end example*]

If a name does not depend on a *template-parameter* (as defined in 14.6.2), a declaration (or set of declarations) for that name shall be in scope at the point where the name appears in the template definition; the name is bound to the declaration (or declarations) found at that point and this binding is not affected by declarations that are visible at the point of instantiation. [*Example:*

```
void f(char);
 template<class T> void g(T t) {
    f(1);
                         //f(char)
    f(T(1));
                         // dependent
                         // dependent
    f(t);
   dd++;
                         // not dependent
                         // error: declaration for dd not found
 }
 enum E { e };
 void f(E);
 double dd;
 void h() {
                         // will cause one call of f (char) followed
    g(e);
                         // by two calls of f(E)
   g('a');
                         // will cause three calls of f(char)
— end example]
```

10 [*Note:* for purposes of name lookup, default arguments of function templates and default arguments of member functions of class templates are considered definitions (14.5). — *end note*]

337 Templates 14.6 Name resolution

14.6.1 Locally declared names

[temp.local]

Like normal (non-template) classes, class templates have an injected-class-name (clause 9). The injected-class-name can be used with or without a *template-argument-list*. When it is used without a *template-argument-list*, it is equivalent to the injected-class-name followed by the *template-parameters* of the class template enclosed in <>. When it is used with a *template-argument-list*, it refers to the specified class template specialization, which could be the current specialization or another specialization.

2 Within the scope of a class template specialization or partial specialization, when the injected-class-name is not followed by a <, it is equivalent to the injected-class-name followed by the *template-arguments* of the class template specialization or partial specialization enclosed in <>. [Example:

3 The injected-class-name of a class template or class template specialization can be used either with or without a *template-argument-list* wherever it is in scope. [*Example:*

.

4 A lookup that finds an injected-class-name (10.2) can result in an ambiguity in certain cases (for example, if it is found in more than one base class). If all of the injected-class-names that are found refer to specializations of the same class template, and if the name is followed by a *template-argument-list*, the reference refers to the class template itself and not a specialization thereof, and is not ambiguous. [*Example:*

5 When the normal name of the template (i.e., the name from the enclosing scope, not the injected-class-name) is used without a *template-argument-list*, it refers to the class template itself and not a specialization of the template. [*Example:*

14.6 Name resolution Templates 338

```
X<int>* p3;
::X* p4;  // error: missing template argument list
// ::X does not refer to the injected-class-name
};

— end example]
```

The scope of a *template-parameter* extends from its point of declaration until the end of its template. A *template-parameter* hides any entity with the same name in the enclosing scope. [*Note:* this implies that a *template-parameter* can be used in the declaration of subsequent *template-parameters* and their default arguments but cannot be used in preceding *template-parameters* or their default arguments. For example,

```
template<class T, T* p, class U = T> class X { /* ... */ };
template<class T> void f(T* p = new T);
```

This also implies that a template-parameter can be used in the specification of base classes. For example,

```
template<class T> class X : public Array<T> { /* ... */ };
template<class T> class Y : public T { /* ... */ };
```

The use of a *template-parameter* as a base class implies that a class used as a *template-argument* must be defined and not just declared when the class template is instantiated. — *end note*]

7 A *template-parameter* shall not be redeclared within its scope (including nested scopes). A *template-parameter* shall not have the same name as the template name. [*Example*:

8 In the definition of a member of a class template that appears outside of the class template definition, the name of a member of this template hides the name of a *template-parameter*. [Example:

9 In the definition of a member of a class template that appears outside of the namespace containing the class template definition, the name of a *template-parameter* hides the name of a member of this namespace. [*Example*:

339 Templates 14.6 Name resolution

In the definition of a class template or in the definition of a member of such a template that appears outside of the template definition, for each base class which does not depend on a *template-parameter* (14.6.2), if the name of the base class or the name of a member of the base class is the same as the name of a *template-parameter*, the base class name or member name hides the *template-parameter* name (3.3.8). [*Example:*

— end example]

14.6.2 Dependent names

[temp.dep]

Inside a template, some constructs have semantics which may differ from one instantiation to another. Such a construct *depends* on the template parameters. In particular, types and expressions may depend on the type and/or value of template parameters (as determined by the template arguments) and this determines the context for name lookup for certain names. Expressions may be *type-dependent* (on the type of a template parameter) or *value-dependent* (on the value of a non-type template parameter). In an expression of the form:

```
postfix-expression (expression-listopt)
```

where the *postfix-expression* is an *unqualified-id* but not a *template-id*, the *unqualified-id* denotes a *dependent name* if and only if any of the expressions in the *expression-list* is a type-dependent expression (14.6.2.2). If an operand of an operator is a type-dependent expression, the operator also denotes a dependent name. Such names are unbound and are looked up at the point of the template instantiation (14.6.4.1) in both the context of the template definition and the context of the point of instantiation.

2 [Example:

```
template<class T> struct X : B<T> {
  typename T::A* pa;
  void f(B<T>* pb) {
```

14.6 Name resolution Templates 340

```
static int i = B<T>::i;
    pb->j++;
}
```

the base class name B<T>, the type name T::A, the names B<T>::i and pb->j explicitly depend on the *template-parameter*. — end example]

In the definition of a class template or a member of a class template, if a base class of the class template depends on a *template-parameter*, the base class scope is not examined during unqualified name lookup either at the point of definition of the class template or member or during an instantiation of the class template or member. [*Example:*

The type name A in the definition of X<T> binds to the typedef name defined in the global namespace scope, not to the typedef name defined in the base class B<T>. — end example] [Example:

The members A::B, A::a, and A::Y of the template argument A do not affect the binding of names in Y<A>. — end example]

14.6.2.1 Dependent types

[temp.dep.type]

- In the definition of a class template, a nested class of a class template, a member of a class template, or a member of a nested class of a class template, a name refers to the *current instantiation* if it is
 - the injected-class-name (9) of the class template or nested class,
 - in the definition of a primary class template, the name of the class template followed by the template argument list of the primary template (as described below) enclosed in <>,

341 Templates 14.6 Name resolution

— in the definition of a nested class of a class template, the name of the nested class referenced as a member of the current instantiation, or

- in the definition of a partial specialization, the name of the class template followed by the template argument list of the partial specialization enclosed in <>. If the *n*th template parameter is a parameter pack, the *n*th template argument is a pack expansion (14.5.3) whose pattern is the name of the parameter pack.
- 2 The template argument list of a primary template is a template argument list in which the *n*th template argument has the value of the *n*th template parameter of the class template. If the *n*th template parameter is a template parameter pack, the *n*th template argument is a pack expansion (14.5.3) whose pattern is the name of the template parameter pack.
- A template argument that is equivalent to a template parameter (i.e., has the same constant value or the same type as the template parameter) can be used in place of that template parameter in a reference to the current instantiation. In the case of a non-type template argument, the argument must have been given the value of the template parameter and not an expression in which the template parameter appears as a subexpression. [Example:

```
template <class T> class A {
    A* p1;
                                        // A is the current instantiation
    A<T>* p2;
                                        // A<T> is the current instantiation
    A<T*> p3;
                                        // A<T*> is not the current instantiation
    ::A<T>* p4;
                                        // :: A<T> is the current instantiation
    class B {
      B* p1;
                                        // B is the current instantiation
      A < T > :: B * p2;
                                        // A<T>::B is the current instantiation
                                        // A<T*>::B is not the
      typename A<T*>::B* p3;
                                        // current instantiation
    };
 };
 template <class T> class A<T*> {
    A<T*>* p1;
                                        // A<T*> is the current instantiation
    A<T>* p2;
                                        // A<T> is not the current instantiation
 template <class T1, class T2, int I> struct B {
    B<T1, T2, I>* b1;
                                       // refers to the current instantiation
    B<T2, T1, I>* b2;
                                        // not the current instantiation
    typedef T1 my_T1;
    static const int my_I = I;
    static const int my_I2 = I+0;
    static const int my_I3 = my_I;
                                       // refers to the current instantiation
    B<my_T1, T2, my_I>* b3;
    B<my_T1, T2, my_I2>* b4;
                                        // not the current instantiation
    B<my_T1, T2, my_I3>* b5;
                                        // refers to the current instantiation
 };
— end example ]
```

- 4 A name is a member of the current instantiation if it is
 - An unqualified name that, when looked up, refers to a member of a class template. [Note: this can only occur

14.6 Name resolution Templates 342

when looking up a name in a scope enclosed by the definition of a class template. — end note]

- A qualified-id in which the nested-name-specifier refers to the current instantiation.
- [Example:

- end example]
- A name is a *member of an unknown specialization* if the name is a *qualified-id* in which the *nested-name-specifier* names a dependent type that is not the current instantiation.
- 6 A type is dependent if it is
 - a template parameter,
 - a member of an unknown specialization,
 - a nested class that is a member of the current instantiation,
 - a cv-qualified type where the cv-unqualified type is dependent,
 - a compound type constructed from any dependent type,
 - an array type constructed from any dependent type or whose size is specified by a constant expression that is value-dependent, or
 - a *simple-template-id* in which either the template name is a template parameter or any of the template arguments is a dependent type or an expression that is type-dependent or value-dependent.
 - denoted by decltype (expression), where expression is type-dependent (14.6.2.2).
- 7 [*Note:* because typedefs do not introduce new types, but instead simply refer to other types, a name that refers to a typedef that is a member of the current instantiation is dependent only if the type referred to is dependent. *end note*]

14.6.2.2 Type-dependent expressions

[temp.dep.expr]

- Except as described below, an expression is type-dependent if any subexpression is type-dependent.
- 2 this is type-dependent if the class type of the enclosing member function is dependent (14.6.2.1).
- 3 An *id-expression* is type-dependent if it contains:
 - an *identifier* that was declared with a dependent type,

343 Templates 14.6 Name resolution

- a template-id that is dependent,
- a conversion-function-id that specifies a dependent type,
- a nested-name-specifier or a qualified-id that names a member of an unknown specialization.

Expressions of the following forms are type-dependent only if the type specified by the *type-id*, *simple-type-specifier* or *new-type-id* is dependent, even if any subexpression is type-dependent:

```
simple-type-specifier ( expression-list<sub>opt</sub> )
::opt   new new-placement<sub>opt</sub>  new-type-id new-initializer<sub>opt</sub>
::opt   new new-placement<sub>opt</sub> ( type-id ) new-initializer<sub>opt</sub>
dynamic_cast < type-id > ( expression )
static_cast < type-id > ( expression )
const_cast < type-id > ( expression )
reinterpret_cast < type-id > ( expression )
( type-id ) cast-expression
```

4 Expressions of the following forms are never type-dependent (because the type of the expression cannot be dependent):

```
literal

postfix-expression . pseudo-destructor-name

postfix-expression -> pseudo-destructor-name

sizeof unary-expression

sizeof (type-id)

sizeof ... (identifier)

alignof (type-id)

typeid (expression)

typeid (type-id)

::opt delete cast-expression

throw assignment-expressionopt
```

[*Note:* For the standard library macro offsetof, see 18.1.—end note]

A class member access expression (5.2.5) is type-dependent if the type of the referenced member is dependent. [Note: in an expression of the form x.y or xp->y the type of the expression is usually the type of the member y of the class of x (or the class pointed to by xp). However, if x or xp refers to a dependent type that is not the current instantiation, the type of y is always dependent. If x or xp refers to a non-dependent type or refers to the current instantiation, the type of y is the type of the class member access expression. —end note]

14.6.2.3 Value-dependent expressions

[temp.dep.constexpr]

- 1 Except as described below, a constant expression is value-dependent if any subexpression is value-dependent.
- 2 An *identifier* is value-dependent if it is:
 - a name declared with a dependent type,
 - the name of a non-type template parameter,
 - a constant with literal type and is initialized with an expression that is value-dependent.

14.6 Name resolution Templates 344

Expressions of the following form are value-dependent if the *unary-expression* is type-dependent or the *type-id* is dependent:

```
sizeof unary-expression
sizeof (type-id)
alignof (type-id)
```

[*Note:* For the standard library macro offsetof, see 18.1.—end note]

3 Expressions of the following form are value-dependent if either the *type-id* or *simple-type-specifier* is dependent or the *expression* or *cast-expression* is value-dependent:

```
simple-type-specifier ( expression-list<sub>opt</sub> )
static_cast < type-id > ( expression )
const_cast < type-id > ( expression )
reinterpret_cast < type-id > ( expression )
( type-id ) cast-expression
```

4 Expressions of the following form are value-dependent:

```
sizeof ... ( identifier )
```

14.6.2.4 Dependent template arguments

[temp.dep.temp]

- 1 A type template-argument is dependent if the type it specifies is dependent.
- 2 An integral non-type *template-argument* is dependent if the constant expression it specifies is value-dependent.
- 3 A non-integral non-type template-argument is dependent if its type is dependent or it has either of the following forms

```
qualified-id
& qualified-id
```

and contains a nested-name-specifier which specifies a class-name that names a dependent type.

4 A template *template-argument* is dependent if it names a *template-parameter* or is a *qualified-id* with a *nested-name-specifier* which contains a *class-name* that names a dependent type.

14.6.3 Non-dependent names

[temp.nondep]

Non-dependent names used in a template definition are found using the usual name lookup and bound at the point they are used. [*Example*:

345 Templates 14.6 Name resolution

14.6.4 Dependent name resolution

[temp.dep.res]

- In resolving dependent names, names from the following sources are considered:
 - Declarations that are visible at the point of definition of the template.
 - Declarations from namespaces associated with the types of the function arguments both from the instantiation context (14.6.4.1) and from the definition context.

14.6.4.1 Point of instantiation

[temp.point]

- For a function template specialization, a member function template specialization, or a specialization for a member function or static data member of a class template, if the specialization is implicitly instantiated because it is referenced from within another template specialization and the context from which it is referenced depends on a template parameter, the point of instantiation of the specialization is the point of instantiation of the enclosing specialization. Otherwise, the point of instantiation for such a specialization immediately follows the namespace scope declaration or definition that refers to the specialization.
- 2 If a function template or member function of a class template is called in a way which uses the definition of a default argument of that function template or member function, the point of instantiation of the default argument is the point of instantiation of the function template or member function specialization.
- For a class template specialization, a class member template specialization, or a specialization for a class member of a class template, if the specialization is implicitly instantiated because it is referenced from within another template specialization, if the context from which the specialization is referenced depends on a template parameter, and if the specialization is not instantiated previous to the instantiation of the enclosing template, the point of instantiation is immediately before the point of instantiation of the enclosing template. Otherwise, the point of instantiation for such a specialization immediately precedes the namespace scope declaration or definition that refers to the specialization.
- 4 If a virtual function is implicitly instantiated, its point of instantiation is immediately following the point of instantiation of its enclosing class template specialization.
- 5 An explicit instantiation definition is an instantiation point for the specialization or specializations specified by the explicit instantiation.
- 6 The instantiation context of an expression that depends on the template arguments is the set of declarations with external linkage declared prior to the point of instantiation of the template specialization in the same translation unit.
- A specialization for a function template, a member function template, or of a member function or static data member of a class template may have multiple points of instantiations within a translation unit. A specialization for a class template has at most one point of instantiation within a translation unit. A specialization for any template may have points of

instantiation in multiple translation units. If two different points of instantiation give a template specialization different meanings according to the one definition rule (3.2), the program is ill-formed, no diagnostic required.

14.6.4.2 Candidate functions

[temp.dep.candidate]

- For a function call that depends on a template parameter, if the function name is an *unqualified-id* but not a *template-id*, or if the function is called using operator notation, the candidate functions are found using the usual lookup rules (3.4.1, 3.4.2) except that:
 - For the part of the lookup using unqualified name lookup (3.4.1), only function declarations with external linkage from the template definition context are found.
 - For the part of the lookup using associated namespaces (3.4.2), only function declarations with external linkage found in either the template definition context or the template instantiation context are found.

If the call would be ill-formed or would find a better match had the lookup within the associated namespaces considered all the function declarations with external linkage introduced in those namespaces in all translation units, not just considering those declarations found in the template definition and template instantiation contexts, then the program has undefined behavior.

14.6.5 Friend names declared within a class template

[temp.inject]

- Friend classes or functions can be declared within a class template. When a template is instantiated, the names of its friends are treated as if the specialization had been explicitly declared at its point of instantiation.
- As with non-template classes, the names of namespace-scope friend functions of a class template specialization are not visible during an ordinary lookup unless explicitly declared at namespace scope (11.4). Such names may be found under the rules for associated classes (3.4.2).¹³⁴⁾ [Example:

— end example]

14.7 Template instantiation and specialization

[temp.spec]

The act of instantiating a function, a class, a member of a class template or a member template is referred to as *template instantiation*.

¹³⁴⁾ Friend declarations do not introduce new names into any scope, either when the template is declared or when it is instantiated.

- A function instantiated from a function template is called an instantiated function. A class instantiated from a class template is called an instantiated class. A member function, a member class, or a static data member of a class template instantiated from the member definition of the class template is called, respectively, an instantiated member function, member class or static data member. A member function instantiated from a member function template is called an instantiated member function. A member class instantiated from a member class template is called an instantiated member class.
- An explicit specialization may be declared for a function template, a class template, a member of a class template or a member template. An explicit specialization declaration is introduced by template<>. In an explicit specialization declaration for a class template, a member of a class template or a class member template, the name of the class that is explicitly specialized shall be a *simple-template-id*. In the explicit specialization declaration for a function template or a member function template, the name of the function or member function explicitly specialized may be a *template-id*. [Example:

```
template<class T = int> struct A {
   static int x;
 template<class U> void g(U) { }
 template<> struct A<double> { };
                                             // specialize for T == double
 template<> struct A<> { };
                                             // specialize for T == int
 template<> void g(char) { }
                                             // specialize for U == char
                                             // U is deduced from the parameter type
 template<> void g<int>(int) { }
                                             // specialize for U == int
 template<> int A<char>::x = 0;
                                             // specialize for T == char
 template<class T = int> struct B {
   static int x;
 };
 template<> int B<>::x = 1;
                                             // specialize for T == int
— end example]
```

- 4 An instantiated template specialization can be either implicitly instantiated (14.7.1) for a given argument list or be explicitly instantiated (14.7.2). A specialization is a class, function, or class member that is either instantiated or explicitly specialized (14.7.3).
- 5 For a given template and a given set of template-arguments,
 - an explicit instantiation definition shall appear at most once in a program,
 - an explicit specialization shall be defined at most once in a program (according to 3.2), and
 - both an explicit instantiation and a declaration of an explicit specialization shall not appear in a program unless the explicit instantiation follows a declaration of the explicit specialization.

An implementation is not required to diagnose a violation of this rule.

6 Each class template specialization instantiated from a template has its own copy of any static members. [Example:

```
template<class T> class X {
  static T s;
```

```
};
template<class T> T X<T>::s = 0;
X<int> aa;
X<char*> bb;
```

X<int> has a static member s of type int and X<char*> has a static member s of type char*. — end example]

14.7.1 Implicit instantiation

[temp.inst]

- Unless a class template specialization has been explicitly instantiated (14.7.2) or explicitly specialized (14.7.3), the class template specialization is implicitly instantiated when the specialization is referenced in a context that requires a completely-defined object type or when the completeness of the class type affects the semantics of the program. The implicit instantiation of a class template specialization causes the implicit instantiation of the declarations, but not of the definitions or default arguments, of the class member functions, member classes, static data members and member templates; and it causes the implicit instantiation of the definitions of member anonymous unions. Unless a member of a class template or a member template has been explicitly instantiated or explicitly specialized, the specialization of the member is implicitly instantiated when the specialization is referenced in a context that requires the member definition to exist; in particular, the initialization (and any associated side-effects) of a static data member does not occur unless the static data member is itself used in a way that requires the definition of the static data member to exist.
- 2 Unless a function template specialization has been explicitly instantiated or explicitly specialized, the function template specialization is implicitly instantiated when the specialization is referenced in a context that requires a function definition to exist. Unless a call is to a function template explicit specialization or to a member function of an explicitly specialized class template, a default argument for a function template or a member function of a class template is implicitly instantiated when the function is called in a context that requires the value of the default argument.
- 3 [Example:

```
template<class T> struct Z {
  void f();
  void g();
};
void h() {
  Z<int> a;
                        // instantiation of class Z<int> required
  Z<char>* p;
                        // instantiation of class Z<char> not required
  Z<double>* q;
                        // instantiation of class Z<double> not required
  a.f();
                        // instantiation of Z<int>::f() required
                        // instantiation of class Z<char> required, and
  p->g();
                        // instantiation of Z<char>::g() required
}
```

Nothing in this example requires class Z<double>, Z<int>::g(), or Z<char>::f() to be implicitly instantiated.
—end example]

4 A class template specialization is implicitly instantiated if the class type is used in a context that requires a completelydefined object type or if the completeness of the class type might affect the semantics of the program. [*Note*: in particular, if the semantics of an expression depend on the member or base class lists of a class template specialization, the class template specialization is implicitly generated. For instance, deleting a pointer to class type depends on whether or not the class declares a destructor, and conversion between pointer to class types depends on the inheritance relationship between the two classes involved. — *end note*] [*Example*:

— end example]

If the overload resolution process can determine the correct function to call without instantiating a class template definition, it is unspecified whether that instantiation actually takes place. [Example:

— end example]

6 If an implicit instantiation of a class template specialization is required and the template is declared but not defined, the program is ill-formed. [*Example*:

```
template<class T> class X;

X<char> ch;  // error: definition of X required

— end example]
```

- 7 The implicit instantiation of a class template does not cause any static data members of that class to be implicitly instantiated.
- 8 If a function template or a member function template specialization is used in a way that involves overload resolution, a declaration of the specialization is implicitly instantiated (14.8.3).

- An implementation shall not implicitly instantiate a function template, a member template, a non-virtual member function, a member class or a static data member of a class template that does not require instantiation. It is unspecified whether or not an implementation implicitly instantiates a virtual member function of a class template if the virtual member function would not otherwise be instantiated. The use of a template specialization in a default argument shall not cause the template to be implicitly instantiated except that a class template may be instantiated where its complete type is needed to determine the correctness of the default argument. The use of a default argument in a function call causes specializations in the default argument to be implicitly instantiated.
- Implicitly instantiated class and function template specializations are placed in the namespace where the template is defined. Implicitly instantiated specializations for members of a class template are placed in the namespace where the enclosing class template is defined. Implicitly instantiated member templates are placed in the namespace where the enclosing class or class template is defined. [Example:

```
namespace N {
  template<class T> class List {
  public:
    T* get();
  };
}

template<class K, class V> class Map {
  N::List<V> lt;
    V get(K);
};

void g(Map<char*,int>& m) {
  int i = m.get("Nicholas");
}
```

a call of lt.get() from Map<char*,int>::get() would place List<int>::get() in the namespace N rather than in the global namespace. —end example]

- If a function template f is called in a way that requires a default argument expression to be used, the dependent names are looked up, the semantics constraints are checked, and the instantiation of any template used in the default argument expression is done as if the default argument expression had been an expression used in a function template specialization with the same scope, the same template parameters and the same access as that of the function template f used at that point. This analysis is called *default argument instantiation*. The instantiated default argument is then used as the argument of f.
- Each default argument is instantiated independently. [Example:

```
f(a);  // ill-formed; ydef is not declared
}
— end example]
```

- 13 [Note: 14.6.4.1 defines the point of instantiation of a template specialization. end note]
- 14 There is an implementation-defined quantity that specifies the limit on the total depth of recursive instantiations, which could involve more than one template. The result of an infinite recursion in instantiation is undefined. [*Example:*

14.7.2 Explicit instantiation

[temp.explicit]

- A class, a function or member template specialization can be explicitly instantiated from its template. A member function, member class or static data member of a class template can be explicitly instantiated from the member definition associated with its class template. An explicit instantiation of a function template shall not use the inline or constexpr specifiers.
- 2 The syntax for explicit instantiation is:

```
explicit-instantiation:
     extern<sub>opt</sub> template declaration
```

There are two forms of explicit instantiation: an explicit instantiation definition and an explicit instantiation declaration. An explicit instantiation declaration begins with the extern keyword.

If the explicit instantiation is for a class or member class, the *elaborated-type-specifier* in the *declaration* shall include a *simple-template-id*. If the explicit instantiation is for a function or member function, the *unqualified-id* in the *declaration* shall be either a *template-id* or, where all template arguments can be deduced, a *template-name* or *operator-function-id*. [*Note:* the declaration may declare a *qualified-id*, in which case the *unqualified-id* of the *qualified-id* must be a *template-id*. — *end note*] If the explicit instantiation is for a member function, a member class or a static data member of a class template specialization, the name of the class template specialization in the *qualified-id* for the member name shall be a *simple-template-id*. An explicit instantiation shall appear in an enclosing namespace of its template. If the name declared in the explicit instantiation is an unqualified name, the explicit instantiation shall appear in the namespace where its template is declared or, if that namespace is inline (7.3.1), any namespace from its enclosing namespace set. [*Note:* regarding qualified names in declarators, see 8.3. — *end note*] [*Example:*

```
template<class T> class Array { void mf(); };
template class Array<char>;
template void Array<int>::mf();

template<class T> void sort(Array<T>& v) { /* ... */ }
template void sort(Array<char>&);  // argument is deduced here
```

```
namespace N {
   template<class T> void f(T&) { }
}
template void N::f<int>(int&);

— end example ]
```

- A declaration of a function template shall be in scope at the point of the explicit instantiation of the function template. A definition of the class or class template containing a member function template shall be in scope at the point of the explicit instantiation of the member function template. A definition of a class template or class member template shall be in scope at the point of the explicit instantiation of the class template or class member template. A definition of a class template shall be in scope at the point of an explicit instantiation of a member function or a static data member of the class template. A definition of a member class of a class template shall be in scope at the point of an explicit instantiation of the member class. If the *declaration* of the explicit instantiation names an implicitly-declared special member function (clause 12), the program is ill-formed.
- 4 For a given set of template parameters, if an explicit instantiation of a template appears after a declaration of an explicit specialization for that template, the explicit instantiation has no effect. Otherwise, for an explicit instantiation definition the definition of a non-exported function template, a non-exported member function template, or a non-exported member function or static data member of a class template shall be present in every translation unit in which it is explicitly instantiated.
- 5 An explicit instantiation of a class or function template specialization is placed in the namespace in which the template is defined. An explicit instantiation for a member of a class template is placed in the namespace where the enclosing class template is defined. An explicit instantiation for a member template is placed in the namespace where the enclosing class or class template is defined. [Example:

6 A trailing *template-argument* can be left unspecified in an explicit instantiation of a function template specialization or of a member function template specialization provided it can be deduced from the type of a function parameter (14.8.2). [*Example:*

```
template<class T> class Array { /* ... */ };
template<class T> void sort(Array<T>& v);
```

```
// instantiate sort(Array<int>&) - template-argument deduced
template void sort<>(Array<int>&);

— end example ]
```

- 7 An explicit instantiation that names a class template specialization is an explicit instantion of the same kind (declaration or definition) of each of its members (not including members inherited from base classes) that has not been previously explicitly specialized in the translation unit containing the explicit instantiation, except as described below.
- 8 An explicit instantiation definition that names a class template specialization explicitly instantiates the class template specialization and is only an explicit instantiation definition of members whose definition is visible at the point of instantiation.
- An explicit instantiation declaration that names a class template specialization has no effect on the class template specialization itself (except for perhaps resulting in its implicit instantiation). Except for inline functions, other explicit instantiation declarations have the effect of suppressing the implicit instantiation of the entity to which they refer. [*Note:* The intent is that an inline function that is the subject of an explicit instantiation declaration will still be implicitly instantiated when used so that the body can be considered for inlining, but that no out-of-line copy of the inline function would be generated in the translation unit. *end note*]
- If an entity is the subject of both an explicit instantiation declaration and an explicit instantiation definition in the same translation unit, the definition shall follow the declaration. An entity that is the subject of an explicit instantiation declaration and that is also used in the translation unit shall be the subject of an explicit instantiation definition somewhere in the program; otherwise the program is ill-formed, no diagnostic required. [*Note:* This rule does apply to inline functions even though an explicit instantiation declaration of such an entity has no other normative effect. This is needed to ensure that if the address of an inline function is taken in a translation unit in which the implementation chose to suppress the out-of-line body, another translation unit will supply the body. *end note*] An explicit instantiation declaration shall not name a specialization of a template with internal linkage.
- 11 The usual access checking rules do not apply to names used to specify explicit instantiations. [*Note:* In particular, the template arguments and names used in the function declarator (including parameter types, return types and exception specifications) may be private types or objects which would normally not be accessible and the template may be a member template or member function which would not normally be accessible. *end note*]
- 12 An explicit instantiation does not constitute a use of a default argument, so default argument instantiation is not done. [Example:

14.7.3 Explicit specialization

[temp.expl.spec]

- An explicit specialization of any of the following:
 - non-deleted function template
 - class template
 - non-deleted member function of a class template

- static data member of a class template
- member class of a class template
- member class template of a class template
- non-deleted member function template of a class template

can be declared by a declaration introduced by template<>; that is:

Given these declarations, stream<char> will be used as the definition of streams of chars; other streams will be handled by class template specializations instantiated from the class template. Similarly, sort<char*> will be used as the sort function for arguments of type Array<char*>; other Array types will be sorted by functions generated from the template. — end example]

- An explicit specialization shall be declared in the namespace of which the template is a member, or, for member templates, in the namespace of which the enclosing class or enclosing class template is a member. An explicit specialization of a member function, member class or static data member of a class template shall be declared in the namespace of which the class template is a member. nearest enclosing namespace of the template, or, if the namespace is inline (7.3.1), any namespace from its enclosing namespace set. Such a declaration may also be a definition. If the declaration is not a definition, the specialization may be defined later (7.3.1.2).
- A declaration of a function template or class template being explicitly specialized shall be in scope at the point of declaration of an explicit specialization. [*Note:* a declaration, but not a definition of the template is required. *end note*] The definition of a class or class template shall be in scope at the point of declaration of an explicit specialization for a member template of the class or class template. [*Example:*

```
template<> class X<int> { /* ... */ };  // error: X not a template

template<class T> class X;

template<> class X<char*> { /* ... */ };  // OK: X is a template

-- end example ]
```

4 A member function, a member class or a static data member of a class template may be explicitly specialized for a class specialization that is implicitly instantiated; in this case, the definition of the class template shall be in scope at the point of declaration of the explicit specialization for the member of the class template. If such an explicit specialization

for the member of a class template names an implicitly-declared special member function (clause 12), the program is ill-formed.

A member of an explicitly specialized class is not implicitly instantiated from the member declaration of the class template; instead, the member of the class template specialization shall itself be explicitly defined. In this case, the definition of the class template explicit specialization shall be in scope at the point of declaration of the explicit specialization of the member. The definition of an explicitly specialized class is unrelated to the definition of a generated specialization. That is, its members need not have the same names, types, etc. as the members of a generated specialization. Definitions of members of an explicitly specialized class are defined in the same manner as members of normal classes, and not using the syntax for explicit specialization. [Example:

— end example]

If a template, a member template or the member of a class template is explicitly specialized then that specialization shall be declared before the first use of that specialization that would cause an implicit instantiation to take place, in every translation unit in which such a use occurs; no diagnostic is required. If the program does not provide a definition for an explicit specialization and either the specialization is used in a way that would cause an implicit instantiation to take place or the member is a virtual member function, the program is ill-formed, no diagnostic required. An implicit instantiation is never generated for an explicit specialization that is declared but not defined. [Example:

- The placement of explicit specialization declarations for function templates, class templates, member functions of class templates, static data members of class templates, member classes of class templates, member class templates of class templates, member function templates of class templates, member functions of member templates of class templates, member functions of member templates of non-template classes, member function templates of member classes of class templates, etc., and the placement of partial specialization declarations of class templates, member class templates of non-template classes, member class templates of class templates, etc., can affect whether a program is well-formed according to the relative positioning of the explicit specialization declarations and their points of instantiation in the translation unit as specified above and below. When writing a specialization, be careful about its location; or to make it compile will be such a trial as to kindle its self-immolation.
- When a specialization for which an explicit specialization exists is used within the instantiation of an exported template, and the unspecialized template name is non-dependent in the exported template, a declaration of the explicit specialization shall be declared before the definition of the exported template, in the translation unit containing that definition. [Example:

```
// file #1
 #include <vector>
  // Primary class template vector
 export template<class T> void f(t) {
    std::vector<T> vec;
                                        // should match the specialization
    /* ... */
 }
  // file #2
  #include <vector>
  class B { };
  // Explicit specialization of vector for vector<B>
 namespace std {
    template<> class vector<B> { /* ... */ };
 }
 template<class T> void f(T);
 void g(B b) {
    f(b);
                          // ill-formed:
                          /\!/ f < B > should \ refer \ to \ vector < B >, \ but \ the
                          // specialization was not declared with the
                          // definition of f in file #1
 }
— end example ]
```

A template explicit specialization is in the scope of the namespace in which the template was defined. [Example:

```
namespace N {
  template<class T> class X { /* ... */ };
  template<class T> class Y { /* ... */ };
  template<> class X<int> { /* ... */ };
                                                 // OK: specialization
                                                // in same namespace
  template<> class Y<double>;
                                                // forward declare intent to
                                                // specialize for double
```

A *simple-template-id* that names a class template explicit specialization that has been declared but not defined can be used exactly like the names of other incompletely-defined classes (3.9). [*Example:*

A trailing *template-argument* can be left unspecified in the *template-id* naming an explicit function template specialization provided it can be deduced from the function argument type. [*Example*:

```
template<class T> class Array { /* ... */ };
template<class T> void sort(Array<T>& v);

// explicit specialization for sort(Array<int>&)
// with deduces template-argument of type int
template<> void sort(Array<int>&);

— end example ]
```

- 12 [*Note*: This paragraph is intentionally empty. end note]
- A function with the same name as a template and a type that exactly matches that of a template specialization is not an explicit specialization (14.5.6).
- An explicit specialization of a function template is inline only if it is explicitly declared to be, and independently of whether its function template is. [*Example*:

15 An explicit specialization of a static data member of a template is a definition if the declaration includes an initializer; otherwise, it is a declaration. [*Note:* there is no syntax for the definition of a static data member of a template that requires default initialization.

```
template<> X Q<int>::x;
```

- 16 This is a declaration regardless of whether X can be default initialized (8.5). end note
- A member or a member template of a class template may be explicitly specialized for a given implicit instantiation of the class template, even if the member or member template is defined in the class template definition. An explicit specialization of a member or member template is specified using the syntax for explicit specialization. [Example:

```
template<class T> struct A {
   void f(T);
   template<class X1> void g1(T, X1);
   template < class X2> void g2(T, X2);
   void h(T) { }
 };
 // specialization
 template<> void A<int>::f(int);
 // out of class member template definition
 template<class T> template<class X1> void A<T>::g1(T, X1) { }
 // member template specialization
 template<> template<class X1> void A<int>::g1(int, X1);
 // member template specialization
 template<> template<>
   void A<int>::g1(int, char);
                                             // X1 deduced as char
 template<> template<>
   void A<int>::g2<char>(int, char);
                                             // X2 specified as char
 // member specialization even if defined in class definition
 template<> void A<int>::h(int) { }
— end example ]
```

A member or a member template may be nested within many enclosing class templates. In an explicit specialization for such a member, the member declaration shall be preceded by a template<> for each enclosing class template that is explicitly specialized. [Example:

```
template<class T1> class A {
   template<class T2> class B {
     void mf();
   };
};
template<> template<> class A<int>::B<double>;
template<> template<> void A<char>::B<char>::mf();

--end example]
```

In an explicit specialization declaration for a member of a class template or a member template that appears in namespace scope, the member template and some of its enclosing class templates may remain unspecialized, except that the declaration shall not explicitly specialize a class member template if its enclosing class templates are not explicitly specialized as well. In such explicit specialization declaration, the keyword template followed by a *template-parameter-list* shall

be provided instead of the template<> preceding the explicit specialization declaration of the member. The types of the *template-parameters* in the *template-parameter-list* shall be the same as those specified in the primary template definition. [*Example:*

```
template <class T1> class A {
 template<class T2> class B {
    template<class T3> void mf1(T3);
    void mf2();
 };
};
template <> template <class X>
  class A<int>::B {
      template <class T> void mf1(T);
  };
template <> template <> template<class T>
  void A<int>::B<double>::mf1(T t) { }
template <class Y> template <>
  void A<Y>::B<double>::mf2() { }
                                          // ill-formed; B<double> is specialized but
                                          // its enclosing class template A is not
```

- end example]
- 20 A specialization of a member function template or member class template of a non-specialized class template is itself a template.
- 21 An explicit specialization declaration shall not be a friend declaration.
- 22 Default function arguments shall not be specified in a declaration or a definition for one of the following explicit specializations:
 - the explicit specialization of a function template;
 - the explicit specialization of a member function template;
 - the explicit specialization of a member function of a class template where the class template specialization to which the member function specialization belongs is implicitly instantiated. [*Note:* default function arguments may be specified in the declaration or definition of a member function of a class template specialization that is explicitly specialized. *end note*]

14.8 Function template specializations

[temp.fct.spec]

- A function instantiated from a function template is called a function template specialization; so is an explicit specialization of a function template. Template arguments can be explicitly specified when naming the function template specialization, deduced from the context (e.g., deduced from the function arguments in a call to the function template specialization, see 14.8.2), or obtained from default template arguments.
- 2 Each function template specialization instantiated from a template has its own copy of any static variable. [Example:

```
template<class T> void f(T* p) {
  static T s;
};
```

Here f<int>(int*) has a static variable s of type int and f<char*>(char**) has a static variable s of type char*.

— end example]

14.8.1 Explicit template argument specification

[temp.arg.explicit]

Template arguments can be specified when referring to a function template specialization by qualifying the function template name with the list of *template-arguments* in the same way as *template-arguments* are specified in uses of a class template specialization. [*Example:*

- 2 A template argument list may be specified when referring to a specialization of a function template
 - when a function is called,
 - when the address of a function is taken, when a function initializes a reference to function, or when a pointer to member function is formed,
 - in an explicit specialization,
 - in an explicit instantiation, or
 - in a friend declaration.
- Trailing template arguments that can be deduced (14.8.2) or obtained from default *template-arguments* may be omitted from the list of explicit *template-arguments*. A trailing template parameter pack not otherwise deduced will be deduced to an empty sequence of template arguments. If all of the template arguments can be deduced, they may all be omitted; in this case, the empty template argument list <> itself may also be omitted. In contexts where deduction is done and fails, or in contexts where deduction is not done, if a template argument list is specified and it, along with any default template arguments, identifies a single function template specialization, then the *template-id* is an Ivalue for the function template specialization. [*Example:*

```
template < class X, class Y > X f(Y);
 template < class X, class Y, class ... Z> X g(Y);
 void h() {
    int i = f < int > (5.6);
                                       // Y is deduced to be double; Z is deduced to be an empty sequence
                                       // ill-formed: X cannot be deduced
    int j = f(5.6);
    f<void>(f<int, bool>);
                                       // Y for outer f deduced to be
                                       // int (*)(bool); Z is deduced to be an empty sequence
    f<void>(f<int>);
                                       // ill-formed: f<int> does not denote a
                                       // single function template specialization
    int k = g < int > (5.6);
                                       // Y is deduced to be double, Z is deduced to an empty sequence
    f<void>(g<int, bool>);
                                       // Y for outer f is deduced to be
                                       // int (*)(bool), Z is deduced to an empty sequence
 }
— end example ]
```

4 [*Note:* An empty template argument list can be used to indicate that a given use refers to a specialization of a function template even when a normal (i.e., non-template) function is visible that would otherwise be used. For example:

Template arguments that are present shall be specified in the declaration order of their corresponding *template-parameters*. The template argument list shall not specify more *template-arguments* than there are corresponding *template-parameters* unless one of the *template-parameters* is a template parameter pack. [Example:

— end example]

6 Implicit conversions (clause 4) will be performed on a function argument to convert it to the type of the corresponding function parameter if the parameter type contains no *template-parameters* that participate in template argument deduction. [*Note:* template parameters do not participate in template argument deduction if they are explicitly specified. For example,

```
template<class T> void f(T);
class Complex {
```

- 7 [*Note:* because the explicit template argument list follows the function template name, and because conversion member function templates and constructor member function templates are called without using a function name, there is no way to provide an explicit template argument list for these function templates. *end note*]
- [Note: For simple function names, argument dependent lookup (3.4.2) applies even when the function name is not visible within the scope of the call. This is because the call still has the syntactic form of a function call (3.4.1). But when a function template with explicit template arguments is used, the call does not have the correct syntactic form unless there is a function template with that name visible at the point of the call. If no such name is visible, the call is not syntactically well-formed and argument-dependent lookup does not apply. If some such name is visible, argument dependent lookup applies and additional function templates may be found in other namespaces. [Example:

```
namespace A {
    struct B { };
    template<int X> void f(B);
 namespace C {
    template<class T> void f(T t);
 void g(A::B b) {
                                       // ill-formed: not a function call
    f<3>(b);
                                       // well-formed
   A::f<3>(b);
    C::f<3>(b);
                                       // ill-formed; argument dependent lookup
                                       // applies only to unqualified names
   using C::f;
                                       // well-formed because C::f is visible; then
    f < 3 > (b);
                                       // A::f is found by argument dependent lookup
 }
—end example] —end note]
```

Template argument deduction can extend the sequence of template arguments corersponding to a template parameter pack, even when the sequence contains explicitly specified template arguments. [Example:

```
template<class ... Types> void f(Types ... values);

void g() {
   f<int*, float*>(0, 0, 0);  // Types is deduced to the sequence int*, float*, int }

—end example]
```

14.8.2 Template argument deduction

[temp.deduct]

When a function template specialization is referenced, all of the template arguments shall have values. The values can be explicitly specified or, in some cases, be deduced from the use or obtained from default *template-arguments*. [Example:

- end example]
- When an explicit template argument list is specified, the template arguments must be compatible with the template parameter list and must result in a valid function type as described below; otherwise type deduction fails. Specifically, the following steps are performed when evaluating an explicitly specified template argument list with respect to a given function template:
 - The specified template arguments must match the template parameters in kind (i.e., type, non-type, template). There must not be more arguments than there are parameters unless at least one parameter is a template parameter pack, and there shall be an argument for each non-pack parameter. Otherwise, type deduction fails.
 - Non-type arguments must match the types of the corresponding non-type template parameters, or must be convertible to the types of the corresponding non-type parameters as specified in 14.3.2, otherwise type deduction fails.
 - All references in the function type of the function template to the corresponding template parameters are replaced by the specified template argument values. If a substitution in a template parameter or in the function type of the function template results in an invalid type, type deduction fails. [Note: The equivalent substitution in exception specifications is done only when the function is instantiated, at which point a program is ill-formed if the substitution results in an invalid type.] Type deduction may fail for the following reasons:
 - Attempting to instantiate a pack expansion containing multiple parameter packs of differing lengths.
 - Attempting to create an array with an element type that is void, a function type, a reference type, or an abstract class type, or attempting to create an array with a size that is zero or negative. [Example:

— Attempting to use a type that is not a class type in a qualified name. [Example:

```
template <class T> int f(typename T::B*);
int i = f<int>(0);
```

```
— end example]
```

- Attempting to use a type in a *nested-name-specifier* of a *qualified-id* when that type does not contain the specified member, or
 - the specified member is not a type where a type is required, or
 - the specified member is not a template where a template is required, or
 - the specified member is not a non-type where a non-type is required.

[Example:

```
template <int I> struct X { };
 template <template <class T> class> struct Z { };
 template <class T> void f(typename T::Y*){}
 template <class T> void g(X<T::N>*){}
 template <class T> void h(Z<T::template TT>*){}
 struct A {};
 struct B { int Y; };
 struct C {
   typedef int N;
 };
 struct D {
   typedef int TT;
 };
 int main() {
   // Deduction fails in each of these cases:
   f<A>(0); // A does not contain a member Y
   f<B>(0); // The Y member of B is not a type
   g<C>(0); // The N member of C is not a non-type
   h<D>(0); // The TT member of D is not a template
— end example]
```

- Attempting to create a pointer to reference type.
- Attempting to create a reference to void.
- Attempting to create "pointer to member of T" when T is not a class type. [Example:

```
template <class T> int f(int T::*);
int i = f<int>(0);

—end example]
```

— Attempting to give an invalid type to a non-type template parameter. [Example:

```
template <class T, T> struct S \{\};
template <class T> int f(S<T, T()>*);
struct X \{\};
int i0 = f<X>(0);
```

```
— end example]
```

— Attempting to perform an invalid conversion in either a template argument expression, or an expression used in the function declaration. [*Example:*

```
template <class T, T*> int f(int);
int i2 = f<int,1>(0);  // can't conv 1 to int*

—end example]
```

- Attempting to create a function type in which a parameter has a type of void, or in which the return type is a function type or array type.
- After this substitution is performed, the function parameter type adjustments described in 8.3.5 are performed. [Example: A parameter type of "void ()(const int, int[5])" becomes "void(*)(int,int*)". end example] [Note: A top-level qualifier in a function parameter declaration does not affect the function type but still affects the type of the function parameter variable within the function. end note] [Example:

```
template <class T> void f(T t);
 template <class X> void g(const X x);
 template <class Z> void h(Z, Z*);
 int main() {
    // #1: function type is f(int), t is non const
    f<int>(1);
    // #2: function type is f(int), t is const
    f<const int>(1);
    // #3: function type is g(int), x is const
    g<int>(1);
    // #4: function type is g(int), x is const
    g<const int>(1);
    // #5: function type is h(int, const int*)
   h < const int > (1,0);
 }
— end example]
```

- 4 [Note: f<int>(1) and f<const int>(1) call distinct functions even though both of the functions called have the same function type. —end note]
- 5 The resulting substituted and adjusted function type is used as the type of the function template for template argument deduction. If a template argument has not been deduced, its default template argument, if any, is used. [Example:

When all template arguments have been deduced or obtained from default template arguments, all uses of template parameters in non-deduced contexts are replaced with the corresponding deduced or default argument values. If the substitution results in an invalid type, as described above, type deduction fails.

6 Except as described above, the use of an invalid value shall not cause type deduction to fail. [Example: In the following example 1000 is converted to signed char and results in an implementation-defined value as specified in (4.7). In other words, both templates are considered even though 1000, when converted to signed char, results in an implementation-defined value.

14.8.2.1 Deducing template arguments from a function call

[temp.deduct.call]

Template argument deduction is done by comparing each function template parameter type (call it P) with the type of the corresponding argument of the call (call it A) as described below. For a function parameter pack, the type A of each remaining argument of the call is compared with the type P of the *declarator-id* of the function parameter pack. Each comparison deduces template arguments for subsequent positions in the template parameter packs expanded by the function parameter pack. [*Note:* A function parameter pack can only occur at the end of a *parameter-declaration-list* (8.3.5). — *end note*] [*Example:*

- 2 If P is not a reference type:
 - If A is an array type, the pointer type produced by the array-to-pointer standard conversion (4.2) is used in place
 of A for type deduction; otherwise,
 - If A is a function type, the pointer type produced by the function-to-pointer standard conversion (4.3) is used in place of A for type deduction; otherwise,

- If A is a cv-qualified type, the top level cv-qualifiers of A's type are ignored for type deduction.
- If P is a cv-qualified type, the top level cv-qualifiers of P's type are ignored for type deduction. If P is a reference type, the type referred to by P is used for type deduction. If P is an rvalue reference type and the argument is an Ivalue, the type A& is used in place of A for type deduction. [Example:

- end example] [Note: The effect of this rule for Ivalue arguments and rvalue reference parameters is that deduction in such cases will fail unless the function parameter is of the form cv T&& (14.8.2.5). end note]
- 4 In general, the deduction process attempts to find template argument values that will make the deduced A identical to A (after the type A is transformed as described above). However, there are three cases that allow a difference:
 - If the original P is a reference type, the deduced A (i.e., the type referred to by the reference) can be more cv-qualified than the transformed A.
 - The transformed A can be another pointer or pointer to member type that can be converted to the deduced A via a qualification conversion (4.4).
 - If P is a class and P has the form *simple-template-id*, then the transformed A can be a derived class of the deduced A. Likewise, if P is a pointer to a class of the form *simple-template-id*, the transformed A can be a pointer to a derived class pointed to by the deduced A.
- 5 These alternatives are considered only if type deduction would otherwise fail. If they yield more than one possible deduced A, the type deduction fails. [*Note:* if a *template-parameter* is not used in any of the function parameters of a function template, or is used only in a non-deduced context, its corresponding *template-argument* cannot be deduced from a function call and the *template-argument* must be explicitly specified. *end note*]
- 6 When P is a function type, pointer to function type, or pointer to member function type:
 - If the argument is an overload set containing one or more function templates, the parameter is treated as a nondeduced context.
 - If the argument is an overload set (not containing function templates), trial argument deduction is attempted using each of the members of the set. If deduction succeeds for only one of the overload set members, that member is used as the argument value for the deduction. If deduction succeeds for more than one member of the overload set the parameter is treated as a non-deduced context.

Draft

7 [Example:

8

```
// Ambiguous deduction causes the second function parameter to be a
            // non-deduced context.
            template <class T> int f(T, T (*p)(T));
            int g(int);
            char g(char);
            int i = f(1, g);
                                  // calls f(int, int (*)(int))
          — end example]
         [Example:
9
            // The overload set contains a template, causing the second function
            // parameter to be a non-deduced context.
            template \langle class T \rangle int f(T, T (*p)(T));
            char g(char);
            template <class T> T g(T);
            int i = f(1, g);
                                  // calls f(int, int (*)(int))
          — end example]
```

14.8.2.2 Deducing template arguments taking the address of a function template [temp.deduct.funcaddr]

Template arguments can be deduced from the type specified when taking the address of an overloaded function (13.4). The function template's function type and the specified type are used as the types of P and A, and the deduction is done as described in 14.8.2.5.

14.8.2.3 Deducing conversion function template arguments

[temp.deduct.conv]

- Template argument deduction is done by comparing the return type of the conversion function template (call it P) with the type that is required as the result of the conversion (call it A) as described in 14.8.2.5.
- 2 If A is not a reference type:
 - If P is an array type, the pointer type produced by the array-to-pointer standard conversion (4.2) is used in place of P for type deduction; otherwise,
 - If P is a function type, the pointer type produced by the function-to-pointer standard conversion (4.3) is used in place of P for type deduction; otherwise,
 - If P is a cy-qualified type, the top level cy-qualifiers of P's type are ignored for type deduction.
- If A is a cv-qualified type, the top level cv-qualifiers of A's type are ignored for type deduction. If A is a reference type, the type referred to by A is used for type deduction. If P is a reference type, the type referred to by P is used for type deduction.
- In general, the deduction process attempts to find template argument values that will make the deduced A identical to A. However, there are two cases that allow a difference:
 - If the original A is a reference type, A can be more cv-qualified than the deduced A (i.e., the type referred to by the reference)

- The deduced A can be another pointer or pointer to member type that can be converted to A via a qualification conversion.
- 5 These alternatives are considered only if type deduction would otherwise fail. If they yield more than one possible deduced A, the type deduction fails.
- When the deduction process requires a qualification conversion for a pointer or pointer to member type as described above, the following process is used to determine the deduced template argument values:

If A is a type

```
cv_{1,0} "pointer to ..." cv_{1,n-1} "pointer to" cv_{1,n}TI and P is a type cv_{2,0} "pointer to ..." cv_{2,n-1} "pointer to" cv_{2,n}T2
```

The cv-unqualified T1 and T2 are used as the types of A and P respectively for type deduction. [Example:

14.8.2.4 Deducing template arguments during partial ordering

[temp.deduct.partial]

- Template argument deduction is done by comparing certain types associated with the two function templates being compared.
- 2 Two sets of types are used to determine the partial ordering. For each of the templates involved there is the original function type and the transformed function type. [Note: the creation of the transformed type is described in 14.5.6.2. end note] The deduction process uses the transformed type as the argument template and the original type of the other template as the parameter template. This process is done twice for each type involved in the partial ordering comparison: once using the transformed template-1 as the argument template and template-2 as the parameter template and again using the transformed template-2 as the argument template and template-1 as the parameter template.
- 3 The types used to determine the ordering depend on the context in which the partial ordering is done:
 - In the context of a function call, the function parameter types are used.
 - In the context of a call to a conversion operator, the return types of the conversion function templates are used.
 - In other contexts (14.5.6.2) the function template's function type is used.
- 4 Each type from the parameter template and the corresponding type from the argument template are used as the types of P and A.
- 5 Before the partial ordering is done, certain transformations are performed on the types used for partial ordering:
 - If P is a reference type, P is replaced by the type referred to.

- If A is a reference type, A is replaced by the type referred to.
- 6 If both P and A were reference types (before being replaced with the type referred to above), determine which of the two types (if any) is more cv-qualified than the other; otherwise the types are considered to be equally cv-qualified for partial ordering purposes. The result of this determination will be used below.
- 7 Remove any top-level cv-qualifiers:
 - If P is a cv-qualified type, P is replaced by the cv-unqualified version of P.
 - If A is a cv-qualified type, A is replaced by the cv-unqualified version of A.
- 8 Using the resulting types P and A the deduction is then done as described in 14.8.2.5. If deduction succeeds for a given type, the type from the argument template is considered to be at least as specialized as the type from the parameter template.
- If, for a given type, deduction succeeds in both directions (i.e., the types are identical after the transformations above) and if the type from the argument template is more cv-qualified than the type from the parameter template (as described above) that type is considered to be more specialized than the other. If neither type is more cv-qualified than the other then neither type is more specialized than the other.
- If for each type being considered a given template is at least as specialized for all types and more specialized for some set of types and the other template is not more specialized for any types or is not at least as specialized for any types, then the given template is more specialized than the other template. Otherwise, neither template is more specialized than the other.
- In most cases, all template parameters must have values in order for deduction to succeed, but for partial ordering purposes a template parameter may remain without a value provided it is not used in the types being used for partial ordering. [Note: a template parameter used in a non-deduced context is considered used. —end note] [Example:

— end example]

12 [*Note*: Partial ordering of function templates containing template parameter packs is independent of the number of deduced arguments for those template parameter packs. — *end note*] [*Example*:

14.8.2.5 Deducing template arguments from a type

[temp.deduct.type]

- 1 Template arguments can be deduced in several different contexts, but in each case a type that is specified in terms of template parameters (call it P) is compared with an actual type (call it A), and an attempt is made to find template argument values (a type for a type parameter, a value for a non-type parameter, or a template for a template parameter) that will make P, after substitution of the deduced values (call it the deduced A), compatible with A.
- In some cases, the deduction is done using a single set of types P and A, in other cases, there will be a set of corresponding types P and A. Type deduction is done independently for each P/A pair, and the deduced template argument values are then combined. If type deduction cannot be done for any P/A pair, or if for any pair the deduction leads to more than one possible set of deduced values, or if different pairs yield different deduced values, or if any template argument remains neither deduced nor explicitly specified, template argument deduction fails.
- 3 A given type P can be composed from a number of other types, templates, and non-type values:
 - A function type includes the types of each of the function parameters and the return type.
 - A pointer to member type includes the type of the class object pointed to and the type of the member pointed to.
 - A type that is a specialization of a class template (e.g., A<int>) includes the types, templates, and non-type values referenced by the template argument list of the specialization.
 - An array type includes the array element type and the value of the array bound.
- 4 In most cases, the types, templates, and non-type values that are used to compose P participate in template argument deduction. That is, they may be used to determine the value of a template argument, and the value so determined must be consistent with the values determined elsewhere. In certain contexts, however, the value does not participate in type deduction, but instead uses the values of template arguments that were either deduced elsewhere or explicitly specified. If a template parameter is used only in non-deduced contexts and is not explicitly specified, template argument deduction fails.
- 5 The non-deduced contexts are:
 - The nested-name-specifier of a type that was specified using a qualified-id.
 - A non-type template argument or an array bound in which a subexpression references a template parameter.
 - A template parameter used in the parameter type of a function parameter that has a default argument that is being used in the call for which argument deduction is being done.
 - A function parameter for which argument deduction cannot be done because the associated function argument is a function, or a set of overloaded functions (13.4), and one or more of the following apply:
 - more than one function matches the function parameter type (resulting in an ambiguous deduction), or
 - no function matches the function parameter type, or
 - the set of functions supplied as an argument contains one or more function templates.
- When a type name is specified in a way that includes a non-deduced context, all of the types that comprise that type name are also non-deduced. However, a compound type can include both deduced and non-deduced types. [Example: If a type is specified as A<T>::B<T2>, both T and T2 are non-deduced. Likewise, if a type is specified as A<I+J>::X<T>, I, J, and T are non-deduced. If a type is specified as void f(typename A<T>::B, A<T>), the T in A<T>::B is non-deduced but the T in A<T> is deduced. —end example]

7 [Example: Here is an example in which different parameter/argument pairs produce inconsistent template argument deductions:

Here is an example where two template arguments are deduced from a single function parameter/argument pair. This can lead to conflicts that cause type deduction to fail:

Here is an example where a qualification conversion applies between the argument type on the function call and the deduced template argument type:

Here is an example where the template argument is used to instantiate a derived class type of the corresponding function parameter type:

```
— end example ]
```

A template type argument T, a template template argument TT or a template non-type argument i can be deduced if P and A have one of the following forms:

```
cv-list T
T*
T&
T&&
T[integer-constant]
template-name<T> (where template-name refers to a class template)
type(T)
T()
T(T)
T type::*
type T::*
T T::*
T (type::*)()
type (T::*)()
type (type::*)(T)
type (T::*)(T)
T (type::*)(T)
T (T::*)()
T (T::*)(T)
type[i]
template-name <i> (where template-name refers to a class template)
TT<T>
TT<i>
TT<>
```

where (T) represents a *parameter-type-list* where at least one parameter type contains a T, and () represents a *parameter-type-list* where no parameter type contains a T. Similarly, <T> represents template argument lists where at least one argument contains a T, <i> represents template argument lists where at least one argument contains an i and <> represents template argument lists where no argument contains a T or an i.

- 9 If P has a form that contains <T> or <i>, then each argument P_i of the respective template argument list P is compared with the corresponding argument A_i of the corresponding template argument list of A. If the template argument list of P contains a pack expansion that is not the last template argument, the entire template argument list is a non-deduced context. If P_i is a pack expansion, then the pattern of P_i is compared with each remaining argument in the template argument list of A. Each comparison deduces template arguments for subequent positions in the template parameter packs expanded by P_i .
- Similarly, if P has a form that contains (T), then each parameter type P_i of the respective *parameter-type-list* of P is compared with the corresponding parameter type A_i of the corresponding *parameter-type-list* of A. If the *parameter-declaration* corresponding to P_i is a function parameter pack, then the type of its *declarator-id* is compared with each remaining parameter type in the *parameter-type-list* of A. Each comparison deduces template arguments for subsequent positions in the template parameter packs expanded by the function parameter pack. [*Note:* A function parameter pack can only occur at the end of a *parameter-declaration-list* (8.3.5). *end note*]

These forms can be used in the same way as T is for further composition of types. [Example:

```
X<int> (*)(char[6])
is of the form
  template-name<T> (*)(type[i])
which is a variant of
  type (*)(T)
where type is X<int> and T is char[6]. —end example]
```

- 12 Template arguments cannot be deduced from function arguments involving constructs other than the ones specified
- 13 A template type argument cannot be deduced from the type of a non-type template-argument.
- 14 [Example:

above.

15 [*Note*: except for reference and pointer types, a major array bound is not part of a function parameter type and cannot be deduced from an argument:

```
template<int i> void f1(int a[10][i]);
template<int i> void f2(int a[i][20]);
template<int i> void f3(int (&a)[i][20]);
void g() {
  int v[10][20];
                     // OK: i deduced to be 20
  f1(v);
  f1<20>(v);
                     // OK
  f2(v);
                     // error: cannot deduce template-argument i
  f2<10>(v);
                     // OK
  f3(v);
                     // OK: i deduced to be 10
}
```

16 If, in the declaration of a function template with a non-type template parameter, the non-type template parameter is used in a subexpression in the function parameter list, the expression is a non-deduced context as specified above. [Example:

```
template <int i> class A { /* ... */ };
template <int i> void g(A<i+1>);
template <int i> void f(A<i>, A<i+1>);
void k() {
   A<1> a1;
   A<2> a2;
```

```
g(a1);  // error: deduction fails for expression i+1
g<0>(a1);  // OK
f(a1, a2);  // OK
}
```

— end example] — end note] [Note: template parameters do not participate in template argument deduction if they are used only in non-deduced contexts. For example,

17 If, in the declaration of a function template with a non-type *template-parameter*, the non-type *template-parameter* is used in an expression in the function parameter-list and, if the corresponding *template-argument* is deduced, the *template-argument* type shall match the type of the *template-parameter* exactly, except that a *template-argument* deduced from an array bound may be of any integral type. [135] [Example:

18 A template-argument can be deduced from a function, pointer to function, or pointer to member function type.

[Example:

— end example]

¹³⁵⁾ Although the *template-argument* corresponding to a *template-parameter* of type bool may be deduced from an array bound, the resulting value will always be true because the array bound will be non-zero.

```
template<class T> void f(void(*)(T,int));
      template<class T> void foo(T,int);
      void g(int,int);
      void g(char,int);
      void h(int,int,int);
      void h(char,int);
      int m() {
        f(&g);
                           // error: ambiguous
        f(&h);
                           // OK: void h(char, int) is a unique match
        f(&foo);
                           // error: type deduction fails because foo is a template
    — end example ]
19 A template type-parameter cannot be deduced from the type of a function default argument. [Example:
      template \langle class T \rangle void f(T = 5, T = 7);
      void g() {
                           // OK: call f<int>(1,7)
        f(1);
        f();
                           // error: cannot deduce T
        f<int>();
                           //OK: call f<int>(5,7)
    — end example ]
20 The template-argument corresponding to a template template-parameter is deduced from the type of the template-
    argument of a class template specialization used in the argument list of a function call. [Example:
      template <template <class T> class X> struct A { };
      template <template <class T> class X> void f(A<X>) { }
      template<class T> struct B { };
      A < B > ab;
                            // calls f (A<B>)
      f(ab);
    — end example ]
  [Note: Template argument deduction involving parameter packs (14.5.3) can deduce zero or more arguments for each
    parameter pack. — end note ] [Example:
      template<class> struct X { };
      template<class R, class ... ArgTypes> struct X<R(int, ArgTypes ...)> { };
      template<class ... Types> struct Y { };
      template<class T, class ... Types> struct Y<T, Types& ...> { };
```

// use primary template; Types is empty

// uses primary template X<int(int, float, double)> x2; //uses partial specialization; ArgTypes contains float, double

// uses primary template

template<class ... Types> int f(void (*)(Types ...));

void g(int, float);

X<int(float, int)> x3;

X<int> x1;

Y<> y1;

```
Y<int&, float&, double&> y2;  // uses partial specialization; T is int&, Types contains float, double
Y<int, float, double> y3;  // uses primary template; Types contains int, float, double
int fv = f(g);  // OK; Types contains int, float

-- end example]
```

If the original function parameter associated with A is a function parameter pack and the function parameter associated with P is not a function parameter pack, then template argument deduction fails. [Example:

— end example]

14.8.3 Overload resolution

[temp.over]

A function template can be overloaded either by (non-template) functions of its name or by (other) function templates of the same name. When a call to that name is written (explicitly, or implicitly using the operator notation), template argument deduction (14.8.2) and checking of any explicit template arguments (14.3) are performed for each function template to find the template argument values (if any) that can be used with that function template to instantiate a function template specialization that can be invoked with the call arguments. For each function template, if the argument deduction and checking succeeds, the *template-arguments* (deduced and/or explicit) are used to synthesize the declaration of a single function template specialization which is added to the candidate functions set to be used in overload resolution. If, for a given function template, argument deduction fails, no such function is added to the set of candidate functions for that template. The complete set of candidate functions includes all the synthesized declarations and all of the non-template overloaded functions of the same name. The synthesized declarations are treated like any other functions in the remainder of overload resolution, except as explicitly noted in 13.3.3.136)

[Example:

¹³⁶⁾ The parameters of function template specializations contain no template parameter types. The set of conversions allowed on deduced arguments is limited, because the argument deduction process produces function templates with parameters that either match the call arguments exactly or differ only in ways that can be bridged by the allowed limited conversions. Non-deduced arguments allow the full range of conversions. Note also that 13.3.3 specifies that a non-template function will be given preference over a template specialization if the two functions are otherwise equally good candidates for an overload match.

2 Adding the non-template function

```
int max(int,int);
```

to the example above would resolve the third call, by providing a function that could be called for max(a,c) after using the standard conversion of char to int for c.

3 Here is an example involving conversions on a function argument involved in template-argument deduction:

4 Here is an example involving conversions on a function argument not involved in *template-parameter* deduction:

— end example]

5 Only the signature of a function template specialization is needed to enter the specialization in a set of candidate functions. Therefore only the function template declaration is needed to resolve a call for which a template specialization is a candidate. [Example:

```
template<class T> void f(T);  // declaration

void g() {
   f("Annemarie");  // call of f<const char*>
}
```

The call of f is well-formed even if the template f is only declared and not defined at the point of the call. The program will be ill-formed unless a specialization for f<const char*>, either implicitly or explicitly generated, is present in some translation unit. — end example]

Chapter 15 Exception handling

[except]

Exception handling provides a way of transferring control and information from a point in the execution of a program to an exception handler associated with a point previously passed by the execution. A handler will be invoked only by a *throw-expression* invoked in code executed in the handler's try block or in functions called from the handler's try block.

```
try-block:
    try compound-statement handler-seq

function-try-block:
    try ctor-initializeropt compound-statement handler-seq

handler-seq:
    handler handler-seqopt

handler:
    catch (exception-declaration) compound-statement

exception-declaration:
    type-specifier-seq declarator
    type-specifier-seq abstract-declarator
    type-specifier-seq
    ...

throw-expression:
    throw assignment-expressionopt
```

- 2 A try-block is a statement (clause 6). A throw-expression is of type void. Code that executes a throw-expression is said to "throw an exception;" code that subsequently gets control is called a "handler." [Note: within this clause "try block" is taken to mean both try-block and function-try-block. —end note]
- 3 A goto or switch statement shall not be used to transfer control into a try block or into a handler. [Example:

```
void f() {
                      // Ill-formed
  goto 11;
  goto 12;
                      // Ill-formed
  try {
    goto 11;
                      // OK
    goto 12;
                      // Ill-formed
    11: ;
  } catch (...) {
    12: ;
                      // Ill-formed
    goto 11;
    goto 12;
                      // OK
```

}

- end example] A goto, break, return, or continue statement can be used to transfer control out of a try block or handler. When this happens, each variable declared in the try block will be destroyed in the context that directly contains its declaration. [Example:

```
lab: try {
  T1 t1;
  try {
    T2 t2;
    if (condition)
      goto lab;
    } catch(...) { /* handler 2 */ }
  } catch(...) { /* handler 1 */ }
```

Here, executing goto lab; will destroy first t2, then t1, assuming the condition does not declare a variable. Any exception raised while destroying t2 will result in executing handler 2; any exception raised while destroying t1 will result in executing handler 1. —end example

A function-try-block associates a handler-seq with the ctor-initializer, if present, and the compound-statement. An exception thrown during the execution of the initializer expressions in the ctor-initializer or during the execution of the compound-statement transfers control to a handler in a function-try-block in the same way as an exception thrown during the execution of a try-block transfers control to other handlers. [Example:

```
int f(int);
class C {
  int i;
  double d;
public:
  C(int, double);
C::C(int ii, double id)
try : i(f(ii)), d(id) {
    // constructor statements
}
catch (...) {
    // handles exceptions thrown from the ctor-initializer
    // and from the constructor statements
}
```

— end example]

15.1 Throwing an exception

[except.throw]

Throwing an exception transfers control to a handler. An object is passed and the type of that object determines which handlers can catch it. [Example:

```
throw "Help!";
```

can be caught by a *handler* of const char* type:

```
try {
      // ...
  catch(const char* p) {
      // handle character string exceptions here
  }
and
  class Overflow {
  public:
      Overflow(char, double, double);
  };
  void f(double x) {
      throw Overflow('+',x,3.45e107);
can be caught by a handler for exceptions of type Overflow
  try {
      f(1.2);
  } catch(Overflow& oo) {
      // handle exceptions of type Overflow here
— end example ]
```

- When an exception is thrown, control is transferred to the nearest handler with a matching type (15.3); "nearest" means the handler for which the *compound-statement* or *ctor-initializer* following the try keyword was most recently entered by the thread of control and not yet exited.
- A throw-expression initializes a temporary object, called the exception object, the type of which is determined by removing any top-level cv-qualifiers from the static type of the operand of throw and adjusting the type from "array of T" or "function returning T" to "pointer to T" or "pointer to function returning T", respectively. [Note: the temporary object created for a throw-expression that is a string literal is never of type char*, char16_t*, char32_t*, or wchar_t*; that is, the special conversions for string literals from the types "array of const char", "array of const char16_t", "array of const char32_t", and "array of const wchar_t" to the types "pointer to char", "pointer to char16_t", "pointer to char32_t", and "pointer to wchar_t", respectively (4.2), are never applied to a throw-expression. —end note] The temporary is an Ivalue and is used to initialize the variable named in the matching handler (15.3). The type of the throw-expression shall not be an incomplete type, or a pointer to an incomplete type other than (possibly cv-qualified) void. Except for these restrictions and the restrictions on type matching mentioned in 15.3, the operand of throw is treated exactly as a function argument in a call (5.2.2) or the operand of a return statement.
- The memory for the temporary copy of the exception being thrown is allocated in an unspecified way, except as noted in 3.7.3.1. The temporary persists as long as there is a handler being executed for that exception. In particular, if a handler exits by executing a throw; statement, that passes control to another handler for the same exception, so the temporary remains. When the last remaining active handler for the exception exits by any means other than throw; the temporary object is destroyed and the implementation may deallocate the memory for the temporary object; any such deallocation

is done in an unspecified way. The destruction occurs immediately after the destruction of the object declared in the exception-declaration in the handler.

- When the thrown object is a class object, the copy constructor and the destructor shall be accessible, even if the copy operation is elided (12.8).
- 6 An exception is considered caught when a handler for that exception becomes active (15.3). [Note: an exception can have active handlers and still be considered uncaught if it is rethrown. — end note]
- 7 A throw-expression with no operand rethrows the currently handled exception (15.3). The exception is reactivated with the existing temporary; no new temporary exception object is created. The exception is no longer considered to be caught; therefore, the value of std::uncaught_exception() will again be true. [Example: code that must be executed because of an exception yet cannot completely handle the exception can be written like this:

```
try {
     // ...
} catch (...) {
                         // catch all exceptions
  // respond (partially) to exception
                         // pass the exception to some
                         // other handler
}
```

— end example]

If no exception is presently being handled, executing a throw-expression with no operand calls std::terminate() (15.5.1).

15.2 Constructors and destructors

[except.ctor]

- 1 As control passes from a throw-expression to a handler, destructors are invoked for all automatic objects constructed since the try block was entered. The automatic objects are destroyed in the reverse order of the completion of their construction.
- 2 An object that is partially constructed or partially destroyed will have destructors executed for all of its fully constructed subobjects base classes and non-variant members, that is, for subobjects for which the principal constructor (12.6.2) has completed execution and the destructor has not yet begun execution. Similarly, if the non-delegating constructor for an object has completed execution and a delegating constructor for that object exits with an exception, the object's destructor will be invoked. Should a constructor for an element of an automatic array throw an exception, only the constructed elements of that array will be destroyed. If the object or array was allocated in a new-expression, the matching deallocation function (3.7.3.2, 5.3.4, 12.5), if any, is called to free the storage occupied by the object.
- The process of calling destructors for automatic objects constructed on the path from a try block to a throw-expression is called "stack unwinding." [Note: If a destructor called during stack unwinding exits with an exception, std::terminate is called (15.5.1). So destructors should generally catch exceptions and not let them propagate out of the destructor. — end note]

15.3 Handling an exception

[except.handle]

The exception-declaration in a handler describes the type(s) of exceptions that can cause that handler to be entered. The exception-declaration shall not denote an incomplete type. The exception-declaration shall not denote a pointer or reference to an incomplete type, other than void*, const void*, volatile void*, or const volatile void*. Types shall not be defined in an exception-declaration.

- 2 A handler of type "array of T" or "function returning T" is adjusted to be of type "pointer to T" or "pointer to function returning T", respectively.
- 3 A handler is a match for an exception object of type E if
 - The handler is of type cv T or cv T& and E and T are the same type (ignoring the top-level cv-qualifiers), or
 - the handler is of type cv T or cv T& and T is an unambiguous public base class of E, or
 - the *handler* is of type cv1 T* cv2 and E is a pointer type that can be converted to the type of the *handler* by either or both of
 - a standard pointer conversion (4.10) not involving conversions to pointers to private or protected or ambiguous classes
 - a qualification conversion
 - the *handler* is a pointer or pointer to member type and E is std::nullptr_t.

[*Note:* a *throw-expression* whose operand is an integral constant expression of integer type that evaluates to zero does not match a handler of pointer or pointer to member type. — *end note*]

[Example:

Here, the Overflow handler will catch exceptions of type Overflow and the Matherr handler will catch exceptions of type Matherr and of all types publicly derived from Matherr including exceptions of type Underflow and Zerodivide. — end example]

- 4 The handlers for a try block are tried in order of appearance. That makes it possible to write handlers that can never be executed, for example by placing a handler for a derived class after a handler for a corresponding base class.
- 5 A . . . in a handler's *exception-declaration* functions similarly to . . . in a function parameter declaration; it specifies a match for any exception. If present, a . . . handler shall be the last handler for its try block.
- 6 If no match is found among the handlers for a try block, the search for a matching handler continues in a dynamically surrounding try block.
- 7 A handler is considered active when initialization is complete for the formal parameter (if any) of the catch clause. [Note: the stack will have been unwound at that point. —end note] Also, an implicit handler is considered active when

std::terminate() or std::unexpected() is entered due to a throw. A handler is no longer considered active when the catch clause exits or when std::unexpected() exits after being entered due to a throw.

- The exception with the most recently activated handler that is still active is called the *currently handled exception*.
- If no matching handler is found, the function std::terminate() is called; whether or not the stack is unwound before this call to std::terminate() is implementation-defined (15.5.1).
- Referring to any non-static member or base class of an object in the handler for a function-try-block of a constructor or destructor for that object results in undefined behavior.
- 11 The fully constructed base classes and members of an object shall be destroyed before entering the handler of a functiontry-block of a constructor or destructor for that object. Similarly, if a delegating constructor for an object exits with an exception after the non-delegating constructor for that object has completed execution, the object's destructor shall be executed before entering the handler of a function-try-block of a constructor for that object. The base classes and nonvariant members of an object shall be destroyed before entering the handler of a function-try-block of a destructor for that object (12.4).
- The scope and lifetime of the parameters of a function or constructor extend into the handlers of a function-try-block.
- Exceptions thrown in destructors of objects with static storage duration or in constructors of namespace-scope objects are not caught by a function-try-block on main().
- 14 If a return statement appears in a handler of the *function-try-block* of a constructor, the program is ill-formed.
- The currently handled exception is rethrown if control reaches the end of a handler of the function-try-block of a constructor or destructor. Otherwise, a function returns when control reaches the end of a handler for the function-try-block (6.6.3). Flowing off the end of a function-try-block is equivalent to a return with no value; this results in undefined behavior in a value-returning function (6.6.3).
- When the exception-declaration specifies a class type, a copy constructor is used to initialize either the object declared in the exception-declaration or, if the exception-declaration does not specify a name, a temporary object of that type. The object shall not have an abstract class type. The object is destroyed when the handler exits, after the destruction of any automatic objects initialized within the handler. The copy constructor and destructor shall be accessible in the context of the handler. If the copy constructor and destructor are implicitly declared (12.8), such a use in the handler causes these functions to be implicitly defined; otherwise, the program shall provide a definition for these functions.
- The copy constructor and destructor associated with the object shall be accessible even if the copy operation is elided (12.8).
- When the handler declares a non-constant object, any changes to that object will not affect the temporary object that was initialized by execution of the throw-expression. When the handler declares a reference to a non-constant object, any changes to the referenced object are changes to the temporary object initialized when the throw-expression was executed and will have effect should that object be rethrown.

15.4 Exception specifications

[except.spec]

A function declaration lists exceptions that its function might directly or indirectly throw by using an exceptionspecification as a suffix of its declarator.

```
exception-specification:
      throw (type-id-listopt)
```

```
type-id-list:

type-id ...opt

type-id-list , type-id ...opt
```

2 An *exception-specification* shall appear only on a function declarator for a function type, pointer to function type, reference to function type, or pointer to member function type that is the top-level type of a declaration or definition, or on such a type appearing as a parameter or return type in a function declarator. An *exception-specification* shall not appear in a typedef declaration. [*Example*:

- end example] A type denoted in an exception-specification shall not denote an incomplete type. A type denoted in an exception-specification shall not denote a pointer or reference to an incomplete type, other than void*, const void*, volatile void*, or const volatile void*.
- If any declaration of a function has an *exception-specification*, all declarations, including the definition and an explicit specialization, of that function shall have an *exception-specification* with the same set of *type-ids*. If any declaration of a pointer to function, reference to function, or pointer to member function has an *exception-specification*, all occurrences of that declaration shall have an *exception-specification* with the same set of *type-ids*. In an explicit instantiation an *exception-specification* may be specified, but is not required. If an *exception-specification* is specified in an explicit instantiation directive, it shall have the same set of *type-ids* as other declarations of that function. A diagnostic is required only if the sets of *type-ids* are different within a single translation unit.
- If a virtual function has an *exception-specification*, all declarations, including the definition, of any function that overrides that virtual function in any derived class shall only allow exceptions that are allowed by the *exception-specification* of the base class virtual function. [*Example:*

The declaration of D::f is ill-formed because it allows all exceptions, whereas B::f allows only int and double. —end example] A similar restriction applies to assignment to and initialization of pointers to functions, pointers to member functions, and references to functions: the target entity shall allow at least the exceptions allowed by the source value in the assignment or initialization. [Example:

```
pf2 = pf1;
                          // error: pf2 is more restrictive
— end example ]
```

- 5 In such an assignment or initialization, exception-specifications on return types and parameter types shall match exactly. In other assignments or initializations, exception-specifications shall match exactly.
- Types shall not be defined in *exception-specifications*.
- An exception-specification can include the same type more than once and can include classes that are related by inheritance, even though doing so is redundant. An exception-specification can also include the class std::bad_exception (18.7.2.1).
- A function is said to allow an exception of type E if its exception-specification contains a type T for which a handler of type T would be a match (15.3) for an exception of type E.
- Whenever an exception is thrown and the search for a handler (15.3) encounters the outermost block of a function with an exception-specification, the function std::unexpected() is called (15.5.2) if the exception-specification does not allow the exception. [Example:

```
class X { };
class Y { };
class Z: public X { };
class W { };
void f() throw (X, Y) {
  int n = 0;
                                  // OK
  if (n) throw X();
 if (n) throw Z();
                                  // also OK
  throw W();
                                  // will call std::unexpected()
```

- end example]
- The function std::unexpected() may throw an exception that will satisfy the exception-specification for which it was invoked, and in this case the search for another handler will continue at the call of the function with this exceptionspecification (see 15.5.2), or it may call std::terminate().
- An implementation shall not reject an expression merely because when executed it throws or might throw an exception that the containing function does not allow. [Example:

```
extern void f() throw(X, Y);
void g() throw(X) {
                                 // OK
  f();
```

the call to f is well-formed even though when called, f might throw exception Y that g does not allow. —end example

A function with no exception-specification allows all exceptions. A function with an empty exception-specification, throw(), does not allow any exceptions.

- 13 An exception-specification is not considered part of a function's type.
- An implicitly declared special member function (clause 12) shall have an *exception-specification*. If f is an implicitly declared default constructor, copy constructor, destructor, or copy assignment operator, its implicit *exception-specification* specifies the *type-id* T if and only if T is allowed by the *exception-specification* of a function directly invoked by f's implicit definition; f shall allow all exceptions if any function it directly invokes allows all exceptions, and f shall allow no exceptions if every function it directly invokes allows no exceptions. [*Example*:

```
struct A {
   A();
   A(const A&) throw();
   ~A() throw(X);
};
struct B {
   B() throw();
   B(const B&) throw();
   ~B() throw(Y);
};
struct D : public A, public B {
      // Implicit declaration of D::D();
      // Implicit declaration of D::\timesD() throw(X,Y);
};
```

Furthermore, if $A::^A()$ or $B::^B()$ were virtual, $D::^D()$ would not be as restrictive as that of $A::^A$, and the program would be ill-formed since a function that overrides a virtual function from a base class shall have an *exception-specification* at least as restrictive as that in the base class. — *end example*]

In an exception-specification, a type-id followed by an ellipsis is a pack expansion (14.5.3).

15.5 Special functions

[except.special]

The exception handling mechanism relies on two functions, std::terminate() and std::unexpected(), for coping with errors related to the exception handling mechanism itself (18.7).

15.5.1 The std::terminate() function

[except.terminate]

- 1 In the following situations exception handling must be abandoned for less subtle error handling techniques:
 - when the exception handling mechanism, after completing evaluation of the expression to be thrown but before the exception is caught (15.1), calls a user function that exits via an uncaught exception, ¹³⁷⁾
 - when the exception handling mechanism cannot find a handler for a thrown exception (15.3), or
 - when the destruction of an object during stack unwinding (15.2) exits using an exception, or
 - when construction or destruction of a non-local object with static storage duration exits using an exception (3.6.2), or
 - when execution of a function registered with std::atexit exits using an exception (18.4), or

¹³⁷⁾ For example, if the object being thrown is of a class with a copy constructor, std::terminate() will be called if that copy constructor exits with an exception during a throw.

- when a *throw-expression* with no operand attempts to rethrow an exception and no exception is being handled (15.1), or
- when std::unexpected throws an exception which is not allowed by the previously violated *exception-specification*, and std::bad_exception is not included in that *exception-specification* (15.5.2), or
- when the implementation's default unexpected exception handler is called (18.7.2.2).
- In such cases, std::terminate() is called (18.7.3). In the situation where no matching handler is found, it is implementation-defined whether or not the stack is unwound before std::terminate() is called. In all other situations, the stack shall not be unwound before std::terminate() is called. An implementation is not permitted to finish stack unwinding prematurely based on a determination that the unwind process will eventually cause a call to std::terminate().

15.5.2 The std::unexpected() function

[except.unexpected]

- If a function with an *exception-specification* throws an exception that is not listed in the *exception-specification*, the function std::unexpected() is called (18.7.2) immediately after completing the stack unwinding for the former function
- The std::unexpected() function shall not return, but it can throw (or re-throw) an exception. If it throws a new exception which is allowed by the exception specification which previously was violated, then the search for another handler will continue at the call of the function whose exception specification was violated. If it throws or rethrows an exception that the *exception-specification* does not allow then the following happens: If the *exception-specification* does not include the class std::bad_exception (18.7.2.1) then the function std::terminate() is called, otherwise the thrown exception is replaced by an implementation-defined object of the type std::bad_exception and the search for another handler will continue at the call of the function whose *exception-specification* was violated.
- Thus, an *exception-specification* guarantees that only the listed exceptions will be thrown. If the *exception-specification* includes the type std::bad_exception then any exception not on the list may be replaced by std::bad_exception within the function std::unexpected().

15.5.3 The std::uncaught_exception() function

[except.uncaught]

The function std::uncaught_exception() returns true after completing evaluation of the object to be thrown until completing the initialization of the *exception-declaration* in the matching handler (18.7.4). This includes stack unwinding. If the exception is rethrown (15.1), std::uncaught_exception() returns true from the point of rethrow until the rethrown exception is caught again.

15.6 Exceptions and access

[except.access]

- If the *exception-declaration* in a catch clause has class type, and the function in which the catch clause occurs does not have access to the destructor of that class, the program is ill-formed.
- 2 An object can be thrown if it can be copied and destroyed in the context of the function in which the throw-expression occurs.

Chapter 16 Preprocessing directives

[cpp]

A preprocessing directive consists of a sequence of preprocessing tokens. The first token in the sequence is a # preprocessing token that (at the start of translation phase 4) is either the first character in the source file (optionally after white space containing no new-line characters) or that follows white space containing at least one new-line character. The last token in the sequence is the first new-line character that follows the first token in the sequence. A new-line character ends the preprocessing directive even if it occurs within what would otherwise be an invocation of a function-like macro.

```
preprocessing-file:
       group<sub>opt</sub>
group:
       group-part
       group group-part
group-part:
       if-section
       control-line
       text-line
       # non-directive
if-section:
       if-group elif-groups_{opt} else-group_{opt} endif-line
if-group:
       # if
                            constant-expression new-line group<sub>opt</sub>
       # ifdef
                            identifier new-line groupopt
       # ifndef
                            identifier new-line groupopt
elif-groups:
       elif-group
       elif-groups elif-group
elif-group:
       # elif
                            constant-expression new-line group<sub>opt</sub>
else-group:
       # else
                            new-line group<sub>opt</sub>
endif-line:
                            new-line
       # endif
```

¹³⁸⁾ Thus, preprocessing directives are commonly called "lines." These "lines" have no other syntactic significance, as all white space is equivalent except in certain situations during preprocessing (see the # character string literal creation operator in 16.3.2, for example).

```
control-line:
       # include
                          pp-tokens new-line
       # define
                          identifier replacement-list new-line
                          identifier lparen identifier-list<sub>opt</sub> ) replacement-list new-line
       # define
                          identifier lparen . . . ) replacement-list new-line
       # define
                          identifier lparen identifier-list, . . . ) replacement-list new-line
       # define
                          identifier new-line
       # undef
                          pp-tokens new-line
      # line
       # error
                         pp-tokensopt new-line
       # pragma
                         pp-tokensopt new-line
       # new-line
text-line:
      pp-tokens<sub>opt</sub> new-line
non-directive:
      pp-tokensopt new-line
lparen:
       a ( character not immediately preceded by white-space
identifier-list:
      identifier
      identifier-list, identifier
replacement-list:
      pp-tokens<sub>opt</sub>
pp-tokens:
      preprocessing-token
      pp-tokens preprocessing-token
new-line:
       the new-line character
```

- 2 A text line shall not begin with a # preprocessing token. A non-directive shall not begin with any of the directive names appearing in the syntax.
- 3 When in a group that is skipped (16.1), the directive syntax is relaxed to allow any sequence of preprocessing tokens to occur between the directive name and the following new-line character.
- 4 The only white-space characters that shall appear between preprocessing tokens within a preprocessing directive (from just after the introducing # preprocessing token through just before the terminating new-line character) are space and horizontal-tab (including spaces that have replaced comments or possibly other white-space characters in translation phase 3).
- The implementation can process and skip sections of source files conditionally, include other source files, and replace macros. These capabilities are called *preprocessing*, because conceptually they occur before translation of the resulting translation unit.
- 6 The preprocessing tokens within a preprocessing directive are not subject to macro expansion unless otherwise stated.

```
[Example: In:

#define EMPTY

EMPTY # include <file.h>
```

the sequence of preprocessing tokens on the second line is *not* a preprocessing directive, because it does not begin with a # at the start of translation phase 4, even though it will do so after the macro EMTPY has been replaced. — *end example*]

16.1 Conditional inclusion

[cpp.cond]

The expression that controls conditional inclusion shall be an integral constant expression except that: it shall not contain a cast; identifiers (including those lexically identical to keywords) are interpreted as described below; ¹³⁹⁾ and it may contain unary operator expressions of the form

```
defined identifier
or
defined (identifier)
```

which evaluate to 1 if the identifier is currently defined as a macro name (that is, if it is predefined or if it has been the subject of a #define preprocessing directive without an intervening #undef directive with the same subject identifier), 0 if it is not.

- 2 Each preprocessing token that remains after all macro replacements have occurred shall be in the lexical form of a token (2.6).
- 3 Preprocessing directives of the forms
 - # if constant-expression new-line group_{opt}
 # elif constant-expression new-line group_{opt}

check whether the controlling constant expression evaluates to nonzero.

Prior to evaluation, macro invocations in the list of preprocessing tokens that will become the controlling constant expression are replaced (except for those macro names modified by the defined unary operator), just as in normal text. If the token defined is generated as a result of this replacement process or use of the defined unary operator does not match one of the two specified forms prior to macro replacement, the behavior is undefined. After all replacements due to macro expansion and the defined unary operator have been performed, all remaining identifiers and keywords ¹⁴⁰, except for true and false, are replaced with the pp-number 0, and then each preprocessing token is converted into a token. The resulting tokens comprise the controlling constant expression which is evaluated according to the rules of 5.19 using arithmetic that has at least the ranges specified in 18.2, except that all signed and unsigned integer types act as if they have the same representation as, respectively, intmax_t or uintmax_t (18.3.2). This includes interpreting character literals, which may involve converting escape sequences into execution character set members. Whether the numeric value for these character literals matches the value obtained when an identical character literal occurs in an expression (other than within a #if or #elif directive) is implementation-defined. Each subexpression with type bool is subjected to integral promotion before processing continues.

```
#if 'z' - 'a' == 25
if ('z' - 'a' == 25)
```

¹³⁹⁾ Because the controlling constant expression is evaluated during translation phase 4, all identifiers either are or are not macro names — there simply are no keywords, enumeration constants, and so on.

¹⁴⁰⁾ An alternative token (2.5) is not an identifier, even when its spelling consists entirely of letters and underscores. Therefore it is not subject to this replacement.

¹⁴¹⁾ Thus, the constant expression in the following #if directive and if statement is not guaranteed to evaluate to the same value in these two contexts.

- 5 Preprocessing directives of the forms
 - # ifdef identifier new-line group_{opt}
 # ifndef identifier new-line group_{opt}

check whether the identifier is or is not currently defined as a macro name. Their conditions are equivalent to #if defined *identifier* and #if !defined *identifier* respectively.

6 Each directive's condition is checked in order. If it evaluates to false (zero), the group that it controls is skipped: directives are processed only through the name that determines the directive in order to keep track of the level of nested conditionals; the rest of the directives' preprocessing tokens are ignored, as are the other preprocessing tokens in the group. Only the first group whose control condition evaluates to true (nonzero) is processed. If none of the conditions evaluates to true, and there is a #else directive, the group controlled by the #else is processed; lacking a #else directive, all the groups until the #endif are skipped. 142)

16.2 Source file inclusion [cpp.include]

- A #include directive shall identify a header or source file that can be processed by the implementation.
- 2 A preprocessing directive of the form
 - # include < h-char-sequence> new-line

searches a sequence of implementation-defined places for a header identified uniquely by the specified sequence between the < and > delimiters, and causes the replacement of that directive by the entire contents of the header. How the places are specified or the header identified is implementation-defined.

- 3 A preprocessing directive of the form
 - # include " q-char-sequence" new-line

causes the replacement of that directive by the entire contents of the source file identified by the specified sequence between the "delimiters. The named source file is searched for in an implementation-defined manner. If this search is not supported, or if the search fails, the directive is reprocessed as if it read

include < h-char-sequence> new-line

with the identical contained sequence (including > characters, if any) from the original directive.

- 4 A preprocessing directive of the form
 - # include pp-tokens new-line

(that does not match one of the two previous forms) is permitted. The preprocessing tokens after include in the directive are processed just as in normal text (each identifier currently defined as a macro name is replaced by its replacement list of preprocessing tokens). If the directive resulting after all replacements does not match one of the two previous forms, the behavior is undefined. The method by which a sequence of preprocessing tokens between a < and a > preprocessing token pair or a pair of " characters is combined into a single header name preprocessing token is implementation-defined.

¹⁴²⁾ As indicated by the syntax, a preprocessing token shall not follow a #else or #endif directive before the terminating new-line character. However, comments may appear anywhere in a source file, including within a preprocessing directive.

¹⁴³⁾ Note that adjacent string literals are not concatenated into a single string literal (see the translation phases in 2.1); thus, an expansion that results in two string literals is an invalid directive.

- The implementation provides unique mappings for sequences consisting of one or more *nondigits* or *digits* (2.10) followed by a period (.) and a single *nondigit*. The first character shall not be a *digit*. The implementation may ignore the distinctions of alphabetical case.
- 6 A #include preprocessing directive may appear in a source file that has been read because of a #include directive in another file, up to an implementation-defined nesting limit.

[*Note:* Although an implementation may provide a mechanism for making arbitrary source files available to the < > search, in general programmers should use the < > form for headers provided with the implementation, and the " " form for sources outside the control of the implementation. For instance:

16.3 Macro replacement

[cpp.replace]

- 1 Two replacement lists are identical if and only if the preprocessing tokens in both have the same number, ordering, spelling, and white-space separation, where all white-space separations are considered identical.
- An identifier currently defined as an *object-like* macro may be redefined by another #define preprocessing directive provided that the second definition is an object-like macro definition and the two replacement lists are identical, otherwise the program is ill-formed. Likewise, an identifier currently defined as a *function-like* macro may be redefined by another #define preprocessing directive provided that the second definition is a function-like macro definition that has the same number and spelling of parameters, and the two replacement lists are identical, otherwise the program is ill-formed.
- 3 There shall be white-space between the identifier and the replacement list in the definition of an object-like macro.
- 4 If the identifier-list in the macro definition does not end with an ellipsis, the number of arguments (including those arguments consisting of no preprocessing tokens) in an invocation of a function-like macro shall equal the number of parameters in the macro definition. Otherwise, there shall be more arguments in the invocation than there are parameters in the macro definition (excluding the . . .). There shall exist a) preprocessing token that terminates the invocation.
- 5 The identifier _ _ VA_ARGS _ _ shall occur only in the replacement-list of a function-like macro that uses the ellipsis notation in the parameters.

- 6 A parameter identifier in a function-like macro shall be uniquely declared within its scope.
- The identifier immediately following the define is called the *macro name*. There is one name space for macro names. Any white-space characters preceding or following the replacement list of preprocessing tokens are not considered part of the replacement list for either form of macro.
- 8 If a # preprocessing token, followed by an identifier, occurs lexically at the point at which a preprocessing directive could begin, the identifier is not subject to macro replacement.
- 9 A preprocessing directive of the form
 - # define identifier replacement-list new-line

defines an *object-like macro* that causes each subsequent instance of the macro name¹⁴⁴⁾ to be replaced by the replacement list of preprocessing tokens that constitute the remainder of the directive.¹⁴⁵⁾ The replacement list is then rescanned for more macro names as specified below.

- 10 A preprocessing directive of the form
 - # define identifier lparen identifier-list $_{opt}$) replacement-list new-line
 - # define identifier lparen ...) replacement-list new-line
 - # define identifier lparen identifier-list, ...) replacement-list new-line

defines a *function-like macro* with parameters, similar syntactically to a function call. The parameters are specified by the optional list of identifiers, whose scope extends from their declaration in the identifier list until the new-line character that terminates the #define preprocessing directive. Each subsequent instance of the function-like macro name followed by a (as the next preprocessing token introduces the sequence of preprocessing tokens that is replaced by the replacement list in the definition (an invocation of the macro). The replaced sequence of preprocessing tokens is terminated by the matching) preprocessing token, skipping intervening matched pairs of left and right parenthesis preprocessing tokens. Within the sequence of preprocessing tokens making up an invocation of a function-like macro, new-line is considered a normal white-space character.

- The sequence of preprocessing tokens bounded by the outside-most matching parentheses forms the list of arguments for the function-like macro. The individual arguments within the list are separated by comma preprocessing tokens, but comma preprocessing tokens between matching inner parentheses do not separate arguments. If (before argument substitution) any argument consists of no preprocessing tokens, the behavior is undefined. If there are sequences of preprocessing tokens within the list of arguments that would otherwise act as preprocessing directives, the behavior is undefined.
- If there is a ... in the identifier-list in the macro definition, then the trailing arguments, including any separating comma preprocessing tokens, are merged to form a single item: the variable arguments. The number of arguments so combined is such that, following merger, the number of arguments is one more than the number of parameters in the macro definition (excluding the ...).

16.3.1 Argument substitution

[cpp.subst]

After the arguments for the invocation of a function-like macro have been identified, argument substitution takes place.

¹⁴⁴⁾ Since, by macro-replacement time, all character literals and string literals are preprocessing tokens, not sequences possibly containing identifier-like subsequences (see 2.1.1.2, translation phases), they are never scanned for macro names or parameters.

¹⁴⁵⁾ An alternative token (2.5) is not an identifier, even when its spelling consists entirely of letters and underscores. Therefore it is not possible to define a macro whose name is the same as that of an alternative token.

A parameter in the replacement list, unless preceded by a # or ## preprocessing token or followed by a ## preprocessing token (see below), is replaced by the corresponding argument after all macros contained therein have been expanded. Before being substituted, each argument's preprocessing tokens are completely macro replaced as if they formed the rest of the preprocessing file; no other preprocessing tokens are available.

An identifier _ _ VA_ARGS _ _ that occurs in the replacement list shall be treated as if it were a paremeter, and the variable arguments shall form the preprocessing tokens used to replace it.

16.3.2 The # operator [cpp.stringize]

- 1 Each # preprocessing token in the replacement list for a function-like macro shall be followed by a parameter as the next preprocessing token in the replacement list.
- If, in the replacement list, a parameter is immediately preceded by a # preprocessing token, both are replaced by a single character string literal preprocessing token that contains the spelling of the preprocessing token sequence for the corresponding argument. Each occurrence of white space between the argument's preprocessing tokens becomes a single space character in the character string literal. White space before the first preprocessing token and after the last preprocessing token comprising the argument is deleted. Otherwise, the original spelling of each preprocessing token in the argument is retained in the character string literal, except for special handling for producing the spelling of string literals and character literals: a \ character is inserted before each " and \ character of a character literal or string literal (including the delimiting " characters). If the replacement that results is not a valid character string literal, the behavior is undefined. The character string literal corresponding to an empty argument is "". The order of evaluation of # and ## operators is unspecified.

16.3.3 The ## operator [cpp.concat]

- A ## preprocessing token shall not occur at the beginning or at the end of a replacement list for either form of macro definition.
- 2 If, in the replacement list of a function-like macro, a parameter is immediately preceded or followed by a ## preprocessing token, the parameter is replaced by the corresponding argument's preprocessing token sequence; however, if an argument consists of no preprocessing tokens, the parameter is replaced by a placemarker preprocessing token instead. 146)
- For both object-like and function-like macro invocations, before the replacement list is reexamined for more macro names to replace, each instance of a ## preprocessing token in the replacement list (not from an argument) is deleted and the preceding preprocessing token is concatenated with the following preprocessing token. Placemarker preprocessing tokens are handled specially; concatenation of two placemarkers results in a single placemarker preprocessing token, and concatenation of a placemarker with a non-placemarker preprocessing token results in the non-placemarker preprocessing token. If the result is not a valid preprocessing token, the behavior is undefined. The resulting token is available for further macro replacement. The order of evaluation of ## operators is unspecified.

[Example: In the following fragment:

¹⁴⁶⁾Placemarker preprocessing tokens do not appear in the syntax because they are temporary entities that exist only within translation phase 4.

```
// char p[] = "x ## y";
```

The expansion produces, at various stages:

```
join(x, y)
in_between(x hash_hash y)
in_between(x ## y)
mkstr(x ## y)
"x ## y"
```

In other words, expanding hash_hash produces a new token, consisting of two adjacent sharp signs, but this new token is not the ## operator. —end example]

16.3.4 Rescanning and further replacement

[cpp.rescan]

- After all parameters in the replacement list have been substituted and # and ## processing has taken place, all placemarker preprocessing tokens are removed. Then the resulting preprocessing token sequence is rescanned, along with all subsequent preprocessing tokens of the source file, for more macro names to replace.
- If the name of the macro being replaced is found during this scan of the replacement list (not including the rest of the source file's preprocessing tokens), it is not replaced. Furthermore, if any nested replacements encounter the name of the macro being replaced, it is not replaced. These nonreplaced macro name preprocessing tokens are no longer available for further replacement even if they are later (re)examined in contexts in which that macro name preprocessing token would otherwise have been replaced.
- The resulting completely macro-replaced preprocessing token sequence is not processed as a preprocessing directive even if it resembles one, but all pragma unary operator expressions within it are then processed as specified in 16.9 below.

16.3.5 Scope of macro definitions

[cpp.scope]

- A macro definition lasts (independent of block structure) until a corresponding #undef directive is encountered or (if none is encountered) until the end of the translation unit. Macro definitions have no significance after translation phase 4
- 2 A preprocessing directive of the form
 - # undef identifier new-line

causes the specified identifier no longer to be defined as a macro name. It is ignored if the specified identifier is not currently defined as a macro name.

3 [Note: The simplest use of this facility is to define a "manifest constant," as in

```
#define TABSIZE 100
int table[TABSIZE];
```

4 The following defines a function-like macro whose value is the maximum of its arguments. It has the advantages of working for any compatible types of the arguments and of generating in-line code without the overhead of function calling. It has the disadvantages of evaluating one or the other of its arguments a second time (including side effects) and generating more code than a function if invoked several times. It also cannot have its address taken, as it has none.

```
#define max(a, b) ((a) > (b) ? (a) : (b))
```

The parentheses ensure that the arguments and the resulting expression are bound properly.

5 To illustrate the rules for redefinition and reexamination, the sequence

```
#define x
                  f(x * (a))
  #define f(a)
  #undef x
                  2
  #define x
  #define g
                z[0]
  #define z
                 g(\sim
  #define h
 #define m(a)
                 a(w)
  #define w
                 0,1
 #define t(a)
 #define p()
                 int
 #define q(x)
                  х
 #define r(x,y) x ## y
  #define str(x) # x
 f(y+1) + f(f(z)) \% t(t(g)(0) + t)(1);
 g(x+(3,4)-w) \mid h = 5) \& m
      (f)^m(m);
 p() i[q()] = { q(1), r(2,3), r(4,), r(,5), r(,) };
 char c[2][6] = { str(hello), str() };
results in
 f(2 * (y+1)) + f(2 * (f(2 * (z[0])))) % f(2 * (0)) + t(1);
 f(2 * (2+(3,4)-0,1)) | f(2 * (\sim5)) & f(2 * (0,1))^m(0,1);
 int i[] = { 1, 23, 4, 5, };
 char c[2][6] = { "hello", "" };
```

6 To illustrate the rules for creating character string literals and concatenating tokens, the sequence

```
#define str(s)
                    # s
#define xstr(s)
                    str(s)
#define debug(s, t) printf("x" # s "= %d, x" # t "= %s", \
               x ## s, x ## t)
#define INCFILE(n) vers ## n /* from previous #include example */
#define glue(a, b) a ## b
#define xglue(a, b) glue(a, b)
#define HIGHLOW
                 "hello"
#define LOW
                   LOW ", world"
debug(1, 2);
fputs(str(strncmp("abc\0d", "abc", '\4')  // this goes away
    == 0) str(: @\n), s);
#include xstr(INCFILE(2).h)
glue(HIGH, LOW);
xglue(HIGH, LOW)
```

results in

Draft

```
printf("x" "1" "= %d, x" "2" "= %s", x1, x2);
      fputs("strncmp(\"abc\\0d\", \"abc\\", ^1\4') == 0" ": ^1\n", s);
      #include "vers2.h"
                              (after macro replacement, before file access)
      "hello";
      "hello" ", world"
    or, after concatenation of the character string literals,
      printf("x1= %d, x2= %s", x1, x2);
      fputs("strncmp(\"abc\\0d\", \"abc\\", ^{\prime}\4') == 0: ^{\circ}\n", s);
      #include "vers2.h"
                              (after macro replacement, before file access)
      "hello";
      "hello, world"
    Space around the # and ## tokens in the macro definition is optional.
7 To illustrate the rules for placemarker preprocessing tokens, the sequence
      #define t(x,y.z) x ## y ## z
      int j[] = \{ t(1,2,3), t(,4,5), t(6,\{,\}7), t(8,9,), \}
        t(10,\{,\}), t(,11,), t(,\{,\}12), t(,\{,\}) \};
    results in
      int j[] = \{ 123, 45, 67, 89, \}
        10, 11, 12, };
8 To demonstrate the redefinition rules, the following sequence is valid.
      #define OBJ_LIKE
                              (1-1)
      #define OBJ_LIKE
                              /* white space */(1-1)/* other */
      #define FTN_LIKE(a) ( a )
      #define FTN_LIKE( a )(
                                   /* note the white space */\
                       a /* other stuff on this line
                        */ )
9 But the following redefinitions are invalid:
      #define OBJ_LIKE
                            (0)
                                    // different token sequence
                            (1 - 1) // different white space
      #define OBJ_LIKE
      #define FTN_LIKE(b) ( a ) // different parameter usage
      #define FTN_LIKE(b) ( b ) // different parameter spelling
    — end note]
10 Finally, to show the variable argument list macro facilities:
      #define debug(...) fprintf(stderr, __VA_ARGS__)
      #define showlist(...) puts(#__VA_ARGS__)
      #define report(test, ...) ((test) ? puts(#test) : printf(__VA_ARGS__))
      debug("Flag");
      debug("X = %d\textbackslash{}n", x);
      showlist(The first, second, and third items.);
      report(x>y, "x is %d but y is \%d", x, y);
```

results in

```
fprintf(stderr, "Flag" );
fprintf(stderr, "X = %d\textbackslash{}n", x );
puts( "The first, second, and third items." );
((x>y) ? puts("x>y") : printf("x is %d but y is %d", x, y));
```

16.4 Line control [cpp.line]

- The string literal of a #line directive, if present, shall be a character string literal.
- The *line number* of the current source line is one greater than the number of new-line characters read or introduced in translation phase 1 (2.1) while processing the source file to the current token.
- 3 A preprocessing directive of the form
 - # line digit-sequence new-line

causes the implementation to behave as if the following sequence of source lines begins with a source line that has a line number as specified by the digit sequence (interpreted as a decimal integer). If the digit sequence specifies zero or a number greater than 2147483647, the behavior is undefined.

- 4 A preprocessing directive of the form
 - # line digit-sequence " s-char-sequence_{opt} " new-line

sets the line number similarly and changes the presumed name of the source file to be the contents of the character string literal.

- 5 A preprocessing directive of the form
 - # line pp-tokens new-line

(that does not match one of the two previous forms) is permitted. The preprocessing tokens after line on the directive are processed just as in normal text (each identifier currently defined as a macro name is replaced by its replacement list of preprocessing tokens). If the directive resulting after all replacements does not match one of the two previous forms, the behavior is undefined; otherwise, the result is processed as appropriate.

16.5 Error directive [cpp.error]

- A preprocessing directive of the form
 - # error pp-tokens_{opt} new-line

causes the implementation to produce a diagnostic message that includes the specified sequence of preprocessing tokens, and renders the program ill-formed.

16.6 Pragma directive [cpp.pragma]

- 1 A preprocessing directive of the form
 - # pragma pp-tokensopt new-line

causes the implementation to behave in an implementation-defined manner. The behavior might cause translation to fail or cause the translator or the resulting program to behave in a non-conforming manner. Any pragma that is not recognized by the implementation is ignored.

16.7 Null directive [cpp.null]

A preprocessing directive of the form

new-line

has no effect.

16.8 Predefined macro names

[cpp.predefined]

- The following macro names shall be defined by the implementation:
 - __cplusplus

The name _ _ cplusplus is defined to the value [tbd] when compiling a C++ translation unit. 147)

_ _ DATE _ _

The date of translation of the source file (a character string literal of the form "Mmm dd yyyy", where the names of the months are the same as those generated by the asctime function, and the first character of dd is a space character if the value is less than 10). If the date of translation is not available, an implementation-defined valid date is supplied.

__FILE__

The presumed name of the source file (a character string literal).

__LINE__

The line number of the current source line (a decimal constant).

__STDC_HOSTED__

The integer constant 1 if the implementation is a hosted implementation or the integer constant 0 if it is not.

__TIME__

The time of translation of the source file (a character string literal of the form "hh:mm:ss" as in the time generated by the asctime function). If the time of translation is not available, an implementation-defined valid time is

- 2 The following macro names are conditionally defined by the implementation:
 - __STDC__

Whether _ _ STDC _ _ is predefined and if so, what its value is, are implementation-defined.

__STDC_VERSION__

Whether _ STDC_VERSION _ is predefined and if so, what its value is, are implementation-defined.

__STDC_ISO_10646__

An integer constant of the form yyyymmL (for example, 199712L), intended to indicate that values of type wchar_t are the coded representations of the characters defined by ISO/IEC 10646, along with all amendments and technical corrigenda as of the specified year and month.

¹⁴⁷⁾ It is intended that future versions of this standard will replace the value of this macro with a greater value. Non-conforming compilers should use a value with at most five decimal digits.

- The values of the predefined macros (except for _ LINE _ and _ FILE _) remain constant throughout the translation unit.
- 4 If any of the pre-defined macro names in this subclause, or the identifier defined, is the subject of a #define or a #undef preprocessing directive, the behavior is undefined. Any other predefined macro names shall begin with a leading underscore followed by an uppercase letter or a second underscore.

16.9 Pragma operator [cpp.pragma.op]

A unary operator expression of the form:

```
_Pragma ( string-literal )
```

is processed as follows: The string literal is *destringized* by deleting the L prefix, if present, deleting the leading and trailing double-quotes, replacing each escape sequence \" by a double-quote, and replacing each escape sequence \\ by a single backslash. The resulting sequence of characters is processed through translation phase 3 to produce preprocessing tokens that are executed as if they were the *pp-tokens* in a pragma directive. The original four preprocessing tokens in the unary operator expression are removed.

[Example:

```
#pragma listing on "..\listing.dir"
can also be expressed as:
   _Pragma ( listing on "\"..\\listing.dir\"" )
```

The latter form is processed in the same way whether it appears literally as shown, or results from macro replacement, as in:

```
#define LISTING(x) PRAGMA(listing on #x)
#define PRAGMA(x) _Pragma(#x)

LISTING( ..\listing.dir )

— end example]
```

Chapter 17 Library introduction

[library]

- 1 This clause describes the contents of the *C++ Standard Library*, how a well-formed *C++* program makes use of the library, and how a conforming implementation may provide the entities in the library.
- 2 The C++ Standard Library provides an extensible framework, and contains components for: language support, diagnostics, general utilities, strings, locales, containers, iterators, algorithms, numerics, and input/output. The language support components are required by certain parts of the C++ language, such as memory allocation (5.3.4, 5.3.5) and exception processing (clause 15).
- 3 The general utilities include components used by other library elements, such as a predefined storage allocator for dynamic storage management (3.7.3). The diagnostics components provide a consistent framework for reporting errors in a C++ program, including predefined exception classes.
- 4 The strings components provide support for manipulating text represented as sequences of type char, sequences of type char16_t, sequences of type char32_t, sequences of type wchar_t, or sequences of any other "character-like" type. The localization components extend internationalization support for such text processing.
- 5 The containers, iterators, and algorithms provide a C++ program with access to a subset of the most widely used algorithms and data structures.
- 6 Numeric algorithms and the complex number components extend support for numeric processing. The valarray components provide support for *n*-at-a-time processing, potentially implemented as parallel operations on platforms that support such processing.
- 7 The iostreams components are the primary mechanism for C++ program input/output. They can be used with other elements of the library, particularly strings, locales, and iterators.
- 8 The atomic components allow more fine-grained concurrent access to shared data than is possible with locks.
- 9 This library also makes available the facilities of the Standard C library, suitably adjusted to ensure static type safety.
- The descriptions of many library functions rely on the Standard C99 Library for the signatures and semantics of those functions. In all such cases, any use of the restrict qualifier shall be omitted.
- The following subclauses describe the definitions (17.1), and method of description (17.3) for the library. Clause 17.4, and clauses 18 through 27, and Annex D specify the contents of the library, and library requirements and constraints on both well-formed C++ programs and conforming implementations.

17.1 Definitions [definitions]

17.1.1 [defns.arbitrary.stream]

arbitrary-positional stream

a stream (described in clause 27) that can seek to any integral position within the length of the stream. Every arbitrary-positional stream is also a repositional stream ().

17.1.2 [defns.blocked]

blocked thread

a thread that is waiting for some condition (other than the availability of a processor) to be satisfied before it can continue execution. As a verb, to block is to place a thread in the blocked state, and to unblock is to place a thread in the unblocked state.

17.1.3 [defns.character]

character

in clauses 21, 22, and 27, means any object which, when treated sequentially, can represent text. The term does not only mean char, char16_t, char32_t, and wchar_t objects, but any value that can be represented by a type that provides the definitions specified in these clauses.

17.1.4 [defns.character.container]

character container type

a class or a type used to represent a *character*. It is used for one of the template parameters of the string and iostream class templates. A character container type shall be a POD (3.9) type.

17.1.5 [defns.comparison]

comparison function

an operator function (13.5) for any of the equality (5.10) or relational (5.9) operators.

17.1.6 [defns.component]

component

a group of library entities directly related as members, parameters, or return types. For example, the class template basic_string and the non-member function templates that operate on strings are referred to as the *string component*.

17.1.7 [defns.deadlock]

deadlock

two or more threads are unable to continue execution because each is blocked waiting for one or more of the others to satisfy some condition.

17.1.8 [defns.default.behavior]

default behavior

a description of *replacement function* and *handler function* semantics. Any specific behavior provided by the implementation, within the scope of the *required behavior*.

¹⁴⁸⁾This definition is taken from POSIX.

17.1.9 [defns.handler]

handler function

a *non-reserved function* whose definition may be provided by a C++ program. A C++ program may designate a handler function at various points in its execution, by supplying a pointer to the function when calling any of the library functions that install handler functions (clause 18).

17.1.10 iostream class templates

[defns.iostream.templates]

templates, defined in clause 27, that take two template arguments: charT and traits. The argument charT is a character container class, and the argument traits is a class which defines additional characteristics and functions of the character type represented by charT necessary to implement the iostream class templates.

17.1.11 [defns.modifier]

modifier function

a class member function (9.3), other than constructors, assignment, or destructor, that alters the state of an object of the class.

17.1.12 [defns.obj.state]

object state

the current value of all non-static class members of an object (9.2). The state of an object can be obtained by using one or more *observer functions*.

17.1.13 [defns.ntcts]

NTCTS

a sequence of values that have *character type*, that precede the terminating null character type value charT().

17.1.14 [defns.narrow.iostream]

narrow-oriented iostream classes

the instantiations of the iostream class templates on the character container class char and the default value of the traits parameter. The traditional iostream classes are regarded as the narrow-oriented iostream classes (27.3.1).

17.1.15 [defns.observer]

observer function

a class member function (9.3) that accesses the state of an object of the class, but does not alter that state. Observer functions are specified as const member functions (9.3.2).

17.1.16 [defns.replacement]

replacement function

a *non-reserved function* whose definition is provided by a C++ program. Only one definition for such a function is in effect for the duration of the program's execution, as the result of creating the program (2.1) and resolving the definitions of all translation units (3.5).

17.2 Additional definitions Library introduction

[defns.repositional.stream]

406

repositional stream

17.1.17

a stream (described in clause 27) that can seek only to a position that was previously encountered.

17.1.18 required behavior

[defns.required.behavior]

a description of *replacement function* and *handler function* semantics, applicable to both the behavior provided by the implementation and the behavior that shall be provided by any function definition in the program. If a function defined in a C++ program fails to meet the required behavior when it executes, the behavior is undefined.

17.1.19 [defns.reserved.function]

reserved function

a function, specified as part of the C++ Standard Library, that must be defined by the implementation. If a C++ program provides a definition for any reserved function, the results are undefined.

17.1.20 [defns.stable]

stable algorithm

an algorithm that preserves, as appropriate to the particular algorithm, the order of elements.

- For the *sort* algorithms the relative order of equivalent elements is preserved.
- For the *remove* algorithms the relative order of the elements that are not removed is preserved.
- For the *merge* algorithms, for equivalent elements in the original two ranges, the elements from the first range precede the elements from the second range.

17.1.21 [defns.traits]

traits class

a class that encapsulates a set of types and functions necessary for class templates and function templates to manipulate objects of types for which they are instantiated. Traits classes defined in clauses 21, 22 and 27 are *character traits*, which provide the character handling support needed by the string and iostream classes.

17.1.22 [defns.wide.iostream]

wide-oriented iostream classes

the instantiations of the iostream class templates on the character container class wchar_t and the default value of the traits parameter (27.3.2).

17.2 Additional definitions

1.3 defines additional terms used elsewhere in this International Standard.

17.3 Method of description (Informative)

[description]

[defns.additional]

1 17.3 describes the conventions used to describe the C++ Standard Library. It describes the structures of the normative

clauses 18 through 27 (17.3.1), Annex D and other editorial conventions (17.3.2).

17.3.1 Structure of each subclause

[structure]

1 17.4.1 provides a summary of the C++ Standard library's contents. Other Library clauses provide detailed specifications for each of the components in the library, as shown in Table 12.

Table 12: Library Categories

Clause	Category
18	Language support
19	Diagnostics
20	General utilities
21	Strings
22	Localization
23	Containers
24	Iterators
25	Algorithms
26	Numerics
27	Input/output
28	Regular expressions

- 2 Each Library clause contains the following elements, as applicable: 149)
 - Summary
 - Requirements
 - Detailed specifications
 - References to the Standard C library

17.3.1.1 Summary [structure.summary]

- The Summary provides a synopsis of the category, and introduces the first-level subclauses. Each subclause also provides a summary, listing the headers specified in the subclause and the library entities provided in each header.
- 2 Paragraphs labelled "Note(s):" or "Example(s):" are informative, other paragraphs are normative.
- 3 The summary and the detailed specifications are presented in the order:
 - Macros
 - Values
 - Types
 - Classes

¹⁴⁹⁾ To save space, items that do not apply to a clause are omitted. For example, if a clause does not specify any requirements, there will be no "Requirements" subclause.

- Functions
- Objects

17.3.1.2 Requirements

[structure.requirements]

- The library can be extended by a C++ program. Each clause, as applicable, describes the requirements that such extensions must meet. Such extensions are generally one of the following:
 - Template arguments
 - Derived classes
 - Containers, iterators, and/or algorithms that meet an interface convention
- The string and iostreams components use an explicit representation of operations required of template arguments. They use a class template char_traits to define these constraints.
- Interface convention requirements are stated as generally as possible. Instead of stating "class X has to define a member function operator++()," the interface requires "for any object x of class X, ++x is defined." That is, whether the operator is a member is unspecified.
- Requirements are stated in terms of well-defined expressions, which define valid terms of the types that satisfy the requirements. For every set of requirements there is a table that specifies an initial set of the valid expressions and their semantics (20.1.2, 23.1, 24.1). Any generic algorithm (clause 25) that uses the requirements is described in terms of the valid expressions for its formal type parameters.
- Template argument requirements are sometimes referenced by name. See 17.3.2.1.
- In some cases the semantic requirements are presented as C++ code. Such code is intended as a specification of equivalence of a construct to another construct, not necessarily as the way the construct must be implemented. 150)

17.3.1.3 Specifications

[structure.specifications]

- The detailed specifications each contain the following elements: 151)
 - Name and brief description
 - Synopsis (class definition or function prototype, as appropriate)
 - Restrictions on template arguments, if any
 - Description of class invariants
 - Description of function semantics
- 2 Descriptions of class member functions follow the order (as appropriate): 152)
 - Constructor(s) and destructor

¹⁵⁰⁾ Although in some cases the code given is unambiguously the optimum implementation.

¹⁵¹⁾ The form of these specifications was designed to follow the conventions established by existing C++ library vendors.

¹⁵²⁾ To save space, items that do not apply to a class are omitted. For example, if a class does not specify any comparison functions, there will be no "Comparison functions" subclause.

- Copying & assignment functions
- Comparison functions
- Modifier functions
- Observer functions
- Operators and other non-member functions
- 3 Descriptions of function semantics contain the following elements (as appropriate): 153)
 - Requires: the preconditions for calling the function
 - *Effects:* the actions performed by the function
 - *Postconditions:* the observable results established by the function
 - Returns: a description of the value(s) returned by the function
 - Throws: any exceptions thrown by the function, and the conditions that would cause the exception
 - Complexity: the time and/or space complexity of the function
 - Remarks: additional semantic constraints on the function
- 4 For non-reserved replacement and handler functions, clause 18 specifies two behaviors for the functions in question: their required and default behavior. The *default behavior* describes a function definition provided by the implementation. The *required behavior* describes the semantics of a function definition provided by either the implementation or a C++ program. Where no distinction is explicitly made in the description, the behavior described is the required behavior.
- 5 Complexity requirements specified in the library clauses are upper bounds, and implementations that provide better complexity guarantees satisfy the requirements.

17.3.1.4 C Library [structure.see.also]

Paragraphs labelled "SEE ALSO:" contain cross-references to the relevant portions of this Standard and the ISO C standard, which is incorporated into this Standard by reference.

17.3.2 Other conventions [conventions]

This subclause describes several editorial conventions used to describe the contents of the C++ Standard Library. These conventions are for describing implementation-defined types (17.3.2.1), and member functions (17.3.2.2).

17.3.2.1 Type descriptions

[type.descriptions]

The Requirements subclauses may describe names that are used to specify constraints on template arguments.¹⁵⁴⁾ These names are used in library clauses to describe the types that may be supplied as arguments by a C++ program when instantiating template components from the library.

¹⁵³⁾ To save space, items that do not apply to a function are omitted. For example, if a function does not specify any further preconditions, there will be no "Requires" paragraph.

¹⁵⁴⁾ Examples from 20.1 include: EqualityComparable, LessThanComparable, CopyConstructable, etc. Examples from 24.1 include: InputIterator, ForwardIterator, Function, Predicate, etc.

2 Certain types defined in clause 27 are used to describe implementation-defined types. They are based on other types, but with added constraints.

17.3.2.1.1 Enumerated types

[enumerated.types]

- 1 Several types defined in clause 27 are *enumerated types*. Each enumerated type may be implemented as an enumeration or as a synonym for an enumeration. 155)
- 2 The enumerated type *enumerated* can be written:

```
enum enumerated { VO, V1, V2, V3, .....};
static const enumerated CO (VO);
static const enumerated C1 (V1);
static const enumerated C2 (V2);
static const enumerated C3 (V3);
```

3 Here, the names C0, C1, etc. represent enumerated elements for this particular enumerated type. All such elements have distinct values.

17.3.2.1.2 Bitmask types

[bitmask.types]

- Several types defined in clauses 18 through 27 and Annex D are bitmask types. Each bitmask type can be implemented as an enumerated type that overloads certain operators, as an integer type, or as a bitset (23.3.5).
- 2 The bitmask type *bitmask* can be written:

```
enum bitmask {
  VO = 1 << 0, V1 = 1 << 1, V2 = 1 << 2, V3 = 1 << 3, ....
};
static const bitmask CO(VO);
static const bitmask C1 (V1);
static const bitmask C2(V2);
static const bitmask C3(V3);
// For exposition only.
// int_type is an integral type capable of
// representing all values of bitmask
bitmask operator& (bitmask X, bitmask Y) {
  return static_cast<bitmask>(
    static_cast<int_type>(X) &
    static_cast<int_type>(Y));
}
bitmask operator| (bitmask X, bitmask Y) {
  return static_cast<bitmask>(
    static_cast<int_type>(X) |
    static_cast<int_type>(Y));
```

¹⁵⁵⁾ Such as an integer type, with constant integer values (3.9.1).

```
bitmask operator^ (bitmask X, bitmask Y){
  return static_cast<bitmask>(
    static_cast<int_type>(X) ^
    static_cast<int_type>(Y));
}
bitmask operator^ (bitmask X){
  return static_cast<bitmask>(~static_cast<int_type>(X));
}
bitmask& operator&=(bitmask& X, bitmask Y){
  X = X&Y; return X;
}
bitmask& operator|=(bitmask& X, bitmask Y) {
  X = X|Y; return X;
}
bitmask& operator^=(bitmask& X, bitmask Y) {
  X = X|Y; return X;
}
bitmask& operator^=(bitmask& X, bitmask Y) {
  X = X^Y; return X;
}
```

- Here, the names C0, C1, etc. represent bitmask elements for this particular bitmask type. All such elements have distinct values such that, for any pair Ci and Cj, Ci & Ci is nonzero and Ci & Cj is zero.
- 4 The following terms apply to objects and values of bitmask types:
 - To set a value Y in an object X is to evaluate the expression X = Y.
 - To *clear* a value Y in an object X is to evaluate the expression $X \&= \sim Y$.
 - The value Y is set in the object X if the expression X & Y is nonzero.

17.3.2.1.3 Character sequences

[character.seq]

- The Standard C library makes widespread use of characters and character sequences that follow a few uniform conventions:
 - A *letter* is any of the 26 lowercase or 26 uppercase letters in the basic execution character set. ¹⁵⁶⁾
 - The *decimal-point character* is the (single-byte) character used by functions that convert between a (single-byte) character sequence and a value of one of the floating-point types. It is used in the character sequence to denote the beginning of a fractional part. It is represented in clauses 18 through 27 and Annex D by a period, '.', which is also its value in the "C" locale, but may change during program execution by a call to setlocale(int, const char*), ¹⁵⁷) or by a change to a locale object, as described in clauses 22.1 and 27.
 - A character sequence is an array object (8.3.4) A that can be declared as T A [N], where T is any of the types char, unsigned char, or signed char (3.9.1), optionally qualified by any combination of const or volatile. The initial elements of the array have defined contents up to and including an element determined by some predicate. A character sequence can be designated by a pointer value S that points to its first element.

¹⁵⁶⁾ Note that this definition differs from the definition in ISO C subclause 7.1.1.

¹⁵⁷⁾ declared in <clocale> (22.4).

17.3.2.1.3.1 Byte strings

[byte.strings]

- A *null-terminated byte string*, or NTBS, is a character sequence whose highest-addressed element with defined content has the value zero (the *terminating null* character). 158)
- 2 The *length* of an NTBS is the number of elements that precede the terminating null character. An *empty* NTBS has a length of zero.
- 3 The value of an NTBS is the sequence of values of the elements up to and including the terminating null character.
- 4 A *static* NTBS is an NTBS with static storage duration. ¹⁵⁹⁾

17.3.2.1.3.2 Multibyte strings

[multibyte.strings]

- 1 A *null-terminated multibyte string*, or NTMBS, is an NTBS that constitutes a sequence of valid multibyte characters, beginning and ending in the initial shift state. ¹⁶⁰⁾
- 2 A static NTMBS is an NTMBS with static storage duration.

17.3.2.1.3.3 char16_t sequences

[char16_t.seq]

- A char16-character sequence is an array object (8.3.4) A that can be declared as T A [N], where T is type char16_t (3.9.1), optionally qualified by any combination of const or volatile. The initial elements of the array have defined contents up to and including an element determined by some predicate. A char16-character sequence can be designated by a pointer value S that designates its first element.
- 2 A *null-terminated char16-character string*, or NTC16s, is a char16-character sequence whose highest-addressed element with defined content has the value zero. ¹⁶¹⁾
- 3 The *length* of an NTC16S is the number of elements that precede the terminating null char16_t character. An *empty* NTC16S has a length of zero.
- 4 The value of an NTC16S is the sequence of values of the elements up to and including the terminating null character.
- 5 A *static* NTC16s is an NTC16s with static storage duration. ¹⁶²⁾

17.3.2.1.3.4 char32_t sequences

[char32_t.seq]

- A char32-character sequence is an array object (8.3.4) A that can be declared as T A [N], where T is type char32_t (3.9.1), optionally qualified by any combination of const or volatile. The initial elements of the array have defined contents up to and including an element determined by some predicate. A char32-character sequence can be designated by a pointer value S that designates its first element.
- 2 A *null-terminated char32-character string*, or NTC32S, is a char32-character sequence whose highest-addressed element with defined content has the value zero. ¹⁶³⁾

¹⁵⁸⁾ Many of the objects manipulated by function signatures declared in <cstring> (21.5) are character sequences or NTBSs. The size of some of these character sequences is limited by a length value, maintained separately from the character sequence.

¹⁵⁹⁾ A string literal, such as "abc", is a static NTBS

¹⁶⁰⁾ An NTBS that contains characters only from the basic execution character set is also an NTMBS. Each multibyte character then consists of a single byte.

¹⁶¹⁾ Many of the objects manipulated by function signatures declared in <cuchar> are char16-character sequences or NTC16ss.

¹⁶²⁾ A char16_t string literal, such as u"abc", is a static NTC16s.

¹⁶³⁾ Many of the objects manipulated by function signatures declared in <cuchar> are char32-character sequences or NTC32Ss.

- The *length* of an NTC32s is the number of elements that precede the terminating null char32_t character. An *empty* NTC32s has a length of zero.
- 4 The value of an NTC32s is the sequence of values of the elements up to and including the terminating null character.
- 5 A *static* NTC32s is an NTC32s with static storage duration. ¹⁶⁴⁾

17.3.2.1.3.5 Wide-character sequences

[wide.characters]

- A wide-character sequence is an array object (8.3.4) A that can be declared as T A [N], where T is type wchar_t (3.9.1), optionally qualified by any combination of const or volatile. The initial elements of the array have defined contents up to and including an element determined by some predicate. A wide-character sequence can be designated by a pointer value S that designates its first element.
- 2 A *null-terminated wide-character string*, or NTWCS, is a wide-character sequence whose highest-addressed element with defined content has the value zero. ¹⁶⁵⁾
- The *length* of an NTWCS is the number of elements that precede the terminating null wide character. An *empty* NTWCS has a length of zero.
- 4 The value of an NTWCS is the sequence of values of the elements up to and including the terminating null character.
- 5 A *static* NTWCS is an NTWCS with static storage duration. ¹⁶⁶⁾

17.3.2.2 Functions within classes

[functions.within.classes]

- For the sake of exposition, clauses 18 through 27 and Annex D do not describe copy constructors, assignment operators, or (non-virtual) destructors with the same apparent semantics as those that can be generated by default (12.1, 12.4, 12.8).
- 2 It is unspecified whether the implementation provides explicit definitions for such member function signatures, or for virtual destructors that can be generated by default.

17.3.2.3 Private members

[objects.within.classes]

- 1 Clauses 18 through 27 and Annex D do not specify the representation of classes, and intentionally omit specification of class members (9.2). An implementation may define static or non-static class members, or both, as needed to implement the semantics of the member functions specified in clauses 18 through 27 and Annex D.
- Objects of certain classes are sometimes required by the external specifications of their classes to store data, apparently in member objects. For the sake of exposition, some subclauses provide representative declarations, and semantic requirements, for private member objects of classes that meet the external specifications of the classes. The declarations for such member objects and the definitions of related member types are enclosed in a comment that ends with *exposition only*, as in:

// streambuf* sb; exposition only

 $^{^{164)}}$ A char32_t string literal, such as U"abc", is a static NTC32s.

¹⁶⁵⁾ Many of the objects manipulated by function signatures declared in <cwchar> are wide-character sequences or NTWCSs.

¹⁶⁶⁾ A wide string literal, such as L"abc" is a static NTWCS.

3 Any alternate implementation that provides equivalent external behavior is equally acceptable.

17.4 Library-wide requirements

[requirements]

- This subclause specifies requirements that apply to the entire C++ Standard library. Clauses 18 through 27 and Annex D specify the requirements of individual entities within the library.
- The following subclauses describe the library's contents and organization (17.4.1), how well-formed C++ programs gain access to library entities (17.4.2), constraints on such programs (17.4.3), and constraints on conforming implementations (17.4.4).

17.4.1 Library contents and organization

[organization]

This subclause provides a summary of the entities defined in the C++ Standard Library. In general, these entites are defined in library headers, which subclause 17.4.1.2 lists alphabetically.

17.4.1.1 Library contents

[contents]

- The C++ Standard Library provides definitions for the following types of entities: Macros, Values, Types, Templates, Classes, Functions, Objects.
- 2 All library entities except macros, operator new and operator delete are defined within the namespace std or namespaces nested within namespace std.
- Whenever a name x defined in the standard library is mentioned, the name x is assumed to be fully qualified as ::std::x, unless explicitly described otherwise. For example, if the Effects section for library function F is described as calling library function G, the function ::std::G is meant.

17.4.1.2 Headers [headers]

- The elements of the C++ Standard Library are declared or defined (as appropriate) in a header. 167)
- The C++ Standard Library provides 43 C++ headers, as shown in Table 13.

Table 13: C++ Library Headers

<algorithm></algorithm>	<iomanip></iomanip>	<map></map>	<sstream></sstream>	<typeinfo></typeinfo>		
<array></array>	<ios></ios>	<memory></memory>	<stack></stack>	<type_traits></type_traits>		
 	<iosfwd></iosfwd>	<new></new>	<stdexcept></stdexcept>	<pre><unordered_map></unordered_map></pre>		
<complex></complex>	<iostream></iostream>	<numeric></numeric>	<streambuf></streambuf>	<pre><unordered_set></unordered_set></pre>		
<datetime></datetime>	<istream></istream>	<pre><ostream></ostream></pre>	<string></string>	<utility></utility>		
<deque></deque>	<iterator></iterator>	<queue></queue>	<strstream></strstream>	<valarray></valarray>		
<exception></exception>	imits>	<random></random>	<system_error></system_error>	<vector></vector>		
<fstream></fstream>	<list></list>	<regex></regex>	<threads></threads>			
<functional></functional>	<locale></locale>	<set></set>	<tuple></tuple>			

- 3 The facilities of the Standard C Library are provided in 25 additional headers, as shown in Table 14.
- Except as noted in clauses 18 through 27 and Annex D the contents of each header cname shall be the same as that of the corresponding header name. h, as specified in the Standard C99 Library (1.2) or the C Unicode TR, as appropriate, as

¹⁶⁷⁾ A header is not necessarily a source file, nor are the sequences delimited by < and > in header names necessarily valid source file names (16.2).

<cassert> <cfloat> <cmath> <cstddef> <ctgmath>
<ccomplex> <cinttypes> <csetjmp> <cstdio> <ctime>
<cctype> <ciso646> <csignal> <cstdint> <cuchar>

<cstdarg>

<cstdbool>

<cstdlib>

<cstring>

<cwchar>

<cwctype>

Table 14: C++ Headers for C Library Facilities

if by inclusion. In the C++ Standard Library, however, the declarations (except for names which are defined as macros in C) are within namespace scope (3.3.5) of the namespace std. It is unspecified whether these names are first declared within the global namespace scope and are then injected into namespace std by explicit *using-declarations* (7.3.3).

- Names which are defined as macros in C shall be defined as macros in the C++ Standard Library, even if C grants license for implementation as functions. [*Note*: the names defined as macros in C include the following: assert, offsetof, setjmp, va_arg, va_end, and va_start. end note]
- 6 Names that are defined as functions in C shall be defined as functions in the C++ Standard Library. 168)

<climits>

<clocale>

- 7 Identifiers that are keywords or operators in C++ shall not be defined as macros in C++ standard library headers. 169)
- 8 D.5, Standard C library headers, describes the effects of using the name.h (C header) form in a C++ program. 170)

17.4.1.3 Freestanding implementations

<cerrno>

<cfenv>

[compliance]

- 1 Two kinds of implementations are defined: *hosted* and *freestanding* (1.4). For a hosted implementation, this International Standard describes the set of available headers.
- 2 A freestanding implementation has an implementation-defined set of headers. This set shall include at least the following headers, as shown in Table 15.

Table 15: C++ Headers for Freestanding Implementations

Subclause	Header(s)
18.1 Types	<cstddef></cstddef>
18.2 Implementation properties	imits>
18.4 Start and termination	<cstdlib></cstdlib>
18.5 Dynamic memory management	<new></new>
18.6 Type identification	<typeinfo></typeinfo>
18.7 Exception handling	<exception></exception>
18.8 Other runtime support	<cstdarg></cstdarg>

The supplied version of the header <cstdlib> shall declare at least the functions abort(), atexit(), and exit() (18.4).

¹⁶⁸⁾ This disallows the practice, allowed in C, of providing a "masking macro" in addition to the function prototype. The only way to achieve equivalent "inline" behavior in C++ is to provide a definition as an extern inline function.

¹⁶⁹⁾In particular, including the standard header <iso646.h> or <ciso646> has no effect.

¹⁷⁰⁾ The ".h" headers dump all their names into the global namespace, whereas the newer forms keep their names in namespace std. Therefore, the newer forms are the preferred forms for all uses except for C++ programs which are intended to be strictly compatible with C.

17.4.2 Using the library

[using]

This subclause describes how a C++ program gains access to the facilities of the C++ Standard Library. 17.4.2.1 describes effects during translation phase 4, while 17.4.2.2 describes effects during phase 8 (2.1).

17.4.2.1 Headers [using.headers]

- The entities in the C++ Standard Library are defined in headers, whose contents are made available to a translation unit when it contains the appropriate #include preprocessing directive (16.2).
- 2 A translation unit may include library headers in any order (clause 2). Each may be included more than once, with no effect different from being included exactly once, except that the effect of including either <cassert> or <assert.h> depends each time on the lexically current definition of NDEBUG.¹⁷¹⁾
- A translation unit shall include a header only outside of any external declaration or definition, and shall include the header lexically before the first reference to any of the entities it declares in that translation unit.

17.4.2.2 Linkage [using.linkage]

- 1 Entities in the C++ Standard Library have external linkage (3.5). Unless otherwise specified, objects and functions have the default extern "C++" linkage (7.5).
- Whether a name from the Standard C library declared with external linkage has extern "C" or extern "C++" linkage is implementation-defined. It is recommended that an implementation use extern "C++" linkage for this purpose. 172)
- 3 Objects and functions defined in the library and required by a C++ program are included in the program prior to program startup.

SEE ALSO: replacement functions (17.4.3.5), run-time changes (17.4.3.6).

17.4.3 Constraints on programs

[constraints]

This subclause describes restrictions on C++ programs that use the facilities of the C++ Standard Library. The following subclauses specify constraints on the program's use of the namespace std (17.4.3.1), namespace its use of various reserved names (17.4.3.2), its use of headers (17.4.3.3), classes derived from its use of standard library classes as base classes (17.4.3.4), its definitions of replacement functions (17.4.3.5), and its installation of handler functions during execution (17.4.3.6).

17.4.3.1 Namespace std

[namespace.std]

- It is undefined for a C++ program to add The behavior of a C++ program is undefined if it adds declarations or definitions to namespace std or to a namespaces within namespace std unless otherwise specified. A program may add a template specializations for any standard library template to namespace std. Such a specialization (complete or partial) of a standard library template results in undefined behavior unless only if the declaration depends on a user-defined type of external linkage and unless the specialization meets the standard library requirements for the original template. 173)
- 2 It is undefined for a C++ program to declare The behavior of a C++ program is undefined if it declares

¹⁷¹⁾ This is the same as the Standard C library.

¹⁷²⁾ The only reliable way to declare an object or function signature from the Standard C library is by including the header that declares it, notwith-standing the latitude granted in subclause 7.1.7 of the C Standard.

¹⁷³⁾ Any library code that instantiates other library templates must be prepared to work adequately with any user-supplied specialization that meets the minimum requirements of the Standard.

- an explicit specialization of any member function of a standard library class template, or
- an explicit specialization of any member function template of a standard library class or class template, or
- an explicit or partial specialization of any member class template of a standard library class or class template.

A program may explicitly instantiate <u>any a</u> templates <u>defined</u> in the standard library only if the declaration depends on the name of a user-defined type of external linkage and the instantiation meets the standard library requirements for the original template.

3 A translation unit shall not declare namespace std to be an inline namespace (7.3.1).

17.4.3.2 Reserved names [reserved.names]

- 1 The C++ Standard Library reserves the following kinds of names:
 - Macros
 - Global names
 - Names with external linkage
- 2 If the <u>a</u> program declares or defines a name in a context where it is reserved, other than as explicitly allowed by this clause, the its behavior is undefined.

17.4.3.2.1 Macro names [macro.names]

- A translation unit that includes a standard library header shall not #define or #undef names declared in any standard library header.
- 2 A translation unit shall not #define or #undef names lexically identical to keywords.

17.4.3.2.2 Global names [global.names]

- 1 Certain sets of names and function signatures are always reserved to the implementation:
 - Each name that contains a double underscore _ _ or begins with an underscore followed by an uppercase letter (2.11) is reserved to the implementation for any use.
 - Each name that begins with an underscore is reserved to the implementation for use as a name in the global namespace. 174)

17.4.3.2.3 External linkage

[extern.names]

Each name declared as an object with external linkage in a header is reserved to the implementation to designate that library object with external linkage, ¹⁷⁵⁾ both in namespace std and in the global namespace.

¹⁷⁴⁾ Such names are also reserved in namespace ::std (17.4.3.2).

¹⁷⁵⁾ The list of such reserved names includes errno, declared or defined in <cerrno>.

- 2 Each global function signature declared with external linkage in a header is reserved to the implementation to designate that function signature with external linkage. ¹⁷⁶
- 3 Each name having two consecutive underscores (2.11) is reserved to the implementation for use as a name with both extern "C" and extern "C++" linkage.
- 4 Each name from the Standard C library declared with external linkage is reserved to the implementation for use as a name with extern "C" linkage, both in namespace std and in the global namespace.
- 5 Each function signature from the Standard C library declared with external linkage is reserved to the implementation for use as a function signature with both extern "C" and extern "C++" linkage, 177) or as a name of namespace scope in the global namespace.

17.4.3.2.4 Types [extern.types]

For each type T from the Standard C library, ¹⁷⁸⁾ the types :: T and std:: T are reserved to the implementation and, when defined, :: T shall be identical to std:: T.

17.4.3.3 Headers [alt.headers]

If a file with a name equivalent to the derived file name for one of the C++ Standard Library headers is not provided as part of the implementation, and a file with that name is placed in any of the standard places for a source file to be included (16.2), the behavior is undefined.

17.4.3.4 Derived classes [derived.classes]

1 Virtual member function signatures defined for a base class in the C++ Standard library may be overridden in a derived class defined in the program (10.3).

17.4.3.5 Replacement functions

[replacement.functions]

- 1 Clauses 18 through 30 and Annex D describe the behavior of numerous functions defined by the C++ Standard Library. Under some circumstances, however, certain of these function descriptions also apply to replacement functions defined in the program (17.1).
- 2 A C++ program may provide the definition for any of eight dynamic memory allocation function signatures declared in header <new> (3.7.3, clause 18):

```
- operator new(std::size_t)
- operator new(std::size_t, const std::nothrow_t&)
- operator new[](std::size_t)
- operator new[](std::size_t, const std::nothrow_t&)
- operator delete(void*)
- operator delete(void*, const std::nothrow_t&)
```

¹⁷⁶⁾ The list of such reserved function signatures with external linkage includes setjmp(jmp_buf), declared or defined in <csetjmp>, and va_end(va_list), declared or defined in <cstdarg>.

¹⁷⁷⁾ The function signatures declared in <cuchar>, <cwchar>, and <cwctype> are always reserved, notwithstanding the restrictions imposed in subclause 4.5.1 of Amendment 1 to the C Standard for these headers.

¹⁷⁸⁾ These types are clock_t, div_t, FILE, fpos_t, lconv, ldiv_t, mbstate_t, ptrdiff_t, sig_atomic_t, size_t, time_t, tm, va_list, wctrans_t, wctype_t, and wint_t.

- operator delete[](void*)
 operator delete[](void*, const std::nothrow_t&)
- The program's definitions are used instead of the default versions supplied by the implementation (18.5). Such replacement occurs prior to program startup (3.2, 3.6). The program's definitions shall not be specified as inline. No diagnostic is required.

17.4.3.6 Handler functions

[handler.functions]

- 1 The C++ Standard Library provides default versions of the following handler functions (clause 18):
 - unexpected_handler
 - terminate_handler
- 2 A C++ program may install different handler functions during execution, by supplying a pointer to a function defined in the program or the library as an argument to (respectively):
 - set_new_handler
 - set_unexpected
 - set_terminate

SEE ALSO: subclauses 18.5.2, Storage allocation errors, and 18.7, Exception handling.

17.4.3.7 Other functions [res.on.functions]

- In certain cases (replacement functions, handler functions, operations on types used to instantiate standard library template components), the C++ Standard Library depends on components supplied by a C++ program. If these components do not meet their requirements, the Standard places no requirements on the implementation.
- 2 In particular, the effects are undefined in the following cases:
 - for replacement functions (18.5.1), if the installed replacement function does not implement the semantics of the applicable *Required behavior:* paragraph.
 - for handler functions (18.5.2.2, 18.7.3.1, 18.7.2.2), if the installed handler function does not implement the semantics of the applicable *Required behavior*: paragraph
 - for types used as template arguments when instantiating a template component, if the operations on the type do not implement the semantics of the applicable **Requirements** subclause (20.1.2, 23.1, 24.1, 26.1). Operations on such types can report a failure by throwing an exception unless otherwise specified.
 - if any replacement function or handler function or destructor operation throws an exception, unless specifically allowed in the applicable *Required behavior:* paragraph.
 - if an incomplete type (3.9) is used as a template argument when instantiating a template component, unless specifically allowed for that component.

17.4.3.8 Function arguments

[res.on.arguments]

- Each of the following statements applies to all arguments to functions defined in the C++ Standard Library, unless explicitly stated otherwise.
 - If an argument to a function has an invalid value (such as a value outside the domain of the function, or a pointer invalid for its intended use), the behavior is undefined.
 - If a function argument is described as being an array, the pointer actually passed to the function shall have a value such that all address computations and accesses to objects (that would be valid if the pointer did point to the first element of such an array) are in fact valid.

17.4.3.9 Required paragraph

[res.on.required]

Violation of the preconditions specified in a function's Required behavior: paragraph results in undefined behavior unless the function's *Throws:* paragraph specifies throwing an exception when the precondition is violated.

17.4.4 Conforming implementations

[conforming]

This subclause describes the constraints upon, and latitude of, implementations of the C++ Standard library. The following subclauses describe an implementation's use of headers (17.4.4.1), macros (17.4.4.2), global functions (17.4.4.3), member functions (17.4.4.4), reentrancy (17.4.4.5), access specifiers (17.4.4.6), class derivation (17.4.4.7), and exceptions (17.4.4.8).

17.4.4.1 Headers [res.on.headers]

- 1 A C++ header may include other C++ headers. 179)
- Certain types and macros are defined in more than one header. For such an entity, a second or subsequent header that also defines it may be included after the header that provides its initial definition (3.2).
- Header inclusion is limited as follows:
 - The C headers (.h form, described in Annex D, D.5) shall include only their corresponding C++ header, as described above (17.4.1.2).

17.4.4.2 Restrictions on macro definitions

[res.on.macro.definitions]

- The names or global function signatures described in 17.4.1.1 are reserved to the implementation.
- 2 All object-like macros defined by the Standard C library and described in this clause as expanding to integral constant expressions are also suitable for use in #if preprocessing directives, unless explicitly stated otherwise.

17.4.4.3 Global or non-member functions

[global.functions]

It is unspecified whether any global or non-member functions in the C++ Standard Library are defined as inline (7.1.2).

¹⁷⁹⁾ C++ headers must include a C++ header that contains any needed definition (3.2).

- 2 A call to a global or non-member function signature described in clauses 18 through 27 and Annex D behaves the same as if the implementation declares no additional global or non-member function signatures. ¹⁸⁰⁾
- 3 A global or non-member function cannot be declared by the implementation as taking additional default arguments.
- 4 Unless otherwise specified, no global or non-member function in the standard library shall use a function from another namespace which is found through *argument-dependent name lookup* (3.4.2). [*Note:* The phrase "unless otherwise specified" is intended to allow argument-dependent lookup in cases like that of ostream_iterators: *Effects:*

```
*out_stream << value;
if (delim != 0)
  *out_stream << delim;
return (*this);

—end note]</pre>
```

17.4.4.4 Member functions

[member.functions]

- 1 It is unspecified whether any member functions in the C++ Standard Library are defined as inline (7.1.2).
- 2 An implementation can declare additional non-virtual member function signatures within a class:
 - by adding arguments with default values to a member function signature; ¹⁸¹⁾ The same latitude does *not* extend to the implementation of virtual or global or non-member functions, however.
 - by replacing a member function signature with default values by two or more member function signatures with equivalent behavior;
 - by adding a member function signature for a member function name.
- A call to a member function signature described in the C++ Standard library behaves the same as if the implementation declares no additional member function signatures. [182]

17.4.4.5 Reentrancy [reentrancy]

Which of the functions in the C++ Standard Library are not reentrant subroutines is implementation-defined.

17.4.4.6 Protection within classes

[protection.within.classes]

It is unspecified whether a function signature or class described in clauses 18 through 27 and Annex D is a friend of another class in the C++ Standard Library.

17.4.4.7 Derived classes [derivation]

- 1 It is unspecified whether a class in the C++ Standard Library is itself derived from other classes (with names reserved to the implementation).
- 2 Certain classes defined in the C++ Standard Library are derived from other classes in the C++ Standard Library:

¹⁸⁰⁾ A valid C++ program always calls the expected library global or non-member function. An implementation may also define additional global or non-member functions that would otherwise not be called by a valid C++ program.

¹⁸¹⁾ Hence, taking the address of a member function has an unspecified type.

¹⁸²⁾ A valid C++ program always calls the expected library member function, or one with equivalent behavior. An implementation may also define additional member functions that would otherwise not be called by a valid C++ program.

— It is unspecified whether a class described in the C++ Standard Library as derived from another class is derived from that class directly, or through other classes (with names reserved to the implementation) that are derived from the specified base class.

In any case:

- A base class described as virtual is always virtual;
- A base class described as non-virtual is never virtual;
- Unless explicitly stated otherwise, types with distinct names are distinct types.¹⁸³⁾

17.4.4.8 Restrictions on exception handling

[res.on.exception.handling]

- 1 Any of the functions defined in the C++ Standard Library can report a failure by throwing an exception of the type(s) described in their **Throws:** paragraph and/or their exception-specification (15.4). An implementation may strengthen the exception-specification for a non-virtual function by removing listed exceptions. 184)
- 2 None of the functions from the Standard C library shall report an error by throwing an exception, ¹⁸⁵⁾ unless it calls a program-supplied function that throws an exception. 186)

No destructor operation defined in the C++ Standard Library will throw an exception. Any other functions defined in the C++ Standard Library that do not have an exception-specification may throw implementation-defined exceptions unless otherwise specified. ¹⁸⁷⁾ An implementation may strengthen this implicit exception-specification by adding an explicit one. 188)

17.4.4.9 Value of error codes

[value.error.codes]

Certain functions in the C++ Standard Library report errors via a std::error_code (19.4.2.1) object. That object's category() member shall return a reference to std::system_category for errors originating from the operating system, or a reference to an implementation-defined error_category object for errors originating elsewhere. The implementation shall define the possible values of value() for each of these error categories. [Example: For a POSIXbased operating system, implementations are encouraged to define the std::system_category values as identical to the POSIX errno values, plus additional values as defined by the operating system's documentation. Implementations on non-POSIX operating systems are encouraged to define values identical to the operating system's values. For errors that do not originate from the operating system, the implementation may provide enums for the associated values. — end example]

¹⁸³⁾ An implicit exception to this rule are types described as synonyms for basic integral types, such as size_t (18.1) and streamoff (27.4.1).

¹⁸⁴⁾ That is, an implementation of the function will have an explicit exception-specification that lists fewer exceptions than those specified in this International Standard. It may not, however, change the types of exceptions listed in the exception-specification from those specified, nor add others. 185) That is, the C library functions all have a throw() exception-specification. This allows implementations to make performance optimizations based on the absence of exceptions at runtime.

¹⁸⁶⁾ The functions qsort() and bsearch() (25.4) meet this condition.

¹⁸⁷⁾ In particular, they can report a failure to allocate storage by throwing an exception of type bad_alloc, or a class derived from bad_alloc (18.5.2.1). Library implementations are encouraged (but not required) to report errors by throwing exceptions from (or derived from) the standard exception classes (18.5.2.1, 18.7, 19.1).

¹⁸⁸⁾ That is, an implementation may provide an explicit exception-specification that defines the subset of "any" exceptions thrown by that function. This implies that the implementation may list implementation-defined types in such an exception-specification.

Chapter 18 Language support library [language.support]

- 1 This clause describes the function signatures that are called implicitly, and the types of objects generated implicitly, during the execution of some C++ programs. It also describes the headers that declare these function signatures and define any related types.
- 2 The following subclauses describe common type definitions used throughout the library, characteristics of the predefined types, functions supporting start and termination of a C++ program, support for dynamic memory management, support for dynamic type identification, support for exception processing, and other runtime support, as summarized in Table 16.

Table 16: Language support library summary

Subclause	Header(s)
18.1 Types	<cstddef></cstddef>
	imits>
18.2 Implementation properties	<climits></climits>
	<cfloat></cfloat>
18.3 Integer types	<cstdint></cstdint>
18.4 Start and termination	<cstdlib></cstdlib>
18.5 Dynamic memory management	<new></new>
18.6 Type identification	<typeinfo></typeinfo>
18.7 Exception handling	<exception></exception>
	<cstdarg></cstdarg>
	<csetjmp></csetjmp>
18.8 Other runtime support	<ctime></ctime>
	<csignal></csignal>
	<cstdlib></cstdlib>
	<cstdbool></cstdbool>

18.1 Types [support.types]

1 Common definitions.

Header <cstddef > (Table 17).

2 The contents are the same as the Standard C library header <stddef.h>, with the following changes:

 Type
 Name(s)

 Macros:
 NULL
 offsetof

 Types:
 ptrdiff_t
 size_t

 max_align_t
 nullptr_t

Table 17: Header <cstddef> synopsis

- The macro NULL is an implementation-defined C++ null pointer constant in this International Standard (4.10). 189)
- The macro offsetof(*type*, *member-designator*) accepts a restricted set of *type* arguments in this International Standard. If *type* is not a standard-layout class (clause 9), the results are undefined. ¹⁹⁰⁾ The expression offsetof(*type*, *member-designator*) is never type-dependent (14.6.2.2) and it is value-dependent (14.6.2.3) if and only if *type* is dependent. The result of applying the offsetof macro to a field that is a static data member or a function member is undefined.
- 5 The type max_align_t is a POD type whose alignment requirement is at least as great as that of every scalar type, and whose alignment requirement is supported in every context.
- 6 nullptr_t is defined as follows:

```
namespace std {
  typedef decltype(nullptr) nullptr_t;
}
```

The type for which nullptr_t is a synonym has the characteristics described in 3.9.1 and 4.10. [Note: Although nullptr's address cannot be taken, the address of another nullptr_t object that is an Ivalue can be taken. —end note]

SEE ALSO: subclause 5.3.3, Sizeof, subclause 5.7, Additive operators, subclause 12.5, Free store, and ISO C subclause 7.1.6.

18.2 Implementation properties

[support.limits]

The headers <limits>, <climits>, <cfloat>, and <cinttypes> supply characteristics of implementation-dependent arithmetic types (3.9.1).

18.2.1 Numeric limits [limits]

- The numeric_limits component provides a C++ program with information about various properties of the implementation's representation of the arithmetic types.
- 2 Specializations shall be provided for each arithmetic type, both floating point and integer, including bool. The member is_specialized shall be true for all such specializations of numeric_limits.
- 3 For all members declared static constexpr in the numeric_limits template, specializations shall define these values in such a way that they are usable as constant expressions.
- 4 Non-arithmetic standard types, such as complex<T> (26.3.2), shall not have specializations.

Header < limits > synopsis

¹⁸⁹⁾ Possible definitions include 0 and 0L, but not (void*)0.

¹⁹⁰⁾ Note that offsetof is required to work as specified even if unary operator& is overloaded for any of the types involved.

```
namespace std {
    template<class T> class numeric_limits;
    enum float_round_style;
    enum float_denorm_style;
    template<> class numeric_limits<bool>;
    template<> class numeric_limits<char>;
    template<> class numeric_limits<signed char>;
    template<> class numeric_limits<unsigned char>;
    template<> class numeric_limits<char16_t>;
    template<> class numeric_limits<char32_t>;
    template<> class numeric_limits<wchar_t>;
    template<> class numeric_limits<short>;
    template<> class numeric_limits<int>;
    template<> class numeric_limits<long>;
    template<> class numeric_limits<long long>;
   template<> class numeric_limits<unsigned short>;
    template<> class numeric_limits<unsigned int>;
    template<> class numeric_limits<unsigned long>;
    template<> class numeric_limits<unsigned long long>;
    template<> class numeric_limits<float>;
   template<> class numeric_limits<double>;
    template<> class numeric_limits<long double>;
                                                                                       [numeric.limits]
18.2.1.1 Class template numeric_limits
 namespace std {
    template<class T> class numeric_limits {
    public:
     static constexpr bool is_specialized = false;
     static constexpr T min() throw();
     static constexpr T max() throw();
     static constexpr T lowest() throw();
     static constexpr int digits = 0;
      static constexpr int digits10 = 0;
     static constexpr int max_digits10 = 0;
     static constexpr bool is_signed = false;
     static constexpr bool is_integer = false;
     static constexpr bool is_exact = false;
     static constexpr int radix = 0;
      static constexpr T epsilon() throw();
      static constexpr T round_error() throw();
     static constexpr int min_exponent = 0;
      static constexpr int min_exponent10 = 0;
```

```
static constexpr int max_exponent = 0;
    static constexpr int max_exponent10 = 0;
    static constexpr bool has_infinity = false;
    static constexpr bool has_quiet_NaN = false;
    static constexpr bool has_signaling_NaN = false;
    static constexpr float_denorm_style has_denorm = denorm_absent;
    static constexpr bool has_denorm_loss = false;
    static constexpr T infinity() throw();
    static constexpr T quiet_NaN() throw();
    static constexpr T signaling_NaN() throw();
    static constexpr T denorm_min() throw();
    static constexpr bool is_iec559 = false;
    static constexpr bool is_bounded = false;
    static constexpr bool is_modulo = false;
    static constexpr bool traps = false;
    static constexpr bool tinyness_before = false;
    static constexpr float_round_style round_style = round_toward_zero;
  };
  template<class T> class numeric_limits<const T>;
  template<class T> class numeric_limits<volatile T>;
  template<class T> class numeric_limits<const volatile T>;
}
```

- 1 The default numeric_limits<T> template shall have all members, but with 0 or false values.
- The value of each member of a specialization of numeric_limits on a *cv*-qualified type cv T shall be equal to the value of the corresponding member of the specialization on the unqualified type T.

18.2.1.2 numeric_limits members

[numeric.limits.members]

```
static constexpr T min() throw();

Minimum finite value.<sup>191)</sup>
```

- 2 For floating types with denormalization, returns the minimum positive normalized value.
- Meaningful for all specializations in which is_bounded != false, or is_bounded == false && is_signed == false.

```
static constexpr T max() throw();
```

4 Maximum finite value. 192)

1

5 Meaningful for all specializations in which is_bounded != false.

```
static constexpr T lowest() throw();
```

¹⁹¹⁾ Equivalent to CHAR_MIN, SHRT_MIN, FLT_MIN, DBL_MIN, etc.
¹⁹²⁾ Equivalent to CHAR_MAX, SHRT_MAX, FLT_MAX, DBL_MAX, etc.

¹⁹⁷⁾ Distinguishes types with bases other than 2 (e.g. BCD).

```
A finite value x such that there is no other finite value y where y < x.^{193}
6
           Meaningful for all specializations in which is_bounded != false.
7
    static constexpr int digits;
           Number of radix digits that can be represented without change.
8
           For integer types, the number of non-sign bits in the representation.
9
           For floating point types, the number of radix digits in the mantissa. 194)
10
    static constexpr int digits10;
           Number of base 10 digits that can be represented without change. 195)
11
           Meaningful for all specializations in which is_bounded != false.
12
    static constexpr int max_digits10;
           Number of base 10 digits required to ensure that values which differ are always differentiated.
13
           Meaningful for all floating point types.
14
    static constexpr bool is_signed;
15
           True if the type is signed.
           Meaningful for all specializations.
16
    static constexpr bool is_integer;
           True if the type is integer.
17
18
           Meaningful for all specializations.
    static constexpr bool is_exact;
19
           True if the type uses an exact representation. All integer types are exact, but not all exact types are integer. For
           example, rational and fixed-exponent representations are exact but not integer.
           Meaningful for all specializations.
20
    static constexpr int radix;
           For floating types, specifies the base or radix of the exponent representation (often 2). 196)
21
           For integer types, specifies the base of the representation. 197)
22
           Meaningful for all specializations.
23
     193) lowest () is necessary because not all floating-point representations have a smallest (most negative) value that is the negative of the largest (most
    positive) finite value.
      <sup>194)</sup> Equivalent to FLT_MANT_DIG, DBL_MANT_DIG, LDBL_MANT_DIG.
     195) Equivalent to FLT_DIG, DBL_DIG, LDBL_DIG.
     196) Equivalent to FLT_RADIX.
```

static constexpr T epsilon() throw();

```
Machine epsilon: the difference between 1 and the least value greater than 1 that is representable. <sup>198)</sup>
24
           Meaningful for all floating point types.
25
    static constexpr T round_error() throw();
           Measure of the maximum rounding error. 199)
26
    static constexpr int min_exponent;
           Minimum negative integer such that radix raised to the power of one less than that integer is a normalized floating
27
           point number.<sup>200)</sup>
           Meaningful for all floating point types.
28
    static constexpr int min_exponent10;
           Minimum negative integer such that 10 raised to that power is in the range of normalized floating point num-
29
           bers.<sup>201)</sup>
           Meaningful for all floating point types.
30
    static constexpr int max_exponent;
31
           Maximum positive integer such that radix raised to the power one less than that integer is a representable finite
           floating point number. 202)
           Meaningful for all floating point types.
32
    static constexpr int max_exponent10;
           Maximum positive integer such that 10 raised to that power is in the range of representable finite floating point
33
           numbers.<sup>203</sup>)
           Meaningful for all floating point types.
34
    static constexpr bool has_infinity;
           True if the type has a representation for positive infinity.
35
36
           Meaningful for all floating point types.
           Shall be true for all specializations in which is_iec559 != false.
37
    static constexpr bool has_quiet_NaN;
     <sup>198)</sup> Equivalent to FLT_EPSILON, DBL_EPSILON, LDBL_EPSILON.
     199) Rounding error is described in ISO/IEC 10967-1 Language independent arithmetic - Part 1 Section 5.2.8 and Annex A Rationale Section A.5.2.8
     - Rounding constants.
     <sup>200)</sup> Equivalent to FLT_MIN_EXP, DBL_MIN_EXP, LDBL_MIN_EXP.
     ^{201)} Equivalent to FLT_MIN_10_EXP, DBL_MIN_10_EXP, LDBL_MIN_10_EXP.
     <sup>202)</sup> Equivalent to FLT_MAX_EXP, DBL_MAX_EXP, LDBL_MAX_EXP.
     <sup>203)</sup> Equivalent to FLT_MAX_10_EXP, DBL_MAX_10_EXP, LDBL_MAX_10_EXP.
```

```
True if the type has a representation for a quiet (non-signaling) "Not a Number." 204)
38
           Meaningful for all floating point types.
39
           Shall be true for all specializations in which is_iec559 != false.
40
    static constexpr bool has_signaling_NaN;
           True if the type has a representation for a signaling "Not a Number." 205)
41
           Meaningful for all floating point types.
42
43
           Shall be true for all specializations in which is_iec559 != false.
    static constexpr float_denorm_style has_denorm;
           denorm_present if the type allows denormalized values (variable number of exponent bits)<sup>206</sup>, denorm_absent
44
           if the type does not allow denormalized values, and denorm_indeterminate if it is indeterminate at compile time
           whether the type allows denormalized values.
           Meaningful for all floating point types.
45
    static constexpr bool has_denorm_loss;
           True if loss of accuracy is detected as a denormalization loss, rather than as an inexact result.<sup>207)</sup>
46
    static constexpr T infinity() throw();
           Representation of positive infinity, if available. 208)
47
           Meaningful for all specializations for which has_infinity != false. Required in specializations for which
48
           is_iec559 != false.
    static constexpr T quiet_NaN() throw();
           Representation of a quiet "Not a Number," if available. 209)
49
           Meaningful for all specializations for which has_quiet_NaN != false. Required in specializations for which
50
           is_iec559 != false.
    static constexpr T signaling_NaN() throw();
           Representation of a signaling "Not a Number," if available. 210)
51
           Meaningful for all specializations for which has_signaling_NaN != false. Required in specializations for
52
           which is_iec559 != false.
    static constexpr T denorm_min() throw();
     <sup>204)</sup> Required by LIA-1.
     <sup>205)</sup> Required by LIA-1.
     <sup>206)</sup> Required by LIA-1.
     <sup>207)</sup> See IEC 559.
     <sup>208)</sup> Required by LIA-1.
     <sup>209)</sup> Required by LIA-1.
     <sup>210)</sup> Required by LIA-1.
```

```
Minimum positive denormalized value. 211)
53
           Meaningful for all floating point types.
54
           In specializations for which has_denorm == false, returns the minimum positive normalized value.
55
    static constexpr bool is_iec559;
           True if and only if the type adheres to IEC 559 standard. 212)
56
           Meaningful for all floating point types.
57
    static constexpr bool is_bounded;
           True if the set of values representable by the type is finite. (213) [Note: All built-in types are bounded. This member
58
           would be false for arbitrary precision types. — end note]
           Meaningful for all specializations.
59
    static constexpr bool is_modulo;
           True if the type is modulo. 214) A type is modulo if it is possible to add two positive numbers and have a result that
60
           wraps around to a third number that is less.
           Generally, this is false for floating types, true for unsigned integers, and true for signed integers on most
           machines.
           Meaningful for all specializations.
62
    static constexpr bool traps;
           true if, at program startup, there exists a value of the type that would cause an arithmetic operation using that
63
           value to trap.<sup>215)</sup>
           Meaningful for all specializations.
64
    static constexpr bool tinyness_before;
           true if tinyness is detected before rounding. 216)
65
           Meaningful for all floating point types.
66
    static constexpr float_round_style round_style;
           The rounding style for the type.<sup>217)</sup>
67
           Meaningful for all floating point types. Specializations for integer types shall return round_toward_zero.
68
     211) Required by LIA-1.
     <sup>212)</sup> International Electrotechnical Commission standard 559 is the same as IEEE 754.
     <sup>213)</sup> Required by LIA-1.
     <sup>214)</sup> Required by LIA-1.
     <sup>215)</sup> Required by LIA-1.
     <sup>216)</sup> Refer to IEC 559. Required by LIA-1.
     <sup>217)</sup> Equivalent to FLT_ROUNDS. Required by LIA-1.
```

18.2.1.3 Type float_round_style

[round.style]

```
namespace std {
  enum float_round_style {
    round_indeterminate = -1,
    round_toward_zero = 0,
    round_to_nearest = 1,
    round_toward_infinity = 2,
    round_toward_neg_infinity = 3
  };
}
```

- 1 The rounding mode for floating point arithmetic is characterized by the values:
 - round_indeterminate if the rounding style is indeterminable
 - round_toward_zero if the rounding style is toward zero
 - round_to_nearest if the rounding style is to the nearest representable value
 - round_toward_infinity if the rounding style is toward infinity
 - round_toward_neg_infinity if the rounding style is toward negative infinity

18.2.1.4 Type float_denorm_style

[denorm.style]

```
namespace std {
  enum float_denorm_style {
    denorm_indeterminate = -1,
    denorm_absent = 0,
    denorm_present = 1
  };
}
```

- 1 The presence or absence of denormalization (variable number of exponent bits) is characterized by the values:
 - denorm_indeterminate if it cannot be determined whether or not the type allows denormalized values
 - denorm_absent if the type does not allow denormalized values
 - denorm_present if the type does allow denormalized values

18.2.1.5 numeric_limits specializations

[numeric.special]

- All members shall be provided for all specializations. However, many values are only required to be meaningful under certain conditions (for example, epsilon() is only meaningful if is_integer is false). Any value that is not "meaningful" shall be set to 0 or false.
- 2 [Example:

```
namespace std {
   template<> class numeric_limits<float> {
   public:
     static constexpr bool is_specialized = true;
     inline static constexpr float min() throw() { return 1.17549435E-38F; }
     inline static constexpr float max() throw() { return 3.40282347E+38F; }
     inline static constexpr float lowest() throw() { return -3.40282347E+38F; }
     static constexpr int digits = 24;
     static constexpr int digits10 = 6;
     static constexpr int max_digits10 = 9;
     static constexpr bool is_signed = true;
     static constexpr bool is_integer = false;
     static constexpr bool is_exact = false;
     static constexpr int radix = 2;
     inline static constexpr float epsilon() throw()
                                                      { return 1.19209290E-07F; }
     inline static constexpr float round_error() throw() { return 0.5F; }
     static constexpr int min_exponent = -125;
     static constexpr int min_exponent10 = - 37;
     static constexpr int max_exponent = +128;
     static constexpr int max_exponent10 = + 38;
     static constexpr bool has_infinity
                                                    = true;
     static constexpr bool has_quiet_NaN
                                                    = true;
     static constexpr bool has_signaling_NaN
                                                   = true;
     static constexpr float_denorm_style has_denorm = denorm_absent;
     static constexpr bool has_denorm_loss
                                                    = false;
     inline static constexpr float infinity()
                                                   throw() { return ...; }
     inline static constexpr float quiet_NaN()
                                                   throw() { return ...; }
     inline static constexpr float signaling_NaN() throw() { return ...; }
     inline static constexpr float denorm_min()
                                                   throw() { return min(); }
     static constexpr bool is_iec559 = true;
     static constexpr bool is_bounded = true;
     static constexpr bool is_modulo = false;
     static constexpr bool traps
     static constexpr bool tinyness_before = true;
     static constexpr float_round_style round_style = round_to_nearest;
   };
 }
— end example]
```

The specialization for bool shall be provided as follows:

template<> class numeric_limits<bool> {

²¹⁸⁾LLONG_MAX, LLONG_MIN, and ULLONG_MAX added by TR1.

static constexpr bool is_specialized = true;

static constexpr bool min() throw() { return false; }

namespace std {

public:

```
static constexpr bool max() throw() { return true; }
       static constexpr bool lowest() throw() { return false; }
       static constexpr int digits = 1;
       static constexpr int digits10 = 0;
       static constexpr int max_digits10 = 0;
       static constexpr bool is_signed = false;
       static constexpr bool is_integer = true;
       static constexpr bool is_exact = true;
       static constexpr int radix = 2;
       static constexpr bool epsilon() throw() { return 0; }
       static constexpr bool round_error() throw() { return 0; }
       static constexpr int min_exponent = 0;
       static constexpr int min_exponent10 = 0;
       static constexpr int max_exponent = 0;
       static constexpr int max_exponent10 = 0;
       static constexpr bool has_infinity = false;
       static constexpr bool has_quiet_NaN = false;
       static constexpr bool has_signaling_NaN = false;
       static constexpr float_denorm_style has_denorm = denorm_absent;
       static constexpr bool has_denorm_loss = false;
       static constexpr bool infinity() throw() { return 0; }
       static constexpr bool quiet_NaN() throw() { return 0; }
       static constexpr bool signaling_NaN() throw() { return 0; }
       static constexpr bool denorm_min() throw() { return 0; }
       static constexpr bool is_iec559 = false;
       static constexpr bool is_bounded = true;
       static constexpr bool is_modulo = false;
       static constexpr bool traps = false;
       static constexpr bool tinyness_before = false;
       static constexpr float_round_style round_style = round_toward_zero;
     };
  }
18.2.2 C Library
                                                                                               [c.limits]
Header <climits> (Table 18)<sup>218)</sup>
```

The contents are the same as the Standard C library header 1 imits.h>. [Note: The types of the constants defined by

Table 18: Header <climits> synopsis

Type			Name(s)		
Values:					
CHAR_BIT	INT_MAX	LONG_MAX	SCHAR_MIN	SHRT_MIN	ULLONG_MAX
CHAR_MAX	LLONG_MAX	LONG_MIN	SCHAR_MAX	UCHAR_MAX	ULONG_MAX
CHAR_MIN	LLONG_MIN	MB_LEN_MAX	SHRT_MAX	UINT_MAX	USHRT_MAX
INT_MIN					

macros in <climits> are not required to match the types to which the macros refer. — end note]

3 Header <cfloat> (Table 19)²¹⁹⁾

Table 19: Header <cfloat> synopsis

Type		Name(s)	
		rume(3)	
Values:			
DBL_DIG	DBL_MIN_EXP	FLT_MAX_EXP	LDBL_MANT_DIG
DBL_EPSILON	DECIMAL_DIG	FLT_MIN	LDBL_MAX_10_EXP
DBL_MANT_DIG	FLT_DIG	FLT_MIN_10_EXP	LDBL_MAX_EXP
DBL_MAX	FLT_EPSILON	FLT_MIN_EXP	LDBL_MAX
DBL_MAX_10_EXP	FLT_EVAL_METHOD	FLT_RADIX	LDBL_MIN
DBL_MAX_EXP	FLT_MANT_DIG	FLT_ROUNDS	LDBL_MIN_10_EXP
DBL_MIN	FLT_MAX	LDBL_DIG	LDBL_MIN_EXP
DBL_MIN_10_EXP	FLT_MAX_10_EXP	LDBL_EPSILON	

4 The contents are the same as the Standard C library header <float.h>.

SEE ALSO: ISO C subclause 7.1.5, 5.2.4.2.2, 5.2.4.2.1.

18.3 Integer types

[cstdint]

18.3.1 Header <cstdint> synopsis [cstdint.syn]

```
namespace std {
  typedef signed integer type int8_t; // optional
  typedef signed integer type int16_t; //optional
  typedef signed integer type int32_t; // optional
  typedef signed integer type int64_t; // optional
  typedef signed integer type int_fast8_t;
  typedef signed integer type int_fast16_t;
  typedef signed integer type int_fast32_t;
  typedef signed integer type int_fast64_t;
 typedef signed integer type int_least8_t;
```

²¹⁹⁾DECIMAL_DIG and FLT_EVAL_METHOD added by TR1.

```
typedef signed integer type int_least16_t;
       typedef signed integer type int_least32_t;
       typedef signed integer type int_least64_t;
       typedef signed integer type intmax_t;
       typedef signed integer type intptr_t;
                                                      // optional
       typedef unsigned integer type uint8_t;
                                                      // optional
       typedef unsigned integer type uint16_t;
                                                      // optional
       typedef unsigned integer type uint32_t;
                                                      // optional
       typedef unsigned integer type uint64_t;
                                                      // optional
       typedef unsigned integer type uint_fast8_t;
       typedef unsigned integer type uint_fast16_t;
       typedef unsigned integer type uint_fast32_t;
       typedef unsigned integer type uint_fast64_t;
       typedef unsigned integer type uint_least8_t;
       typedef unsigned integer type uint_least16_t;
       typedef unsigned integer type uint_least32_t;
       typedef unsigned integer type uint_least64_t;
       typedef unsigned integer type uintmax_t;
       typedef unsigned integer type uintptr_t;
                                                      // optional
     } // namespace std
1 The header also defines numerous macros of the form:
       INT_[FAST LEAST]{8 16 32 64}_MIN
       [U]INT_[FAST LEAST]{8 16 32 64}_MAX
       INT{MAX PTR}_MIN
```

plus function macros of the form:

[U] INT{MAX PTR}_MAX

SIZE_MAX

```
[U]INT{8 16 32 64 MAX}_C
```

{PTRDIFF SIG_ATOMIC WCHAR WINT}{_MAX _MIN}

The header defines all functions, types, and macros the same as C99 subclause 7.18. [Note: The macros defined by <stdint> are provided unconditionally. In particular, the symbols __STDC_LIMIT_MACROS and __STDC_CONSTANT_- MACROS (mentioned in C99 footnotes 219, 220, and 222) play no role in C++. — end note]

18.3.2 The header <stdint.h>

[stdinth]

The header behaves as if it includes the header <cstdint>, and provides sufficient using declarations to declare in the

Type Name(s)

Macros: EXIT_FAILURE EXIT_SUCCESS

Functions: abort atexit at_quick_exit exit quick_exit

Table 20: Header <cstdlib> synopsis

global namespace all type names defined in the header <cstdint>.

18.4 Start and termination

[support.start.term]

- Header <cstdlib> (partial), Table 20:
- The contents are the same as the Standard C library header <stdlib.h>, with the following changes:

abort(void)

- The function abort () has additional behavior in this International Standard:
 - The program is terminated without executing destructors for objects of automatic or static storage duration and without calling the functions passed to atexit() (3.6.3).

```
extern "C" int atexit(void (*f)(void))
extern "C++" int atexit(void (*f)(void))
```

- 4 *Effects:* The atexit() functions register the function pointed to by f to be called without arguments at normal program termination.
- 5 *Implementation limits:* The implementation shall support the registration of at least 32 functions.
- 6 Returns: The atexit() function returns zero if the registration succeeds, nozero if it fails.

exit(int status)

- 7 The function exit() has additional behavior in this International Standard:
 - First, objects with static storage duration are destroyed and functions registered by calling atexit are called. Non-local objects with static storage duration are destroyed in the reverse order of the completion of their constructor. (Automatic objects are not destroyed as a result of calling exit().)²²⁰⁾ Functions registered with atexit are called in the reverse order of their registration, except that a function is called after any previously registered functions that had already been called at the time it was registered.²²¹⁾ A function registered with atexit before a non-local object obj1 of static storage duration is initialized will not be called until obj1's destruction has completed. A function registered with atexit after a non-local object obj2 of static storage duration is initialized will be called before obj2's destruction starts. A local static object obj3 is destroyed at the same time it would be if a function calling the obj3 destructor were registered with atexit at the completion of the obj3 constructor.

²²⁰⁾ Objects with automatic storage duration are all destroyed in a program whose function main() contains no automatic objects and executes the call to exit(). Control can be transferred directly to such a main() by throwing an exception that is caught in main().

²²¹⁾ A function is called for every time it is registered.

If control leaves a registered function called by exit because the function does not provide a handler for a thrown exception, terminate() shall be called.

- Next, all open C streams (as mediated by the function signatures declared in <cstdio>) with unwritten buffered data are flushed, all open C streams are closed, and all files created by calling tmpfile() are removed.²²²⁾
- Finally, control is returned to the host environment. If status is zero or EXIT_SUCCESS, an implementationdefined form of the status successful termination is returned. If status is EXIT_FAILURE, an implementationdefined form of the status unsuccessful termination is returned. Otherwise the status returned is implementationdefined.²²³⁾
- The function exit() never returns to its caller. 8

```
extern "C" int at_quick_exit(void (*f)(void));
extern "C++" int at_quick_exit(void (*f)(void));
```

- Effects: The at_quick_exit() functions register the function pointed to by f to be called without arguments when quick_exit is called. The at_quick_exit() functions shall be thread safe. [Note: The at_quick_exit registrations are distinct from the atexit registrations, and applications may need to call both registration functions with the same argument. — end note]
- *Implementation limits:* The implementation shall support the registration of at least 32 functions. 10
- Returns: zero if the registration succeeds, non-zero if it fails. 11

```
void quick_exit(int status)
```

Effects: Functions registered by calls to at_quick_exit are called in the reverse order of their registration, 12 except that a function shall be called after any previously registered functions that had already been called at the time it was registered. Objects shall not be destroyed as a result of calling quick_exit.

If control leaves a registered function called by quick_exit because the function does not provide a handler for a thrown exception, terminate() shall be called.

After calling registered functions, quick_exit shall call _Exit(status). [Note: The standard file buffers are not flushed. SEE: ISO C subclause 7.20.4.4. — end note]

The function quick_exit() never returns to its caller.

SEE ALSO: subclauses 3.6, 3.6.3, ISO C subclause 7.10.4.

18.5 Dynamic memory management

[support.dynamic]

The header <new> defines several functions that manage the allocation of dynamic storage in a program. It also defines components for reporting storage management errors.

Header <new> synopsis

13

²²²⁾ Any C streams associated with cin, cout, etc (27.3) are flushed and closed when static objects are destroyed in the previous phase. The function

```
namespace std {
  class bad_alloc;
  struct nothrow_t {};
  extern const nothrow_t nothrow;
 typedef void (*new_handler)();
 new_handler set_new_handler(new_handler new_p) throw();
void* operator new(std::size_t size) throw(std::bad_alloc);
void* operator new(std::size_t size, const std::nothrow_t&) throw();
void operator delete(void* ptr) throw();
void operator delete(void* ptr, const std::nothrow_t&) throw();
void* operator new[](std::size_t size) throw(std::bad_alloc);
void* operator new[](std::size_t size, const std::nothrow_t&) throw();
void operator delete[](void* ptr) throw();
void operator delete[](void* ptr, const std::nothrow_t&) throw();
void* operator new (std::size_t size, void* ptr) throw();
void* operator new[](std::size_t size, void* ptr) throw();
void operator delete (void* ptr, void*) throw();
void operator delete[](void* ptr, void*) throw();
```

SEE ALSO: 1.7, 3.7.3, 5.3.4, 5.3.5, 12.5, 20.6. 18.5.1 Storage allocation and deallocation

[new.delete]

Except where otherwise specified, the provisions of (3.7.3) apply to the library versions of operator new and operator delete.

18.5.1.1 Single-object forms

[new.delete.single]

```
void* operator new(std::size_t size) throw(std::bad_alloc);
```

- 1 *Effects:* The *allocation function* (3.7.3.1) called by a *new-expression* (5.3.4) to allocate size bytes of storage suitably aligned to represent any object of that size.
- 2 *Replaceable:* a C++ program may define a function with this function signature that displaces the default version defined by the C++ Standard library.
- *Required behavior:* Return a non-null pointer to suitably aligned storage (3.7.3), or else throw a bad_alloc exception. This requirement is binding on a replacement version of this function.
- 4 Default behavior:
 - Executes a loop: Within the loop, the function first attempts to allocate the requested storage. Whether the attempt involves a call to the Standard C library function malloc is unspecified.
 - Returns a pointer to the allocated storage if the attempt is successful. Otherwise, if the last argument to set_new_handler() was a null pointer, throw bad_alloc.
 - Otherwise, the function calls the current *new_handler* (18.5.2.2). If the called function returns, the loop repeats.

— The loop terminates when an attempt to allocate the requested storage is successful or when a called *new_handler* function does not return.

```
void* operator new(std::size_t size, const std::nothrow_t&) throw();
```

- 5 *Effects:* Same as above, except that it is called by a placement version of a *new-expression* when a C++ program prefers a null pointer result as an error indication, instead of a bad_alloc exception.
- *Replaceable:* a C++ program may define a function with this function signature that displaces the default version defined by the C++ Standard library.
- *Required behavior:* Return a non-null pointer to suitably aligned storage (3.7.3), or else return a null pointer. This nothrow version of operator new returns a pointer obtained as if acquired from the (possibly replaced) ordinary version. This requirement is binding on a replacement version of this function.
- 8 *Default behavior:* Calls operator new(size). If the call returns normally, returns the result of that call. Otherwise, returns a null pointer.
- 9 [Example:

- 10 Effects: The deallocation function (3.7.3.2) called by a delete-expression to render the value of ptr invalid.
- 11 *Replaceable:* a C++ program may define a function with this function signature that displaces the default version defined by the C++ Standard library.
- Requires: ptr shall be a null pointer or its value shall be a value returned by an earlier call to the (possibly replaced) operator new(std::size_t) or operator new(std::size_t,const std::nothrow_t&) which has not been invalidated by an intervening call to operator delete(void*).
- Default behavior: If ptr is null, does nothing. Otherwise, reclaims the storage allocated by the earlier call to operator new.
- Remarks: It is unspecified under what conditions part or all of such reclaimed storage will be allocated by subsequent calls to operator new or any of calloc, malloc, or realloc, declared in <cstdlib>.

```
void operator delete(void* ptr, const std::nothrow_t&) throw();
```

- 15 *Effects:* The *deallocation function* (3.7.3.2) called by the implementation to render the value of ptr invalid when the constructor invoked from a nothrow placement version of the *new-expression* throws an exception.
- *Replaceable:* a C++ program may define a function with this function signature that displaces the default version defined by the C++ Standard library.
- 17 Default behavior: calls operator delete(ptr).

18.5.1.2 Array forms [new.delete.array]

```
void* operator new[](std::size_t size) throw(std::bad_alloc);
```

- Effects: The allocation function (3.7.3.1) called by the array form of a new-expression (5.3.4) to allocate size bytes of storage suitably aligned to represent any array object of that size or smaller.²²⁴
- 2 *Replaceable:* a C++ program can define a function with this function signature that displaces the default version defined by the C++ Standard library.
- *Required behavior:* Same as for operator new(std::size_t). This requirement is binding on a replacement version of this function.
- 4 Default behavior: Returns operator new(size).

```
void* operator new[](std::size_t size, const std::nothrow_t&) throw();
```

- *Effects:* Same as above, except that it is called by a placement version of a *new-expression* when a C++ program prefers a null pointer result as an error indication, instead of a bad_alloc exception.
- *Replaceable:* a C++ program can define a function with this function signature that displaces the default version defined by the C++ Standard library.
- *Required behavior:* Return a non-null pointer to suitably aligned storage (3.7.3), or return a null pointer. This requirement is binding on a replacement version of this function.
- 8 *Default behavior:* Calls operator new[](size). If the call returns normally, returns the result of that call. Otherwise, returns a null pointer.

```
void operator delete[](void* ptr) throw();
void operator delete[](void* ptr, const std::nothrow_t&) throw();
```

- 9 *Effects:* The *deallocation function* (3.7.3.2) called by the array form of a *delete-expression* to render the value of ptr invalid.
- Replaceable: a C++ program can define a function with this function signature that displaces the default version defined by the C++ Standard library.
- Requires: ptr shall be a null pointer or its value shall be the value returned by an earlier call to operator new[](std::size_t,const std::nothrow_t&) which has not been invalidated by an intervening call to operator delete[](void*).
- 12 Default behavior: Calls operator delete(ptr).

```
void operator delete[](void* ptr, const std::nothrow_t&) throw();
```

- 13 *Effects*: The *deallocation function* (3.7.3.2) called by the implementation to render the value of ptr invalid when the constructor invoked from a nothrow placement version of the array *new-expression* throws an exception.
- *Replaceable:* a C++ program may define a function with this function signature that displaces the default version defined by the C++ Standard library.

²²⁴⁾ It is not the direct responsibility of operator new[](std::size_t) or operator delete[](void*) to note the repetition count or element size of the array. Those operations are performed elsewhere in the array new and delete expressions. The array new expression, may, however, increase the size argument to operator new[](std::size_t) to obtain space to store supplemental information.

Default behavior: calls operator delete[](ptr).

18.5.1.3 Placement forms

15

[new.delete.placement]

These functions are reserved, a C++ program may not define functions that displace the versions in the Standard C++ library (17.4.3). The provisions of (3.7.3) do not apply to these reserved placement forms of operator new and operator delete.

```
void* operator new(std::size_t size, void* ptr) throw();
         Returns: ptr.
2
         Remarks: Intentionally performs no other action.
3
         [ Example: This can be useful for constructing an object at a known address:
4
            void* place = operator new(sizeof(Something));
            Something* p = new (place) Something();
          — end example ]
   void* operator new[](std::size_t size, void* ptr) throw();
5
         Returns: ptr.
         Remarks: Intentionally performs no other action.
6
   void operator delete(void* ptr, void*) throw();
7
         Effects: Intentionally performs no action.
         Remarks: Default function called when any part of the initialization in a placement new expression that invokes
8
         the library's non-array placement operator new terminates by throwing an exception (5.3.4).
   void operator delete[](void* ptr, void*) throw();
         Effects: Intentionally performs no action.
9
         Remarks: Default function called when any part of the initialization in a placement new expression that invokes
10
```

the library's array placement operator new terminates by throwing an exception (5.3.4).

18.5.2 Storage allocation errors

[alloc.errors]

18.5.2.1 Class bad_alloc

[bad.alloc]

```
namespace std {
  class bad_alloc : public exception {
  public:
    bad_alloc() throw();
    bad_alloc(const bad_alloc&) throw();
    bad_alloc& operator=(const bad_alloc&) throw();
    virtual const char* what() const throw();
};
```

}

5

The class bad_alloc defines the type of objects thrown as exceptions by the implementation to report a failure to allocate storage.

```
bad_alloc() throw();
```

- 2 Effects: Constructs an object of class bad_alloc.
- 3 Remarks: The result of calling what () on the newly constructed object is implementation-defined.

```
bad_alloc(const bad_alloc&) throw();
bad_alloc& operator=(const bad_alloc&) throw();
```

4 Effects: Copies an object of class bad_alloc.

```
virtual const char* what() const throw();
```

Returns: An implementation-defined NTBS.

18.5.2.2 Type new_handler

[new.handler]

```
typedef void (*new_handler)();
```

- The type of a *handler function* to be called by operator new() or operator new[]() (18.5.1) when they cannot satisfy a request for additional storage.
- 2 Required behavior: A new_handler shall perform one of the following:
 - make more storage available for allocation and then return;
 - throw an exception of type bad_alloc or a class derived from bad_alloc;
 - call either abort() or exit();

18.5.2.3 set_new_handler

[set.new.handler]

```
new_handler set_new_handler(new_handler new_p) throw();
```

- 1 Effects: Establishes the function designated by new_p as the current new_handler.
- *Returns:* 0 on the first call, the previous new_handler on subsequent calls.

18.6 Type identification

[support.rtti]

The header <typeinfo> defines a type associated with type information generated by the implementation. It also defines two types for reporting dynamic type identification errors.

Header <typeinfo> synopsis

2

4

5

6

7

8

play as a wstring (21.2, 22.2.1.4)

```
namespace std {
    class type_info;
    class bad_cast;
    class bad_typeid;
SEE ALSO: 5.2.7, 5.2.8.
                                                                                                     [type.info]
18.6.1 Class type_info
  namespace std {
    class type_info {
    public:
      virtual ~type_info();
      bool operator==(const type_info& rhs) const;
      bool operator!=(const type_info& rhs) const;
      bool before(const type_info& rhs) const;
       const char* name() const;
      type_info(const type_info& rhs) = delete;
                                                                 // cannot be copied
      type_info& operator=(const type_info& rhs) = delete; // cannot be copied
    };
  }
The class type_info describes type information generated by the implementation. Objects of this class effectively store
a pointer to a name for the type, and an encoded value suitable for comparing two types for equality or collating order.
The names, encoding rule, and collating sequence for types are all unspecified and may differ between programs.
bool operator==(const type_info& rhs) const;
      Effects: Compares the current object with rhs.
      Returns: true if the two values describe the same type.
bool operator!=(const type_info& rhs) const;
      Returns: !(*this == rhs).
bool before(const type_info& rhs) const;
      Effects: Compares the current object with rhs.
      Returns: true if *this precedes rhs in the implementation's collation order.
const char* name() const;
      Returns: an implementation-defined NTBS.
      Remarks: The message may be a null-terminated multibyte string (17.3.2.1.3.2), suitable for conversion and dis-
```

bad_typeid() throw();

2

3

Effects: Constructs an object of class bad_typeid.

```
18.6.2 Class bad_cast
                                                                                                        [bad.cast]
     namespace std {
       class bad_cast : public exception {
       public:
         bad_cast() throw();
         bad_cast(const bad_cast&) throw();
         bad_cast& operator=(const bad_cast&) throw();
         virtual const char* what() const throw();
       };
     }
  The class bad_cast defines the type of objects thrown as exceptions by the implementation to report the execution of
   an invalid dynamic-cast expression (5.2.7).
   bad_cast() throw();
2
         Effects: Constructs an object of class bad_cast.
3
         Remarks: The result of calling what () on the newly constructed object is implementation-defined.
       bad_cast(const bad_cast&) throw();
       bad_cast& operator=(const bad_cast&) throw();
         Effects: Copies an object of class bad_cast.
   virtual const char* what() const throw();
5
         Returns: An implementation-defined NTBS.
6
         Remarks: The message may be a null-terminated multibyte string (17.3.2.1.3.2), suitable for conversion and dis-
         play as a wstring (21.2, 22.2.1.4)
                                                                                                     [bad.typeid]
   18.6.3 Class bad_typeid
     namespace std {
       class bad_typeid : public exception {
       public:
         bad_typeid() throw();
         bad_typeid(const bad_typeid&) throw();
         bad_typeid& operator=(const bad_typeid&) throw();
         virtual const char* what() const throw();
       };
     }
  The class bad_typeid defines the type of objects thrown as exceptions by the implementation to report a null pointer
   in a typeid expression (5.2.8).
```

Draft

Remarks: The result of calling what () on the newly constructed object is implementation-defined.

18.7 Exception handling

[support.exception]

The header <exception> defines several types and functions related to the handling of exceptions in a C++ program.

Header <exception> synopsis

```
namespace std {
 class exception;
 class bad_exception;
 class nested_exception;
 typedef void (*unexpected_handler)();
 unexpected_handler set_unexpected(unexpected_handler f) throw();
 void unexpected();
 typedef void (*terminate_handler)();
 terminate_handler set_terminate(terminate_handler f) throw();
 void terminate();
 bool uncaught_exception() throw();
 typedef unspecified exception_ptr;
 exception_ptr current_exception();
 void rethrow_exception(exception_ptr p);
 template<class E> exception_ptr copy_exception(E e);
 template <class T> void throw_with_nested(T&& t); // [[noreturn]]
  template <class E> void rethrow_if_nested(const E& e);
```

SEE ALSO: 15.5.

18.7.1 Class exception

[exception]

```
namespace std {
  class exception {
  public:
    exception() throw();
    exception(const exception&) throw();
```

2

3

4

5

6

7

8

9

```
exception& operator=(const exception&) throw();
      virtual ~exception() throw();
      virtual const char* what() const throw();
    };
  }
The class exception defines the base class for the types of objects thrown as exceptions by C++ Standard library
components, and certain expressions, to report errors detected during program execution.
exception() throw();
      Effects: Constructs an object of class exception.
      Remarks: Does not throw any exceptions.
exception(const exception&) throw();
exception& operator=(const exception&) throw();
      Effects: Copies an exception object.
      Remarks: The effects of calling what () after assignment are implementation-defined.
virtual ~exception() throw();
      Effects: Destroys an object of class exception.
      Remarks: Does not throw any exceptions.
virtual const char* what() const throw();
      Returns: An implementation-defined NTBS.
      Remarks: The message may be a null-terminated multibyte string (17.3.2.1.3.2), suitable for conversion and dis-
      play as a wstring (21.2, 22.2.1.4). The return value remains valid until the exception object from which it is
      obtained is destroyed or a non-const member function of the exception object is called.
```

18.7.2 Violating exception-specifications

[exception.unexpected]

18.7.2.1 Class bad_exception

[bad.exception]

```
namespace std {
  class bad_exception : public exception {
  public:
    bad_exception() throw();
    bad_exception(const bad_exception&) throw();
    bad_exception& operator=(const bad_exception&) throw();
    virtual const char* what() const throw();
  };
}
```

The class bad_exception defines the type of objects thrown as described in (15.5.2).

```
bad_exception() throw();
```

- 2 Effects: Constructs an object of class bad_exception.
- 3 Remarks: The result of calling what () on the newly constructed object is implementation-defined.

```
bad_exception(const bad_exception&) throw();
bad_exception& operator=(const bad_exception&) throw();
```

4 Effects: Copies an object of class bad_exception.

```
virtual const char* what() const throw();
```

- 5 Returns: An implementation-defined NTBS.
- *Remarks:* The message may be a null-terminated multibyte string (17.3.2.1.3.2), suitable for conversion and display as a wstring (21.2, 22.2.1.4).

18.7.2.2 Type unexpected_handler

[unexpected.handler]

typedef void (*unexpected_handler)();

- The type of a *handler function* to be called by unexpected() when a function attempts to throw an exception not listed in its *exception-specification*.
- 2 Required behavior: An unexpected_handler shall not return. See also 15.5.2.
- 3 Default behavior: The implementation's default unexpected_handler calls terminate().

18.7.2.3 set_unexpected

[set.unexpected]

unexpected_handler set_unexpected(unexpected_handler f) throw();

- 1 Effects: Establishes the function designated by f as the current unexpected_handler.
- 2 Requires: f shall not be a null pointer.
- 3 Returns: The previous unexpected_handler.

18.7.2.4 unexpected [unexpected]

void unexpected();

- 1 Called by the implementation when a function exits via an exception not allowed by its *exception-specification* (15.5.2). May also be called directly by the program.
- 2 Effects: Calls the unexpected_handler function in effect immediately after evaluating the throw-expression (18.7.2.2), if called by the implementation, or calls the current unexpected_handler, if called by the program.

448

18.7.3 Abnormal termination

[exception.terminate]

18.7.3.1 Type terminate_handler

[terminate.handler]

typedef void (*terminate_handler)();

- The type of a *handler function* to be called by terminate() when terminating exception processing.
- 2 Required behavior: A terminate_handler shall terminate execution of the program without returning to the caller.
- 3 Default behavior: The implementation's default terminate_handler calls abort().

18.7.3.2 set_terminate

[set.terminate]

terminate_handler set_terminate(terminate_handler f) throw();

- 1 *Effects:* Establishes the function designated by f as the current handler function for terminating exception processing.
- 2 Requires: f shall not be a null pointer.
- 3 Returns: The previous terminate_handler.

18.7.3.3 terminate [terminate]

void terminate();

- 1 Called by the implementation when exception handling must be abandoned for any of several reasons (15.5.1). May also be called directly by the program.
- 2 Effects: Calls the terminate_handler function in effect immediately after evaluating the throw-expression (18.7.3.1), if called by the implementation, or calls the current terminate_handler function, if called by the program.

18.7.4 uncaught_exception

[uncaught]

bool uncaught_exception() throw();

- Returns: true after completing evaluation of a throw-expression until either completing initialization of the exception-declaration in the matching handler or entering unexpected() due to the throw; or after entering terminate() for any reason other than an explicit call to terminate(). [Note: This includes stack unwinding (15.2). —end note]
- 2 Remarks: When uncaught_exception() is true, throwing an exception can result in a call of terminate() (15.5.1).

18.7.5 Exception Propagation

[propagation]

typedef unspecified exception_ptr;

- The type exception_ptr can be used to refer to an exception object.
- 2 exception_ptr shall be DefaultConstructible, CopyConstructible, Assignable and EqualityComparable. exception_ptr's operations shall not throw exceptions.
- Two objects of type exception_ptr are equivalent and compare equal if and only if they refer to the same exception.
- The default constructor of exception_ptr produces the null value of the type. The null value is equivalent only to itself.
- An object of type exception_ptr can be compared for equality with a null pointer constant and assigned a null pointer constant. The effect shall be as if exception_ptr() had been used in place of the null pointer constant.
- 6 [Note: An implementation might use a reference-counted smart pointer as exception_ptr. end note]

```
exception_ptr current_exception();
```

- *Returns:* An exception_ptr object that refers to the currently handled exception or a copy of the currently handled exception, or a null exception_ptr object if no exception is being handled. If the function needs to allocate memory and the attempt fails, it returns an exception_ptr object that refers to an instance of bad_alloc. It is unspecified whether the return values of two successive calls to current_exception refer to the same exception object. [*Note:* that is, it is unspecified whether current_exception creates a new copy each time it is called. end note]
- 8 *Throws:* nothing.

```
void rethrow_exception(exception_ptr p);
```

- 9 Requires: p shall not be a null pointer.
- 10 Throws: the exception object to which p refers.

```
template<class E> exception_ptr copy_exception(E e);
```

[*Note*: this function is provided for convenience and efficiency reasons. — end note]

18.7.6 nested_exception

12

[except.nested]

```
namespace std {
  class nested_exception {
```

```
public:
 nested_exception() throw();
 nested_exception(const nested_exception&) throw() = default;
 nested_exception& operator=(const nested_exception&) throw() = default;
 virtual ~nested_exception() = default;
  // access functions
 void rethrow_nested() const; //[[noreturn]]
 exception_ptr nested_ptr() const;
};
template<class T> void throw_with_nested(T&& t); //[[noreturn]]
template <class E> void rethrow_if_nested(const E& e);
```

- The class nested_exception is designed for use as a mixin through multiple inheritance. It captures the currently handled exception and stores it for later use.
- 2 [Note: nested_exception has a virtual destructor to make it a polymorphic class. Its presence can be tested for with dynamic_cast. — end note]

```
nested_exception() throw();
```

3 *Effects*: The constructor calls current_exception() and stores the returned value.

```
void rethrow_nested() const; // [[noreturn]]
```

Throws: the stored exception captured by this nested_exception object. 4

```
exception_ptr nested_ptr() const;
```

Returns: the stored exception captured by this nested_exception object. 5

```
template <class T> void throw_with_nested(T&& t); // [[noreturn]]
```

- Requires: T shall be CopyConstructible. 6
- Throws: If T is a non-union class type not derived from nested_exception, an exception of unspecified type 7 that is publicly derived from both T and nested_exception, otherwise t.

```
template <class E> void rethrow_if_nested(const E& e);
```

Effects: Calls e.rethrow_nested() only if e is publicly derived from nested_exception.

18.8 Other runtime support

8

[support.runtime]

- 1 Headers <cstdarg> (variable arguments), <cset jmp> (nonlocal jumps), <ctime> (system clock clock(), time()), <csignal>(signal handling), <cstdlib>(runtime environment getenv(), system()), and <cstdbool>(__bool_true_false_are_defined).
- 2 The contents of these headers are the same as the Standard C library headers <stdarg.h>, <setjmp.h>, <time.h>, <signal.h>, and <stdlib.h> respectively, with the following changes:

Table 21: Header <cstdarg> synopsis

Type		Name(s)	
Macros:	va_arg	va_end	va_start
va_copy			
Type:	va_list		

Table 22: Header <csetjmp> synopsis

Type	Name(s)
Macro:	setjmp
Type:	jmp_buf
Function :	longjmp

Table 23: Header <ctime> synopsis

Type	Name(s)	
Macro:	CLOCKS_PER_SEC	
Type:	clock_t	
Function :	clock	

Table 24: Header <csignal> synopsis

	Table 24. Header	CDIEHUI	synopsis	
Type	Name(s)			
Macros:	SIGABRT	SIGILL	SIGSEGV	SIG_DFL
SIG_IGN	SIGFPE	SIGINT	SIGTERM	SIG_ERR
Type:	sig_atomic_t			
Functions :	raise	signal		

Table 25: Header <cstdlib> synopsis

1 do 10 25. 110 dae	1 .00041	is symopsis
Type	Nan	ne(s)
Functions :	getenv	system

Table 26: Header <cstdbool> synopsis

Type	Name(s)
Macro:	bool_true_false_are_defined

The restrictions that ISO C places on the second parameter to the va_start() macro in header <stdarg.h> are different in this International Standard. The parameter parmN is the identifier of the rightmost parameter in the variable parameter list of the function definition (the one just before the ...). 225) If the parameter parmN is declared with a function, array, or reference type, or with a type that is not compatible with the type that results when passing an argument for which there is no parameter, the behavior is undefined.

SEE ALSO: ISO C subclause 4.8.1.1.

The function signature longjmp(jmp_buf jbuf, int val) has more restricted behavior in this International Standard. A setjmp/longjmp call pair has undefined behavior if replacing the setjmp and longjmp by catch and throw would destroy any automatic objects.

SEE ALSO: ISO C subclause 7.10.4, 7.8, 7.6, 7.12.

- The header <cstdbool> and the header <stdbool.h> shall not define macros named bool, true, and false.
- The common subset of the C and C++ languages consists of all declarations, definitions, and expressions that may appear in a well formed C++ program and also in a conforming C program. A POF ("plain old function") is a function that uses only features from this common subset, and that does not directly or indirectly use any function that is not a POF, except that it may use functions defined in clause 29 that are not member functions. All signal handlers shall have C linkage. A POF that could be used as a signal handler in a conforming C program does not produce undefined behavior when used as a signal handler in a C++ program. The behavior of any other function used as a signal handler in a C++ program is implementation-defined.²²⁶⁾

²²⁵⁾Note that va_start is required to work as specified even if unary operator& is overloaded for the type of parmN.

²²⁶⁾ In particular, a signal handler using exception handling is very likely to have problems

Chapter 19 Diagnostics library

[diagnostics]

- 1 This clause describes components that C++ programs may use to detect and report error conditions.
- 2 The following subclauses describe components for reporting several kinds of exceptional conditions, documenting program assertions, and a global variable for error number codes, as summarized in Table 27.

Table 27: Dia	gnostics library	summary
---------------	------------------	---------

Subclause	Header(s)
19.1 Exception classes	<stdexcept></stdexcept>
19.2 Assertions	<cassert></cassert>
19.3 Error numbers	<cerrno></cerrno>
19.4 System error support	<system_error></system_error>

19.1 Exception classes

[std.exceptions]

- The Standard C++ library provides classes to be used to report certain errors (17.4.4.8) in C++ programs. In the error model reflected in these classes, errors are divided into two broad categories: *logic* errors and *runtime* errors.
- 2 The distinguishing characteristic of logic errors is that they are due to errors in the internal logic of the program. In theory, they are preventable.
- 3 By contrast, runtime errors are due to events beyond the scope of the program. They cannot be easily predicted in advance. The header <stdexcept> defines several types of predefined exceptions for reporting errors in a C++ program. These exceptions are related by inheritance.

Header <stdexcept> synopsis

```
namespace std {
  class logic_error;
    class domain_error;
    class invalid_argument;
    class length_error;
    class out_of_range;
  class runtime_error;
    class range_error;
    class overflow_error;
    class underflow_error;
}
```

19.1 Exception classes Diagnostics library 454

[logic.error]

19.1.1 Class logic_error

```
namespace std {
       class logic_error : public exception {
         explicit logic_error(const string& what_arg);
         explicit logic_error(const char* what_arg);
     }
  The class logic_error defines the type of objects thrown as exceptions to report errors presumably detectable before
   the program executes, such as violations of logical preconditions or class invariants.
   logic_error(const string& what_arg);
        Effects: Constructs an object of class logic_error.
2
        Postcondition: strcmp(what(), what_arg.c_str()) == 0.
3
   logic_error(const char* what_arg);
4
        Effects: Constructs an object of class logic_error.
        Postcondition: strcmp(what(), what_arg) == 0.
5
   19.1.2 Class domain_error
                                                                                                [domain.error]
     namespace std {
       class domain_error : public logic_error {
         explicit domain_error(const string& what_arg);
         explicit domain_error(const char* what_arg);
       };
  The class domain_error defines the type of objects thrown as exceptions by the implementation to report domain
   domain_error(const string& what_arg);
        Effects: Constructs an object of class domain_error.
2
        Postcondition: strcmp(what(), what_arg.c_str()) == 0.
3
   domain_error(const char* what_arg);
        Effects: Constructs an object of class domain_error.
4
5
        Postcondition: strcmp(what(), what_arg) == 0.
```

19.1.5 Class out_of_range

[out.of.range]

```
19.1.3 Class invalid_argument
                                                                                            [invalid.argument]
     namespace std {
       class invalid_argument : public logic_error {
         explicit invalid_argument(const string& what_arg);
         explicit invalid_argument(const char* what_arg);
       };
     }
1 The class invalid_argument defines the type of objects thrown as exceptions to report an invalid argument.
   invalid_argument(const string& what_arg);
2
        Effects: Constructs an object of class invalid_argument.
        Postcondition: strcmp(what(), what_arg.c_str()) == 0.
3
   invalid_argument(const char* what_arg);
        Effects: Constructs an object of class invalid_argument.
4
        Postcondition: strcmp(what(), what_arg) == 0.
5
                                                                                                 [length.error]
   19.1.4 Class length_error
     namespace std {
       class length_error : public logic_error {
         explicit length_error(const string& what_arg);
         explicit length_error(const char* what_arg);
       };
     }
  The class length_error defines the type of objects thrown as exceptions to report an attempt to produce an object
   whose length exceeds its maximum allowable size.
   length_error(const string& what_arg);
        Effects: Constructs an object of class length_error.
2
3
        Postcondition: strcmp(what(), what_arg.c_str()) == 0.
   length_error(const char* what_arg);
        Effects: Constructs an object of class length_error.
4
5
        Postcondition: strcmp(what(), what_arg) == 0.
```

19.1 Exception classes Diagnostics library 456

namespace std {

```
class out_of_range : public logic_error {
         explicit out_of_range(const string& what_arg);
         explicit out_of_range(const char* what_arg);
       };
     }
  The class out_of_range defines the type of objects thrown as exceptions to report an argument value not in its expected
   range.
   out_of_range(const string& what_arg);
        Effects: Constructs an object of class out_of_range.
2
3
        Postcondition: strcmp(what(), what_arg.c_str()) == 0.
   out_of_range(const char* what_arg);
        Effects: Constructs an object of class out_of_range.
4
        Postcondition: strcmp(what(), what_arg) == 0.
5
   19.1.6 Class runtime_error
                                                                                               [runtime.error]
     namespace std {
       class runtime_error : public exception {
         explicit runtime_error(const string& what_arg);
         explicit runtime_error(const char* what_arg);
       };
     }
1 The class runtime_error defines the type of objects thrown as exceptions to report errors presumably detectable only
   when the program executes.
   runtime_error(const string& what_arg);
        Effects: Constructs an object of class runtime_error.
2
        Postcondition: strcmp(what(), what_arg.c_str()) == 0.
3
   runtime_error(const char* what_arg);
        Effects: Constructs an object of class runtime_error.
4
        Postcondition: strcmp(what(), what_arg) == 0.
5
   19.1.7 Class range_error
                                                                                                  [range.error]
```

```
namespace std {
       class range_error : public runtime_error {
         explicit range_error(const string& what_arg);
         explicit range_error(const char* what_arg);
       };
     }
  The class range_error defines the type of objects thrown as exceptions to report range errors in internal computations.
   range_error(const string& what_arg);
2
        Effects: Constructs an object of class range_error.
        Postcondition: strcmp(what(), what_arg.c_str()) == 0.
3
   range_error(const char* what_arg);
4
        Effects: Constructs an object of class range_error.
        Postcondition: strcmp(what(), what_arg) == 0.
5
   19.1.8 Class overflow_error
                                                                                               [overflow.error]
     namespace std {
       class overflow_error : public runtime_error {
       public:
         explicit overflow_error(const string& what_arg);
         explicit overflow_error(const char* what_arg);
       };
     }
  The class overflow_error defines the type of objects thrown as exceptions to report an arithmetic overflow error.
   overflow_error(const string& what_arg);
2
        Effects: Constructs an object of class overflow_error.
3
        Postcondition: strcmp(what(), what_arg.c_str()) == 0.
   overflow_error(const char* what_arg);
        Effects: Constructs an object of class overflow_error.
4
        Postcondition: strcmp(what(), what_arg) == 0.
5
                                                                                             [underflow.error]
   19.1.9 Class underflow_error
     namespace std {
       class underflow_error : public runtime_error {
         explicit underflow_error(const string& what_arg);
```

Draft

19.2 Assertions Diagnostics library 458

```
explicit underflow_error(const char* what_arg);
};
}
```

1 The class underflow_error defines the type of objects thrown as exceptions to report an arithmetic underflow error.

```
underflow_error(const string& what_arg);
```

- 2 Effects: Constructs an object of class underflow_error.
- 3 Postcondition: strcmp(what(), what_arg.c_str()) == 0.

```
underflow_error(const char* what_arg);
```

- 4 Effects: Constructs an object of class underflow_error.
- 5 Postcondition: strcmp(what(), what_arg) == 0.

19.2 Assertions [assertions]

The header <cassert>, described in (Table 28), provides a macro for documenting C++ program assertions and a mechanism for disabling the assertion checks.

Table 28: Header <cassert> synopsis

Type	Name(s)
Macro:	assert

2 The contents are the same as the Standard C library header <assert.h>.

SEE ALSO: ISO C subclause 7.2.

19.3 Error numbers [errno]

The header <cerrno is described in (Table 29). Its contents are the same as the POSIX header <errno.h>, except that errno shall be defined as a macro. [*Note:* The intent is to remain in close alignment with the POSIX standard. —end note]

Type	Name(s)				
Macros:	ECONNREFUSED	EIO	ENODEV	ENOTEMPTY	ERANGE
E2BIG	ECONNRESET	EISCONN	ENOENT	ENOTRECOVERABLE	EROFS
EACCES	EDEADLK	EISDIR	ENOEXEC	ENOTSOCK	ESPIPE
EADDRINUSE	EDESTADDRREQ	EL00P	ENOLCK	ENOTSUP	ESRCH
EADDRNOTAVAIL	EDOM	EMFILE	ENOLINK	ENOTTY	ETIME
EAFNOSUPPORT	EEXIST	EMLINK	ENOMEM	ENXIO	ETIMEDOUT
EAGAIN	EFAULT	EMSGSIZE	ENOMSG	EOPNOTSUPP	ETXTBSY
EALREADY	EFBIG	ENAMETOOLONG	ENOPROTOOPT	EOVERFLOW	EWOULDBLOCK
EBADF	EHOSTUNREACH	ENETDOWN	ENOSPC	EOWNERDEAD	EXDEV
EBADMSG	EIDRM	ENETRESET	ENOSR	EPERM	errno
EBUSY	EILSEQ	ENETUNREACH	ENOSTR	EPIPE	
ECANCELED	EINPROGRESS	ENFILE	ENOSYS	EPROTO	
ECHILD	EINTR	ENOBUFS	ENOTCONN	EPROTONOSUPPORT	
ECONNABORTED	EINVAL	ENODATA	ENOTDIR	EPROTOTYPE	

Table 29: Header <cerrno> synopsis

SEE ALSO: ISO C subclause 7.1.4, 7.2, Amendment 1 subclause 4.3.

19.4 System error support

[syserr]

- 1 This subclause describes components that the standard library and C++ programs may use to report error conditions originating from the operating system or other low-level application program interfaces.
- 2 Components described in this subclause shall not change the value of errno (19.3). Implementations are encouraged but not required to leave unchanged the error states provided by other libraries.

Header <system_error> synopsis

```
namespace std {
  class error_category;
  class error_code;
  class error_condition;
  class system_error;
 template <class T>
  struct is_error_code_enum : public false_type {};
  template <class T>
  struct is_error_condition_enum : public false_type {};
 {\tt namespace\ posix\_error\ \{}
    enum posix_errno {
      address_family_not_supported,
                                           // EAFNOSUPPORT
      address_in_use,
                                           // EADDRINUSE
                                           // EADDRNOTAVAIL
      address_not_available,
      already_connected,
                                          //EISCONN
      argument_list_too_long,
                                           //E2BIG
```

Draft

```
argument_out_of_domain,
                                      // EDOM
bad_address,
                                      // EFAULT
bad_file_descriptor,
                                      // EBADF
bad_message,
                                      // EBADMSG
broken_pipe,
                                      //EPIPE
                                      // ECONNABORTED
connection_aborted,
connection_already_in_progress,
                                      // EALREADY
connection_refused,
                                      // ECONNREFUSED
connection_reset,
                                      // ECONNRESET
cross_device_link,
                                      // EXDEV
destination_address_required,
                                      // EDESTADDRREQ
device_or_resource_busy,
                                      // EBUSY
directory_not_empty,
                                      // ENOTEMPTY
executable_format_error,
                                      // ENOEXEC
file_exists,
                                      // EEXIST
file_too_large,
                                      //EFBIG
filename_too_long,
                                      // ENAMETOOLONG
function_not_supported,
                                      // ENOSYS
host_unreachable,
                                      // EHOSTUNREACH
identifier_removed,
                                      //EIDRM
illegal_byte_sequence,
                                      //EILSEQ
inappropriate_io_control_operation, //ENOTTY
interrupted,
                                      //EINTR
invalid_argument,
                                      //EINVAL
invalid_seek,
                                      // ESPIPE
io_error,
                                      //EIO
is_a_directory,
                                      //EISDIR
message_size,
                                      //EMSGSIZE
network_down,
                                      // ENETDOWN
network_reset,
                                      // ENETRESET
network_unreachable,
                                      // ENETUNREACH
no_buffer_space,
                                      // ENOBUFS
no_child_process,
                                      // ECHILD
no_link,
                                      //ENOLINK
no_lock_available,
                                      // ENOLCK
no_message_available,
                                      // ENODATA
no_message,
                                      // ENOMSG
no_protocol_option,
                                      // ENOPROTOOPT
no_space_on_device,
                                      // ENOSPC
no_stream_resources,
                                      // ENOSR
no_such_device_or_address,
                                      //ENXIO
no_such_device,
                                      // ENODEV
no_such_file_or_directory,
                                      // ENOENT
no_such_process,
                                      // ESRCH
                                      //ENOTDIR
not_a_directory,
                                      // ENOTSOCK
not_a_socket,
                                      // ENOSTR
not_a_stream,
not_connected,
                                      // ENOTCONN
not_enough_memory,
                                      // ENOMEM
                                      // ENOTSUP
not_supported,
```

```
// ECANCELED
      operation_canceled,
      operation_in_progress,
                                           //EINPROGRESS
      operation_not_permitted,
                                           // EPERM
      operation_not_supported,
                                           // EOPNOTSUPP
                                           // EWOULDBLOCK
      operation_would_block,
                                           // EOWNERDEAD
      owner_dead,
      permission_denied,
                                           // EACCES
     protocol_error,
                                           // EPROTO
     protocol_not_supported,
                                           // EPROTONOSUPPORT
     read_only_file_system,
                                           // EROFS
     resource_deadlock_would_occur,
                                           // EDEADLK
     resource_unavailable_try_again,
                                           // F.AGATN
     result_out_of_range,
                                           // ERANGE
      state_not_recoverable,
                                           // ENOTRECOVERABLE
      stream_timeout,
                                           //ETIME
      text_file_busy,
                                           // ETXTBSY
      timed_out,
                                           // ETIMEDOUT
     too_many_files_open_in_system,
                                           //ENFILE
                                           //EMFILE
     too_many_files_open,
     too_many_links,
                                           // EMLINK
      too_many_symbolic_link_levels,
                                           // EL00P
                                           // EOVERFLOW
      value_too_large,
      wrong_protocol_type,
                                           // EPROTOTYPE
   };
      // namespace posix_error
 template <> struct is_error_condition_enum<posix_error::posix_errno>
    : public true_type {}
 namespace posix_error {
    error_code make_error_code(posix_errno e);
   error_condition make_error_condition(posix_errno e);
      // namespace posix_error
 // 19.4.4 Comparison operators:
 bool operator==(const error_code& lhs, const error_code& rhs);
 bool operator==(const error_code& lhs, const error_condition& rhs);
 bool operator==(const error_condition& lhs, const error_code& rhs);
 bool operator==(const error_condition& lhs, const error_condition& rhs);
 bool operator!=(const error_code& lhs, const error_code& rhs);
 bool operator!=(const error_code& lhs, const error_condition& rhs);
 bool operator!=(const error_condition& lhs, const error_code& rhs);
 bool operator!=(const error_condition& lhs, const error_condition& rhs);
} // namespace std
```

- The value of each enum posix_errno constant shall be the same as the value of the <cerrno> macro shown in the above synopsis. Whether or not the <system_error> implementation exposes the <cerrno> macros is unspecified.
- 4 The is_error_code_enum and is_error_condition_enum templates may be specialized for user-defined types to indicate that such a type is eligible for class error_code and class error_condition automatic conversions,

respectively.

19.4.1 Class error_category

[syserr.errcat]

19.4.1.1 Class error_category overview

[syserr.errcat.overview]

The class error_category serves as a base class for types used to identify the source and encoding of a particular category of error code. Classes may be derived from error_category to support categories of errors in addition to those defined in this International Standard. Such classes shall behave as specified in this subclause. [Note: error_category objects are passed by reference, and two such objects are equal if they have the same address. This means that applications using custom error_category types should create a single object of each such type. —end note]

```
namespace std {
    class error_category {
    public:
      virtual ~error_category();
      error_category(const error_category&) = delete;
      error_category& operator=(const error_category&) = delete;
      virtual const char* name() const = 0;
      virtual error_condition default_error_condition(int ev) const;
      virtual bool equivalent(int code, const error_condition& condition) const;
      virtual bool equivalent(const error_code& code, int condition) const;
      virtual string message(int ev) const = 0;
      bool operator==(const error_category& rhs) const;
      bool operator!=(const error_category& rhs) const;
      bool operator<(const error_category& rhs) const;</pre>
    };
    const error_category& get_posix_category();
    const error_category& get_system_category();
    static const error_category& posix_category = get_posix_category();
    static const error_category& native_category system_category = get_system_category();
      // namespace std
19.4.1.2 Class error_category virtual members
```

[syserr.errcat.virtuals]

```
virtual const char* name() const = 0;
        Returns: A string naming the error category.
1
        Throws: Nothing.
2
   virtual error_condition default_error_condition(int ev) const;
        Returns: error_condition(ev, *this).
3
        Throws: Nothing.
4
   virtual bool equivalent(int code, const error_condition& condition) const;
```

```
5
         Returns: default_error_condition(code) == condition.
         Throws: Nothing.
6
   virtual bool equivalent(const error_code& code, int condition) const;
7
         Returns: *this == code.category() && code.value() == condition.
         Throws: Nothing.
8
   virtual string message(int ev) const = 0;
         Returns: A string that describes the error condition denoted by ev.
9
         Throws: Nothing.
10
   19.4.1.3 Class error_category non-virtual members
                                                                                      [syserr.errcat.nonvirtuals]
   bool operator==(const error_category& rhs) const;
         Returns: this == &rhs.
   bool operator!=(const error_category& rhs) const;
         Returns: !(*this == rhs).
   bool operator<(const error_category& rhs) const;</pre>
         Returns: less<const error_category*>()(this, &rhs).
3
         [Note: less (20.5.7) provides a total ordering for pointers. — end note]
         Throws: Nothing.
   19.4.1.4 Program defined classes derived from error_category
                                                                                         [syserr.errcat.derived]
   virtual const char *name() const = 0;
         Returns: a string naming the error category.
1
         Throws: Nothing.
   virtual error_condition default_error_condition(int ev) const;
         Returns: An object of type error_condition that corresponds to ev.
3
         Throws: Nothing.
4
   virtual bool equivalent(int code, const error_condition& condition) const;
         Returns: true if, for the category of error represented by *this, code is considered equivalent to condition;
5
         otherwise, false.
         Throws: Nothing.
```

```
virtual bool equivalent(const error_code& code, int condition) const;
```

- *Returns:* true if, for the category of error represented by *this, code is considered equivalent to condition; otherwise, false.
- 8 *Throws:* Nothing.

1

19.4.1.5 Error category objects

[syserr.errcat.objects]

```
const error_category& get_posix_category();
```

- Returns: A reference to an object of a type derived from class error_category.
- 2 Remarks: The object's default_error_condition and equivalent virtual functions shall behave as specified for the class error_category. The object's name virtual function shall return a pointer to the string "POSIX".

```
const error_category& get_system_category();
```

- 3 Returns: A reference to an object of a type derived from class error_category.
- 4 Remarks: The object's equivalent virtual functions shall behave as specified for class error_category. The object's name virtual function shall return a pointer to the string "system". The object's default_error_condition virtual function shall behave as follows:

If the argument ev corresponds to a POSIX errno value posv, the function shall return error_condition(posv, posix_category). Otherwise, the function shall return error_condition(ev, system_category). What constitutes correspondence for any given operating system is unspecified. [Note: The number of potential system error codes is large and unbounded, and some may not correspond to any POSIX errno value. Thus implementations are given latitude in determining correspondence. —end note]

19.4.2 Class error_code

[syserr.errcode]

19.4.2.1 Class error_code overview

[syserr.errcode.overview]

The class error_code describes an object used to hold error code values, such as those originating from the operating system or other low-level application program interfaces. [Note: Class error_code is an adjunct to error reporting by exception. —end note]

```
typename enable_if<is_error_code_enum<ErrorCodeEnum>::value>::type&
             operator=(ErrorCodeEnum e);
         void clear();
         // 19.4.2.4 observers:
         int value() const;
         const error_category& category() const;
         error_condition default_error_condition() const;
         string message() const;
         explicit operator bool() const;
       private:
                                       // exposition only
         int val_;
         const error_category& cat_; // exposition only
       // 19.4.2.5 non-member functions:
       bool operator<(const error_code& lhs, const error_code& rhs);</pre>
       template <class charT, class traits>
         basic_ostream<charT,traits>&
           operator<<(basic_ostream<charT,traits>& os, const error_code& ec);
        // namespace std
   19.4.2.2 Class error_code constructors
                                                                                   [syserr.errcode.constructors]
   error_code();
        Effects: Constructs an object of type error_code.
1
        Postconditions: val_ == 0 and cat_ == system_category.
2
        Throws: Nothing.
3
   error_code(int val, const error_category& cat);
4
        Effects: Constructs an object of type error_code.
        Postconditions: val_ == val and cat_ == cat.
5
        Throws: Nothing.
6
   template <class ErrorCodeEnum>
     error_code(ErrorCodeEnum e,
       typename enable_if<is_error_code_enum<ErrorCodeEnum>::value>::type * = 0);
        Effects: Constructs an object of type error_code.
7
        Postconditions: *this == make_error_code(e).
        Throws: Nothing.
9
```

Throws: Nothing.

10

```
19.4.2.3 Class error_code modifiers
                                                                                    [syserr.errcode.modifiers]
   void assign(int val, const error_category& cat);
        Postconditions: val_ == val and cat_ == cat.
1
        Throws: Nothing.
2
   template <class ErrorCodeEnum>
     typename enable_if<is_error_code_enum<ErrorCodeEnum>::value>::type&
       operator=(ErrorCodeEnum e);
        Postconditions: *this == make_error_code(e).
3
        Returns: *this.
4
        Throws: Nothing.
5
   void clear();
        Postconditions: value() == 0 and category() == system_category.
   19.4.2.4 Class error_code observers
                                                                                   [syserr.errcode.observers]
   int value() const;
        Returns: val_.
        Throws: Nothing.
2
   const error_category& category() const;
3
        Returns: cat_.
        Throws: Nothing.
4
   error_condition default_error_condition() const;
5
        Returns: category().default_error_condition(value()).
        Throws: Nothing.
6
   string message() const;
7
        Returns: category().message(value()).
        Throws: Nothing.
8
   explicit operator bool() const;
        Returns: value() != 0.
9
```

19.4.2.5 Class error_code non-member functions

[syserr.errcode.nonmembers]

```
error_code make_error_code(posix_errno e);
    Returns: error_code(e, posix_category).
bool operator<(const error_code& lhs, const error_code& rhs);

Returns: lhs.category() < rhs.category() || lhs.category() == rhs.category() && lhs.value() < rhs.value().

Throws: Nothing.

template <class charT, class traits> basic_ostream<charT,traits>& operator<<(basic_ostream<charT,traits>& os, const error_code& ec);

Effects: os << ec.category().name() << ':' << ec.value().</pre>
```

19.4.3 Class error_condition

[syserr.errcondition]

19.4.3.1 Class error_condition overview

[syserr.errcondition.overview]

The class error_condition describes an object used to hold values identifying error conditions. [Note: error_condition values are portable abstractions, while error_code values (19.4.2) are implementation specific. —end note]

```
namespace std {
  class error_condition {
  public:
    // 19.4.3.2 constructors:
    error_condition();
    error_condition(int val, const error_category& cat);
    template <class ErrorConditionEnum>
      error_condition(ErrorConditionEnum e,
        typename enable_if<is_error_condition_enum<ErrorConditionEnum> >::type* = 0);
    // 19.4.3.3 modifiers:
    void assign(int val, const error_category& cat);
    template<typename ErrorConditionEnum>
      typename enable_if<is_error_condition_enum<ErrorConditionEnum>, error_code>::type &
        operator=( ErrorConditionEnum e );
    void clear();
    // 19.4.3.4 observers:
    int value() const;
    const error_category& category() const;
    string message() const;
    explicit operator bool() const;
  private:
```

```
// exposition only
         int val_;
         const error_category& cat_; // exposition only
       };
       // 19.4.3.5 non-member functions:
       bool operator<(const error_condition& lhs, const error_condition& rhs);</pre>
     } // namespace std
   19.4.3.2 Class error_condition constructors
                                                                              [syserr.errcondition.constructors]
   error_condition();
        Effects: Constructs an object of type error_condition.
1
        Postconditions: val_ == 0 and cat_ == posix_category.
2
3
        Throws: Nothing.
   error_condition(int val, const error_category& cat);
        Effects: Constructs an object of type error_condition.
4
        Postconditions: val_ == val and cat_ == cat.
5
        Throws: Nothing.
   template <class ErrorConditionEnum>
     error_condition(ErrorConditionEnum e,
       typename enable_if<is_error_condition_enum<ErrorConditionEnum>::value>::type * = 0);
        Effects: Constructs an object of type error_condition.
7
8
        Postcondition: *this == make_error_condition(e).
        Throws: Nothing.
   19.4.3.3 Class error_condition modifiers
                                                                                 [syserr.errcondition.modifiers]
   void assign(int val, const error_category& cat);
        Postconditions: val_ == val and cat_ == cat.
1
2
        Throws: Nothing.
   template <class ErrorConditionEnum>
     typename enable_if<is_error_condition_enum<ErrorConditionEnum>::value>::type&
       operator=(ErrorConditionEnum e);
3
        Postcondition: *this == make_error_condition(e).
        Throws: Nothing.
4
   void clear();
```

Postconditions: value() == 0 and category() == posix_category.

```
[syserr.errcondition.observers]
   19.4.3.4 Class error_condition observers
   int value() const;
        Returns: val_.
1
        Throws: Nothing.
2
   const error_category& category() const;
3
        Returns: cat_.
4
        Throws: Nothing.
   string message() const;
5
        Returns: category().message(value()).
        Throws: Nothing.
6
   explicit operator bool() const;
7
        Returns: value() != 0.
        Throws: Nothing.
   19.4.3.5 Class error_condition non-member functions
                                                                          [syserr.errcondition.nonmembers]
   error_condition make_error_condition(posix_errno e);
        Returns: error_condition(e, posix_category).
   bool operator<(const error_condition& lhs, const error_condition& rhs);</pre>
        Returns: lhs.category() < rhs.category() || lhs.category() == rhs.category() && lhs.value()
1
        < rhs.value().
        Throws: Nothing.
2
   19.4.4 Comparison operators
                                                                                          [syserr.compare]
   bool operator==(const error_code& lhs, const error_code& rhs);
        Returns: lhs.category() == rhs.category() && lhs.value() == rhs.value().
        Throws: Nothing.
   bool operator==(const error_code& lhs, const error_condition& rhs);
```

```
2
        Returns: lhs.category().equivalent(lhs.value(), rhs) || rhs.category.equivalent(lhs, rhs.value()).
        Throws: Nothing.
3
   bool operator==(const error_condition& lhs, const error_code& rhs);
4
        Returns: rhs.category().equivalent(rhs.value(), lhs) || lhs.category.equivalent(rhs, lhs.value()).
        Throws: Nothing.
5
   bool operator == (const error_condition& lhs, const error_condition& rhs);
        Returns: lhs.category() == rhs.category() && lhs.value() == rhs.value().
6
        Throws: Nothing.
7
   bool operator!=(const error_code& lhs, const error_code& rhs);
   bool operator!=(const error_code& lhs, const error_condition& rhs);
   bool operator!=(const error_condition& lhs, const error_code& rhs);
   bool operator!=(const error_condition& lhs, const error_condition& rhs);
        Returns: !(lhs == rhs).
8
        Throws: Nothing.
```

19.4.5 Class system_error

[syserr.syserr]

19.4.5.1 Class system_error overview

[syserr.syserr.overview]

- The class system_error describes an exception object used to report error conditions that have an associated error code. Such error conditions typically originate from the operating system or other low-level application program interfaces.
- 2 [*Note:* If an error represents an out-of-memory condition, implementations are encouraged to throw an exception object of type bad_alloc 18.5.2.1 rather than system_error. *end note*]

19.4.5.2 Class system_error members

[syserr.syserr.members]

system_error(error_code ec, const string& what_arg);

```
1
         Effects: Constructs an object of class system_error.
         Postconditions: code() == ec and strcmp(runtime_error::what(), what_arg.c_str()) == 0.
2
   system_error(error_code ec);
         Effects: Constructs an object of class system_error.
3
         Postconditions: code() == ec and strcmp(runtime_error::what(), "") == 0.
4
   system_error(int ev, const error_category& ecat,
     const string& what_arg);
5
         Effects: Constructs an object of class system_error.
         Postconditions: code() == error_code(ev, ecat) and strcmp(runtime_error::what(), what_arg.c_-
6
         str()) == 0.
   system_error(int ev, const error_category& ecat);
         Effects: Constructs an object of class system_error.
7
         Postconditions: code() == error_code(ev, ecat) and strcmp(runtime_error::what(), "") == 0.
8
   const error_code& code() const throw();
         Returns: ec or error_code(ev, ecat), from the constructor, as appropriate.
9
   const char *what() const throw();
         Returns: An NTBS incorporating runtime_error::what() and code().message().
10
         [ Note: One possible implementation would be:
           if (msg.empty()) {
             try {
               std::string tmp = runtime_error::what();
               if (code()) {
                 if (!tmp.empty())
                   tmp += ": ";
                 tmp += code().message();
               }
               swap(msg, tmp);
             } catch(...) {
               return runtime_error::what();
           return msg.c_str();
         —end note]
```

Chapter 20 General utilities library

[utilities]

- This clause describes components used by other elements of the C++ Standard Library. These components may also be used by C++ programs.
- 2 The following clauses describe utility and allocator requirements, utility components, tuples, type traits templates, function objects, dynamic memory management utilities, and date/time utilities, as summarized in Table 30.

Table 30: General utilities library summary

Subclause	Header(s)
20.1 Requirements	
20.2 Utility components	<utility></utility>
20.3 Tuples	<tuple></tuple>
20.4 Type traits	<type_traits></type_traits>
20.5 Function objects	<functional></functional>
	<memory></memory>
20.6 Memory	<cstdlib></cstdlib>
	<cstring></cstring>
20.7 Date and time	<ctime></ctime>

20.1 Requirements

[utility.requirements]

20.1.1 describes requirements on types used to instantiate templates defined in the C++ Standard Library. 20.1.2 describes the requirements on storage allocators.

20.1.1 Template argument requirements

[utility.arg.requirements]

- The template definitions in the C++ Standard Library refer to various named requirements whose details are set out in tables 31–38. In these tables, T is a type to be supplied by a C++ program instantiating a template; a, b, and c are values of type const T; s and t are modifiable lvalues of type T; u is a value of type (possibly const) T; and rv is a non-const rvalue of type T.
- In general, a default constructor is not required. Certain container class member function signatures specify the default constructor as a default argument. T() shall be a well-defined expression (8.5) if one of those signatures is called using the default argument (8.3.6).

Table 31: EqualityComparable requirements [equalitycomparable]

	1 ,	
expression	return type	requirement
a == b	convertible to bool	== is an equivalence relation, that is, it has the follow-
		ing properties:
		— For all a, a == a.
		— If a == b, then b == a.
		— If $a == b$ and $b == c$, then $a == c$.

Table 32: LessThanComparable requirements [lessthancomparable]

expression return type			require	ment	
a < b	convertible to bool	< is a stri	ct weak orde	ring relatio	n (25.3)

Table 33: MoveConstructible requirements [moveconstructible]

expression post-condition		
T t = rv	t is equivalent to the value of rv before the construction	
[Note: There is no requirement on the value of rv after the		
construction	. — end note]	

Table 34: CopyConstructible requirements [copyconstructible]

	· - • •
expression	post-condition
T t = u	the value of u is unchanged and is equivalent to t
[Note: A ty	ype that satisfies the CopyConstructible re-
quirements a	also satisfies the MoveConstructible require-
ments. — en	d note]

Table 35: MoveAssignable requirements [moveassignable]

expression	return type	return value	post-condition
t = rv	T&	t	t is equivalent to the value of rv before the assigment
[Note: There is no requirement on the value of rv after the			
assignment. — end note]			

Table 36: CopyAssignable requirements [copyassignable]

		- F J	4 [- • F 3 9 1	
expression	return type	return value	post-condition	
t = u	T&	t	t is equivalent to u, the value of u is unchanged	
[Note: A type that satisfies the CopyAssignable require-				
ments also satisfies the MoveAssignable requirements. —				
end note]				

Table 37: Swappable requirements [swappable]

		e e e app as ze redamento [s app as ze]			
expression	return type	post-condition			
swap(s,t)	void	t has the value originally held by s and s has the value originally			
	held by t				
The Swappab	ole requiremen	at is met by satisfying one or more of the following con-			
ditions:					
— T is Swappable if T satisfies the CopyConstructible requirements (Table 34)					
and the CopyAssignable requirements (Table 36);					
— T is Swappable if a namespace scope function named swap exists in the same					
namespace as the definition of T, such that the expression swap(t,u) is valid					
and has the semantics described in this table.					

Table 38: Destructible requirements [destructible]

expression	post-condition
u.∼T()	All resources owned by u are reclaimed, no exception is propagated.

20.1.2 Allocator requirements

[allocator.requirements]

- The library describes a standard set of requirements for *allocators*, which are objects that encapsulate the information about an allocation model. This information includes the knowledge of pointer types, the type of their difference, the type of the size of objects in this allocation model, as well as the memory allocation and deallocation primitives for it. All of the containers (clause 23) are parameterized in terms of allocators.
- 2 Table 39 describes the requirements on types manipulated through allocators. All the operations on the allocators are expected to be amortized constant time. Table 40 describes the requirements on allocator types.

Table 39: Descriptive variable definitions

Variable	Definition
T, U	any non-const, non-reference type
V	a type convertible to T
Х	an Allocator class for type T
Y	the corresponding Allocator class for type U

Variable	Definition		
t	a value of type const T&		
a, a1, a2	values of type X&		
Ъ	a value of type Y		
р	a value of type X::pointer, obtained by calling a1.allocate,		
	where a1 == a		
q	a value of type X::const_pointer obtained by conversion from		
	a value p.		
r	a value of type X::reference obtained by the expression *p.		
S	a value of type X::const_reference obtained by the		
	expression *q or by conversion from a value r.		
u	a value of type Y::const_pointer obtained by calling		
	Y::allocate, or else 0.		
v	a value of type V		
n	a value of type X::size_type.		
Args	a template parameter pack		
args	a function parameter pack with the pattern Args&&		

Table 40: Allocator requirements

expression	return type	assertion/note
		pre/post-condition
X::pointer	Pointer to T.	
X::const_pointer	Pointer to const T.	
X::reference	T&	
X::const_reference	T const&	
X::value_type	Identical to T	
X::size_type	unsigned integral	a type that can represent the size of the largest object in the allocation model.
V	type signed integral type	
X::difference_type	signed integral type	a type that can represent the difference between any two pointers in the allocation model.
typename X::template	Y	For all U (including T), Y::template
rebind <u>::other</u>		rebind <t>::other is X.</t>
a.address(r)	X::pointer	
a.address(s)	X::const_pointer	
a.allocate(n)	X::pointer	Memory is allocated for n objects of type T but
a.allocate(n,u)		objects are not constructed. allocate may raise an appropriate exception. The result is a random access iterator. [Note: If n == 0, the return value is unspecified. —end note]
a.deallocate(p,n)	(not used)	All n T objects in the area pointed to by p shall be destroyed prior to this call. n shall match the value passed to allocate to obtain this memory. Does not throw exceptions. [<i>Note:</i> p shall not be null. — end note]
a.max_size()	X::size_type	the largest value that can meaningfully be passed to X::allocate()
a1 == a2	bool	returns true iff storage allocated from each can be deallocated via the other. operator== shall be reflexive, symmetric, and transitive.
a1 != a2	bool	same as ! (a1 == a2)
X()		creates a default instance. [<i>Note:</i> a destructor is assumed. — <i>end note</i>]
X a1(a);		post: a1 == a
X a(b);		post: Y(a) == b, a == X(b)
a.construct(p,args)	(not used)	Effect: Constructs an object of type T at p by invoking T(forward <args>(args))</args>
a.destroy(p)	(not used)	Effect: Destroys the object at p

The member class template rebind in the table above is effectively a typedef template: if the name Allocator is bound

²²⁷⁾ It is intended that a allocate be an efficient means of allocating a single object of type T, even when sizeof (T) is small. That is, there is no need for a container to maintain its own "free list".

to SomeAllocator<T>, then Allocator::rebind<U>::other is the same type as SomeAllocator<U>.

- Implementations of containers described in this International Standard are permitted to assume that their Allocator template parameter meets the following two additional requirements beyond those in Table 40.
 - All instances of a given allocator type are required to be interchangeable and always compare equal to each other.
 - The typedef members pointer, const_pointer, size_type, and difference_type are required to be T*, T const*, std::size_t, and std::ptrdiff_t, respectively.
- 5 Implementors are encouraged to supply libraries that can accept allocators that encapsulate more general memory models and that support non-equal instances. In such implementations, any requirements imposed on allocators by containers beyond those requirements that appear in Table 40, and the semantics of containers and algorithms when allocator instances compare non-equal, are implementation-defined.
- If the alignment associated with a specific over-aligned type is not supported by an allocator, instantiation of the allocator for that type may fail. The allocator also may silently ignore the requested alignment. [Note: additionally, the member function allocate for that type may fail by throwing an object of type std::bad_alloc. — end note]

20.2 Utility components

[utility]

This subclause contains some basic function and class templates that are used throughout the rest of the library.

Header <utility> synopsis

```
namespace std {
  // 20.2.1, operators:
  namespace rel_ops {
    template < class T > bool operator! = (const T&, const T&);
    template < class T > bool operator > (const T&, const T&);
    template<class T> bool operator<=(const T&, const T&);</pre>
    template < class T > bool operator >= (const T&, const T&);
  // 20.2.2, forward/move:
  template <class T> struct identity;
  template <class T> T&& forward(typename identity<T>:::type&&);
  template <class T> typename remove_reference<T>::type&& move(T&&);
  // 20.2.3, pairs:
  template <class T1, class T2> struct pair;
  template <class T1, class T2>
    bool operator == (const pair < T1, T2>&, const pair < T1, T2>&);
  template <class T1, class T2>
    bool operator< (const pair<T1,T2>&, const pair<T1,T2>&);
  template <class T1, class T2>
    bool operator!=(const pair<T1,T2>&, const pair<T1,T2>&);
  template <class T1, class T2>
    bool operator> (const pair<T1,T2>&, const pair<T1,T2>&);
  template <class T1, class T2>
    bool operator>=(const pair<T1,T2>&, const pair<T1,T2>&);
```

template <class T1, class T2>

```
bool operator<=(const pair<T1,T2>&, const pair<T1,T2>&);
       template <class T1, class T2>
         void swap(pair<T1,T2>&, pair<T1,T2>&);
       template <class T1, class T2>
         void swap(pair<T1,T2>&&, pair<T1,T2>&);
       template <class T1, class T2>
         void swap(pair<T1,T2>&, pair<T1,T2>&&);
       template <class T1, class T2>
         pair<<del>typename decay<T1>::type</del> V1, typename decay<T2>::type V2> make_pair(T1&&, T2&&);
       // 20.2.3, tuple-like access to pair:
       template <class T> class tuple_size;
       template <int I, class T> class tuple_element;
       template <class T1, class T2> struct tuple_size<std::pair<T1, T2> >;
       template <class T1, class T2> struct tuple_element<0, std::pair<T1, T2> >;
       template <class T1, class T2> struct tuple_element<1, std::pair<T1, T2> >;
       template<int I, class T1, class T2> P& get(std::pair<T1, T2>&);
       template<int I, class T1, class T2> const P& get(const std::pair<T1, T2>&);
     }
   20.2.1 Operators
                                                                                                  [operators]
  To avoid redundant definitions of operator!= out of operator== and operators >, <=, and >= out of operator<, the
   library provides the following:
   template <class T> bool operator!=(const T& x, const T& y);
        Requires: Type T is EqualityComparable (31).
2
        Returns: !(x == y).
3
   template <class T> bool operator>(const T& x, const T& y);
4
        Requires: Type T is LessThanComparable (32).
        Returns: y < x.
5
   template <class T> bool operator<=(const T& x, const T& y);
6
        Requires: Type T is LessThanComparable (32).
7
        Returns: !(y < x).
   template <class T> bool operator>=(const T& x, const T& y);
8
        Requires: Type T is LessThanComparable (32).
        Returns: !(x < y).
   In this library, whenever a declaration is provided for an operator!=, operator>=, or operator<=, and
```

requirements and semantics are not explicitly provided, the requirements and semantics are as specified in this clause.

2

3

4

5

6

7

8

Returns: t.

Return type: an rvalue.

20.2.2 forward/move helpers

[forward]

The library provides templated helper functions to simplify applying move semantics to an lvalue and to simplify the implementation of forwarding functions.

```
template <class T> struct identity {
  typedef T type;
  const T& operator()(const T& x) const;
};
     [Note: The use of identity in forward forces users to explicitly specify the template parameter. This is neces-
     sary to get the correct forwarding semantics. — end note ]
const T& operator()(const T& x) const;
     Returns: x
template <class T> T&& forward(typename identity<T>::type&& t);
     [ Note: The use of identity forces users to explicitly specify the template parameter. This is necessary to get the
     correct forwarding semantics. — end note]
     Returns: t.
     Return type: If T is an Ivalue-reference type, an Ivalue; otherwise, an rvalue.
     [Example:
       template <class T, class A1, class A2>
       return shared_ptr<T>(new T(std::forward<A1>(a1), std::forward<A2>(a2)));
       }
       struct A {
         A(int&, const double&);
       };
       void g() {
          shared_ptr<A> sp1 = factory<A>(2, 1.414); // error: 2 will not bind to int&
          shared_ptr<A> sp2 = factory<A>(i, 1.414); //OK
     In the first call to factory, A1 is deduced as int, so 2 is forwarded to A's constructor as an int&& (an rvalue). In
     the second call to factory, A1 is deduced as int&, so i is forwarded to A's constructor as an int& (an Ivalue).
     In both cases, A2 is deduced as double, so 1.414 is forwarded to A's constructor as double&& (an rvalue).
      — end example ]
```

Draft

template <class T> typename remove_reference<T>::type&& move(T&& t);

[Example:
 template <class T, class A1>
 shared_ptr<T> factory(A1&& a1) {
 return shared_ptr<T>(new T(std::forward<A1>(a1)));
}

struct A {
 A();
 A(const A&); // copies from lvalues
 A(A&&); // moves from rvalues
};

In the first call to factory, A1 is deduced as A&, so a is forwarded as a non-const lvalue. This binds to the constructor A(const A&), which copies the value from a. In the second call to factory, because of the call std::move(a), A1 is deduced as A, so a is forwarded as an rvalue. This binds to the constructor A(A&&), which moves the value from a.

// "a" binds to A(const A&)

// "a" binds to A(A&&)

— end example]

11

void g() {
 A a;

shared_ptr<A> sp1 = factory<A>(a);

shared_ptr<A> sp1 = factory<A>(std::move(a));

20.2.3 Pairs [pairs]

The library provides a template for heterogeneous pairs of values. The library also provides a matching function template to simplify their construction and several templates that provide access to pair objects as if they were tuple objects (see 20.3.1.4 and 20.3.1.5).

```
namespace std {
  template <class T1, class T2>
  struct pair {
    typedef T1 first_type;
    typedef T2 second_type;
    T1 first;
    T2 second;
    pair();
    pair(const T1& x, const T2& y);
    template<class U, class V> pair(U&& x, V&& y);
    pair(pair&& p);
    template<class U, class V> pair(const pair<U, V>& p);
    template < class U, class V> pair(pair < U, V>&& p);
    template<class U, class... Args> pair(U&& x, Args&&... args);
    // allocator-extended constructors
    template <class Alloc> pair(allocator_arg_t, const Alloc& a);
```

```
template <class Alloc>
           pair(allocator_arg_t, const Alloc& a, const T1& x, const T2& y);
         template <class U, class V, class Alloc>
           pair(allocator_arg_t, const Alloc& a, U&& x, V&& y);
         template <class Alloc>
           pair(allocator_arg_t, const Alloc&, pair&& p);
         template <class U, class V, class Alloc>
           pair(allocator_arg_t, const Alloc& a, const pair<U, V>& p);
         template <class U, class V, class Alloc>
           pair(allocator_arg_t, const Alloc& a, pair<U, V>&& p);
         template <class U, class... Args>
           pair(allocator_arg_t, const Alloc& a, U&& x, Args&&... args);
         pair& operator=(pair&& p);
         template<class U, class V> pair& operator=(pair<U, V>&& p);
         void swap(pair&& p);
       };
     template <class T1, class T2, class Alloc>
       struct uses_allocator<pair<T1, T2>, Alloc>;
     template <class T1, class T2>
       struct constructible_with_allocator_prefix<pair<T1, T2>>;
     }
   template <class T1, class T2, class Alloc>
     struct uses_allocator<pair<T1, T2>, Alloc> : true_type { };
2
        Requires: Alloc shall be an Allocator (20.1.2).
        [Note: Specialization of this trait informs other library components that pair can be constructed with an allocator,
3
        even though it does not have a nested allocator_type. — end note]
   template <class T1, class T2>
     struct constructible_with_allocator_prefix<pair<T1, T2> >
       : true_type { };
        [Note: Specialization of this trait informs other library components that pair can be constructed with an allocator
        prefix argument. — end note]
   pair();
        Effects: Initializes its members as if implemented: pair(): first(), second() {}
4
   pair(const T1& x, const T2& y);
        Effects: The constructor initializes first with x and second with y.
5
   template<class U, class V> pair(U&& x, V&& y);
```

```
Effects: The constructor initializes first with std::forward<U>(x) and second with std::forward<T>(y).
6
    template<class U, class... Args> pair(U&& x, Args&&... args);
7
         Effects: The constructor initializes first with std::forward<U>(x) and second with std::forward<Args>(args)...
    pair(pair&& p);
         Effects: The constructor initializes first with std::move(p.first) and second with std::move(p.second).
8
    template<class U, class V> pair(const pair<U, V>& p);
         Effects: Initializes members from the corresponding members of the argument, performing implicit conversions
9
         as needed.
    template<class U, class V> pair(pair<U, V>&& p);
         Effects: The constructor initializes first with std::move(p.first) and second with std::move(p.second).
10
    template <class Alloc> pair(allocator_arg_t, const Alloc& a);
    template <class Alloc>
      pair(allocator_arg_t, const Alloc& a, const T1& x, const T2& y);
    template <class U, class V, class Alloc>
      pair(allocator_arg_t, const Alloc& a, U&& x, V&& y);
    template <class Alloc>
      pair(allocator_arg_t, const Alloc&, pair&& p);
    template <class U, class V, class Alloc>
      pair(allocator_arg_t, const Alloc& a, const pair<U, V>& p);
    template <class U, class V, class Alloc>
      pair(allocator_arg_t, const Alloc& a, pair<U, V>&& p);
    template <class U, class... Args>
      pair(allocator_arg_t, const Alloc& a, U&& x, Args&&... args);
11
         Requires: Alloc shall be an Allocator (20.1.2).
         Effects: The members first and second are both allocator constructed (20.6.2) with a.
12
    pair& operator=(pair&& p);
13
         Effects: Assigns to first with std::move(p.first) and to second with std::move(p.second).
         Returns: *this.
14
    template<class U, class V> pair& operator=(pair<U, V>&& p);
         Effects: Assigns to first with std::move(p.first) and to second with std::move(p.second).
15
         Returns: *this.
16
    void swap(pair&& p);
17
         Effects: Swaps first with p.first and second with p.second.
         Requires: first_type and second_type shall be Swappable.
18
```

```
template <class T1, class T2>
      bool operator==(const pair<T1, T2>& x, const pair<T1, T2>& y);
         Returns: x.first == y.first && x.second == y.second.
19
    template <class T1, class T2>
      bool operator<(const pair<T1, T2>& x, const pair<T1, T2>& y);
         Returns: x.first < y.first || (!(y.first < x.first) && x.second < y.second).
20
    template<class T1, class T2> void swap(pair<T1, T2>& x, pair<T1, T2>& y);
    template<class T1, class T2> void swap(pair<T1, T2>&& x, pair<T1, T2>& y);
    template<class T1, class T2> void swap(pair<T1, T2>& x, pair<T1, T2>&& y);
         Effects: x.swap(y)
21
    template <class T1, class T2>
      pair<<del>typename decay<T1>:::type V1, typename decay<T2>::type V2> make_pair(T1&&, T2&&);</del>
22
         Returns:
           pair<typename decay<T1>::type V1, typename decay<T2>::type V2>(
             std::forward<T1>(x), std::forward<T2>(y));
         where V1 and V2 are determined as follows: Let Ui be decay<Ti>::type for each Ti. Then each Vi is X& if Ui
         equals reference_wrapper<X>, otherwise Vi is Ui.
         [ Example: In place of:
23
             return pair<int, double>(5, 3.1415926);
                                                         // explicit types
         a C++ program may contain:
             return make_pair(5, 3.1415926);
                                                         // types are deduced
          — end example]
    tuple_size<pair<T1, T2> >::value
         Returns: integral constant expression.
24
         Value: 2.
25
    tuple_element<0, pair<T1, T2> >::type
         Value: the type T1.
26
    tuple_element<1, pair<T1, T2> >::type
         Value: the type T2.
27
    template<int I, class T1, class T2>
      P& get(pair<T1, T2>&);
    template<int I, class T1, class T2>
      const P& get(const pair<T1, T2>&);
```

- Return type: If I == 0 then P is T1, if I == 1 then P is T2, and otherwise the program is ill-formed.

 Returns: If I == 0 returns p.first, otherwise returns p.second.
 - 20.3 Tuples [tuple]

20.3 describes the tuple library that provides a tuple type as the class template tuple that can be instantiated with any number of arguments. Each template argument specifies the type of an element in the tuple. Consequently, tuples are heterogeneous, fixed-size collections of values.

2 Header <tuple> synopsis

```
namespace std {
  // 20.3.1, class template tuple:
 template <class... Types> class tuple;
  // 20.3.1.3, tuple creation functions:
  const unspecified ignore;
  template <class... Types>
    tuple<VTypes...> make_tuple(Types&&...);
 template<class... Types>
    tuple<Types&...> tie(Types&...);
  template <class... TTypes, class... UTypes>
    tuple<TTypes..., UTypes...> tuple_cat(const tuple<TTypes...>&, const tuple<UTypes...>&);
  template <class... TTypes, class... UTypes>
    tuple<TTypes..., UTypes...> tuple_cat(tuple<TTypes...>&&, const tuple<UTypes...>&);
  template <class... TTypes, class... UTypes>
    tuple<TTypes..., UTypes...> tuple_cat(const tuple<TTypes...>&, tuple<UTypes...>&);
 template <class... TTypes, class... UTypes>
    tuple<TTypes..., UTypes...> tuple_cat(tuple<TTypes...>&&, tuple<UTypes...>&&);
  // 20.3.1.4, tuple helper classes:
  template <class T> class tuple_size; // undefined
  template <class... Types> class tuple_size<tuple<Types...> >;
 template <int I, class T> class tuple_element;
                                                      // undefined
  template <int I, class... Types> class tuple_element<I, tuple<Types...> >;
  // 20.3.1.5, element access:
  template <int I, class... Types>
    typename tuple_element<I, tuple<Types...> >::type& get(tuple<Types...>&);
  template <int I, class ... types>
    typename tuple_element<I, tuple<Types...> >::type const& get(const tuple<Types...>&);
  // 20.3.1.6, relational operators:
  template < class... TTypes, class... UTypes>
```

```
template < class... TTypes, class... UTypes>
      bool operator<(const tuple<TTypes...>&, const tuple<UTypes...>&);
    template<class... TTypes, class... UTypes>
      bool operator!=(const tuple<TTypes...>&, const tuple<UTypes...>&);
   template < class... TTypes, class... UTypes >
      bool operator>(const tuple<TTypes...>&, const tuple<UTypes...>&);
    template<class... TTypes, class... UTypes>
      bool operator<=(const tuple<TTypes...>&, const tuple<UTypes...>&);
    template<class... TTypes, class... UTypes>
      bool operator>=(const tuple<TTypes...>&, const tuple<UTypes...>&);
 } // namespace std
20.3.1 Class template tuple
                                                                                            [tuple.tuple]
 namespace std {
    template <class... Types>
    class tuple {
    public:
      tuple();
      explicit tuple(const Types&...);
      template <class... UTypes>
        explicit tuple(UTypes&&...);
      tuple(const tuple&);
      tuple(tuple&&);
      template <class... UTypes>
        tuple(const tuple<UTypes...>&);
      template <class... UTypes>
        tuple(tuple<UTypes...>&&);
      template <class U1, class U2>
        tuple(const pair<U1, U2>&);
                                          //iff sizeof...(Types) == 2
      template <class U1, class U2>
        tuple(pair<U1, U2>&&);
                                          //iff sizeof...(Types) == 2
      // allocator-extended constructors
      template <class Alloc>
        tuple(allocator_arg_t, const Alloc& a);
      template <class Alloc>
        tuple(allocator_arg_t, const Alloc& a, const Types&...);
      template <class Alloc, class... UTypes>
        tuple(allocator_arg_t, const Alloc& a, const UTypes&&...);
```

bool operator==(const tuple<TTypes...>&, const tuple<UTypes...>&);

1

```
template <class Alloc>
        tuple(allocator_arg_t, const Alloc& a, const tuple&);
      template <class Alloc>
        tuple(allocator_arg_t, const Alloc& a, tuple&&);
      template <class Alloc, class... UTypes>
        tuple(allocator_arg_t, const Alloc& a, const tuple<UTypes...>&);
      template <class Alloc, class... UTypes>
        tuple(allocator_arg_t, const Alloc& a, tuple<UTypes...>&&);
      template <class Alloc, class U1, class U2>
        tuple(allocator_arg_t, const Alloc& a, const pair<U1, U2>&);
      template <class Alloc, class U1, class U2>
        tuple(allocator_arg_t, const Alloc& a, pair<U1, U2>&&);
      tuple& operator=(const tuple&);
      tuple& operator=(tuple&&);
      template <class... UTypes>
        tuple& operator=(const tuple<UTypes...>&);
      template <class... UTypes>
        tuple& operator=(tuple<UTypes...>&&);
      template <class U1, class U2>
        tuple& operator=(const pair<U1, U2>&);  // iff sizeof...(Types) == 2
      template <class U1, class U2>
        tuple& operator=(pair<U1, U2>&&);
                                                  // iff sizeof...(Types) == 2
    };
  }
                                                                                               [tuple.traits]
20.3.1.1 Tuple traits
template <class... Types, class Alloc>
  struct uses_allocator<tuple<Types...>, Alloc> : true_type { };
     Requires: Alloc shall be an Allocator (20.1.2).
     [Note: Specialization of this trait informs other library components that tuple can be constructed with an alloca-
     tor, even though it does not have a nested allocator_type. — end note]
template <class... Types>
  struct constructible_with_allocator_prefix<tuple<Types...> >
    : true_type { };
     Note: Specialization of this trait informs other library components that tuple can be constructed with an alloca-
     tor prefix argument. — end note]
20.3.1.2 Construction
                                                                                               [tuple.cnstr]
tuple();
     Requires: Each type in Types shall be default constructible.
```

```
2
          Effects: Default initializes each element.
    tuple(const Types&...);
3
          Requires: Each type in Types shall be copy constructible.
4
          Effects: Copy initializes each element with the value of the corresponding parameter.
    template <class... UTypes>
      explicit tuple(UTypes&&... u);
5
          Requires: Each type in Types shall satisfy the requirements of MoveConstructible (Table 33) from the corre-
          sponding type in UTypes. sizeof...(Types) == sizeof...(UTypes).
          Effects: Initializes the elements in the tuple with the corresponding value in std::forward<UTypes>(u).
6
    tuple(const tuple& u);
          Requires: Each type in Types shall satisfy the requirements of CopyConstructible(Table 34).
7
          Effects: Copy constructs each element of *this with the corresponding element of u.
8
    tuple(tuple&& u);
9
          Requires: Each type in Types shall shall satisfy the requirements of MoveConstructible (Table 33).
          Effects: Move-constructs each element of *this with the corresponding element of u.
10
    template <class... UTypes> tuple(const tuple<UTypes...>& u);
          Requires: Each type in Types shall be constructible from the corresponding type in UTypes. sizeof...(Types)
11
          == sizeof...(UTypes).
          Effects: Constructs each element of *this with the corresponding element of u.
12
          [Note: enable_if can be used to make the converting constructor and assignment operator exist only in the cases
13
          where the source and target have the same number of elements. — end note
    template <class... UTypes> tuple(tuple<UTypes...>&& u);
14
          Requires: Each type in Types shall shall satisfy the requirements of MoveConstructible (Table 33) from the
          corresponding type in UTypes. sizeof...(Types) == sizeof...(UTypes).
15
          Effects: Move-constructs each element of *this with the corresponding element of u.
          [Note: enable_if can be used to make the converting constructor and assignment operator exist only in the cases
          where the source and target have the same number of elements. — end note ]
    template <class U1, class U2> tuple(const pair<U1, U2>& u);
          Requires: The first type in Types shall be constructible from U1 and the second type in Types shall be con-
16
          structible from U2. sizeof...(Types) == 2.
          Effects: Constructs the first element with u.first and the second element with u.second.
17
```

```
template <class U1, class U2> tuple(pair<U1, U2>&& u);
18
          Requires: The first type in Types shall shall satisfy the requirements of MoveConstructible(Table 33) from U1
          and the second type in Types shall be move-constructible from U2. sizeof...(Types) == 2.
          Effects: Constructs the first element with std::move(u.first) and the second element with std::move(u.second).
19
    tuple& operator=(const tuple& u);
20
          Requires: Each type in Types shall be CopyAssignable (Table 36).
21
          Effects: Assigns each element of u to the corresponding element of *this.
          Returns: *this
22
    tuple& operator=(tuple&& u);
          Requires: Each type in Types shall shall satisfy the requirements of MoveAssignable (Table 35).
23
          Effects: Move-assigns each element of u to the corresponding element of *this.
24
          Returns: *this.
25
    template <class... UTypes>
      tuple& operator=(const tuple<UTypes...>& u);
          Requires: Each type in Types shall be Assignable from the corresponding type in UTypes.
26
          Effects: Assigns each element of u to the corresponding element of *this.
27
          Returns: *this
28
    template <class... UTypes>
      tuple& operator=(tuple<UTypes...>&& u);
29
          Requires: Each type in Types shall satisfy the requirements of MoveAssignable (Table 35) from the correspond-
          ing type in UTypes. sizeof...(Types) == sizeof...(UTypes).
          Effects: Move-assigns each element of u to the corresponding element of *this.
30
          Returns: *this.
31
    template <class U1, class U2> tuple& operator=(const pair<U1, U2>& u);
          Requires: The first type in Types shall shall satisfy the requirements of MoveAssignable (Table 35) from U1
32
          and the second type in Types shall shall satisfy the requirements of MoveAssignable (Table 35) from U2.
          sizeof...(Types) == 2.
          Effects: Assigns u.first to the first element of *this and u.second to the second element of *this.
33
34
          Returns: *this
          [Note: There are rare conditions where the converting copy constructor is a better match than the element-wise
35
          construction, even though the user might intend differently. An example of this is if one is constructing a one-
          element tuple where the element type is another tuple type T and if the parameter passed to the constructor is not
```

of type T, but rather a tuple type that is convertible to T. The effect of the converting copy construction is most

20.3 Tuples 490 **General utilities library**

likely the same as the effect of the element-wise construction would have been. However, it it possible to compare the "nesting depths" of the source and target tuples and decide to select the element-wise constructor if the source nesting depth is smaller than the target nesting-depth. This can be accomplished using an enable_if template or other tools for constrained templates. — end note]

```
template <class U1, class U2> tuple& operator=(pair<U1, U2>&& u);
         Requires: The first type in Types shall be Assignable from U1 and the second type in Types shall be Assignable
36
         from U2. sizeof...(Types) == 2.
         Effects: Assigns std::move(u.first) to the first element of *this and std::move(u.second) to the second
37
         element of *this.
         Returns: *this.
38
    template <class Alloc>
      tuple(allocator_arg_t, const Alloc& a);
    template <class Alloc>
      tuple(allocator_arg_t, const Alloc& a, const Types&...);
    template <class Alloc, class... UTypes>
      tuple(allocator_arg_t, const Alloc& a, const UTypes&&...);
    template <class Alloc>
      tuple(allocator_arg_t, const Alloc& a, const tuple&);
    template <class Alloc>
      tuple(allocator_arg_t, const Alloc& a, tuple&&);
    template <class Alloc, class... UTypes>
      tuple(allocator_arg_t, const Alloc& a, const tuple<UTypes...>&);
    template <class Alloc, class... UTypes>
      tuple(allocator_arg_t, const Alloc& a, tuple<UTypes...>&&);
    template <class Alloc, class U1, class U2>
      tuple(allocator_arg_t, const Alloc& a, const pair<U1, U2>&);
    template <class Alloc, class U1, class U2>
      tuple(allocator_arg_t, const Alloc& a, pair<U1, U2>&&);
         Requires: Alloc shall be an Allocator (20.1.2).
39
         Effects: Equivalent to the preceding constructors except that the allocator argument is passed conditionally to the
40
         constructor of each element. Each member is allocator constructed (20.6.2) with a.
```

20.3.1.3 Tuple creation functions

[tuple.creation]

```
template<class... Types>
     tuple<VTypes...> make_tuple(Types&&... t);
        where each Vi in VTypes is X& if, for the corresponding type Ti in Types, remove_cv<remove_reference<Ti>type>::type
        equals reference_wrapper<X>, otherwise Vi is decay<Ti>::type.
        Let Ui be decay<Ti>::type for each Ti in Types. Then each Vi in VTypes is X& if Ui equals reference_wrapper<X>,
        otherwise Vi is Ui.
        Returns: tuple<VTypes...>(std::forward<Types>(t)...).
2
```

elements of u.

```
3
        [Example:
           int i; float j;
           make_tuple(1, ref(i), cref(j))
        creates a tuple of type
           tuple<int, int&, const float&>
         — end example ]
   template<class... Types}
     tuple<Types&...> tie(Types&... t);
        Returns: tuple<Types&>(t...). When an argument in t is ignore, assigning any value to the corresponding
4
        tuple element has no effect.
        [Example: tie functions allow one to create tuples that unpack tuples into variables. ignore can be used for
5
        elements that are not needed:
           int i; std::string s;
           tie(i, ignore, s) = make_tuple(42, 3.14, "C++");
           // i == 42, s == "C++"
         — end example ]
   template <class... TTypes, class... UTypes>
     tuple<TTypes..., UTypes...> tuple_cat(const tuple<TTypes...>& t, const tuple<UTypes...>& u);
        Requires: All the types in TTypes shall be CopyConstructible (Table 34). All the types in UTypes shall be
6
        CopyConstructible (Table 34).
        Returns: A tuple object constructed by copy constructing its first sizeof...(TTypes) elements from the
7
```

```
template <class... TTypes, class... UTypes>
  tuple<TTypes..., UTypes...> tuple_cat(tuple<TTypes...>&& t, const tuple<UTypes...>& u);
```

Requires: All the types in TTypes shall be MoveConstructible (Table 33). All the types in UTypes shall be CopyConstructible (Table 34).

corresponding elements of t and copy constructing its last sizeof...(UTypes) elements from the corresponding

Returns: A tuple object constructed by move constructing its first sizeof...(TTypes) elements from the corresponding elements of t and copy constructing its last sizeof...(UTypes) elements from the corresponding elements of u.

```
template <class... TTypes, class... UTypes> tuple<TTypes...>& t, tuple<UTypes...>& u);
```

Requires: All the types in TTypes shall be CopyConstructible (Table 34). All the types in UTypes shall be MoveConstructible (Table 33).

Returns: A tuple object constructed by copy constructing its first sizeof...(TTypes) elements from the corresponding elements of t and move constructing its last sizeof...(UTypes) elements from the corresponding elements of u.

```
template <class... TTypes, class... UTypes>
tuple<TTypes..., UTypes...> tuple_cat(tuple<TTypes...>&& t, tuple<UTypes...>&& u);
```

- Requires: All the types in TTypes shall be MoveConstructible (Table 33). All the types in UTypes shall be MoveConstructible (Table 33).
- Returns: A tuple object constructed by move constructing its first sizeof...(TTypes) elements from the corresponding elements of t and move constructing its last sizeof...(UTypes) elements from the corresponding elements of u.

20.3.1.4 Tuple helper classes

11

1

1

3

4

[tuple.helper]

```
template <class... Types>
class tuple_size<tuple<Types...> >
    : public integral_constant<size_t, sizeof...(Types)> { };

template <int I, class... Types>
class tuple_element<I, tuple<Types...> > {
public:
    typedef TI type;
};

Requires: 0 <= I and I < sizeof...(Types). The program is ill-formed if I is out of bounds.

Type: TI is the type of the Ith element of Types, where indexing is zero-based.</pre>
```

20.3.1.5 Element access [tuple.elem]

```
template <int I, class... types}
  typename tuple_element<I, tuple<Types...> >::type& get(tuple<Types...>& t);

  Requires: 0 <= I and I < sizeof...(Types). The program is ill-formed if I is out of bounds.

  Returns: A reference to the Ith element of t, where indexing is zero-based.

template <int I, class... types>
  typename tuple_element<I, tuple<Types...> >::type const& get(const tuple<Types...>& t);

  Requires: 0 <= I and I < sizeof...(Types). The program is ill-formed if I is out of bounds.

  Returns: A const reference to the Ith element of t, where indexing is zero-based.</pre>
```

[Note: Constness is shallow. If a T in Types is some reference type X&, the return type is X&, not const X&. However, if the element type is non-reference type T, the return type is const T&. This is consistent with how constness is defined to work for member variables of reference type. —end note]

[*Note:* The reason get is a nonmember function is that if this functionality had been provided as a member function, code where the type depended on a template parameter would have required using the template keyword.

— end note]

20.3.1.6 Relational operators

[tuple.rel]

```
template<class... TTypes, class... UTypes>
bool operator==(const tuple<TTypes...>& t, const tuple<UTypes...>& u);
```

- Requires: For all i, where 0 <= i and i < sizeof...(Types), get<i>(t) == get<i>(u) is a valid expression returning a type that is convertible to bool. sizeof...(TTypes) == sizeof...(UTypes).
- 2 Returns: true iff get<i>(t) == get<i>(u) for all i. For any two zero-length tuples e and f, e == f returns true.
- 3 *Effects:* The elementary comparisons are performed in order from the zeroth index upwards. No comparisons or element accesses are performed after the first equality comparison that evaluates to false.

```
template<class... TTypes, class... UTypes>
bool operator<(const tuple<TTypes...>& t, const tuple<UTypes...>& u);
```

Requires: For all i, where 0 <= i and i < sizeof...(Types), get<i>(t) < get<i>(u) is a valid expression returning a type that is convertible to bool. sizeof...(Types) == sizeof...(UTypes).

Returns: The result of a lexicographical comparison between t and u. The result is defined as: (bool) (get<0>(t) < get<0>(u)) || (!(bool) (get<0>(u) < get<0>(t)) && t_{tail} < u_{tail}), where r_{tail} for some tuple r is a tuple containing all but the first element of r. For any two zero-length tuples e and f, e < f returns false.

```
template<class... TTypes, class... UTypes>
   bool operator!=(const tuple<TTypes...>& t, const tuple<UTypes...>& u);

Returns: !(t == u).

template<class... TTypes, class... UTypes>
   bool operator>(const tuple<TTypes...>& t, const tuple<UTypes...>& u);

Returns: u < t.

template<class... TTypes, class... UTypes>
   bool operator<=(const tuple<TTypes...>& t, const tuple<UTypes...>& u);

Returns: !(u < t)

template<class... TTypes, class... UTypes>
   bool operator>=(const tuple<TTypes...>& t, const tuple<UTypes...>& u);

Returns: !(u < t)

**Returns: !(t < u)</pre>
```

[Note: The above definitions for comparison operators do not require t_{tail} (or u_{tail}) to be constructed. It may not even be possible, as t and u are not required to be copy constructible. Also, all comparison operators are short circuited; they do not perform element accesses beyond what is required to determine the result of the comparison. —end note]

20.4 Metaprogramming and type traits

[meta]

This subclause describes components used by C++ programs, particularly in templates, to support the widest possible range of types, optimise template code usage, detect type related user errors, and perform type inference and transformation at compile time. It includes type classification traits, type property inspection traits, and type transformations. The type classification traits describe a complete taxonomy of all possible C++ types, and state where in that taxonomy a given type belongs. The type property inspection traits allow important characteristics of types or of combinations of types to be inspected. The type transformations allow certain properties of types to be manipulated.

20.4.1 Requirements [meta.rqmts]

- A *UnaryTypeTrait* describes a property of a type. It shall be a class template that takes one template type argument and, optionally, additional arguments that help define the property being described. It shall be DefaultConstructible, CopyConstructible, and publicly derived, directly or indirectly, from a specialization of the template integral_constant (20.4.3), with the arguments to the template integral_constant determined by the requirements for the particular property being described.
- 2 A BinaryTypeTrait describes a relationship between two types. It shall be a class template that takes two template type arguments and, optionally, additional arguments that help define the relationship being described. It shall be DefaultConstructible, CopyConstructible, and publicly derived, directly or indirectly, from an instance of the template integral_constant (20.4.3), with the arguments to the template integral_constant determined by the requirements for the particular relationship being described.
- A TransformationTrait modifies a property of a type. It shall be a class template that takes one template type argument and, optionally, additional arguments that help define the modification. It shall define a nested type named type, which shall be a synonym for the modified type.

20.4.2 Header <type_traits> synopsis

// [20.4.4.2] composite type categories:

[meta.type.synop]

```
namespace std {
  // [20.4.3] helper class:
  template <class T, T v> struct integral_constant;
  typedef integral_constant<bool, true> true_type;
  typedef integral_constant<bool, false> false_type;
  // [20.4.4.1] primary type categories:
 template <class T> struct is_void;
 template <class T> struct is_integral;
  template <class T> struct is_floating_point;
  template <class T> struct is_array;
  template <class T> struct is_pointer;
  template <class T> struct is_lvalue_reference;
  template <class T> struct is_rvalue_reference;
  template <class T> struct is_member_object_pointer;
  template <class T> struct is_member_function_pointer;
  template <class T> struct is_enum;
  template <class T> struct is_union;
  template <class T> struct is_class;
  template <class T> struct is_function;
```

```
template <class T> struct is_reference;
template <class T> struct is_arithmetic;
template <class T> struct is_fundamental;
template <class T> struct is_object;
template <class T> struct is_scalar;
template <class T> struct is_compound;
template <class T> struct is_member_pointer;
// [20.4.4.3] type properties:
template <class T> struct is_const;
template <class T> struct is_volatile;
template <class T> struct is_trivial;
template <class T> struct is_standard_layout;
template <class T> struct is_pod;
template <class T> struct is_empty;
template <class T> struct is_polymorphic;
template <class T> struct is_abstract;
template <class T> struct has_trivial_default_constructor;
template <class T> struct has_trivial_copy_constructor;
template <class T> struct has_trivial_assign;
template <class T> struct has_trivial_destructor;
template <class T> struct has_nothrow_default_constructor;
template <class T> struct has_nothrow_copy_constructor;
template <class T> struct has_nothrow_assign;
template <class T> struct has_virtual_destructor;
template <class T> struct is_signed;
template <class T> struct is_unsigned;
template <class T> struct alignment_of;
template <class T> struct rank;
template <class T, unsigned I = 0> struct extent;
// [20.4.5] type relations:
template <class T, class U> struct is_same;
template <class Base, class Derived> struct is_base_of;
template <class From, class To> struct is_convertible;
// [20.4.6.1] const-volatile modifications:
template <class T> struct remove_const;
template <class T> struct remove_volatile;
template <class T> struct remove_cv;
template <class T> struct add_const;
template <class T> struct add_volatile;
template <class T> struct add_cv;
// [20.4.6.2] reference modifications:
template <class T> struct remove_reference;
template <class T> struct add_lvalue_reference;
template <class T> struct add_rvalue_reference;
// [20.4.6.3] sign modifications:
```

```
template <class T> struct make_signed;
template <class T> struct make_unsigned;

// [20.4.6.4] array modifications:
template <class T> struct remove_extent;
template <class T> struct remove_all_extents;

// [20.4.6.5] pointer modifications:
template <class T> struct remove_pointer;
template <class T> struct add_pointer;

// [20.4.7] other transformations:
template <std::size_t Len, std::size_t Align> struct aligned_storage;
template <std::size_t Len, class... Types> struct aligned_union;
template <class T> struct decay;
template <bool, class T = void> struct enable_if;
template <bool, class T, class F> struct conditional;
} // namespace std
```

1 The behavior of a program that adds specializations for any of the class templates defined in this subclause is undefined.

20.4.3 Helper classes

[meta.help]

```
namespace std {
  template <class T, T v>
  struct integral_constant {
    static const T value = v;
    typedef T value_type;
    typedef integral_constant<T,v> type;
  };
  typedef integral_constant<bool, true> true_type;
  typedef integral_constant<bool, false> false_type;
}
```

The class template integral_constant and its associated typedefs true_type and false_type are used as base classes to define the interface for various type traits.

20.4.4 Unary Type Traits

[meta.unary]

- 1 This sub-clause contains templates that may be used to query the properties of a type at compile time.
- 2 Each of these templates shall be a *UnaryTypeTrait* (20.4.1), publicly derived directly or indirectly from true_type if the corresponding condition is true, otherwise from false_type.

20.4.4.1 Primary Type Categories

[meta.unary.cat]

- The primary type categories correspond to the descriptions given in section 3.9 of the C++ standard.
- 2 For any given type T, the result of applying one of these templates to T and to cv-qualified T shall yield the same result.
- 3 [Note: For any given type T, exactly one of the primary type categories has a value member that evaluates to true.
 end note]

Table 41: Primary Type Category Predicates

Template	Condition	Comments
template <class t=""></class>	T is void	
struct is_void;		
template <class t=""></class>	T is an integral type (3.9.1)	
struct is_integral;		
template <class t=""></class>	T is a floating point type (3.9.1)	
struct is_floating_point;		
template <class t=""></class>	T is an array type (3.9.2) of	Class template
struct is_array;	known or unknown extent	array $(23.2.1)$ is not an
		array type.
template <class t=""></class>	T is a pointer type $(3.9.2)$	Includes pointers to functions
struct is_pointer;		but not pointers to non-static
		members.
template <class t=""></class>	T is an Ivalue reference	
struct is_lvalue_reference;	type (8.3.2)	
template <class t=""></class>	T is an rvalue reference	
struct is_rvalue_reference;	type (8.3.2)	
template <class t=""></class>	T is a pointer to non-static data	
<pre>struct is_member_object_pointer;</pre>	member	
template <class t=""></class>	T is a pointer to non-static	
<pre>struct is_member_function_pointer;</pre>	member function	
template <class t=""></class>	T is an enumeration type $(3.9.2)$	
struct is_enum;		
template <class t=""></class>	T is a union type $(3.9.2)$	
struct is_union;		
template <class t=""></class>	T is a class type but not a union	
struct is_class;	type (3.9.2)	
template <class t=""></class>	T is a function type $(3.9.2)$	
struct is_function;		

20.4.4.2 Composite type traits

[meta.unary.comp]

- 1 These templates provide convenient compositions of the primary type categories, corresponding to the descriptions given in section 3.9.
- 2 For any given type T, the result of applying one of these templates to T, and to *cv-qualified* T shall yield the same result.

Table 42: Composite Type Category Predicates

Template	Condition	Comments
template <class t=""></class>	T is an Ivalue reference or an	
struct is_reference;	rvalue reference	

template <class t=""></class>	T is an arithmetic type (3.9.1)	
struct is_arithmetic;		
template <class t=""></class>	T is a fundamental	
struct is_fundamental;	type (3.9.1)	
template <class t=""></class>	T is an object type (3.9)	
struct is_object;		
template <class t=""></class>	T is a scalar type (3.9)	
struct is_scalar;		
template <class t=""></class>	T is a compound type (3.9.2)	
struct is_compound;		
template <class t=""></class>	T is a pointer to non-static	
struct is_member_pointer;	data member or non-static	
	member function	

20.4.4.3 Type properties

[meta.unary.prop]

- These templates provide access to some of the more important properties of types.
- 2 It is unspecified whether the library defines any full or partial specialisations of any of these templates. A program may specialise any of these templates on a user-defined type, provided the semantics of the specialisation match those given for the template in its description.
- For all of the class templates X declared in this clause, instantiating that template with a template-argument that is a class template specialization may result in the implicit instantiation of the template argument if and only if the semantics of X require that the argument must be a complete type.

Table 43: Type Property Predicates

Template	Condition	Preconditions
template <class t=""></class>	T is const-qualified (3.9.3)	
struct is_const;		
template <class t=""></class>	T is volatile-qualified (3.9.3)	
struct is_volatile;		
template <class t=""></class>	T is a trivial type (3.9)	T shall be a complete type, an
struct is_trivial;		array of unknown bound, or
		(possibly cv-qualified) void.
template <class t=""></class>	T is a standard-layout	T shall be a complete type, an
struct is_standard_layout;	type (3.9)	array of unknown bound, or
		(possibly cv-qualified) void.
template <class t=""></class>	T is a POD type (3.9)	T shall be a complete type, an
struct is_pod;		array of unknown bound, or
		(possibly cv-qualified) void.

<pre>template <class t=""> struct is_empty;</class></pre>	T is a class type, but not a union type, with no non-static data members other than bit-fields of length 0, no virtual member functions, no virtual base classes, and no base class B for which is_empty ::value is false.	T shall be a complete type, an array of unknown bound, or (possibly cv-qualified) void.
template <class t=""></class>	T is a polymorphic	T shall be a complete type, an
struct is_polymorphic;	class (10.3)	array of unknown bound, or (possibly cv-qualified) void.
<pre>template <class t=""> struct is_abstract;</class></pre>	T is an abstract class (10.4)	T shall be a complete type, an array of unknown bound, or (possibly cv-qualified) void.
template <class t=""></class>	T is a trivial type (3.9) or a	T shall be a complete type, an
struct	class type with a trivial	array of unknown bound, or
has_trivial_default_constructor;	default constructor (12.1) or an array of such a class type.	(possibly cv-qualified) void.
template <class t=""></class>	T is a trivial type (3.9) or a	T shall be a complete type, an
struct has_trivial_copy_constructor;	reference type or a class type with a trivial copy constructor (12.8).	array of unknown bound, or (possibly cv-qualified) void.
template <class t=""></class>	T is neither const nor a	T shall be a complete type, an
struct has_trivial_assign;	reference type, and T is a trivial type (3.9) or a class type with a trivial copy assignment operator (12.8).	array of unknown bound, or (possibly cv-qualified) void.
template <class t=""></class>	T is a trivial type (3.9) or a	T shall be a complete type, an
struct has_trivial_destructor;	reference type or a class type with a trivial destructor (12.4) or an array of such a class type.	array of unknown bound, or (possibly cv-qualified) void.
template <class t=""></class>	has_trivial_default	T shall be a complete type, an
struct	constructor <t>::value is</t>	array of unknown bound, or
has_nothrow_default_constructor;	true or T is a class type with a default constructor that is known not to throw any exceptions or T is an array of such a class type.	(possibly cv-qualified) void.

<pre>template <class t=""> struct has_nothrow_copy_constructor;</class></pre>	has_trivial_copy constructor <t>::value is true or T is a class type with a copy constructor that is known not to throw any exceptions or T is an array of such a class type.</t>	T shall be a complete type, an array of unknown bound, or (possibly cv-qualified) void.
template <class t=""></class>	T is neither const nor a	T shall be a complete type, an
struct has_nothrow_assign;	reference type, and	array of unknown bound, or
	has_trivial	(possibly cv-qualified) void.
	assign <t>::value is true</t>	
	or T is a class type with a	
	copy assignment operator	
	taking an Ivalue of type T that	
	is known not to throw any	
	exceptions or T is an array of	
	such a class type.	
template <class t=""></class>	T has a virtual	T shall be a complete type, an
struct has_virtual_destructor;	destructor (12.4)	array of unknown bound, or
		(possibly cv-qualified) void.
template <class t=""></class>	is	
struct is_signed;	arithmetic <t>::value &&</t>	
	T(-1) < T(0)	
template <class t=""></class>	is	
struct is_unsigned;	<pre>arithmetic<t>::value && T(0) < T(-1)</t></pre>	

4 [Example:

```
is_const<const volatile int>::value
                                          // true
is_const<const int*>::value
                                          // false
                                          // false
is_const<const int&>::value
                                          // false
is_const<int[3]>::value
is_const<const int[3]>::value
                                          // true
```

— end example]

5 [Example:

```
remove_const<const volatile int>::type  // volatile int
remove_const<const int* const>::type
                                        //const int*
                                        //const int&
remove_const<const int&>::type
                                        //int[3]
remove_const<const int[3]>::type
```

— end example]

Table 44: Type Property Queries

Template	value
template <class t=""></class>	alignof(T).
struct alignment_of;	Precondition: T shall be a complete type, a reference type, or an array of
	unknown bound, but shall not be a function type or (possibly cv-qualified) void.
template <class t=""></class>	If T names an array type, an integer value representing the number of dimensions
struct rank;	of T; otherwise, 0.
template <class t,<="" td=""><td>If T is not an array type (8.3.4), or if it has rank less than I, or if I is 0 and T has</td></class>	If T is not an array type (8.3.4), or if it has rank less than I, or if I is 0 and T has
template <unsigned i="0"></unsigned>	type "array of unknown bound of U", then 0; otherwise, the size of the I'th
struct extent;	dimension of T

6 [Example:

```
// the following assertions hold:
     assert(rank<int>::value == 0);
     assert(rank<int[2]>::value == 1);
     assert(rank<int[][4]>::value == 2);
   — end example]
7 [Example:
      // the following assertions hold:
     assert(extent<int>::value == 0);
     assert(extent<int[2]>::value == 2);
     assert(extent<int[2][4]>::value == 2);
     assert(extent<int[][4]>::value == 0);
     assert((extent<int, 1>::value) == 0);
     assert((extent<int[2], 1>::value) == 0);
     assert((extent<int[2][4], 1>::value) == 4);
     assert((extent<int[][4], 1>::value) == 4);
   — end example]
```

20.4.5 Relationships between types

[meta.rel]

- 1 This sub-clause contains templates that may be used to query relationships between types at compile time.
- 2 Each of these templates shall be a *BinaryTypeTrait* (20.4.1), publicly derived directly or indirectly from true_type if the corresponding condition is true, otherwise from false_type.

Table 45: Type Relationship Predicates

Template	Condition	Comments
template <class class="" t,="" u=""></class>	T and U name the same	
struct is_same;	type with the same	
	cv-qualifications	

template <class base,="" class="" derived=""></class>	Base is a base class of	If Base and Derived are class types
<pre>struct is_base_of;</pre>	Derived (10) without	and are different types (ignoring
	regard to cv-qualifiers or	possible cv-qualifiers) then Derived
	Base and Derived are	shall be a complete type. [Note:
	not unions and name the	Base classes that are private,
	same class type without	protected, or ambigious are,
	regard to cv-qualifiers	nonetheless, base classes. — end
		note]
template <class class="" from,="" to=""></class>		From and To shall be complete
struct is_convertible;		types, arrays of unknown bound, or
		(possibly cv-qualified) void types.
	The following code is well	formed:
	template <class t=""> typename</class>	
	add_rvalue_reference	e <t>::type create();</t>
	To test() { return cr	reate <from>(); }</from>
	[Note: This requirement gi	ives well defined results
	for reference types, void ty	pes, array types, and function types. — end note]

3 [Example:

```
struct B {};
struct B1 : B {};
struct B2 : B {};
struct D : private B1, private B2 {};
is_base_of<B, D>::value
                                 // true
is_base_of<const B, D>::value
                                 // true
is_base_of<B, const D>::value
                                 // true
is_base_of<B, const B>::value
                                 // true
is_base_of<D, B>::value
                                 // false
is_base_of<B&, D&>::value
                                 // false
                                 // false
is_base_of<B[3], D[3]>::value
is_base_of<int, int>::value
                                 // false
```

20.4.6 Transformations between types

— end example]

[meta.trans]

- 1 This sub-clause contains templates that may be used to transform one type to another following some predefined rule.
- 2 Each of the templates in this subclause shall be a *TransformationTrait* (20.4.1).

20.4.6.1 Const-volatile modifications

[meta.trans.cv]

Table 46: Const-volatile modifications

Template	Comments

template <class t=""></class>	The member typedef type shall name the same type as T except that any
struct remove_const;	top-level const-qualifier has been removed. [Example: remove_const < const
	volatile int>::type evaluates to volatile int, whereas
	<pre>remove_const<const int*=""> is const int*. — end example]</const></pre>
template <class t=""></class>	The member typedef type shall name the same type as T except that any
struct remove_volatile;	top-level volatile-qualifier has been removed. [Example:
	remove_volatile <const int="" volatile="">::type evaluates to const int,</const>
	whereas remove_volatile <pre><volatile int*=""> is volatile int*. $-end$</volatile></pre>
	example]
template <class t=""></class>	The member typedef type shall be the same as T except that any top-level
struct remove_cv;	<pre>cv-qualifier has been removed. [Example: remove_cv<const pre="" volatile<=""></const></pre>
	<pre>int>::type evaluates to int, whereas remove_cv<const int*="" volatile=""></const></pre>
	is const volatile int*. — end example]
template <class t=""></class>	If T is a reference, function, or top-level const-qualified type, then type shall
struct add_const;	name the same type as T, otherwise T const.
template <class t=""></class>	If T is a reference, function, or top-level volatile-qualified type, then type shall
struct add_volatile;	name the same type as T, otherwise T volatile.
template <class t=""></class>	The member typedef type shall name the same type as add_const <typename< td=""></typename<>
struct add_cv;	<pre>add_volatile<t>::type>::type.</t></pre>

20.4.6.2 Reference modifications

[meta.trans.ref]

Table 47: Reference modifications

Template	Comments
template <class t=""></class>	If T has type "reference to T1" then the member typedef type shall name T1;
struct remove_reference;	otherwise, type shall name T.
template <class t=""></class>	If T names an object or function type then the member typedef type shall name
struct	T&; otherwise, if T names a type "rvalue reference to T1" then the member
add_lvalue_reference;	typedef type shall name T1&; otherwise, type shall name T.
template <class t=""></class>	If T names an object or function type then the member typedef type shall name
struct add_rvalue_reference	ፐሬሬ; otherwise, type shall name T. [Note: This rule reflects the semantics of
	reference collapsing. For example, when a type T names a type T1&, the type
	add_rvalue_reference <t>::type is not an rvalue reference. — end note]</t>

20.4.6.3 Sign modifications

[meta.trans.sign]

Table 48: Sign modifications

Template	Comments

template <class t=""></class>	If T names a (possibly cv-qualified) signed integral type (3.9.1) then the member		
struct make_signed;	typedef type shall name the type T; otherwise, if T names a (possibly		
	cv-qualified) unsigned integral type then type shall name the corresponding		
	signed integral type, with the same cv-qualifiers as T; otherwise, type shall		
	name the signed integral type with smallest rank (4.13) for which sizeof (T)		
	== sizeof(type), with the same cv-qualifiers as T.		
	Requires: T shall be a (possibly cv-qualified) integral type or enumeration but not		
	a bool type.		
template <class t=""></class>	If T names a (possibly cv-qualified) unsigned integral type (3.9.1) then the		
struct make_unsigned;	member typedef type shall name the type T; otherwise, if T names a (possibly		
	cv-qualified) signed integral type then type shall name the corresponding		
	unsigned integral type, with the same cv-qualifiers as T; otherwise, type shall		
	name the unsigned integral type with smallest rank (4.13) for which sizeof (T)		
	== sizeof(type), with the same cv-qualifiers as T.		
	Requires: T shall be a (possibly cv-qualified) integral type or enumeration but not		
	a bool type.		

20.4.6.4 Array modifications

[meta.trans.arr]

Table 49: Array modifications

Template	Comments	
template <class t=""></class>	If T names a type "array of U", the member typedef type shall be U, otherwise T.	
struct remove_extent;	[Note: For multidimensional arrays, only the first array dimension is removed.	
	For a type "array of const U", the resulting type is const U. — end note]	
template <class t=""></class>	If T is "multi-dimensional array of U", the resulting member typedef type is U,	
struct remove_all_extents;	otherwise T.	

1 [Example

```
// the following assertions hold:
     assert((is_same<remove_extent<int>::type, int>::value));
     assert((is_same<remove_extent<int[2]>::type, int>::value));
     assert((is_same<remove_extent<int[2][3]>::type, int[3]>::value));
     assert((is_same<remove_extent<int[][3]>::type, int[3]>::value));
   — end example]
2 [Example
     // the following assertions hold:
     assert((is_same<remove_all_extents<int>::type, int>::value));
     assert((is_same<remove_all_extents<int[2]>::type, int>::value));
     assert((is_same<remove_all_extents<int[2][3]>::type, int>::value));
     assert((is_same<remove_all_extents<int[][3]>::type, int>::value));
```

— end example]

20.4.6.5 Pointer modifications

[meta.trans.ptr]

Table 50: Pointer modifications

Template	Comments	
template <class t=""></class>	If T has type "(possibly cv-qualified) pointer to T1" then the member typedef	
struct remove_pointer;	type shall name T1; otherwise, it shall name T.	
template <class t=""></class>	The member typedef type shall name the same type as	
struct add_pointer;	remove_reference <t>::type*.</t>	

20.4.7 Other transformations

[meta.trans.other]

Table 51: Other transformations

Template	Condition	Comments
<pre>template <std::size_t align="default-alignment" len,="" std::size_t=""> struct aligned_storage;</std::size_t></pre>	Len shall not be zero. Align shall be equal to alignment_of <t>::value for some type T or to default-alignment.</t>	The value of <i>default-alignment</i> shall be the most stringent alignment requirement for any C++ object type whose size is no greater than Len (3.9). The member typedef type shall be a POD type suitable for use as uninitialized storage for any object whose size is at most <i>Len</i> and whose alignment is a divisor of <i>Align</i> .
<pre>template <std::size_t class="" len,="" types=""> struct aligned_union;</std::size_t></pre>	At least one type shall be provided.	The member typedef type shall be a POD type suitable for use as uninitialized storage for any object whose type is listed in Types; its size shall be at least Len. The static member alignment_value shall be an integral constant of type std::size_t whose value is the strictest alignment of all types listed in Types.
<pre>template <class t=""> struct decay;</class></pre>		Let U be remove_reference <t>::type. If is_array<u>::value is true, the member typedef type shall equal remove_extent<u>::type*. If is_function<u>::value is true, the member typedef type shall equal add_pointer<u>::type. Otherwise the member typedef type equals U remove_cv<u>::type.</u></u></u></u></u></t>
<pre>template <bool b,="" class="" t="void"> struct enable_if;</bool></pre>		If B is true, the member typedef type shall equal T; otherwise, there shall be no member typedef type

```
template <bool B, class T, If B is true, the member typedef type class F> struct conditional; shall equal T. If B is false, the member typedef type shall equal F.
```

1 [Note: a typical implementation would define aligned_storage as:

```
template <std::size_t Len, std::size_t Alignment>
struct aligned_storage {
   typedef struct {
      alignas(Alignment) unsigned char __data[Len];
   } type;
};

— end note]
```

2 It is implementation-defined whether any extended alignment is supported (3.11).

20.5 Function objects

[function.objects]

- Function objects are objects with an operator() defined. In the places where one would expect to pass a pointer to a function to an algorithmic template (clause 25), the interface is specified to accept an object with an operator() defined. This not only makes algorithmic templates work with pointers to functions, but also enables them to work with arbitrary function objects.
- 2 Header <functional> synopsis

```
namespace std {
  // 20.5.3, base:
 template <class Arg, class Result> struct unary_function;
  template <class Arg1, class Arg2, class Result> struct binary_function;
  // 20.5.4 result_of:
  template <class> class result_of;
                                      // undefined
  template <class F, class... Args> class result_of<F(ArgTypes...)>;
  // 20.5.5, reference_wrapper:
  template <class T> class reference_wrapper;
  template <class T> reference_wrapper<T> ref(T&);
  template <class T> reference_wrapper<const T> cref(const T&);
  template <class T> reference_wrapper<T> ref(reference_wrapper<T>);
  template <class T> reference_wrapper<const T> cref(reference_wrapper<T>);
  // 20.5.6, arithmetic operations:
  template <class T> struct plus;
  template <class T> struct minus;
  template <class T> struct multiplies;
 template <class T> struct divides;
  template <class T> struct modulus;
```

```
template <class T> struct negate;
// 20.5.7, comparisons:
template <class T> struct equal_to;
template <class T> struct not_equal_to;
template <class T> struct greater;
template <class T> struct less;
template <class T> struct greater_equal;
template <class T> struct less_equal;
// 20.5.8, logical operations:
template <class T> struct logical_and;
template <class T> struct logical_or;
template <class T> struct logical_not;
// 20.5.9, bitwise operations:
template <class T> struct bit_and;
template <class T> struct bit_or;
template <class T> struct bit_xor;
// 20.5.10, negators:
template <class Predicate> class unary_negate;
template <class Predicate>
  unary_negate<Predicate> not1(const Predicate&);
template <class Predicate> class binary_negate;
template <class Predicate>
  binary_negate<Predicate> not2(const Predicate&);
template<class T> struct is_bind_expression;
template<class T> struct is_placeholder;
template < class Fn, class... Types>
  unspecified bind(Fn, Types...);
template < class R, class Fn, class... Types>
  unspecified bind(Fn, Types...);
namespace placeholders {
  // M is the implementation-defined number of placeholders
  extern unspecified _1;
  extern unspecified _2;
  extern unspecified _M;
// D.8, binders (deprecated):
template <class Fn> class binder1st;
template <class Fn, class T>
```

```
binder1st<Fn> bind1st(const Fn&, const T&);
template <class Fn> class binder2nd;
template <class Fn, class T>
  binder2nd<Fn> bind2nd(const Fn&, const T&);
// 20.5.12, adaptors:
template <class Arg, class Result> class pointer_to_unary_function;
template <class Arg, class Result>
 pointer_to_unary_function<Arg,Result> ptr_fun(Result (*)(Arg));
template <class Arg1, class Arg2, class Result>
  class pointer_to_binary_function;
template <class Arg1, class Arg2, class Result>
  pointer_to_binary_function<Arg1,Arg2,Result>
    ptr_fun(Result (*)(Arg1,Arg2));
// 20.5.13, adaptors:
template<class S, class T> class mem_fun_t;
template<class S, class T, class A> class mem_fun1_t;
template < class S, class T>
    mem_fun_t<S,T> mem_fun(S (T::*f)());
template < class S, class T, class A>
    mem_fun1_t<S,T,A> mem_fun(S (T::*f)(A));
template<class S, class T> class mem_fun_ref_t;
template<class S, class T, class A> class mem_fun1_ref_t;
template < class S, class T>
    mem_fun_ref_t<S,T> mem_fun_ref(S (T::*f)());
template < class S, class T, class A>
    mem_fun1_ref_t<S,T,A> mem_fun_ref(S (T::*f)(A));
template <class S, class T> class const_mem_fun_t;
template <class S, class T, class A> class const_mem_fun1_t;
template <class S, class T>
  const_mem_fun_t<S,T> mem_fun(S (T::*f)() const);
template <class S, class T, class A>
  const_mem_fun1_t<S,T,A> mem_fun(S (T::*f)(A) const);
template <class S, class T> class const_mem_fun_ref_t;
template <class S, class T, class A> class const_mem_fun1_ref_t;
template <class S, class T>
  const_mem_fun_ref_t<S,T> mem_fun_ref(S (T::*f)() const);
template <class S, class T, class A>
  const_mem_fun1_ref_t<S,T,A> mem_fun_ref(S (T::*f)(A) const);
// 20.5.14, member function adaptors:
template<class R, class T> unspecified mem_fn(R T::*);
// 20.5.15 polymorphic function wrappers:
class bad_function_call;
template < class > class function; // undefined
template<class R, class... ArgTypes> class function<R(ArgTypes...)>;
```

```
template < class R, class... ArgTypes>
  void swap(function<R(ArgTypes...)>&, function<R(ArgTypes...)>&);
template<class R, class... ArgTypes>
  bool operator==(const function<R(ArgTypes...)>&, unspecified-null-pointer-type );
template < class R, class... ArgTypes>
  bool operator==(unspecified-null-pointer-type , const function<R(ArgTypes...)>&);
template < class R, class... ArgTypes>
  bool operator!=(const function<R(ArgTypes...)>&, unspecified-null-pointer-type );
template < class R, class... ArgTypes>
  bool operator!=(unspecified-null-pointer-type , const function<R(ArgTypes...)>&);
// 20.5.16, hash function base template:
template <class T> struct hash;
// Hash function specializations
template <> struct hash<bool>;
template <> struct hash<char>;
template <> struct hash<signed char>;
template <> struct hash<unsigned char>;
template <> struct hash<char16_t>;
template <> struct hash<char32_t>;
template <> struct hash<wchar_t>;
template <> struct hash<short>;
template <> struct hash<unsigned short>;
template <> struct hash<int>;
template <> struct hash<unsigned int>;
template <> struct hash<long>;
template <> struct hash<long long>;
template <> struct hash<unsigned long>;
template <> struct hash<unsigned long long>;
template <> struct hash<float>;
template <> struct hash<double>;
template <> struct hash<long double>;
template<class T> struct hash<T*>;
template <> struct hash<std::string>;
template <> struct hash<std::u16string>;
template <> struct hash<std::u32string>;
template <> struct hash<std::wstring>;
template <> struct hash<std::error_code>;
template <> struct hash<std::thread::id>;
// 20.5.17, reference_closure:
template <class> class reference_closure; // undefined
template <class R, class... ArgTypes>
```

```
class reference_closure<R(ArgTypes...)>;
}
```

[Example: If a C++ program wants to have a by-element addition of two vectors a and b containing double and put the result into a, it can do:

```
transform(a.begin(), a.end(), b.begin(), a.begin(), plus<double>());
```

— end example]

4 [Example: To negate every element of a:

```
transform(a.begin(), a.end(), a.begin(), negate<double>());
```

— end example]

To enable adaptors and other components to manipulate function objects that take one or two arguments it is required that the function objects correspondingly provide typedefs argument_type and result_type for function objects that take one argument and first_argument_type, second_argument_type, and result_type for function objects that take two arguments.

20.5.1 Definitions [func.def]

- The following definitions apply to this clause:
- 2 A call signature is the name of a return type followed by a parenthesized comma-separated list of zero or more argument
- 3 A *call wrapper* is an object of a call wrapper type.
- A call wrapper type is a type that holds a callable object and supports a call operation that forwards to that object.
- A *callable object* is an object of a callable type.
- A callable type is a pointer to function, a pointer to member function, a pointer to member data, or a class type whose objects can appear immediately to the left of a function call operator.
- 7 A target object is the callable object held by a call wrapper object.

20.5.2 Requirements [func.require]

- 1 Define INVOKE (f, t1, t2, ..., tN) as follows:
 - (t1.*f)(t2, ..., tN) when f is a pointer to a member function of a class T and t1 is an object of type T or a reference to an object of type T or a reference to an object of a type derived from T;
 - ((*t1).*f)(t2, ..., tN) when f is a pointer to a member function of a class T and t1 is not one of the types described in the previous item;
 - t1.*f when f is a pointer to member data of a class T and t1 is an object of type T or a reference to an object of type T or a reference to an object of a type derived from T;
 - (*t1).*f when f is a pointer to member data of a class T and t1 is not one of the types described in the previous item;

- f(t1, t2, ..., tN) in all other cases.
- 2 Define INVOKE (f, t1, t2, ..., tN, R) as INVOKE (f, t1, t2, ..., tN) implicitly converted to R.
- If a call wrapper ([20.5.1]) has a *weak result type* the type of its member type result_type is based on the type T of the wrapper's target object ([20.5.1]):
 - if T is a function, reference to function, or pointer to function type, result_type shall be a synonym for the return type of T;
 - if T is a pointer to member function, result_type shall be a synonym for the return type of T;
 - if T is a class type with a member type result_type, then result_type shall be a synonym for T::result_type;
 - otherwise result_type shall not be defined.
- 4 Every call wrapper [20.5.1] shall be CopyConstructible. A *simple call wrapper* is a call wrapper that is CopyAssignable and whose copy constructor and assignment operator do not throw exceptions. A *forwarding call wrapper* is a call wrapper that can be called with an argument list. [*Note:* in a typical implementation forwarding call wrappers have an overloaded function call operator of the form

```
template<class... ArgTypes>
R operator()(ArgTypes&&... args) cv-qual;
—end note]
```

20.5.3 Base [base]

The following classes are provided to simplify the typedefs of the argument and result types:

```
namespace std {
  template <class Arg, class Result>
  struct unary_function {
    typedef Arg
                  argument_type;
    typedef Result result_type;
  };
}
namespace std {
  template <class Arg1, class Arg2, class Result>
  struct binary_function {
    typedef Arg1 first_argument_type;
    typedef Arg2 second_argument_type;
    typedef Result result_type;
 };
}
```

20.5.4 Function object return types

[func.ret]

```
namespace std {
  template <class> class result_of; // undefined
  template <class Fn, class... ArgTypes>
  class result_of<Fn(ArgTypes...)> {
  public :
    // types
    typedef see below type;
  };
}
```

Given an rvalue fn of type Fn and values t1, t2, ..., tN of types T1, T2, ..., TN in ArgTypes, respectively, the type member is the result type of the expression fn(t1, t2, ...,tN). The values ti are lvalues when the corresponding type Ti is a reference type, and rvalues otherwise.

20.5.5 Class template reference_wrapper

[refwrap]

```
namespace std {
  template <class T> class reference_wrapper
                                              // see below
    : public unary_function<T1, R>
    : public binary_function<T1, T2, R>
                                              // see below
  public :
    // types
    typedef T type;
    typedef see below result_type; // not always defined
    // construct/copy/destroy
    explicit reference_wrapper(T&);
    explicit reference_wrapper(T&&) = delete;
                                                     // do not bind to temporary objects
    reference_wrapper(const reference_wrapper<T>& x);
    // assignment
    reference_wrapper& operator=(const reference_wrapper<T>& x);
    // access
    operator T& () const;
    T& get() const;
    // invocation
    template <class... ArgTypes>
    typename result_of<T(ArgTypes...)>::type
    operator() (ArgTypes&&...) const;
  };
}
```

- 1 reference_wrapper<T> is a CopyConstructible and Assignable wrapper around a reference to an object of type T.
- 2 reference_wrapper has a weak result type ([20.5.2]).

- The template instantiation reference_wrapper<T> shall be derived from std::unary_function<T1, R> only if the type T is any of the following:
 - a function type or a pointer to function type taking one argument of type T1 and returning R
 - a pointer to member function R T0::f cv (where cv represents the member function's cv-qualifiers); the type T1 is cv T0*
 - a class type that is derived from std::unary_function<T1, R>
- 4 The template instantiation reference_wrapper<T> shall be derived from std::binary_function<T1, T2, R> only if the type T is any of the following:
 - a function type or a pointer to function type taking two arguments of types T1 and T2 and returning R
 - a pointer to member function R T0::f(T2) cv (where cv represents the member function's cv-qualifiers); the type T1 is cv T0*
 - a class type that is derived from std::binary_function<T1, T2, R>

20.5.5.1 reference_wrapper construct/copy/destroy

[refwrap.const]

```
explicit reference_wrapper(T& t);
```

- 1 Effects: Constructs a reference_wrapper object that stores a reference to t.
- 2 *Throws:* nothing.

```
reference_wrapper(const reference_wrapper<T>& x);
```

- 3 Effects: Constructs a reference_wrapper object that stores a reference to x.get().
- 4 *Throws:* nothing.

20.5.5.2 reference_wrapper assignment

[refwrap.assign]

```
reference_wrapper& operator=(const reference_wrapper<T>& x);
```

- 1 Postconditions: *this stores a reference to x.get().
- 2 *Throws:* nothing.

20.5.5.3 reference_wrapper access

[refwrap.access]

```
operator T& () const;
```

- 1 *Returns:* The stored reference.
- 2 Throws: nothing.

T& get() const;

```
3
         Returns: The stored reference.
```

Throws: nothing. 4

1

20.5.5.4 reference_wrapper invocation

[refwrap.invoke]

```
template <class... ArgTypes>
  typename result_of<T(ArgTypes... )>::type
    operator()(ArgTypes&&... args) const;
     Returns: INVOKE (get(), std::forward<ArgTypes>(args)...). (20.5.2)
```

Remark: operator() is described for exposition only. Implementations are not required to provide an actual 2 reference_wrapper::operator(). Implementations are permitted to support reference_wrapper function invocation through multiple overloaded operators or through other means.

20.5.5.5 reference_wrapper helper functions

[refwrap.helpers]

```
template <class T> reference_wrapper<T> ref(T& t);
1
        Returns: reference_wrapper<T>(t)
2
        Throws: nothing.
   template <class T> reference_wrapper<T> ref(reference_wrapper<T>t);
3
        Returns: ref(t.get())
        Throws: nothing.
4
   template <class T> reference_wrapper<const T> cref(const T& t);
        Returns: reference_wrapper <const T>(t)
5
        Throws: nothing.
6
   template <class T> reference_wrapper<const T> cref(reference_wrapper<T> t);
7
        Returns: cref(t.get());
        Throws: nothing.
```

20.5.6 Arithmetic operations

[arithmetic.operations]

The library provides basic function object classes for all of the arithmetic operators in the language (5.6, 5.7).

```
template <class T> struct plus : binary_function<T,T,T> {
     T operator()(const T& x, const T& y) const;
   };
2
        operator() returns x + y.
```

```
template <class T> struct minus : binary_function<T,T,T> {
     T operator()(const T& x, const T& y) const;
   };
3
        operator() returns x - y.
   template <class T> struct multiplies : binary_function<T,T,T> {
     T operator()(const T& x, const T& y) const;
  };
        operator() returns x * y.
   template <class T> struct divides : binary_function<T,T,T> {
    T operator()(const T& x, const T& y) const;
   };
        operator() returns x / y.
   template <class T> struct modulus : binary_function<T,T,T> {
     T operator()(const T& x, const T& y) const;
   };
        operator() returns x % y.
6
   template <class T> struct negate : unary_function<T,T> {
     T operator()(const T& x) const;
  };
7
        operator() returns -x.
   20.5.7 Comparisons
                                                                                              [comparisons]
  The library provides basic function object classes for all of the comparison operators in the language (5.9, 5.10).
   template <class T> struct equal_to : binary_function<T,T,bool> {
     bool operator()(const T& x, const T& y) const;
   };
        operator() returns x == y.
   template <class T> struct not_equal_to : binary_function<T,T,bool> {
     bool operator()(const T& x, const T& y) const;
  };
3
        operator() returns x != y.
   template <class T> struct greater : binary_function<T,T,bool> {
    bool operator()(const T& x, const T& y) const;
   };
        operator() returns x > y.
4
   template <class T> struct less : binary_function<T,T,bool> {
```

```
bool operator()(const T& x, const T& y) const;
   };
5
        operator() returns x < y.
   template <class T> struct greater_equal : binary_function<T,T,bool> {
     bool operator()(const T& x, const T& y) const;
   };
        operator() returns x \ge y.
6
   template <class T> struct less_equal : binary_function<T,T,bool> {
     bool operator()(const T& x, const T& y) const;
   };
        operator() returns x \le y.
7
  For templates greater, less, greater_equal, and less_equal, the specializations for any pointer type yield a total
   order, even if the built-in operators <, >, <=, >= do not.
   20.5.8 Logical operations
                                                                                             [logical.operations]
  The library provides basic function object classes for all of the logical operators in the language (5.14, 5.15, 5.3.1).
   template <class T> struct logical_and : binary_function<T,T,bool> {
     bool operator()(const T& x, const T& y) const;
   };
        operator() returns x && y.
2
   template <class T> struct logical_or : binary_function<T,T,bool> {
     bool operator()(const T& x, const T& y) const;
   };
        operator() returns x || y.
   template <class T> struct logical_not : unary_function<T,bool> {
     bool operator()(const T& x) const;
   };
        operator() returns !x.
   20.5.9 Bitwise operations
                                                                                            [bitwise.operations]
  The library provides basic function object classes for all of the bitwise operators in the language (5.11, 5.13, 5.12).
   template <class T> struct bit_and : binary_function<T,T,T> {
     T operator()(const T& x, const T& y) const;
   };
2
        operator() returns x & y.
```

```
template <class T> struct bit_or : binary_function<T,T,T> {
     T operator()(const T& x, const T& y) const;
   };
3
        operator() returns x | y.
   template <class T> struct bit_xor : binary_function<T,T,T> {
     T operator()(const T& x, const T& y) const;
  };
        operator() returns x ^ y.
4
   20.5.10 Negators
                                                                                                  [negators]
1 Negators not 1 and not 2 take a unary and a binary predicate, respectively, and return their complements (5.3.1).
   template <class Predicate>
     class unary_negate
       : public unary_function<typename Predicate::argument_type,bool> {
     explicit unary_negate(const Predicate& pred);
     bool operator()(const typename Predicate::argument_type& x) const;
  };
2
        operator() returns !pred(x).
   template <class Predicate>
     unary_negate<Predicate> not1(const Predicate& pred);
        Returns: unary_negate<Predicate>(pred).
3
   template <class Predicate>
     class binary_negate
       : public binary_function<typename Predicate::first_argument_type,
           typename Predicate::second_argument_type, bool> {
       explicit binary_negate(const Predicate& pred);
       bool operator()(const typename Predicate::first_argument_type& x,
           const typename Predicate::second_argument_type& y) const;
     };
4
        operator() returns !pred(x,y).
   template <class Predicate>
     binary_negate<Predicate> not2(const Predicate& pred);
        Returns:
5
          binary_negate<Predicate>(pred).
```

20.5.11 Template function bind

[bind]

- 1 The template function bind returns an object that binds a function object passed as an argument to additional arguments.
- 2 Binders bind1st and bind2nd take a function object fn of two arguments and a value x and return a function object of one argument constructed out of fn with the first or second argument correspondingly bound to x.

20.5.11.1 Function object binders

[func.bind]

1 This subclause describes a uniform mechanism for binding arguments of function objects.

20.5.11.1.1 Class template is_bind_expression

[func.bind.isbind]

```
namespace std {
  template<class T> struct is_bind_expression {
    static const bool value = see below;
 };
}
```

1 is_bind_expression can be used to detect function objects generated by bind. bind uses is_bind_expression to detect subexpressions. Users may specialize this template to indicate that a type should be treated as a subexpression in a bind call.

```
static const bool value;
```

2

true if T is a type returned from bind, false otherwise.

20.5.11.1.2 Class template is_placeholder

[func.bind.isplace]

```
namespace std {
  template<class T> struct is_placeholder {
    static const int value = see below;
  };
}
```

is_placeholder can be used to detect the standard placeholders _1, _2, and so on. bind uses is_placeholder to detect placeholders. Users may specialize this template to indicate a placeholder type.

```
static const int value;
```

value is J if T is the type of std::placeholders:: $_J$, 0 otherwise.

20.5.11.1.3 Function template bind

[func.bind.bind]

```
template<class F, class... BoundArgs>
  unspecified bind(F f, BoundArgs... bound_args);
```

Requires: F and each Ti in BoundArgs shall be CopyConstructible. INVOKE (f, w1, w2, ..., wN) (20.5.2) shall be a valid expression for some values w1, w2, ..., wN, where N == sizeof...(bound_args).

- *Returns:* A forwarding call wrapper g with a weak result type (20.5.2). The effect of g(u1, u2, ..., uM) shall be *INVOKE* (f, v1, v2, ..., vN, result_of<F cv (V1, V2, ..., VN)>::type), where cv represents the cv-qualifiers of g and the values and types of the bound arguments v1, v2, ..., vN are determined as specified below.
- Throws: Nothing unless the copy constructor of F or of one of the types in the BoundArgs... pack expansion throws an exception.

```
template<class R, class F, class... BoundArgs>
unspecified bind(F f, BoundArgs... bound_args);
```

- 4 Requires: F and each Ti in BoundArgs shall be CopyConstructible. INVOKE (f, w1, w2, ..., wN) shall be a valid expression for some values w1, w2, ..., wN, where N == sizeof...(bound_args).
- Returns: A forwarding call wrapper g with a nested type result_type defined as a synonym for R. The effect of g(u1, u2, ..., uM) shall be INVOKE(f, v1, v2, ..., vN, R), where the values and types of the bound arguments v1, v2, ..., vN are determined as specified below.
- 6 Throws: Nothing unless the copy constructor of F or of one of the types in the BoundArgs... pack expansion throws an exception.
- The values of the *bound arguments* v1, v2, ..., vN and their corresponding types V1, V2, ..., VN depend on the type of the corresponding argument ti in bound_args of type Ti in BoundArgs in the call to bind and the *cv*-qualifiers *cv* of the call wrapper g as follows:
 - if ti is of type reference_wrapper<T> the argument is ti.get() and its type Vi is T&;
 - if the value of std::is_bind_expression<Ti>::value is true the argument is ti(u1, u2, ..., uM) and its type Vi is result_of<Ti cv (U1&, U2&, ..., UM&)>::type;
 - if the value j of std::is_placeholder<Ti>::value is not zero the argument is std::forward<Uj>(uj) and its type Vi is Uj&&;
 - otherwise the value is ti and its type Vi is Ti cv &.

20.5.11.1.4 Placeholders

[func.bind.place]

```
namespace std {
  namespace placeholders {
    // M is the implementation-defined number of placeholders
    extern unspecified _1;
    extern unspecified _2;
    .
    .
    extern unspecified _M;
}
```

1 All placeholder types shall be DefaultConstructible and CopyConstructible, and their default constructors and copy constructors shall not throw exceptions. It is implementation defined whether placeholder types are Assignable. Assignable placeholders' copy assignment operators shall not throw exceptions.

20.5.12 Adaptors for pointers to functions

[function.pointer.adaptors]

To allow pointers to (unary and binary) functions to work with function adaptors the library provides:

```
template <class Arg, class Result>
   class pointer_to_unary_function : public unary_function<Arg, Result> {
   public:
     explicit pointer_to_unary_function(Result (*f)(Arg));
    Result operator()(Arg x) const;
  };
2
        operator() returns f(x).
   template <class Arg, class Result>
     pointer_to_unary_function<Arg, Result> ptr_fun(Result (*f)(Arg));
        Returns: pointer_to_unary_function<Arg, Result>(f).
3
   template <class Arg1, class Arg2, class Result>
   class pointer_to_binary_function :
     public binary_function<Arg1,Arg2,Result> {
   public:
     explicit pointer_to_binary_function(Result (*f)(Arg1, Arg2));
     Result operator()(Arg1 x, Arg2 y) const;
   };
        operator() returns f(x,y).
   template <class Arg1, class Arg2, class Result>
     pointer_to_binary_function<Arg1,Arg2,Result>
       ptr_fun(Result (*f)(Arg1, Arg2));
5
        Returns: pointer_to_binary_function<Arg1,Arg2,Result>(f).
        [Example:
6
          int compare(const char*, const char*);
          replace_if(v.begin(), v.end(),
            not1(bind2nd(ptr_fun(compare), "abc")), "def");
        replaces each abc with def in sequence v. —end example]
```

20.5.13 Adaptors for pointers to members

[member.pointer.adaptors]

The purpose of the following is to provide the same facilities for pointer to members as those provided for pointers to functions in 20.5.12.

```
template <class S, class T> class mem_fun_t
```

```
: public unary_function<T*, S> {
   public:
     explicit mem_fun_t(S (T::*p)());
     S operator()(T* p) const;
   };
2
        mem_fun_t calls the member function it is initialized with given a pointer argument.
   template <class S, class T, class A> class mem_fun1_t
         : public binary_function<T*, A, S> {
     explicit mem_fun1_t(S (T::*p)(A));
     S operator()(T* p, A x) const;
   };
        mem_fun1_t calls the member function it is initialized with given a pointer argument and an additional argument
3
        of the appropriate type.
   template<class S, class T> mem_fun_t<S,T>
      mem_fun(S (T::*f)());
   template<class S, class T, class A> mem_fun1_t<S,T,A>
      mem_fun(S (T::*f)(A));
        mem_fun(&X::f) returns an object through which X::f can be called given a pointer to an X followed by the
        argument required for f (if any).
   template <class S, class T> class mem_fun_ref_t
         : public unary_function<T, S> {
   public:
     explicit mem_fun_ref_t(S (T::*p)());
     S operator()(T& p) const;
   };
        mem_fun_ref_t calls the member function it is initialized with given a reference argument.
5
   template <class S, class T, class A> class mem_fun1_ref_t
         : public binary_function<T, A, S> {
   public:
     explicit mem_fun1_ref_t(S (T::*p)(A));
     S operator()(T& p, A x) const;
   };
6
        mem_fun1_ref_t calls the member function it is initialized with given a reference argument and an additional
        argument of the appropriate type.
   template<class S, class T> mem_fun_ref_t<S,T>
      mem_fun_ref(S (T::*f)());
   template<class S, class T, class A> mem_fun1_ref_t<S,T,A>
      mem_fun_ref(S (T::*f)(A));
7
        mem_fun_ref(&X::f) returns an object through which X::f can be called given a reference to an X followed by
        the argument required for f (if any).
```

```
template <class S, class T> class const_mem_fun_t
          : public unary_function<const T*, S> {
    public:
      explicit const_mem_fun_t(S (T::*p)() const);
      S operator()(const T* p) const;
   };
         const_mem_fun_t calls the member function it is initialized with given a pointer argument.
8
    template <class S, class T, class A> class const_mem_fun1_t
          : public binary_function<const T*, A, S> {
      explicit const_mem_fun1_t(S (T::*p)(A) const);
      S operator()(const T* p, A x) const;
   };
9
         const_mem_fun1_t calls the member function it is initialized with given a pointer argument and an additional
         argument of the appropriate type.
    template<class S, class T> const_mem_fun_t<S,T>
       mem_fun(S (T::*f)() const);
    template<class S, class T, class A> const_mem_fun1_t<S,T,A>
       mem_fun(S (T::*f)(A) const);
         mem_fun(&X::f) returns an object through which X::f can be called given a pointer to an X followed by the
10
         argument required for f (if any).
    template <class S, class T> class const_mem_fun_ref_t
          : public unary_function<T, S> {
    public:
      explicit const_mem_fun_ref_t(S (T::*p)() const);
      S operator()(const T& p) const;
   };
11
         const_mem_fun_ref_t calls the member function it is initialized with given a reference argument.
    template <class S, class T, class A> class const_mem_fun1_ref_t
          : public binary_function<T, A, S> {
      explicit const_mem_fun1_ref_t(S (T::*p)(A) const);
      S operator()(const T& p, A x) const;
    };
         const_mem_fun1_ref_t calls the member function it is initialized with given a reference argument and an
12
         additional argument of the appropriate type.
    template<class S, class T> const_mem_fun_ref_t<S,T>
       mem_fun_ref(S (T::*f)() const);
    template<class S, class T, class A> const_mem_fun1_ref_t<S,T,A>
        mem_fun_ref(S (T::*f)(A) const);
         mem_fun_ref(&X::f) returns an object through which X::f can be called given a reference to an X followed by
13
```

the argument required for f (if any).

20.5.14 Function template mem_fn

[func.memfn]

```
template<class R, class T> unspecified mem_fn(R T::* pm);
```

- Returns: A simple call wrapper ([20.5.1]) fn such that the expression fn(t, a2, ..., aN) is equivalent to INVOKE (pm, t, a2, ..., aN) ([20.5.2]). fn shall have a nested type result_type that is a synonym for the return type of pm when pm is a pointer to member function.
- The simple call wrapper shall be derived from std::unary_function<cv T*, Ret> when pm is a pointer to member function with cv-qualifier cv and taking no arguments, where Ret is pm's return type.
- The simple call wrapper shall be derived from std::binary_function<cv T*, T1, Ret> when pm is a pointer to member function with cv-qualifier cv and taking one argument of type T1, where Ret is pm's return type.
- 4 *Throws:* Nothing.
- 5 Remarks: Implementations may implement mem_fn as a set of overloaded function templates.

20.5.15 Polymorphic function wrappers

[func.wrap]

1 This subclause describes a polymorphic wrapper class that encapsulates arbitrary function objects.

```
20.5.15.1 Class bad_function_call
```

[func.wrap.badcall]

1 An exception of type bad_function_call is thrown by function::operator() ([20.5.15.2.4]) when the function wrapper object has no target.

```
namespace std {
  class bad_function_call : public std::exception {
  public:
      // 20.5.15.1.1, constructor:
     bad_function_call();
  };
} // namespace std
```

20.5.15.1.1 bad_function_call constructor

[func.wrap.badcall.const]

bad_function_call();

Effects: constructs a bad_function_call object.

20.5.15.2 Class template function

[func.wrap.func]

```
namespace std {
  template<class> class function; // undefined
  template<class R, class... ArgTypes>
```

```
class function<R(ArgTypes...)>
  : public unary_function<T1, R>
                                       // iff sizeof...(ArgTypes) == 1 and ArgTypes contains T1
  : public binary_function<T1, T2, R> //iff sizeof...(ArgTypes) == 2 and ArgTypes contains T1 and T2
public:
  typedef R result_type;
  // 20.5.15.2.1, construct/copy/destroy:
  explicit function();
  function(unspecified-null-pointer-type );
  function(const function&);
  function(function&&);
  template<class F> function(F);
  template<class F, class A> function(F, const A&);
  template<class F> function(F&&);
  template<class A> function(allocator_arg_t, const A&);
  template < class A > function(allocator_arg_t, const A&,
    unspecified-null-pointer-type);
  template<class A> function(allocator_arg_t, const A&,
    const function&);
  template<class A> function(allocator_arg_t, const A&,
    function&&);
  template < class F, class A > function(allocator_arg_t, const A&, F);
  template < class F, class A > function(allocator_arg_t, const A&, F&&);
  function& operator=(const function&);
  function& operator=(function&&);
  function& operator=(unspecified-null-pointer-type );
  template<class F> function& operator=(F);
  template<class F> function& operator=(F&&);
  template<class F> function& operator=(reference_wrapper<F>);
  ~function();
  // 20.5.15.2.2, function modifiers:
  void swap(function&);
  template<class F, class A> void assign(F, const A&);
  // 20.5.15.2.3, function capacity:
  explicit operator bool() const;
  // deleted overloads close possible hole in the type system
  template<class R2, class... ArgTypes2>
      bool operator==(const function<R2(ArgTypes2...)>&) = delete;
  template<class R2, class... ArgTypes2>
      bool operator!=(const function<R2(ArgTypes2...)>&) = delete;
  // 20.5.15.2.4, function invocation:
  R operator()(ArgTypes...) const;
```

```
// 20.5.15.2.5, function target access:
    const std::type_info& target_type() const;
    template <typename T> const T* target() const;
  };
  // 20.5.15.2.6, Null pointer comparisons:
  template <class R, class... ArgTypes>
   bool operator==(const function<R(ArgTypes...)>&, unspecified-null-pointer-type );
  template <class R, class... ArgTypes>
   bool operator==(unspecified-null-pointer-type , const function<R(ArgTypes...)>&);
  template <class R, class... ArgTypes>
   bool operator!=(const function<R(ArgTypes...)>&, unspecified-null-pointer-type );
  template <class R, class... ArgTypes>
   bool operator!=(unspecified-null-pointer-type , const function<R(ArgTypes...)>&);
  // 20.5.15.2.7, specialized algorithms:
  template <class R, class... ArgTypes>
    void swap(function<R(ArgTypes...)>&, function<R(ArgTypes...)>&);
  template<class R, class... ArgTypes>
    struct constructible_with_allocator_prefix<
      function<R(ArgTypes...)> >
        : true_type { };
 template<class R, class... ArgTypes, class Alloc>
    struct uses_allocator<function<R(ArgTypes...)>, Alloc>
      : true_type { };
}
```

- The function class template provides polymorphic wrappers that generalize the notion of a function pointer. Wrappers can store, copy, and call arbitrary callable objects ([20.5.1]), given a call signature ([20.5.1]), allowing functions to be first-class objects.
- A function object f of type F is Callable for argument types T1, T2, ..., TN in ArgTypes and a return type R, if, given lvalues t1, t2, ..., tN of types T1, T2, ..., TN, respectively, *INVOKE* (f, t1, t2, ..., tN) is well-formed (20.5.2) and, if R is not void, convertible to R.
- The function class template is a call wrapper (20.5.1) whose call signature ([20.5.1]) is R(ArgTypes...).

20.5.15.2.1 function construct/copy/destroy

[func.wrap.func.con]

14

```
function(unspecified-null-pointer-type );
          Postconditions: !*this.
3
          Throws: nothing.
4
    function(const function& f);
          Postconditions: !*this if !f; otherwise, *this targets a copy of f.target().
5
          Throws: shall not throw exceptions if f's target is a function pointer or a function object passed via reference_-
6
          wrapper. Otherwise, may throw bad_alloc or any exception thrown by the copy constructor of the stored
          function object. [Note: Implementations are encouraged to avoid the use of dynamically allocated memory for
          small function objects, e.g., where f's target is an object holding only a pointer or reference to an object and a
          member function pointer. — end note]
    function(function&& f);
          Effects: If !f, *this has no target; otherwise, move-constructs the target of f into the target of *this, leaving f
7
          in a valid state with an unspecified value.
    template<class F> function(F f);
    template<class F, class A> function(F f, const A& a);
    template<class F> function(F&& f);
          Requires: f shall be callable for argument types ArgTypes and return type R. A shall be an allocator (20.1.2). The
8
          copy constructor and destructor of A shall not throw exceptions.
          Postconditions: !*this if any of the following hold:
9
           — f is a NULL function pointer.
           — f is a NULL member function pointer.
            — F is an instance of the function class template, and !f
          Otherwise, *this targets a copy of f or std::move(f) if f is not a pointer to member function, and targets
10
          a copy of mem_fn(f) if f is a pointer to member function. The second constructor shall use a copy of a if
          dynamic storage must be allocated for the copy of f. [Note: implementations are encouragede to avoid the use of
          dynamically allocated memory for small function objects, for example, where f's target is an object holding only
          a pointer or reference to an object and a member function pointer. — end note
          Throws: shall not throw exceptions when f is a function pointer or a reference_wrapper<T> for some T.
11
          Otherwise, may throw bad_alloc or any exception thrown by F's copy or move constructor.
    function& operator=(const function& f);
          Effects: function(f).swap(*this);
12
          Returns: *this
13
    function& operator=(function&& f);
```

Effects: Replaces the target of *this with the target of f, leaving f in a valid but unspecified state.

```
15
          Returns: *this
    function& operator=(unspecified-null-pointer-type );
          Effects: If *this != NULL, destroys the target of this.
16
17
          Postconditions: !(*this).
          Returns: *this
18
    template<class F> function& operator=(F f);
          Effects: function(f).swap(*this);
19
          Returns: *this
20
    template<class F> function& operator=(F&& f);
          Effects: Replaces the target of *this with f, leaving f in a valid but unspecified state. [Note: A valid implemen-
21
          tation is function(f).swap(*this).
22
          Returns: *this.
    template<class F> function& operator=(reference_wrapper<F> f);
          Effects: function(f).swap(*this);
23
          Returns: *this
24
          Throws: nothing.
25
    ~function();
          Effects: If *this != NULL, destroys the target of this.
26
    20.5.15.2.2 function modifiers
                                                                                            [func.wrap.func.mod]
    void swap(function& other);
          Effects: interchanges the targets of *this and other.
 1
          Throws: nothing.
 2
    template<class F, class A> void assign(F f, const A& a);
          Effects: function(f, a).swap(*this)
    20.5.15.2.3 function capacity
                                                                                             [func.wrap.func.cap]
    explicit operator bool() const
          Returns: true if *this has a target, otherwise false.
          Throws: nothing.
 2
```

20.5 Function objects

20.5.15.2.4 function invocation

[func.wrap.func.inv]

```
R operator()(ArgTypes... args) const
         Effects: INVOKE (f, t1, t2, ..., tN, R) (20.5.2), where f is the target object (20.5.1) of *this and t1, t2,
         ..., tN are the values in args....
         Returns: Nothing if R is void, otherwise the return value of INVOKE (f, t1, t2, ..., tN, R).
         Throws: bad_function_call if !*this; otherwise, any exception thrown by the wrapped function object.
3
```

20.5.15.2.5 function target access

[func.wrap.func.targ]

```
const std::type_info& target_type() const;
        Returns: If *this has a target of type T, typeid(T); otherwise, typeid(void).
        Throws: nothing.
2
                               T* target();
   template<typename T>
   template<typename T> const T* target() const;
```

- Requires: T shall be a function object type that is Callable (20.5.15.2) for parameter types ArgTypes and return 3
- Returns: If target_type() == typeid(T) a pointer to the stored function target; otherwise a null pointer. 4
- 5 Throws: nothing.

20.5.15.2.6 null pointer comparison operators

[func.wrap.func.nullptr]

```
template <class R, class... ArgTypes>
     bool operator==(const function<R(ArgTypes...)>& f, unspecified-null-pointer-type );
   template <class R, class... ArgTypes>
     bool operator==(unspecified-null-pointer-type , const function<R(ArgTypes...)>& f);
        Returns: !f.
        Throws: nothing.
2.
   template <class R, class... ArgTypes>
     bool operator!=(const function<R(ArgTypes...)>& f, unspecified-null-pointer-type );
   template <class R, class... ArgTypes>
     bool operator!=(unspecified-null-pointer-type , const function<R(ArgTypes...)>& f);
        Returns:
                 (bool) f.
3
4
        Throws: nothing.
```

20.5.15.2.7 specialized algorithms

[func.wrap.func.alg]

```
template<class R, class... ArgTypes>
void swap(function<R(ArgTypes...)>& f1, function<R(ArgTypes...)>& f2);

Effects: f1.swap(f2);
```

20.5.16 Class template hash

[unord.hash]

The unordered associative containers defined in clause 23.4 use specializations of hash as the default hash function. This class template is only required to be instantiable for integer types (3.9.1), floating point types (3.9.1), pointer types (8.3.1), and std::string, std::u16string, std::u32string, std::wstring, std::error_code, and std::thread::id.

```
namespace std {
  template <class T>
  struct hash : public std::unary_function<T, std::size_t> {
    std::size_t operator()(T val) const;
  };
}
```

The return value of operator() is unspecified, except that equal arguments shall yield the same result. operator() shall not throw exceptions.

20.5.17 Class template reference_closure

[func.referenceclosure]

```
namespace std {
  template<class> class reference_closure; // undefined
  template<class R , class... ArgTypes >
    class reference_closure<R (ArgTypes...)> {
    public:
      typedef R result_type;
      typedef T1 argument_type;
                                          // iff sizeof...(ArgTypes) == 1 and ArgTypes contains T1
      typedef T1 first_argument_type; //iff sizeof...(ArgTypes) == 2 and ArgTypes contains T1, T2
      typedef T2 second_argument_type; //iff sizeof...(ArgTypes) == 2 and ArgTypes contains T1, T2
      // 20.5.17.1, construct/copy/destroy:
      reference_closure() = default;
      reference_closure(const reference_closure&) = default;
      constexpr reference_closure(nullptr_t);
      reference_closure& operator=(const reference_closure&) = delete;
      reference_closure& operator=(nullptr_t);
      ~reference_closure() = default;
      // 20.5.17.2, observer:
      explicit operator bool() const;
      // 20.5.17.3, invocation:
      R operator()(ArgTypes...) const;
```

};

```
// 20.5.17.4, comparisons:
       template <class R, class... ArgTypes>
         bool operator==(const reference_closure<R (ArgTypes...)>&, nullptr_t);
       template <class R, class... ArgTypes>
         bool operator==(nullptr_t, const reference_closure<R (ArgTypes...)>&);
       template <class R, class... ArgTypes>
         bool operator!=(const reference_closure<R(ArgTypes...)>&, nullptr_t);
       template <class R, class... ArgTypes>
         bool operator!=(nullptr_t, const reference_closure<R (ArgTypes...)>&);
  The reference_closure class template represents reference-only closures (5.1.1).
  A reference_closure object f of type F is Callable for argument types T1, T2, ..., TN in ArgTypes and a return
   type R if, given Ivalues t1, t2, ..., tN of types T1, T2, ..., TN, respectively, INVOKE(f, t1, t2, ..., tN) is
   well-formed and, if R is not void, convertible to R.
  The instances of reference_closure class template are trivial and standard-layout classes (3.9).
  Unless otherwise specified, the functions in this section do not throw exceptions.
                                                                                     [func.referenceclosure.cons]
   20.5.17.1 Construct, copy, destroy
   explicit reference_closure();
         Postcondition: None — the object state is undefined.
1
   reference_closure(const reference_closure& f)
         Postcondition: *this is a copy of f.
2
   reference_closure(nullptr_t)
         Postcondition: !*this
3
   reference_closure& operator=(nullptr_t);
         Postcondition: !*this
4
5
         Returns: *this
   ~reference_closure();
         Effects: destroys the object.
   20.5.17.2 Observer
                                                                                      [func.referenceclosure.obs]
   explicit operator bool() const;
         Returns: true if *this was constructed or copied from a closure, false if *this was constructed or copied
1
         from an object of type nullptr_t, undefined otherwise.
```

20.5.17.3 Invocation

[func.referenceclosure.invoke]

R operator()(ArgTypes... args) const;

- Effects: Undefined if *this was default constructed, constructed from an object of type nullptr_t or copied from such. Otherwise, invokes the closure with the given arguments.
- 2 Returns: Nothing if R is void, otherwise the return value of the closure.
- 3 Throws: Any exception thrown by the wrapped function object.

20.5.17.4 Comparison

[func.referenceclosure.compare]

20.6 Memory [memory]

1 Header <memory> synopsis

```
namespace std {
  // 20.6.1, allocator argument tag
  struct allocator_tag_t ;
  const allocator_arg_t allocator_arg = alocator_arg_t();
  // 20.6.2, allocator-related traits
  template <class T, class Alloc> struct uses_allocator;
  template <class Alloc> struct is_scoped_allocator;
  template <class T> struct constructible_with_allocator_suffix;
  template <class T> struct constructible_with_allocator_prefix;
  // 20.6.3, allocation propagation traits
  template <class Alloc> struct allocator_propagate_never;
  template <class Alloc> struct allocator_propagate_on_copy_construction;
  template <class Alloc> struct allocator_propagate_on_move_assignment;
  template <class Alloc> struct allocator_propagate_on_copy_assignment;
  template <class Alloc> struct allocator_propagation_map;
  // 20.6.5, the default allocator:
  template <class T> class allocator;
```

```
template <> class allocator<void>;
template <class T, class U>
  bool operator == (const allocator < T>&, const allocator < U>&) throw();
template <class T, class U>
  bool operator!=(const allocator<T>&, const allocator<U>&) throw();
// 20.6.6, scoped allocator adaptor
template <class OuterA, class InnerA = void</pre>
  class scoped_allocator_adaptor;
template <class Alloc>
  class scoped_allocator_adaptor<Alloc, void>;
template <class OuterA, class InnerA>
  struct is_scoped_allocator<scoped_allocator_adaptor<OuterA, InnerA> >
    : true_type { };
template <class OuterA, class InnerA>
  struct allocator_propagate_never<scoped_allocator_adaptor<OuterA, InnerA> >
    : true_type { };
template <class OuterA1, class OuterA2, class InnerA>
  bool operator==(const scoped_allocator_adaptor<OuterA1, InnerA1>& a,)
                  const scoped_allocator_adaptor<OuterA2, InnerA>& b);
template <class OuterA1, class OuterA2, class InnerA>
  bool operator!=(const scoped_allocator_adaptor<OuterA1, InnerA1>& a,)
                   const scoped_allocator_adaptor<OuterA2, InnerA>& b);
// 20.6.7, raw storage iterator:
template <class OutputIterator, class T> class raw_storage_iterator;
// 20.6.8, temporary buffers:
template <class T>
  pair<T*,ptrdiff_t> get_temporary_buffer(ptrdiff_t n);
template <class T>
  void return_temporary_buffer(T* p);
// 20.6.9, construct element
template <class Alloc, class T, class... Args>
  void construct_element(Alloc& alloc, T& r, Args&&... args);
// 20.6.10, specialized algorithms:
template <class InputIterator, class ForwardIterator>
  ForwardIterator
    uninitialized_copy(InputIterator first, InputIterator last,
                        ForwardIterator result);
template <class ForwardIterator, class T>
  void uninitialized_fill(ForwardIterator first, ForwardIterator last,
                           const T& x);
template <class ForwardIterator, class Size, class T>
  void uninitialized_fill_n(ForwardIterator first, Size n, const T& x);
// 20.6.11 Class unique_ptr:
template <class X> class unique_ptr;
```

```
template <class X> class default_delete;
// 20.6.12.1, Class bad_weak_ptr:
class bad_weak_ptr;
// 20.6.12.2, Class template shared_ptr:
template<class T> class shared_ptr;
// 20.6.12.2.7, shared_ptr comparisons:
template < class T, class U>
  bool operator==(shared_ptr<T> const& a, shared_ptr<U> const& b);
template<class T, class U>
  bool operator!=(shared_ptr<T> const& a, shared_ptr<U> const& b);
template < class T, class U>
  bool operator<(shared_ptr<T> const& a, shared_ptr<U> const& b);
// 20.6.12.2.9, shared_ptr specialized algorithms:
template<class T> void swap(shared_ptr<T>& a, shared_ptr<T>& b);
// 20.6.12.2.10, shared_ptr casts:
template < class T, class U>
  shared_ptr<T> static_pointer_cast(shared_ptr<U> const& r);
template < class T, class U>
  shared_ptr<T> dynamic_pointer_cast(shared_ptr<U> const& r);
template < class T, class U>
  shared_ptr<T> const_pointer_cast(shared_ptr<U> const& r);
// 20.6.12.2.8, shared_ptr I/O:
template < class E, class T, class Y>
  basic_ostream<E, T>& operator<< (basic_ostream<E, T>& os, shared_ptr<Y> const& p);
// 20.6.12.2.11, shared_ptr get_deleter:
template<class D, class T> D* get_deleter(shared_ptr<T> const& p);
// 20.6.12.3, Class template weak_ptr:
template<class T> class weak_ptr;
// 20.6.12.3.6, weak_ptr comparison:
template<class T, class U> bool operator<(weak_ptr<T> const& a, weak_ptr<U> const& b);
// 20.6.12.3.7, weak_ptr specialized algorithms:
template<class T> void swap(weak_ptr<T>& a, weak_ptr<T>& b);
// 20.6.12.4, Class enable_shared_from_this:
template<class T> class enable_shared_from_this;
// 20.6.13, Pointer alignment function
void *align(std::size_t alignment, std::size_t size,
  void *&ptr, std::size_t& space);
```

20.6.1 Allocator argument tag

[allocator.tag]

```
namespace std {
    struct_allocator_arg_t ;
    const_allocator_arg_t allocator_arg = allocator_arg_t();
}
```

The allocator_arg_t struct is an empty structure type used as a unique type to disambiguate constructor and function overloading. Specifically, several types (see pair, 20.2.3) have constructors with allocator_arg_t as the first argument, immediately followed by an argument of a type that satisfies the Allocator requirements (20.1.2).

20.6.2 Allocator-related traits

[allocator.traits]

template <class T, class Alloc> struct uses_allocator;

- Remark: Automatically detects whether T has a nested allocator_type that is convertible from Alloc. Meets the BinaryTypeTrait requirements (20.4.1). A program may specialize this type to derive from true_type for a user-defined type T that does not have a nested allocator_type but is nonetheless constructible using the specified Alloc.
- 2 Remark: uses_allocator<T, Alloc> shall be derived from true_type if Convertible<Alloc, T::allo-cator_type>, otherwise derived from false_type.
- The class templates is_scoped_allocator, constructible_with_allocator_suffix, and constructible_with_allocator_prefix shall meet the UnaryTypeTrait requirements (20.4.1). Each of these templates shall be publicly derived, directly or indirectly, from true_type if the corresponding condition is true, otherwise from false_type. A program may specialize these traits for user-defined types, provided that each user-defined type meets the requirements of the trait. [Note: These templates are elective traits; they are not computed automatically by determining an intrinsic property of the type, but rather indicate a deliberate choice by the author of the type. A program is never required to specialize these traits. —end note]

```
template <class Alloc> struct is_scoped_allocator : false_type { };
```

- 4 [Note: If a specialization is_scoped_allocator<Alloc> is derived from true_type, it indicates that Alloc is a scoped allocator. A scoped allocator specifies the memory resource to be used by a container (as all allocators do) and also specifies an inner allocator resource to be used by every element of the container. —end note]
- Requires: If a specialization is_scoped_allocator<Alloc> is derived from true_type, Alloc shall have a nested type inner_allocator_type and a member function inner_allocator() which is callable with no arguments and which returns an object of a type that is convertible to inner_allocator_type.

```
template <class T> struct constructible_with_allocator_suffix : false_type { };
```

- [Note: If a specialization constructible_with_allocator_suffix<T> is derived from true_type, it indicates that T can be constructed with an allocator as its last constructor argument. Ideally, all constructors of T (including copy and move constructors) should have a variant that accepts a final argument of allocator_type. end note]
- Requires: If a specialization constructible_with_allocator_suffix<T> is derived from true_type, T shall have a nested type allocator_type and at least one constructor for which allocator_type is the last parameter. If not all constructors of T can be called with a final allocator_type argument and T is used in a context where a container must call such a constructor, the program is ill-formed. [Example:

```
template <class T, class A = allocator<T> > struct Z {
   typedef A allocator_type;

// Default constructor with optional allocator suffix
   Z(const allocator_type& a = allocator_type());

// Copy constructor and allocator-extended copy constructor
   Z(const Z& zz);
   Z(const Z& zz);
   Z(const Z& zz, const allocator_type& a);
};

// Specialize trait for class template Z

template <class T, class A = allocator<T> >
   struct constructible_with_allocator_suffix<Z<T,A> >
        : true_type { };

-- end example ]
```

template <class T> struct constructible_with_allocator_prefix : false_type { };

- [Note: If a specialization constructible_with_allocator_prefix<T> is derived from true_type, it indicates that T can be constructed with allocator_arg and T::allocator_type as its first two constructor arguments. Ideally, all constructors of T (including copy and move constructors) should have a variant that accepts these two initial arguments. end note]
- Requires: If a specialization constructible_with_allocator_suffix<T> is derived from true_type, T shall have a nested type allocator_type and at least one constructor for which allocator_arg_t is the first parameter and allocator_type is the second parameter. If not all constructors of T can be called with these initial arguments and T is used in a context where a container must call such a constructor, the program is ill-formed. [Example:

```
template <class T, class A = allocator<T> > struct Y {
   typedef A allocator_type;

   // Default constructor and allocator-extended default constructor
   Y();
   Y(allocator_arg_t, const allocator_type& a);

   // Copy constructor and allocator-extended copy constructor
   Y(const Y& yy);
   Y(allocator_arg_t, const allocator_type& a, const Y& yy);

   // Variadic constructor and allocator-extended variadic constructor
   template <class... Args> Y(Args&& args...);
   template <class... Args> Y(allocator_arg_t, const allocator_type& a, Args&& args...);
};

// Specialize trait for class template Y
template <class T, class A = allocator<T> >
struct constructible_with_allocator_suffix<Y<T,A> >
```

```
: true_type { };
— end example ]
```

- 10 A type T is prefix constructible with an allocator type Alloc if uses_allocator<T, Alloc>::value is true and constructible_with_allocator_prefix<T>::value is true. A type T is suffix constructible with an allocator type Alloc if uses_allocator<T, Alloc>::value is true and constructible_with_allocator_suffix<T>::value is true. When an object of type T is allocator constructed with an allocator object a of type Alloc, its constructor is selected according to the following rules:
 - if T is prefix constructible with Alloc, the object is constructed with allocator_arg and a as the first two constructor arguments.
 - if T is *suffix constructible* with Alloc, the object is constructed with a as the last constructor argument.
 - otherwise, the object is constructed without an allocator.

20.6.3 Allocator propagation traits

[allocator.propagation]

```
template <class Alloc> struct allocator_propagate_never
  : false_type { };
```

- Requires: Alloc shall be an Allocator (20.1.2). 1
- [Note: If specialized to derive from true_type for a specific allocator type, indicates that a container using the 2 specified Alloc should not copy or move the allocator when the container is copy-constructed, move-constructed, copy-assigned, moved-assigned, or swapped. — end note

```
template <class Alloc> struct allocator_propagate_on_copy_construction
  : false_type { };
```

- Requires: Alloc shall be an Allocator (20.1.2). 3
- [Note: If specialized to derive from true_type for specific allocator type, indicates that a container using the 4 specified Alloc should copy or move the allocator when the container is copy constructed or move constructed, but not when the container is copy assigned, moved assigned, or swapped. — end note]
- 5 Default behavior: The unspecialized trait derives from true_type if none of allocator_propagate_never, allocator_propagate_on_move_assignment, or allocator_propagate_on_copy_assignment is derived from true_type for the given type Alloc. Otherwise, it derives from false_type.

```
template <class Alloc> struct allocator_propagate_on_move_assignment
  : false_type { };
```

- Requires: Alloc shall be an Allocator (20.1.2). 6
- [Note: if specialized to derive from true_type for specific allocator type, indicates that a container using the 7 specified Alloc should copy or move the allocator when the container is copy constructed, move constructed, move assigned, or swapped but not when the container is copy assigned. — end note

```
template <class Alloc> struct allocator_propagate_on_copy_assignment
  : false_type { };
```

- 8 Requires: Alloc shall be an Allocator (20.1.2).
- 9 [Note: If specialized to derive from true_type for a specific allocator type, indicates that a container using the specified Alloc should copy or move the allocator when the container is copy constructed, move assigned, swapped or copy assigned. end note]

20.6.4 Allocator propogation map

1

[allocator.propagation.map]

```
template <class Alloc> struct allocator_propagation_map {
   static Alloc select_for_copy_construction(const Alloc&);
   static void move_assign(Alloc& to, Alloc&& from);
   static void copy_assign(Alloc& to, Alloc& from);
   static void swap(Alloc& a, Alloc& b);
}
```

Requires: Exactly one propogation trait shall derive from true_type for Alloc.

[*Note:* The allocator_propagation_map provides functions to be used by containers for manipulating allocators during construction, assignment, and swap operations. The implementations of the functions above are dependent on the allocator propagation traits of the specific Alloc. — end note]

```
static Alloc select_for_copy_construction(const Alloc&);
```

3 Returns: Alloc() if allocator_propagate_never<Alloc>::value is true, otherwise x.

```
static void move_assign(Alloc& to, Alloc&& from);
```

4 <u>Effects:</u> If allocator_propagate_on_move_assignment<Alloc>::value is true or if allocator_propagate_on_copy_assignment<Alloc>::value is true, assigns to = forward(from); otherwise does nothing.

```
static void copy_assign(Alloc& to, Alloc& from);
```

Effects: If allocator_propagate_on_copy_assignment<Alloc>::value is true, assigns to = from; otherwise does nothing.

```
static void swap(Alloc& a, Alloc& b);
```

5 Effects: If allocator_propagate_on_move_assignment<Alloc>::value is true or if allocator_propagate_on_copy_assignment<Alloc>::value is true, exchanges the values of a and b; otherwise, if a == b, does nothing; otherwise the behavior is undefined.

20.6.5 The default allocator

[default.allocator]

```
namespace std {
  template <class T> class allocator;

// specialize for void:
  template <> class allocator<void> {
  public:
    typedef void* pointer;
```

3

```
typedef const void* const_pointer;
      // reference-to-void members are impossible.
      typedef void value_type;
      template <class U> struct rebind { typedef allocator<U> other; };
    };
    template <class T> class allocator {
     public:
      typedef size_t
                      size_type;
      typedef ptrdiff_t difference_type;
      typedef T*
                       pointer;
      typedef const T* const_pointer;
      typedef T&
                        reference;
      typedef const T& const_reference;
      typedef T
                        value_type;
      template <class U> struct rebind { typedef allocator<U> other; };
      allocator() throw();
      allocator(const allocator&) throw();
      template <class U> allocator(const allocator<U>&) throw();
     ~allocator() throw();
      pointer address(reference x) const;
      const_pointer address(const_reference x) const;
      pointer allocate(
        size_type, allocator<void>::const_pointer hint = 0);
      void deallocate(pointer p, size_type n);
      size_type max_size() const throw();
      void construct(pointer p, const T& val);
      template < class... Args > void construct (pointer p, Args&&... args);
      void destroy(pointer p);
    };
  }
20.6.5.1 allocator members
                                                                                       [allocator.members]
pointer address(reference x) const;
     Returns: The actual address of the object referenced by x, even in the presence of an overloaded operator &.
const_pointer address(const_reference x) const;
     Returns: The actual address of the object referenced by x, even in the presence of an overloaded operator &.
pointer allocate(size_type n, allocator<void>::const_pointer hint=0);
     [Note: In a container member function, the address of an adjacent element is often a good choice to pass for the
     hint argument. — end note]
```

- 4 Returns: a pointer to the initial element of an array of storage of size n * sizeof(T), aligned appropriately for objects of type T. It is implementation-defined whether over-aligned types are supported (3.11).
- Remark: the storage is obtained by calling ::operator new(std::size_t) (18.5.1), but it is unspecified when or how often this function is called. The use of hint is unspecified, but intended as an aid to locality if an implementation so desires.
- 6 Throws: bad_alloc if the storage cannot be obtained.

```
void deallocate(pointer p, size_type n);
```

- *Requires:* p shall be a pointer value obtained from allocate(). n shall equal the value passed as the first argument to the invocation of allocate which returned p.
- 8 Effects: Deallocates the storage referenced by p.
- 9 Remarks: Uses::operator delete(void*) (18.5.1), but it is unspecified when this function is called.

```
size_type max_size() const throw();
```

Returns: the largest value N for which the call allocate (N,0) might succeed.

```
void construct(pointer p, const_reference val);

Effects: ::new((void *)p) T(val)

template <class... Args> void construct(pointer p, Args&&... args);

Effects: ::new((void *)p) T(std::forward<Args>(args)...)

void destroy(pointer p);
```

20.6.5.2 allocator globals

Effects: $p\rightarrow T()$

13

2

[allocator.globals]

```
template <class T1, class T2>
  bool operator==(const allocator<T1>&, const allocator<T2>&) throw();
    Returns: true.

template <class T1, class T2>
  bool operator!=(const allocator<T1>&, const allocator<T2>&) throw();
    Returns: false.
```

20.6.6 Scoped allocator adaptor

[allocator.adaptor]

The scoped_allocator_adaptor class template is an allocator template that specifies the memory resource (the outer allocator) to be used by a container (as any other allocator does) and also specifies an inner allocator resource to be used by every element in the container. This adaptor is instantiated with outer and inner allocator types. If instantiated with only one allocator type (i.e., the second type is void), the same allocator type is used for both the outer and inner

20.6 Memory General utilities library 540

allocator types and the same allocator instance is used for both the outer and inner allocator instances. The interface is specialized for the single-allocator case such that it takes only one allocator instance argument in the constructor, versus two allocators for the general case. Otherwise, the interface to the specialized and general cases are the same. A scoped_allocator_adaptor that is instantiated with two identical parameters is different than an adaptor instantiated with only one parameter: the former may be constructed with different instances of outer and inner allocators whereas the second may be constructed only with one allocator instance. [Note: The scoped_allocator_adaptor is derived from the outer allocator type so it can be substituted for the outer allocator type in most expressions. —end note]

```
namespace std {
  template<typename OuterA, typename InnerA = void>
    class scoped_allocator_adaptor;
   template<typename OuterA>
     class scoped_allocator_adaptor<OuterA, void> : public OuterA {
 public:
    // outer and inner allocator types are the same:
    typedef OuterA outer_allocator_type;
    typedef OuterA inner_allocator_type;
    typedef typename outer_allocator_type::size_type
                                                            size_type;
    typedef typename outer_allocator_type::difference_type difference_type;
    typedef typename outer_allocator_type::pointer
                                                            pointer;
    typedef typename outer_allocator_type::const_pointer const_pointer;
    typedef typename outer_allocator_type::reference
                                                            reference;
    typedef typename outer_allocator_type::const_reference const_reference;
    typedef typename outer_allocator_type::value_type
                                                            value_type;
    template <typename _Tp>
    struct rebind {
      typedef scoped_allocator_adaptor<
        OuterA::template rebind<_Tp>::other, void> other;
    };
    scoped_allocator_adaptor();
    scoped_allocator_adaptor(scoped_allocator_adaptor&&);
    scoped_allocator_adaptor(const scoped_allocator_adaptor&);
    scoped_allocator_adaptor(OuterA&& outerAlloc);
    scoped_allocator_adaptor(const OuterA& outerAlloc);
    template <typename OuterA2>
      scoped_allocator_adaptor(scoped_allocator_adaptor<OuterA2, void>&&);
    template <typename OuterA2>
      scoped_allocator_adaptor(const scoped_allocator_adaptor<OuterA2, void>&);
   ~scoped_allocator_adaptor();
                  address(reference x)
    const_pointer address(const_reference x) const;
    pointer allocate(size_type n);
    template <typename _HintP>
```

```
pointer allocate(size_type n, _HintP u);
  void deallocate(pointer p, size_type n);
  size_type max_size() const;
  template <class... Args>
    void construct(pointer p, Args&&... args);
  void destroy(pointer p);
 const outer_allocator_type& outer_allocator();
 const inner_allocator_type& inner_allocator();
};
template<typename OuterA, typename InnerA>
 class scoped_allocator_adaptor : public OuterA {
public:
  typedef OuterA outer_allocator_type;
  typedef InnerA inner_allocator_type;
 typedef typename outer_allocator_type::size_type
                                                         size_type;
  typedef typename outer_allocator_type::difference_type difference_type;
  typedef typename outer_allocator_type::pointer
                                                         pointer;
  typedef typename outer_allocator_type::const_pointer
                                                         const_pointer;
  typedef typename outer_allocator_type::reference
                                                         reference;
  typedef typename outer_allocator_type::const_reference const_reference;
  typedef typename outer_allocator_type::value_type
                                                         value_type;
 template <typename _Tp>
  struct rebind {
   typedef scoped_allocator_adaptor<OuterA::template rebind<_Tp>::other,
                                     InnerA> other;
 };
  scoped_allocator_adaptor();
  scoped_allocator_adaptor(outer_allocator_type&& outerAlloc,
                           inner_allocator_type&& innerAlloc);
  scoped_allocator_adaptor(const outer_allocator_type& outerAlloc,
                          const inner_allocator_type& innerAlloc);
  scoped_allocator_adaptor(scoped_allocator_adaptor&& other);
  scoped_allocator_adaptor(const scoped_allocator_adaptor& other);
  template <typename OuterAlloc2>
    scoped_allocator_adaptor(
      scoped_allocator_adaptor<OuterAlloc2&,InnerA>&&);
  template <typename OuterAlloc2>
    scoped_allocator_adaptor(
      const scoped_allocator_adaptor<OuterAlloc2&,InnerA>&);
 "scoped_allocator_adaptor();
                address(reference x)
 pointer
 const_pointer address(const_reference x) const;
```

pointer allocate(size_type n);

```
template <typename _HintP>
           pointer allocate(size_type n, _HintP u);
         void deallocate(pointer p, size_type n);
         size_type max_size() const;
         template <class... Args>
           void construct(pointer p, Args&&... args);
         void destroy(pointer p);
         const outer_allocator_type& outer_allocator() const;
         const inner_allocator_type& inner_allocator() const;
       };
       template<typename OuterA1, typename OuterA2, typename InnerA>
       bool operator == (const scoped_allocator_adaptor < Outer A1, Inner A>& a,
                       const scoped_allocator_adaptor<OuterA2,InnerA>& b);
       template<typename OuterA1, typename OuterA2, typename InnerA>
       bool operator!=(const scoped_allocator_adaptor<OuterA1,InnerA>& a,
                       const scoped_allocator_adaptor<OuterA2,InnerA>& b);
      }
   20.6.6.1 scoped_allocator_adaptor constructors
                                                                                        [allocator.adaptor.cntr]
   scoped_allocator_adaptor();
         Effects: Initializes the outer and inner allocator instances using their corresponding default contructors.
   scoped_allocator_adaptor(scoped_allocator_adaptor&& other);
   scoped_allocator_adaptor(const scoped_allocator_adaptor& other);
2
         Effects: Initializes the outer and inner allocator instances from the corresponding parts of other.
   scoped_allocator_adaptor(OuterA&& outer);
   scoped_allocator_adaptor(const OuterA& outer);
         Requires: scoped_allocator_adaptor was instantiated with only one parameter.
3
        Effects: Initializes the base class (which is both the outer and inner allocator) from outer.
4
   template <typename OuterA2>
     scoped_allocator_adaptor(
       scoped_allocator_adaptor<OuterA2, InnerA>&& other);
   template <typename OuterA2>
     scoped_allocator_adaptor(
       const scoped_allocator_adaptor<OuterA2, InnerA>& other);
        Requires: Same<OuterA2, OuterA::rebind<value_type>::other>.
5
        Effects: Initializes the outer and inner allocator instances from the corresponding parts of other.
6
```

```
20.6.6.2 scoped_allocator_adaptor members
                                                                                [allocator.adaptor.members]
   pointer address(reference x) const;
   const_pointer address(const_reference x) const;
        Returns: outer_allocator().address(x)
1
   pointer allocate(size_type n);
        Returns: outer_allocator().allocate(n)
2.
   template <typename _HintP>
     pointer allocate(size_type n, _HintP u);
        Returns: outer_allocator().allocate(n, u)
3
   void deallocate(pointer p, size_type n);
        Effects: outer_allocator().deallocate(p, n)
   size_type max_size() const;
5
        Returns: outer_allocator().max_size()
   template <class... Args>
     void construct(pointer p, Args&&... args);
        Effects: outer_allocator().construct(p, args...)
   void destroy(pointer p)
        Effects: outer_allocator().destroy(p)
7
   const outer_allocator_type& outer_allocator() const;
8
        Returns: The outer allocator used to construct this object.
   const inner_allocator_type& inner_allocator() const;
        Returns: The inner allocator used to construct this object. For the single-parameter instantiation, returns the same
9
        reference as outer_allocator().
   20.6.6.3 scoped_allocator_adaptor globals
                                                                                  [allocator.adaptor.globals]
   template<typename OuterA1, typename OuterA2, typename InnerA>
     bool operator==(const scoped_allocator_adaptor<OuterA1, InnerA>& a,
                     const scoped_allocator_adaptor<OuterA2, InnerA>& b);
        Returns: a.outer_allocator() == b.outer_allocator()
        && a.inner_allocator() == b.inner_allocator()
   template<typename OuterA1, typename OuterA2, typename InnerA>
     bool operator!=(const scoped_allocator_adaptor<OuterA1, InnerA>& a,
```

20.6 Memory General utilities library 544

```
const scoped_allocator_adaptor<OuterA2, InnerA>& b);
```

20.6.7 Raw storage iterator

[storage.iterator]

raw_storage_iterator is provided to enable algorithms to store their results into uninitialized memory. The formal template parameter OutputIterator is required to have its operator* return an object for which operator& is defined and returns a pointer to T, and is also required to satisfy the requirements of an output iterator (24.1.2).

```
namespace std {
       template <class OutputIterator, class T>
       class raw_storage_iterator
         : public iterator<output_iterator_tag,void,void,void,void> {
       public:
         explicit raw_storage_iterator(OutputIterator x);
         raw_storage_iterator<OutputIterator,T>& operator*();
         raw_storage_iterator<OutputIterator,T>& operator=(const T& element);
         raw_storage_iterator<OutputIterator,T>& operator++();
         raw_storage_iterator<OutputIterator,T> operator++(int);
       };
   raw_storage_iterator(OutputIterator x);
2
        Effects: Initializes the iterator to point to the same value to which x points.
   raw_storage_iterator<OutputIterator,T>& operator*();
3
        Returns: *this
   raw_storage_iterator<OutputIterator,T>& operator=(const T& element);
        Effects: Constructs a value from element at the location to which the iterator points.
4
        Returns: A reference to the iterator.
5
   raw_storage_iterator<OutputIterator,T>& operator++();
6
        Effects: Pre-increment: advances the iterator and returns a reference to the updated iterator.
   raw_storage_iterator<OutputIterator,T> operator++(int);
7
        Effects: Post-increment: advances the iterator and returns the old value of the iterator.
```

20.6.8 Temporary buffers

[temporary.buffer]

```
template <class T>
  pair<T*, ptrdiff_t> get_temporary_buffer(ptrdiff_t n);
```

- 1 *Effects:* Obtains a pointer to storage sufficient to store up to n adjacent T objects. It is implementation-defined whether over-aligned types are supported (3.11).
- 2 Returns: A pair containing the buffer's address and capacity (in the units of sizeof(T)), or a pair of 0 values if no storage can be obtained or if n <= 0.

```
template <class T> void return_temporary_buffer(T* p);
```

- 3 Effects: Deallocates the buffer to which p points.
- 4 Requires: The buffer shall have been previously allocated by get_temporary_buffer.

20.6.9 construct_element

[construct.element]

```
template <class Alloc, class T, class... Args>
  void construct_element(Alloc& alloc, T& r, Args&&... args);
```

- [*Note:* This function is called from within containers to construct elements during insertion operations and to move elements during reallocation operations. It automates the process of determining whether the scoped allocator model is in use and transmitting the inner allocator for scoped allocators. *end note*]
- 2 *Effects:* The first of the following items that applies:
 - if is_scoped_allocator<Alloc> is derived from false_type or uses_allocator<T, A::inner_allocator_type> is derived from false_type,

```
alloc.construct(alloc.address(r), args...)
```

— if constructible_with_allocator_prefix<T, A::inner_allocator_type, Args...> is derived from true_type,

```
alloc.construct(alloc.address(r), allocator_arg_t, alloc.inner_allocator(), args...)
```

— if constructible_with_allocator_suffix<T, A::inner_allocator_type, Args...> is derived from true_type,

```
alloc.construct(alloc.address(r), args..., alloc.inner_allocator())
```

— otherwise, the program is ill-formed.

20.6.10 Specialized algorithms

[specialized.algorithms]

All the iterators that are used as formal template parameters in the following algorithms are required to have their operator* return an object for which operator& is defined and returns a pointer to T. In the algorithm uninitial-ized_copy, the formal template parameter InputIterator is required to satisfy the requirements of an input iterator (24.1.1). In all of the following algorithms, the formal template parameter ForwardIterator is required to satisfy the requirements of a forward iterator (24.1.3) and also to satisfy the requirements of a mutable iterator (24.1), and is required to have the property that no exceptions are thrown from increment, assignment, comparison, or dereference of valid iterators. In the following algorithms, if an exception is thrown there are no effects.

20.6.10.1 uninitialized_copy

[uninitialized.copy]

```
template <class InputIterator, class ForwardIterator>
     ForwardIterator
       uninitialized_copy(InputIterator first, InputIterator last,
                          ForwardIterator result);
        Effects:
1
          for (; first != last; ++result, ++first)
            new (static_cast<void*>(&*result))
              typename iterator_traits<ForwardIterator>::value_type(*first);
2
        Returns: result
   20.6.10.2 uninitialized_fill
                                                                                           [uninitialized.fill]
   template <class ForwardIterator, class T>
     void uninitialized_fill(ForwardIterator first, ForwardIterator last,
                             const T& x);
        Effects:
          for (; first != last; ++first)
            new (static_cast<void*>(&*first))
              typename iterator_traits<ForwardIterator>::value_type(x);
   20.6.10.3 uninitialized_fill_n
                                                                                         [uninitialized.fill.n]
   template <class ForwardIterator, class Size, class T>
     void uninitialized_fill_n(ForwardIterator first, Size n, const T& x);
        Effects:
1
          for (; n--; ++first)
            new (static_cast<void*>(&*first))
              typename iterator_traits<ForwardIterator>::value_type(x);
```

20.6.11 Class template unique_ptr

[unique.ptr]

- Template unique_ptr stores a pointer to an object and deletes that object using the associated deleter when it is itself destroyed (such as when leaving block scope (6.7)).
- 2 The unique_ptr provides a semantics of strict ownership. A unique_ptr owns the object it holds a pointer to. A unique_ptr is not CopyConstructible, nor CopyAssignable, however it is MoveConstructible and Move-Assignable. [Note: The uses of unique_ptr include providing exception safety for dynamically allocated memory, passing ownership of dynamically allocated memory to a function, and returning dynamically allocated memory from a function. — end note]

```
namespace std {
    template<class T> struct default_delete;
    template<class T> struct default_delete<T[]>;
    template<class T, size_t N> struct default_delete<T[N]>;
    template<class T, class D = default_delete<T>> class unique_ptr;
    template<class T, class D> class unique_ptr<T[], D>;
    template<class T, class D, size_t N> class unique_ptr<T[N], D>;
    template<class T, class D> void swap(unique_ptr<T, D>& x, unique_ptr<T, D>& y);
    template<class T, class D> void swap(unique_ptr<T, D>&& x, unique_ptr<T, D>& y);
    template<class T, class D> void swap(unique_ptr<T, D>& x, unique_ptr<T, D>&& y);
    template < class T1, class D1, class T2, class D2>
      bool operator == (const unique_ptr <T1, D1>& x, const unique_ptr <T2, D2>& y);
    template < class T1, class D1, class T2, class D2>
      bool operator!=(const unique_ptr<T1, D1>& x, const unique_ptr<T2, D2>& y);
    template < class T1, class D1, class T2, class D2>
      bool operator<(const unique_ptr<T1, D1>& x, const unique_ptr<T2, D2>& y);
    template < class T1, class D1, class T2, class D2>
      bool operator<=(const unique_ptr<T1, D1>& x, const unique_ptr<T2, D2>& y);
    template < class T1, class D1, class T2, class D2>
      bool operator>(const unique_ptr<T1, D1>& x, const unique_ptr<T2, D2>& y);
    template < class T1, class D1, class T2, class D2>
      bool operator>=(const unique_ptr<T1, D1>& x, const unique_ptr<T2, D2>& y);
 }
20.6.11.1 Default deleters
                                                                                         [unique.ptr.dltr]
                                                                                      [unique.ptr.dltr.dflt]
20.6.11.1.1 default_delete
 namespace std {
    template <class T> struct default_delete {
      default_delete();
      template <class U> default_delete(const default_delete<U>&);
      void operator()(T*) const;
  }
default_delete();
     Effects: Default constructs a default_delete.
template <class U> default_delete(const default_delete<U>& other);
     Effects: Constructs a default_delete from a default_delete<U>.
void operator()(T *ptr) const;
     Effects: calls delete on ptr. A diagnostic is required if T is an incomplete type.
```

1

```
20.6.11.1.2 default_delete<T[]>
                                                                                      [unique.ptr.dltr.dflt1]
  namespace std {
    template <class T> struct default_delete<T[]> {
      void operator()(T*) const;
    };
  }
void operator()(T* ptr) const;
     operator() calls delete[] on ptr. A diagnostic is required if T is an incomplete type.
20.6.11.1.3 default_delete<T[N]>
                                                                                      [unique.ptr.dltr.dflt2]
  namespace std {
    template <class T, size_t N> struct default_delete<T[N]> {
      void operator()(T*, size_t) const;
    };
  }
void operator()(T* ptr, size_t) const;
     operator() calls delete[] on ptr. A diagnostic is required if T is an incomplete type. The size_t parameter
     is ignored.
20.6.11.2 unique_ptr for single objects
                                                                                         [unique.ptr.single]
  namespace std {
    template <class T, class D = default_delete<T>> class unique_ptr {
    public:
      typedef T element_type;
      typedef D deleter_type;
      // constructors
      unique_ptr();
      explicit unique_ptr(T* p);
      unique_ptr(T* p, implementation defined (see description below) d);
      unique_ptr(T* p, implementation defined (see description below) d);
      unique_ptr(uniquePtr&& u);
      template <class U, class E> unique_ptr(unique_ptr<U, E>&& u);
      // destructor
      \simunique_ptr();
      // assignment
      unique_ptr& operator=(unique_ptr&& u);
      template <class U, class E> unique_ptr& operator=(unique_ptr<U, E>&& u);
      unique_ptr& operator=(unspecified-pointer-type);
```

```
// observers
    T& operator*() const;
    T* operator->() const;
    T* get() const;
    deleter_type& get_deleter();
    const deleter_type& get_deleter() const;
    operator unspecified-bool-type () const;
    // modifiers
    T* release();
    void reset(T* p = 0);
    void swap(unique_ptr&& u);
    // disable copy from lvalue
    unique_ptr(const unique_ptr&) = delete;
    template <class U, class E> unique_ptr(const unique_ptr<U, E>&) = delete;
    unique_ptr& operator=(const unique_ptr&) = delete;
    template <class U, class E> unique_ptr& operator=(const unique_ptr<U, E>&) = delete;
  };
}
```

- The default type for the template parameter D is default_delete. A client-supplied template argument D shall be a function pointer or functor for which, given a value d of type D and a pointer ptr of type T*, the expression d(ptr) is valid and has the effect of deallocating the pointer as appropriate for that deleter. D may also be an Ivalue-reference to a deleter.
- If the deleter D maintains state, it is intended that this state stay with the associated pointer as ownership is transferred from unique_ptr to unique_ptr. The deleter state need never be copied, only moved or swapped as pointer ownership is moved around. That is, the deleter need only be MoveConstructible, MoveAssignable, and Swappable, and need not be CopyConstructible (unless copied into the unique_ptr) nor CopyAssignable.

20.6.11.2.1 unique_ptr constructors

[unique.ptr.single.ctor]

unique_ptr();

- 1 Requires: D shall be default constructible, and that construction must not throw an exception. D shall not be a reference type.
- 2 Effects: Constructs a unique_ptr which owns nothing.
- 3 Postconditions: get() == 0. get_deleter() returns a reference to a default constructed deleter D.
- 4 *Throws:* nothing.

```
unique_ptr(T* p);
```

- *Requires:* The expression D() (p) shall be well formed. The default constructor of D shall not throw an exception. D must not be a reference type.
- 6 Effects: Constructs a unique_ptr which owns p.
- 7 Postconditions: get() == p. get_deleter() returns a reference to a default constructed deleter D.

8 Throws: nothing.

```
unique_ptr(T* p, implementation defined d);
unique_ptr(T* p, implementation defined d);
```

The signature of these constructors depends upon whether D is a reference type or not. If D is non-reference type A, then the signatures are:

```
unique_ptr(T* p, const A& d);
unique_ptr(T* p, A&& d);
```

If D is an Ivalue-reference type A&, then the signatures are:

```
unique_ptr(T* p, A& d);
unique_ptr(T* p, A&& d);
```

If D is an Ivalue-reference type const A&, then the signatures are:

```
unique_ptr(T* p, const A& d);
unique_ptr(T* p, const A&& d);
```

- 12 Requires: The expression d(p) shall be well formed.
- 13 If D is not an lvalue-reference type then
 - If d is an Ivalue or const rvalue then the first constructor of this pair will be selected. D must be CopyConstructible (Table 34), and this unique_ptr will hold a copy of d. The copy constructor of D shall not throw an exception.
 - Otherwise d is a non-const rvalue and the second constructor of this pair will be selected. D need only be MoveConstructible (Table 33), and this unique_ptr will hold a value move constructed from d. The move constructor of D shall not throw an exception.
- Otherwise D is an Ivalue-reference type. d shall be reference-compatible with one of the constructors. If d is an rvalue, it will bind to the second constructor of this pair. That constructor shall emit a diagnostic. [Note: The diagnostic could be implemented using a static_assert which assures that D is not a reference type. —end note] Else d is an Ivalue and will bind to the first constructor of this pair. The type which D references need not be CopyConstructible nor MoveConstructible. This unique_ptr will hold a D which refers to the Ivalue d. [Note: D may not be an rvalue-reference type. —end note]
- 15 Postconditions: get() == p. get_deleter() returns a reference to the internally stored deleter. If D is a reference type then get_deleter() returns a reference to the lyalue d.
- 16 *Throws:* nothing.

[Example:

```
— end example ]
```

unique_ptr(unique_ptr&& u);

- 17 *Requires:* If the deleter is not a reference type, construction of the deleter D from an rvalue D shall not throw an exception.
- Effects: Constructs a unique_ptr which owns the pointer which u owns (if any). If the deleter is not a reference type, it is move constructed from u's deleter, otherwise the reference is copy constructed from u's deleter. After the construction, u no longer owns a pointer. [Note: The deleter constructor can be implemented with std::forward<D>. —end note]
- Postconditions: get() == value u.get() had before the construction. get_deleter() returns a reference to the internally stored deleter which was constructed from u.get_deleter(). If D is a reference type then get_deleter() and u.get_deleter() both reference the same lyalue deleter.
- 20 Throws: nothing.

template <class U, class E> unique_ptr(unique_ptr<U, E>&& u);

- 21 Requires: If D is not a reference type, construction of the deleter D from an rvalue of type E shall be well formed and shall not throw an exception. If D is a reference type, then E shall be the same type as D (diagnostic required). U* shall be implicitly convertible to T*.
- 22 Effects: Constructs a unique_ptr which owns the pointer which u owns (if any). If the deleter is not a reference type, it is move constructed from u's deleter, otherwise the reference is copy constructed from u's deleter. After the construction, u no longer owns a pointer. [Note: The deleter constructor can be implemented with std::forward<D>. —end note]
- postconditions get() == value u.get() had before the construction, modulo any required offset adjustments resulting from the cast from U* to T*. get_deleter() returns a reference to the internally stored deleter which was constructed from u.get_deleter().
- 24 *Throws:* nothing.

20.6.11.2.2 unique_ptr destructor

[unique.ptr.single.dtor]

```
\simunique_ptr();
```

1

- 1 Effects: If get() == 0 there are no effects. Otherwise get_deleter()(get()).
- 2 Throws: nothing.

20.6.11.2.3 unique_ptr assignment

[unique.ptr.single.asgn]

```
unique_ptr& operator=(unique_ptr&& u);
```

- Requires: Assignment of the deleter D from an rvalue D must shall not throw an exception.
- 2 Effects: reset(u.release()) followed by a move assignment from u's deleter to this deleter.

```
3
          Postconditions: This unique_ptr now owns the pointer which u owned, and u no longer owns it. [Note: If D is
          a reference type, then the referenced lvalue deleters are move assigned. — end note ]
          Returns: *this.
4
          Throws: nothing.
5
    template <class U, class E> unique_ptr% operator=(unique_ptr<U, E>&& u);
          Requires: Assignment of the deleter D from an rvalue D shall not throw an exception. U* shall be implicitly
6
          convertible to T*.
          Effects: reset (u.release()) followed by a move assignment from u's deleter to this deleter. If either D or E is
7
          a reference type, then the referenced lvalue deleter participates in the move assignment.
8
          Postconditions: This unique_ptr now owns the pointer which u owned, and u no longer owns it.
          Returns: *this.
9
10
          Throws: nothing.
    unique_ptr& operator=(unspecified-pointer-type);
          Assigns from the literal 0 or NULL. [Note: The unspecified-pointer-type is often implemented as a pointer to a
          private data member, avoiding many of the implicit conversion pitfalls. — end note
          Effects: reset().
11
          Postcondition: get() == 0
12
          Returns: *this.
13
          Throws: nothing.
14
    20.6.11.2.4 unique_ptr observers
                                                                                         [unique.ptr.single.observers]
    T& operator*() const;
          Requires: get() != 0.
1
          Returns: *get().
2
3
          Throws: nothing.
    T* operator->() const;
          Requires: get() != 0.
4
          Returns: get().
5
          Throws: nothing.
    T* get() const;
```

```
7
          Returns: The stored pointer.
          Throws: nothing.
8
    deleter_type& get_deleter();
    const deleter_type& get_deleter() const;
          Returns: A reference to the stored deleter.
9
          Throws: nothing.
10
    operator unspecified-bool-type () const;
          Returns: An unspecified value that, when used in boolean contexts, is equivalent to get() != 0.
11
          Throws: nothing.
12
          [Note: The unspecified-bool-type is often implemented as a pointer to a private data member, avoiding many of
13
          the implicit conversion pitfalls. — end note]
    20.6.11.2.5 unique_ptr modifiers
                                                                                        [unique.ptr.single.modifiers]
    T* release();
1
          Postcondition: get() == 0.
          Returns: The value get() had at the start of the call to release.
2
          Throws: nothing.
3
    void reset(T* p = 0);
          Effects: If p == get() there are no effects. Otherwise get_deleter()(get()).
4
5
          Postconditions: get() == p.
6
          Throws: nothing.
    void swap(unique_ptr&& u);
7
          Requires: The deleter D shall be Swappable and shall not throw an exception under swap.
          Effects: The stored pointers of this and u are exchanged. The stored deleters are swap'd (unqualified).
8
          Throws: nothing.
9
    20.6.11.3 unique_ptr for array objects with a runtime length
                                                                                                [unique.ptr.runtime]
      namespace std {
        template <class T, class D> class unique_ptr<T[], D> {
        public:
           typedef T element_type;
           typedef D deleter_type;
```

```
// constructors
  unique_ptr();
  explicit unique_ptr(T* p);
  unique_ptr(T* p, implementation defined d);
  unique_ptr(T* p, implementation defined d);
  unique_ptr(uniquePtr&& u);
  // destructor
  ~unique_ptr();
  // assignment
  unique_ptr& operator=(unique_ptr&& u);
  unique_ptr& operator=(unspecified-pointer-type);
  // observers
  T& operator[]() const;
  T* get() const;
  deleter_type& get_deleter();
  const deleter_type& get_deleter() const;
  operator unspecified-bool-type () const;
  // modifiers
  T* release();
  void reset(T* p = 0);
  void swap(unique_ptr&& u);
  // disable copy from lvalue
  unique_ptr(const unique_ptr&) = delete;
  unique_ptr& operator=(const unique_ptr&) = delete;
};
```

- A specialization for array types is provided with a slightly altered interface.
 - Conversions among different types of unique_ptr<T[], D> or to or from the non-array forms of unique_ptr are disallowed (diagnostic required).
 - Pointers to types derived from T are rejected by the constructors, and by reset.
 - The observers operator* and operator-> are not provided.
 - The indexing observer operator [] is provided.
 - The default deleter will call delete[].
- 2 Descriptions are provided below only for member functions that have behavior different from the primary template.

20.6.11.3.1 unique_ptr constructors

[unique.ptr.runtime.ctor]

```
unique_ptr(T* p);
unique_ptr(T* p, implementation defined d);
```

```
unique_ptr(T* p, implementation defined d);
```

These constructors behave the same as in the primary template except that they do not accept pointer types which are convertible to T*. [Note: One implementation technique is to create private templated overloads of these members. — end note]

20.6.11.3.2 unique_ptr observers

[unique.ptr.runtime.observers]

```
T& operator[](size_t i) const;
         Requires: i < the size of the array to which the stored pointer points.
2
         Returns: get()[i].
```

20.6.11.3.3 unique_ptr modifiers

[unique.ptr.runtime.modifiers]

```
void reset(T*p = 0);
```

Throws: nothing.

1

3

1

Requires: Does not accept pointer types which are convertible to T* (diagnostic required). [Note: One implementation technique is to create a private templated overload. — end note]

- Effects: If p == get() there are no effects. Otherwise get_deleter()(get()). 2
- Postcondition: get() == p. 3
- Throws: nothing. 4

20.6.11.4 unique_ptr for array objects with a compile time length

[unique.ptr.compiletime]

```
namespace std {
  template <class T, class D, size_t N> class unique_ptr<T[N], D> {
  public:
    typedef T element_type;
    typedef D deleter_type;
    static const size_t size = N;
    // constructors
    unique_ptr();
    explicit unique_ptr(T* p);
    unique_ptr(T* p, implementation defined d);
    unique_ptr(T* p, implementation defined d);
    unique_ptr(uniquePtr&& u);
    // destructor
    \simunique_ptr();
    // assignment
    unique_ptr& operator=(unique_ptr&& u);
```

```
unique_ptr& operator=(unspecified-pointer-type);
    // observers
    T& operator[]() const;
    T* get() const;
    deleter_type& get_deleter();
    const deleter_type& get_deleter() const;
    operator unspecified-bool-type () const;
    // modifiers
    T* release();
    void reset(T* p = 0);
    void swap(unique_ptr&& u);
    // disable copy from lvalue
    unique_ptr(const unique_ptr&) = delete;
    unique_ptr& operator=(const unique_ptr&) = delete;
  };
}
```

- This specialization gives the array a length known at compile time. There are three differences between this specialization, and the specialization for arrays of length not known until run time.
 - The indexing observer for i >= N is undefined for unique_ptr<T[]> and implementation defined for unique_ptr<T[N]>.
 - The deleter is called with get_deleter()(get(), N) instead of get_deleter()(get()). Client-defined deleters may be able to make use of this extra information.
 - The size of the array is available as a static const size_t named size.
- 2 Descriptions are provided below only for member functions that have behavior different from the unique_ptr<T[]> specialization.

20.6.11.4.1 unique_ptr destructor

[unique.ptr.compiletime.dtor]

```
~unique_ptr();
        Effects: If get() == 0 there are no effects. Otherwise get_deleter()(get(), N).
2
        Throws: nothing.
```

20.6.11.4.2 unique_ptr observers

1

[unique.ptr.compiletime.observers]

```
T& operator[](size_t i) const;
         If i \ge N the behavior is implementation defined.
         Returns: get()[i].
2
         Throws: nothing.
3
```

Returns: x.get() >= y.get().

```
20.6.11.4.3 unique_ptr modifiers
                                                                            [unique.ptr.compiletime.modifiers]
   void reset(T *p = 0);
        Requires: Does not accept pointer types which are convertible to T* (diagnostic required). [Note: One imple-
        mentation technique is to create a private templated overload. — end note ]
        Effects: If p == get() there are no effects. Otherwise get_deleter()(get(),N).
2
        Postcondition: get() == p.
3
4
        Throws: nothing.
   20.6.11.5 unique_ptr specialized algorithms
                                                                                           [unique.ptr.special]
   template <class T, class D> void swap(unique_ptr<T, D>& x, unique_ptr<T, D>& y);
   template <class T, class D> void swap(unique_ptr<T, D>&& x, unique_ptr<T, D>& y);
   \label{template <class T, class D> void swap(unique_ptr<T, D>& x, unique_ptr<T, D>& y);}
1
        Effects: Calls x.swap(y).
   template <class T1, class D1, class T2, class D2>
     bool operator==(const unique_ptr<T1, D1>& x, const unique_ptr<T2, D2>& y);
2
        Returns: x.get() == y.get().
   template <class T1, class D1, class T2, class D2>
     bool operator!=(const unique_ptr<T1, D1>& x, const unique_ptr<T2, D2>& y);
3
        Returns: x.get() != y.get().
   template <class T1, class D1, class T2, class D2>
     bool operator<(const unique_ptr<T1, D1>& x, const unique_ptr<T2, D2>& y);
        Returns: x.get() < y.get().</pre>
   template <class T1, class D1, class T2, class D2>
     bool operator<=(const unique_ptr<T1, D1>& x, const unique_ptr<T2, D2>& y);
        Returns: x.get() <= y.get().</pre>
   template <class T1, class D1, class T2, class D2>
     bool operator>(const unique_ptr<T1, D1>& x, const unique_ptr<T2, D2>& y);
        Returns: x.get() > y.get().
6
   template <class T1, class D1, class T2, class D2>
     bool operator>=(const unique_ptr<T1, D1>& x, const unique_ptr<T2, D2>& y);
```

20.6.12 Smart pointers

[util.smartptr]

20.6.12.1 Class bad_weak_ptr

[util.smartptr.weakptr]

```
namespace std {
  class bad_weak_ptr: public std::exception {
  public:
    bad_weak_ptr();
  }:
} // namespace std
```

1 An exception of type bad_weak_ptr is thrown by the shared_ptr constructor taking a weak_ptr.

```
bad_weak_ptr();
```

- 2 Postconditions: what() returns "bad_weak_ptr".
- 3 Throws: nothing.

20.6.12.2 Class template shared_ptr

[util.smartptr.shared]

The shared_ptr class template stores a pointer, usually obtained via new. shared_ptr implements semantics of shared ownership; the last remaining owner of the pointer is responsible for destroying the object, or otherwise releasing the resources associated with the stored pointer.

```
namespace std {
 template<class T> class shared_ptr {
 public:
    typedef T element_type;
    // 20.6.12.2.1, constructors:
    shared_ptr();
    template<class Y> explicit shared_ptr(Y* p);
    template<class Y, class D> shared_ptr(Y* p, D d);
    template<class Y, class D, class A> shared_ptr(Y* p, D d, A a);
    template<class Y> shared_ptr(const shared_ptr<Y>& r, T *p);
    shared_ptr(const shared_ptr& r);
    template<class Y> shared_ptr(const shared_ptr<Y>& r);
    shared_ptr(shared_ptr&& r);
    template<class Y> shared_ptr(shared_ptr<Y>&& r);
    template<class Y> explicit shared_ptr(const weak_ptr<Y>& r);
    template<class Y> explicit shared_ptr(auto_ptr<Y>&& r);
    template <class Y, class D> explicit shared_ptr(const unique_ptr<Y, D>& r) = delete;
    template <class Y, class D> explicit shared_ptr(unique_ptr<Y, D>)&& r;
    // 20.6.12.2.2, destructor:
    ~shared_ptr();
    // 20.6.12.2.3, assignment:
    shared_ptr& operator=(const shared_ptr& r);
    template<class Y> shared_ptr& operator=(const shared_ptr<Y>& r);
```

```
shared_ptr& operator=(shared_ptr&& r);
  template<class Y> shared_ptr& operator=(shared_ptr<Y>&& r);
  template<class Y> shared_ptr& operator=(auto_ptr<Y>&& r);
  template <class Y, class D> shared_ptr& operator=(const unique_ptr<Y, D>& r) = delete;
  template <class Y, class D> shared_ptr& operator=(unique_ptr<Y, D>&& r);
  // 20.6.12.2.4, modifiers:
  void swap(shared_ptr& r);
  void reset();
  template<class Y> void reset(Y* p);
  template<class Y, class D> void reset(Y* p, D d);
  template<class Y, class D, class A> void reset(Y* p, D d, A a);
  // 20.6.12.2.5, observers:
  T* get() const;
  T& operator*() const;
  T* operator->() const;
  long use_count() const;
  bool unique() const;
  operator unspecified-bool-type () const;
};
// 20.6.12.2.6, shared_ptr creation
template < class T, class... Args > shared_ptr < T > make_shared(Args&&... args);
template < class T, class A, class... Args>
  shared_ptr<T> allocate_shared(const A& a, Args&&... args);
// 20.6.12.2.7, shared_ptr comparisons:
template < class T, class U>
  bool operator==(const shared_ptr<T>& a, const shared_ptr<U>& b);
template < class T, class U>
  bool operator!=(const shared_ptr<T>& a, const shared_ptr<U>& b);
template < class T, class U>
  bool operator<(const shared_ptr<T>& a, const shared_ptr<U>& b);
// 20.6.12.2.8, shared_ptr I/O:
template < class E, class T, class Y>
  basic_ostream<E, T>& operator<< (basic_ostream<E, T>& os, const shared_ptr<Y>& p);
// 20.6.12.2.9, shared_ptr specialized algorithms:
template<class T> void swap(shared_ptr<T>& a, shared_ptr<T>& b);
// 20.6.12.2.10, shared_ptr casts:
template < class T, class U>
  shared_ptr<T> static_pointer_cast(const shared_ptr<U>& r);
template < class T, class U>
  shared_ptr<T> dynamic_pointer_cast(const shared_ptr<U>& r);
template < class T, class U>
  shared_ptr<T> const_pointer_cast(const shared_ptr<U>& r);
```

```
// 20.6.12.2.11, shared_ptr get_deleter:
template<class D, class T> D* get_deleter(const shared_ptr<T>& p);
} // namespace std
```

- 2 Specializations of shared_ptr shall be CopyConstructible, Assignable, and LessThanComparable, allowing their use in standard containers. Specializations of shared_ptr shall be convertible to bool, allowing their use in boolean expressions and declarations in conditions. The template parameter T of shared_ptr may be an incomplete type.
- 3 [Example:

```
if(shared_ptr<X> px = dynamic_pointer_cast<X>(py)) {
    // do something with px
}
```

— end example]

20.6.12.2.1 shared_ptr constructors

[util.smartptr.shared.const]

```
shared_ptr();
```

- 1 Effects: Constructs an *empty* shared_ptr object.
- 2 Postconditions: use_count() == 0 && get() == 0.
- *Throws:* nothing.

```
template<class Y> explicit shared_ptr(Y* p);
```

- 4 *Requires:* p shall be convertible to T*. Y shall be a complete type. The expression delete p shall be well-formed, shall have well defined behavior, and shall not throw exceptions.
- 5 Effects: Constructs a shared_ptr object that owns the pointer p.
- 6 Postconditions: use_count() == 1 && get() == p.
- 7 Throws: bad_alloc, or an implementation-defined exception when a resource other than memory could not be obtained.
- 8 Exception safety: If an exception is thrown, delete p is called.

```
template<class Y, class D> shared_ptr(Y* p, D d);
template<class Y, class D, class A> shared_ptr(Y* p, D d, A a);
```

- *Requires:* p shall be convertible to T*. D shall be CopyConstructible. The copy constructor and destructor of D shall not throw exceptions. The expression d(p) shall be well-formed, shall have well defined behavior, and shall not throw exceptions. A shall be an allocator (20.1.2). The copy constructor and destructor of A shall not throw exceptions.
- *Effects:* Constructs a shared_ptr object that *owns* the pointer p and the deleter d. The second constructor shall use a copy of a to allocate memory for internal use.
- Postconditions: use_count() == 1 && get() == p.
- 12 Throws: bad_alloc, or an implementation-defined exception when a resource other than memory could not be obtained.

```
Exception safety: If an exception is thrown, d(p) is called.
13
    template<class Y> shared_ptr(const shared_ptr<Y>& r, T *p);
14
          Effects: Constructs a shared_ptr instance that stores p and shares ownership with r.
          Postconditions: get() == p && use_count() == r.use_count()
15
          Throws: nothing.
16
          [ Note: to avoid the possibility of a dangling pointer, the user of this constructor must ensure that p remains valid
17
          at least until the ownership group of r is destroyed. — end note]
          [Note: this constructor allows creation of an empty shared_ptr instance with a non-NULL stored pointer. — end
18
          note]
    shared_ptr(const shared_ptr& r);
    template<class Y> shared_ptr(const shared_ptr<Y>& r);
          Requires: For the second constructor Y* shall be The second constructor shall not participate in the overload
19
          resolution unless Y* is implicitly convertible to T*.
          Effects: If r is empty, constructs an empty shared_ptr object; otherwise, constructs a shared_ptr object that
20
          shares ownership with r.
          Postconditions: get() == r.get() && use_count() == r.use_count().
2.1
          Throws: nothing.
22
    shared_ptr(shared_ptr&& r);
    template<class Y> shared_ptr(shared_ptr<Y>&& r);
          Requires: For the second constructor Y* shall be convertible to T*.
23
          Effects: Move-constructs a shared_ptr instance from r.
24
          Postconditions: *this shall contain the old value of r. r shall be empty.
25
          Throws: nothing.
26
    template<class Y> explicit shared_ptr(const weak_ptr<Y>& r);
27
          Requires: Y* shall be convertible to T*.
          Effects: Constructs a shared_ptr object that shares ownership with r and stores a copy of the pointer stored in
28
          Postconditions: use_count() == r.use_count().
29
          Throws: bad_weak_ptr when r.expired().
30
          Exception safety: If an exception is thrown, the constructor has no effect.
31
    template<class Y> shared_ptr(auto_ptr<Y>&& r);
32
          Requires: r.release() shall be convertible to T*. Y shall be a complete type. The expression delete r.release()
          shall be well-formed, shall have well defined behavior, and shall not throw exceptions.
```

- Effects: Constructs a shared_ptr object that stores and owns r.release(). 33
- Postconditions: use_count() == 1 && r.get() == 0. 34
- Throws: bad_alloc, or an implementation-defined exception when a resource other than memory could not be 35 obtained.
- Exception safety: If an exception is thrown, the constructor has no effect. 36

template <class Y, class D> shared_ptr(unique_ptr<Y, D>&&r);

- Effects: Equivalent to shared_ptr(r.release(), r.get_deleter()) when D is not a reference type, other-37 wise shared_ptr(r.release(), ref(r.get_deleter())).
- Exception safety: If an exception is thrown, the constructor has no effect. 38

20.6.12.2.2 shared_ptr destructor

[util.smartptr.shared.dest]

~shared_ptr();

1 Effects:

1 2

3

- If *this is *empty* or shares ownership with another shared_ptr instance (use_count() > 1), there are no side effects.
- Otherwise, if *this owns a pointer p and a deleter d, d(p) is called.
- Otherwise, *this *owns* a pointer p, and delete p is called.
- Throws: nothing.
- [Note: Since the destruction of *this decreases the number of instances that share ownership with *this by one, after *this has been destroyed all shared_ptr instances that shared ownership with *this will report a use_count() that is one less than its previous value. — end note

20.6.12.2.3 shared_ptr assignment

[util.smartptr.shared.assign]

```
shared_ptr& operator=(const shared_ptr& r);
template<class Y> shared_ptr& operator=(const shared_ptr<Y>& r);
template<class Y> shared_ptr& operator=(auto_ptr<Y>&& r);
     Effects: Equivalent to shared_ptr(r).swap(*this).
     Returns: *this.
```

[Note: The use count updates caused by the temporary object construction and destruction are not observable side effects, so the implementation may meet the effects (and the implied guarantees) via different means, without creating a temporary. In particular, in the example:

```
shared_ptr<int> p(new int);
shared_ptr<void> q(p);
p = p;
q = p;
```

```
both assignments may be no-ops. — end note]
   shared_ptr& operator=(shared_ptr&& r);
   template<class Y> shared_ptr& operator=(shared_ptr<Y>&& r);
4
        Effects: Equivalent to shared_ptr(std::move(r)).swap(*this).
        Returns: *this.
5
   template <class Y, class D> shared_ptr& operator=(unique_ptr<Y, D>&& r);
6
        Effects: Equivalent to shared_ptr(std::move(r)).swap(*this).
7
        Returns: *this
   20.6.12.2.4 shared_ptr modifiers
                                                                                    [util.smartptr.shared.mod]
   void swap(shared_ptr& r);
        Effects: Exchanges the contents of *this and r.
1
        Throws: nothing.
   void reset();
        Effects: Equivalent to shared_ptr().swap(*this).
3
   template<class Y> void reset(Y* p);
        Effects: Equivalent to shared_ptr(p).swap(*this).
4
   template<class Y, class D> void reset(Y* p, D d);
5
        Effects: Equivalent to shared_ptr(p, d).swap(*this).
   template<class Y, class D, class A> void reset(Y* p, D d, A a);
6
        Effects: Equivalent to shared_ptr(p, d, a).swap(*this).
   20.6.12.2.5 shared_ptr observers
                                                                                     [util.smartptr.shared.obs]
   T* get() const;
        Returns: the stored pointer. Returns a null pointer if *this is empty.
1
2
        Throws: nothing.
   T& operator*() const;
        Requires: get() != 0.
3
        Returns: *get().
4
        Throws: nothing.
5
```

Remarks: When T is void, it is unspecified whether this member function is declared. If it is declared, it is unspecified what its return type is, except that the declaration (although not necessarily the definition) of the function shall be well-formed.

```
T* operator->() const;
          Requires: get() != 0.
7
          Returns: get().
8
          Throws: nothing.
9
    long use_count() const;
          Returns: the number of shared_ptr objects, *this included, that share ownership with *this, or 0 when *this
10
          is empty.
          Throws: nothing.
11
12
          [Note: use_count() is not necessarily efficient. — end note]
    bool unique() const;
          Returns: use_count() == 1.
13
          Throws: nothing.
14
          [Note: unique() may be faster than use_count(). If you are using unique() to implement copy on write, do
15
          not rely on a specific value when get() == 0. — end note]
    operator unspecified-bool-type () const;
16
          Returns: an unspecified value that, when used in boolean contexts, is equivalent to get () != 0.
          Throws: nothing.
17
          [Note: This conversion operator allows shared_ptr objects to be used in boolean contexts. [Example: if (p
18
                             — end example ] One possible choice for the return type is a pointer to member function,
          which avoids many of the implicit conversion pitfalls of a bool or void* return type. — end note
```

20.6.12.2.6 shared_ptr creation

[util.smartptr.shared.create]

```
template<class T, class... Args> shared_ptr<T> make_shared(Args&&... args);
template<class T, class A, class... Args>
    shared_ptr<T> allocate_shared(const A& a, Args&&... args);
```

Requires: The expression new (pv) T(std::forward<Args>(args)...), where pv has type void* and points to storage suitable to hold an object of type T, shall be well-formed. A shall be an *allocator* (20.1.2). The copy constructor and destructor of A shall not throw exceptions.

2 Effects: Allocates memory suitable for an object of type T and constructs an object in that memory via the placement new expression new (pv) T() or new (pv) T(std::forward<Args>(args)...). The template allocate_shared uses a copy of a to allocate memory. If an exception is thrown, the functions have no effect.

[util.smartptr.shared.spec]

Returns: A shared_ptr instance that stores and owns the address of the newly constructed object of type T. 3 Postconditions: get() != 0 && use_count() == 1 4 Throws: bad_alloc, or an exception thrown from A::allocate or from the constructor of T. 5 Remarks: Implementations are encouraged, but not required, to perform no more than one memory allocation. [Note: this provides efficiency equivalent to an intrusive smart pointer. — end note] [Note: these functions will typically allocate more memory than sizeof (T) to allow for internal bookkeeping 7 structures such as the reference counts. — end note] 20.6.12.2.7 shared_ptr comparison [util.smartptr.shared.cmp] template<class T, class U> bool operator==(const shared_ptr<T>& a, const shared_ptr<U>& b); Returns: a.get() == b.get(). 1 Throws: nothing. 2 template<class T, class U> bool operator!=(const shared_ptr<T>& a, const shared_ptr<U>& b); Returns: a.get() != b.get(). 3 Throws: nothing. template<class T, class U> bool operator<(const shared_ptr<T>& a, const shared_ptr<U>& b); Returns: an unspecified value such that 5 — operator< is a strict weak ordering as described in 25.3; — under the equivalence relation defined by operator<, !(a < b) && !(b < a), two shared_ptr instances are equivalent if and only if they share ownership or are both empty. 6 Throws: nothing. 7 [Note: Defining a comparison operator allows shared_ptr objects to be used as keys in associative containers. — end note] 20.6.12.2.8 shared_ptr I/O [util.smartptr.shared.io] template < class E, class T, class Y> basic_ostream<E, T>& operator<< (basic_ostream<E, T>& os, shared_ptr<Y> const& p); 1 Effects: os << p.get();.</pre> Returns: os. 2

Draft

20.6.12.2.9 shared_ptr specialized algorithms

template<class T> void swap(shared_ptr<T>& a, shared_ptr<T>& b);

- 1 Effects: Equivalent to a.swap(b).
- 2 Throws: nothing.

20.6.12.2.10 shared_ptr **casts**

[util.smartptr.shared.cast]

566

 $\label{template} template < class T, class U> shared_ptr < T> static_pointer_cast(const shared_ptr < U>\& r);$

- 1 Requires: The expression static_cast<T*>(r.get()) shall be well-formed.
- 2 Returns: If r is empty, an empty shared_ptr<T>; otherwise, a shared_ptr<T> object that stores static_-cast<T*>(r.get()) and shares ownership with r.
- *Throws:* nothing.
- 4 [Note: The seemingly equivalent expression shared_ptr<T>(static_cast<T*>(r.get())) will eventually result in undefined behavior, attempting to delete the same object twice. end note]

template<class T, class U> shared_ptr<T> dynamic_pointer_cast(const shared_ptr<U>& r);

- 5 Requires: The expression dynamic_cast<T*>(r.get()) shall be well-formed and shall have well defined behavior.
- 6 Returns:
 - When dynamic_cast<T*>(r.get()) returns a nonzero value, a shared_ptr<T> object that stores a copy of it and shares ownership with r;
 - Otherwise, an *empty* shared_ptr<T> object.
- 7 Throws: nothing.
- [Note: The seemingly equivalent expression shared_ptr<T>(dynamic_cast<T*>(r.get())) will eventually result in undefined behavior, attempting to delete the same object twice. end note]

template<class T, class U> shared_ptr<T> const_pointer_cast(const shared_ptr<U>& r);

- 9 Requires: The expression const_cast<T*>(r.get()) shall be well-formed.
- Returns: If r is empty, an empty shared_ptr<T>; otherwise, a shared_ptr<T> object that stores const_-cast<T*>(r.get()) and shares ownership with r.
- 11 *Throws:* nothing.
- [Note: The seemingly equivalent expression shared_ptr<T>(const_cast<T*>(r.get())) will eventually result in undefined behavior, attempting to delete the same object twice. end note]

20.6.12.2.11 get_deleter

[util.smartptr.getdeleter]

```
template<class D, class T> D* get_deleter(const shared_ptr<T>& p);
```

Returns: If p owns a deleter d of type cv-unqualified D, returns &d; otherwise returns 0. The returned pointer remains valid as long as there exists a shared_ptr instance that owns d. [Note: It is unspecified whether the

pointer remains valid longer than that. This can happen if the implementation doesn't destroy the deleter until all weak_ptr instances that share ownership with p have been destroyed. - end note]

2 *Throws:* nothing.

20.6.12.3 Class template weak_ptr

[util.smartptr.weak]

The weak_ptr class template stores a weak reference to an object that is already managed by a shared_ptr. To access the object, a weak_ptr can be converted to a shared_ptr using the member function lock.

```
namespace std {
  template<class T> class weak_ptr {
  public:
    typedef T element_type;
    // constructors
    weak_ptr();
    template<class Y> weak_ptr(shared_ptr<Y> const& r);
    weak_ptr(weak_ptr const& r);
    template<class Y> weak_ptr(weak_ptr<Y> const& r);
    // destructor
    ~weak_ptr();
    // assignment
    weak_ptr& operator=(weak_ptr const& r);
    template<class Y> weak_ptr& operator=(weak_ptr<Y> const& r);
    template<class Y> weak_ptr& operator=(shared_ptr<Y> const& r);
    // modifiers
    void swap(weak_ptr& r);
    void reset();
    // observers
    long use_count() const;
    bool expired() const;
    shared_ptr<T> lock() const;
  };
  // comparison
  template<class T, class U> bool operator<(weak_ptr<T> const& a, weak_ptr<U> const& b);
  // specialized algorithms
  template<class T> void swap(weak_ptr<T>& a, weak_ptr<T>& b);
} // namespace std
```

2 Specializations of weak_ptr shall be CopyConstructible, Assignable, and LessThanComparable, allowing their use in standard containers. The template parameter T of weak_ptr may be an incomplete type.

20.6.12.3.1 weak_ptr constructors

[util.smartptr.weak.const]

```
weak_ptr();
         Effects: Constructs an empty weak_ptr object.
1
         Postconditions: use_count() == 0.
2
         Throws: nothing.
3
   weak_ptr(const weak_ptr& r);
   template<class Y> weak_ptr(const weak_ptr<Y>& r);
   template<class Y> weak_ptr(const shared_ptr<Y>& r);
         Requires: For the first and third constructors, Y* shall be The second and third constructors shall not participate
4
         in the overload resolution unless Y* is implicitly convertible to T*.
         Effects: If r is empty, constructs an empty weak_ptr object; otherwise, constructs a weak_ptr object that shares
5
         ownership with r and stores a copy of the pointer stored in r.
         Postconditions: use_count() == r.use_count().
6
7
         Throws: nothing.
   20.6.12.3.2 weak_ptr destructor
                                                                                          [util.smartptr.weak.dest]
   ~weak_ptr();
         Effects: Destroys this weak_ptr object but has no effect on the object its stored pointer points to.
1
         Throws: nothing.
   20.6.12.3.3 weak_ptr assignment
                                                                                        [util.smartptr.weak.assign]
   weak_ptr& operator=(const weak_ptr& r);
   template<class Y> weak_ptr& operator=(const weak_ptr<Y>& r);
   template<class Y> weak_ptr& operator=(const shared_ptr<Y>& r);
         Effects: Equivalent to weak_ptr(r).swap(*this).
1
         Throws: nothing.
2
         Remarks: The implementation may meet the effects (and the implied guarantees) via different means, without
3
         creating a temporary.
   20.6.12.3.4 weak_ptr modifiers
                                                                                          [util.smartptr.weak.mod]
   void swap(weak_ptr& r);
         Effects: Exchanges the contents of *this and r.
1
         Throws: nothing.
2
   void reset();
```

3

Effects: Equivalent to weak_ptr().swap(*this).

```
20.6.12.3.5 weak_ptr observers
                                                                                         [util.smartptr.weak.obs]
   long use_count() const;
        Returns: 0 if *this is empty; otherwise, the number of shared_ptr instances that share ownership with *this.
1
2
        Throws: nothing.
        [Note: use_count() is not necessarily efficient. — end note]
3
   bool expired() const;
        Returns: use_count() == 0.
4
        Throws: nothing.
5
6
        [Note: expired() may be faster than use_count(). — end note]
   shared_ptr<T> lock() const;
        Returns: expired() ? shared_ptr<T>() : shared_ptr<T>(*this).
7
8
        Throws: nothing.
   20.6.12.3.6 weak_ptr comparison
                                                                                        [util.smartptr.weak.cmp]
   template<class T, class U> bool operator<(const weak_ptr<T>& a, const weak_ptr<U>& b);
1
        Returns: an unspecified value such that
          — operator< is a strict weak ordering as described in 25.3;
          — under the equivalence relation defined by operator<, !(a < b) && !(b < a), two weak_ptr instances
              are equivalent if and only if they share ownership or are both empty.
2
        Throws: nothing.
        [Note: Allows weak_ptr objects to be used as keys in associative containers. —end note]
3
   20.6.12.3.7 weak_ptr specialized algorithms
                                                                                        [util.smartptr.weak.spec]
   template<class T> void swap(weak_ptr<T>& a, weak_ptr<T>& b)
        Effects: Equivalent to a.swap(b).
1
        Throws: nothing.
2
```

4

5

6 7

8 9

Throws: nothing.

20.6.12.4 Class template enable_shared_from_this

[util.smartptr.enab]

1 A class T can inherit from enable_shared_from_this<T> to inherit the shared_from_this member functions that obtain a *shared_ptr* instance pointing to *this.

```
2 [Example:
     struct X: public enable_shared_from_this<X> {
     };
     int main() {
       shared_ptr<X> p(new X);
       shared_ptr<X> q = p->shared_from_this();
       assert(p == q);
       {\tt assert(!(p < q ) \&\& !(q < p)); \textit{//p and q share ownership}}
   — end example]
     namespace std {
       template<class T> class enable_shared_from_this {
       protected:
         enable_shared_from_this();
         enable_shared_from_this(enable_shared_from_this const&);
         enable_shared_from_this& operator=(enable_shared_from_this const&);
         ~enable_shared_from_this();
       public:
         shared_ptr<T> shared_from_this();
         shared_ptr<T const> shared_from_this() const;
       };
     } // namespace std
3 The template parameter T of enable_shared_from_this may be an incomplete type.
   enable_shared_from_this();
   enable_shared_from_this(const enable_shared_from_this<T>&);
        Effects: Constructs an enable_shared_from_this<T> object.
        Throws: nothing.
   enable_shared_from_this<T>& operator=(const enable_shared_from_this<T>&);
        Returns: *this.
        Throws: nothing.
   ~enable_shared_from_this();
        Effects: Destroys *this.
```

```
shared_ptr<T> shared_from_this();
shared_ptr<T const> shared_from_this() const;
```

- Requires: enable_shared_from_this<T> shall be an accessible base class of T. *this shall be a subobject of an object t of type T. There shall be at least one shared_ptr instance p that owns &t.
- 11 Returns: A shared_ptr<T> object r that shares ownership with p.
- 12 Postconditions: r.get() == this.
- 13 [*Note:* a possible implementation is shown below:

```
template<class T> class enable_shared_from_this {
private:
    weak_ptr<T> __weak_this;
protected:
    enable_shared_from_this() {}
    enable_shared_from_this(enable_shared_from_this const &) {}
    enable_shared_from_this& operator=(enable_shared_from_this const &) { return *this; }
    ~enable_shared_from_this() {}
public:
    shared_ptr<T> shared_from_this() { return shared_ptr<T>(__weak_this); }
    shared_ptr<T const> shared_from_this() const { return shared_ptr<T const>(__weak_this); }
};
```

The shared_ptr constructors that create unique pointers can detect the presence of an enable_shared_from_this base and assign the newly created shared_ptr to its __weak_this member. —end note]

20.6.13 Align [ptr.align]

```
void *align(std::size_t alignment, std::size_t size,
    void *&ptr, std::size_t& space);
```

- 1 Effects: If it is possible to fit size bytes of storage aligned by alignment into the buffer pointed to by ptr with length space, the function updates ptr to point to the first possible address of such storage and decreases space by the number of bytes used for alignment. Otherwise, the function does nothing.
- 2 Requires:
 - alignment shall be a fundamental alignment value or an extended alignment value supported by the implementation in this context
 - ptr shall point to contiguous storage of at least space bytes
- *Returns:* a null pointer if the requested aligned buffer would not fit into the available space, otherwise the adjusted value of ptr.
- 4 [Note: the function updates its ptr and space arguments so that it can be called repeatedly with possibly different alignment and size arguments for the same buffer.

20.6.14 C Library [c.malloc]

1 Header <cstdlib> (Table 52):

Table 52: Header <cstdlib> synopsis

Type	Name(s)	
Functions :	calloc	malloc
	free	realloc

- 2 The contents are the same as the Standard C library header <stdlib.h>, with the following changes:
- 3 The functions calloc(), malloc(), and realloc() do not attempt to allocate storage by calling :: operator new() (18.5).
- 4 The function free() does not attempt to deallocate storage by calling ::operator delete(). SEE ALSO: ISO C clause 7.11.2.
- 5 Header <cstring> (Table 53):

Table 53: Header <cstring> synopsis

Type	Nam	e(s)
Macro:	NULL	
Type:	size_t	
Functions :	memchr	memcmp
memcpy	memmove	memset

6 The contents are the same as the Standard C library header <string.h>, with the change to memchr() specified in 21.5. SEE ALSO: ISO C clause 7.11.2.

20.7 Date and time [date.time]

1 Header <ctime> (Table 54):

Table 54: Header <ctime> synopsis

Type		Name	(s)	
Macros:	NULL	CLOCKS_PER_SEC		
Types:	size_t	clock_t	time_t	
Struct:	tm			
Functions	:			
asctime	clock	difftime	localtime	strftime
ctime	gmtime	mktime	time	

2 The contents are the same as the Standard C library header <time.h>. 228)

²²⁸⁾ strftime supports the C99 conversion specifiers C, D, e, F, g, G, h, r, R, t, T, u, V, and z, and the modifiers E and O.

SEE ALSO: ISO C clause 7.12, Amendment 1 clause 4.6.4.

Chapter 21 Strings library

[strings]

- This clause describes components for manipulating sequences of any literal (3.9) type. In this clause such types are called *char-like types*, and objects of char-like types are called *char-like objects* or simply *characters*.
- 2 The following subclauses describe a character traits class, a string class, and null-terminated sequence utilities, as summarized in Table 55:

Table 55: Strings library summary

Subclause	Header(s)
21.1 Character traits	<string></string>
21.2 String classes	<string></string>
	<cctype></cctype>
	<cwctype></cwctype>
21.5 Null-terminated sequence utilities	<cstring></cstring>
	<cwchar></cwchar>
	<cstdlib></cstdlib>
	<cuchar></cuchar>

21.1 Character traits [char.traits]

- This subclause defines requirements on classes representing *character traits*, and defines a class template char_traits<charT>, along with four specializations, char_traits<char>, char_traits<char16_t>, char_traits<char32_t>, and char_traits<wchar_t>, that satisfy those requirements.
- 2 Most classes specified in clauses 21.2 and 27 need a set of related types and functions to complete the definition of their semantics. These types and functions are provided as a set of member typedefs and functions in the template parameter 'traits' used by each such template. This subclause defines the semantics guaranteed by these members.
- To specialize those templates to generate a string or iostream class to handle a particular character container type CharT, that and its related character traits class Traits are passed as a pair of parameters to the string or iostream template as formal parameters charT and traits. Traits::char_type shall be the same as CharT.
- 4 This subclause specifies a struct template, char_traits<charT>, and two explicit specializations of it, char_traits<char> and char_traits<wchar_t>, all of which appear in the header <string> and satisfy the requirements below.

21.1.1 Character traits requirements

[char.traits.require]

In Table 56, X denotes a Traits class defining types and functions for the character container type CharT; c and d denote

21.1 Character traits Strings library 576

values of type CharT; p and q denote values of type const CharT*; s denotes a value of type CharT*; n, i and j denote values of type std::size_t; e and f denote values of type X::int_type; pos denotes a value of type X::pos_type; state denotes a value of type X::state_type; and r denotes an Ivalue of type CharT. Operations on Traits shall not throw exceptions.

Table 56: Traits requirements

expression	return type	assertion/note	complexity
		pre/post condition	
X::char_type	charT	(described in 21.1.2)	compile-time
X::int_type		(described in 21.1.2)	compile-time
X::off_type		(described in 21.1.2)	compile-time
X::pos_type		(described in 21.1.2)	compile-time
X::state_type		(described in 21.1.2)	compile-time
X::eq(c,d)	bool	yields: whether c is to be treated as equal to d.	constant
X::lt(c,d)	bool	yields: whether c is to be treated as less than d.	constant
X::compare(p,q,n)	int	yields: 0 if for each i in [0,n), X::eq(p[i],q[i]) is true; else, a negative value if, for some j in [0,n), X::lt(p[j],q[j]) is true and for each i in [0,j) X::eq(p[i],q[i]) is true; else a positive value.	linear
X::length(p)	std::size_t	yields: the smallest i such that X::eq(p[i],charT()) is true.	linear
X::find(p,n,c)	<pre>const X::char_type*</pre>	yields: the smallest q in [p,p+n) such that X::eq(*q,c) is true, zero otherwise.	linear
X::move(s,p,n)	X::char_type*	for each i in [0,n), performs X::assign(s[i],p[i]). Copies correctly even where the ranges [p,p+n) and [s,s+n) overlap. yields: s.	linear
X::copy(s,p,n)	X::char_type*	pre: p not in [s,s+n). yields: s. for each i in [0,n), performs X::assign(s[i],p[i]).	linear
X::assign(r,d)	(not used)	assigns r=d.	constant
X::assign(s,n,c)	X::char_type*	for each i in [0,n), performs X::assign(s[i],c). yields: s.	linear

577 Strings library 21.1 Character traits

expression	return type	assertion/note pre/post condition	complexity
X::not_eof(e)	int_type	<pre>yields: e if X::eq_int_type(e,X::eof()) is false, otherwise a value f such that X::eq_int_type(f,X::eof()) is false.</pre>	constant
X::to_char_type(e)	X::char_type	<pre>yields: if for some c, X::eq_int_type(e,X::to int_type(c)) is true, c; else some unspecified value.</pre>	constant
X::to_int_type(c)	X::int_type	yields: some value e, constrained by the definitions of to_char_type and eq_int_type.	constant
X::eq_int_type(e,f)	bool	yields: for all c and d, X::eq(c,d) is equal to X::eq- int_type(X::to_int_type(c), X::to_int_type(d)); otherwise, yields true if e and f are both copies of X::eof(); otherwise, yields false if one of e and f is a copy of X::eof() and the other is not; otherwise the value is unspecified.	constant
X::eof()	X::int_type	yields: a value e such that X::eq_int_type(e,X::to int_type(c)) is false for all values c.	constant

2 The struct template

1

template<class charT> struct char_traits;

shall be provided in the header <string> as a basis for explicit specializations.

21.1.2 traits typedefs

[char.traits.typedefs]

typedef CHAR_T char_type;

The type char_type is used to refer to the character container type in the implementation of the library classes defined in 21.2 and clause 27.

typedef INT_T int_type;

2 Requires: For a certain character container type char_type, a related container type INT_T shall be a type or class which can represent all of the valid characters converted from the corresponding char_type values, as well as an

21.1 Character traits Strings library 578

end-of-file value, eof(). The type int_type represents a character container type which can hold end-of-file to be used as a return type of the iostream class member functions. ²²⁹⁾

```
typedef OFF_T off_type;
typedef POS_T pos_type;

Requires: Requirements for off_type and pos_type at
```

3 Requires: Requirements for off_type and pos_type are described in 27.1.2.

typedef STATE_T state_type;

Requires: state_type shall meet the requirements of Assignable (23.1), CopyConstructible (34), and DefaultConstructible types.

21.1.3 char_traits specializations

[char.traits.specializations]

```
namespace std {
  template<> struct char_traits<char>;
  template<> struct char_traits<char16_t>;
  template<> struct char_traits<char32_t>;
  template<> struct char_traits<wchar_t>;
}
```

- The header <string> shall define four specializations of the template struct char_traits: char_traits<char>, char_traits<char16_t>, char_traits<char32_t>, and char_traits<wchar_t>.
- The requirements for the members of these specializations are given in clause 21.1.1.

21.1.3.1 struct char_traits<char>

[char.traits.specializations.char]

```
namespace std {
  template<> struct char_traits<char> {
    typedef char char_type;
typedef int int type;
    typedef int
                        int_type;
    typedef streamoff off_type;
    typedef streampos pos_type;
    typedef mbstate_t state_type;
    static void assign(char_type& c1, const char_type& c2);
    static constexpr bool eq(char_type c1, char_type c2);
    static constexpr bool lt(char_type c1, char_type c2);
    static int compare(const char_type* s1, const char_type* s2, size_t n);
    static size_t length(const char_type* s);
    static const char_type* find(const char_type* s, size_t n,
                 const char_type& a);
    static char_type* move(char_type* s1, const char_type* s2, size_t n);
    static char_type* copy(char_type* s1, const char_type* s2, size_t n);
    static char_type* assign(char_type* s, size_t n, char_type a);
```

²²⁹⁾ If eof() can be held in char_type then some iostreams operations may give surprising results.

579 Strings library 21.1 Character traits

```
static constexpr int_type not_eof(char_type c);
static constexpr char_type to_char_type(int_type c);
static constexpr int_type to_int_type(char_type c);
static constexpr bool eq_int_type(int_type c1, int_type c2);
static constexpr int_type eof();
};
}
```

- The defined types for int_type, pos_type, off_type, and state_type shall be int, streampos, streamoff, and mbstate_t respectively.
- 2 The type streampos shall be an implementation-defined type that satisfies the requirements for POS_T in 21.1.2.
- 3 The type streamoff shall be an implementation-defined type that satisfies the requirements for OFF_T in 21.1.2.
- 4 The type mbstate_t is defined in <cwchar> and can represent any of the conversion states that can occur in an implementation-defined set of supported multibyte character encoding rules.
- The two-argument member assign shall be defined identically to the built-in operator =. The two-argument members eq and lt shall be defined identically to the built-in operators == and < for type unsigned char.
- 6 The member eof () shall return EOF.

21.1.3.2 struct char_traits<char16_t>

[char.traits.specializations.char16_t]

```
namespace std {
  template<> struct char_traits<char16_t> {
   typedef char16_t char_type;
    typedef uint_least16_t int_type;
    typedef streamoff off_type;
    typedef u16streampos
                           pos_type;
    typedef mbstate_t
                           state_type;
   static void assign(char_type& c1, const char_type& c2);
    static constexpr bool eq(char_type c1, char_type c2);
   static constexpr bool lt(char_type c1, char_type c2);
   static int compare(const char_type* s1, const char_type* s2, size_t n);
    static size_t length(const char_type* s);
    static const char_type* find(const char_type* s, size_t n,
                                const char_type& a);
   static char_type* move(char_type* s1, const char_type* s2, size_t n);
    static char_type* copy(char_type* s1, const char_type* s2, size_t n);
    static char_type* assign(char_type* s, size_t n, char_type a);
    static constexpr int_type not_eof(char_type c);
    static constexpr char_type to_char_type(int_type c);
   static constexpr int_type to_int_type(char_type c);
   static constexpr bool eq_int_type(int_type c1, int_type c2);
   static constexpr int_type eof();
  };
}
```

21.1 Character traits Strings library 580

- 1 The type u16streampos shall be an implementation-defined type that satisfies the requirements for POS_T in 21.1.2.
- The two-argument members assign, eq, and lt shall be defined identically to the built-in operators =, ==, and < respectively.
- 3 The member eof() shall return an implementation-defined constant that cannot appear as a valid UTF-16 code unit.

```
21.1.3.3 struct char_traits<char32_t>
```

[char.traits.specializations.char32_t]

```
namespace std {
  template<> struct char_traits<char32_t> {
    typedef char32_t char_type;
    typedef uint_least32_t int_type;
    typedef streamoff
                      off_type;
    typedef u32streampos
                           pos_type;
    typedef mbstate_t
                           state_type;
    static void assign(char_type& c1, const char_type& c2);
    static constexpr bool eq(char_type c1, char_type c2);
    static constexpr bool lt(char_type c1, char_type c2);
   static int compare(const char_type* s1, const char_type* s2, size_t n);
    static size_t length(const char_type* s);
    static const char_type* find(const char_type* s, size_t n,
                 const char_type& a);
    static char_type* move(char_type* s1, const char_type* s2, size_t n);
    static char_type* copy(char_type* s1, const char_type* s2, size_t n);
    static char_type* assign(char_type* s, size_t n, char_type a);
    static constexpr int_type not_eof(char_type c);
    static constexpr char_type to_char_type(int_type c);
    static constexpr int_type to_int_type(char_type c);
   static constexpr bool eq_int_type(int_type c1, int_type c2);
   static constexpr int_type eof();
  };
}
```

- 1 The type u32streampos shall be an implementation-defined type that satisfies the requirements for POS_T in 21.1.2.
- The two-argument members assign, eq, and lt shall be defined identically to the built-in operators =, ==, and < respectively.
- 3 The member eof() shall return an implementation-defined constant that cannot appear as a Unicode code point.

```
21.1.3.4 struct char_traits<wchar_t>
```

[char.traits.specializations.wchar.t]

581 Strings library 21.2 String classes

```
typedef mbstate_t
                         state_type;
    static void assign(char_type& c1, const char_type& c2);
    static constexpr bool eq(char_type c1, char_type c2);
    static constexpr bool lt(char_type c1, char_type c2);
    static int compare(const char_type* s1, const char_type* s2, size_t n);
    static size_t length(const char_type* s);
    static const char_type* find(const char_type* s, size_t n,
                 const char_type& a);
    static char_type* move(char_type* s1, const char_type* s2, size_t n);
    static char_type* copy(char_type* s1, const char_type* s2, size_t n);
    static char_type* assign(char_type* s, size_t n, char_type a);
    static constexpr int_type not_eof(char_type c);
    static constexpr char_type to_char_type(int_type c);
    static constexpr int_type to_int_type(char_type c);
   static constexpr bool eq_int_type(int_type c1, int_type c2);
   static constexpr int_type eof();
 };
}
```

- 1 The defined types for int_type, pos_type, and state_type shall be wint_t, wstreampos, and mbstate_t respectively.
- 2 The type wstreampos shall be an implementation-defined type that satisfies the requirements for POS_T in 21.1.2.
- The type mbstate_t is defined in <cwchar> and can represent any of the conversion states that can occur in an implementation-defined set of supported multibyte character encoding rules.
- 4 The two-argument members assign, eq, and lt shall be defined identically to the built-in operators =, ==, and < respectively.
- 5 The member eof () shall return WEOF.

21.2 String classes [string.classes]

The header <string> defines the basic_string class template for manipulating varying-length sequences of charlike objects and four typedefs, string, u16string, u32string, and wstring, that name the specializations basic_string<char>, basic_string<char16_t>, basic_string<char32_t>, and basic_string<wchar_t>, respectively.

Header <string> synopsis

```
namespace std {
    // 21.1, character traits:
    template <class charT> struct char_traits;
    template <> struct char_traits<char>;
    template <> struct char_traits<char16_t>;
    template <> struct char_traits<char32_t>;
    template <> struct char_traits<wchar_t>;
```

21.2 String classes Strings library 582

```
// 21.3, basic_string:
template<class charT, class traits = char_traits<charT>,
  class Allocator = allocator<charT> >
    class basic_string;
template < class charT, class traits, class Allocator >
  basic_string<charT,traits,Allocator>
    operator+(const basic_string<charT,traits,Allocator>& lhs,
              const basic_string<charT,traits,Allocator>& rhs);
template < class charT, class traits, class Allocator >
  basic_string<charT,traits,Allocator>&&
    operator+(basic_string<charT,traits,Allocator>&& lhs,
              const basic_string<charT,traits,Allocator>& rhs);
template < class charT, class traits, class Allocator>
  basic_string<charT,traits,Allocator>&&
    operator+(const basic_string<charT,traits,Allocator>& lhs,
              basic_string<charT,traits,Allocator>&& rhs);
template < class charT, class traits, class Allocator >
  basic_string<charT,traits,Allocator>&&
    operator+(basic_string<charT,traits,Allocator>&& lhs,
              basic_string<charT,traits,Allocator>&& rhs);
template < class charT, class traits, class Allocator >
  basic_string<charT,traits,Allocator>
    operator+(const charT* lhs,
              const basic_string<charT,traits,Allocator>& rhs);
template < class charT, class traits, class Allocator >
  basic_string<charT,traits,Allocator>&&
    operator+(const charT* lhs,
              basic_string<charT,traits,Allocator>&& rhs);
template < class charT, class traits, class Allocator >
  basic_string<charT,traits,Allocator>
    operator+(charT lhs, const basic_string<charT,traits,Allocator>& rhs);
template < class charT, class traits, class Allocator >
  basic_string<charT,traits,Allocator>&&
    operator+(charT lhs, basic_string<charT,traits,Allocator>&& rhs);
template < class charT, class traits, class Allocator >
  basic_string<charT,traits,Allocator>
    operator+(const basic_string<charT,traits,Allocator>& lhs,
              const charT* rhs);
template < class charT, class traits, class Allocator>
  basic_string<charT,traits,Allocator>&&
    operator+(basic_string<charT,traits,Allocator>&& lhs,
              const charT* rhs);
template < class charT, class traits, class Allocator >
  basic_string<charT,traits,Allocator>
    operator+(const basic_string<charT,traits,Allocator>& lhs, charT rhs);
template < class charT, class traits, class Allocator>
  basic_string<charT,traits,Allocator>&&
    operator+(basic_string<charT,traits,Allocator>&& lhs, charT rhs);
```

583 Strings library 21.2 String classes

```
template < class charT, class traits, class Allocator >
  bool operator == (const basic_string < charT, traits, Allocator > & lhs,
                   const basic_string<charT,traits,Allocator>& rhs);
template < class charT, class traits, class Allocator >
  bool operator==(const charT* lhs,
                   const basic_string<charT,traits,Allocator>& rhs);
template < class charT, class traits, class Allocator >
  bool operator == (const basic_string < charT, traits, Allocator > & lhs,
                  const charT* rhs);
template < class charT, class traits, class Allocator >
  bool operator!=(const basic_string<charT,traits,Allocator>& lhs,
                  const basic_string<charT,traits,Allocator>& rhs);
template < class charT, class traits, class Allocator >
  bool operator!=(const charT* lhs,
                   const basic_string<charT,traits,Allocator>& rhs);
template < class charT, class traits, class Allocator>
  bool operator!=(const basic_string<charT,traits,Allocator>& lhs,
                  const charT* rhs);
template < class charT, class traits, class Allocator >
  bool operator< (const basic_string<charT,traits,Allocator>& lhs,
                  const basic_string<charT,traits,Allocator>& rhs);
template < class charT, class traits, class Allocator >
  bool operator< (const basic_string<charT,traits,Allocator>& lhs,
                  const charT* rhs);
template < class charT, class traits, class Allocator >
  bool operator< (const charT* lhs,
                   const basic_string<charT,traits,Allocator>& rhs);
template < class charT, class traits, class Allocator >
  bool operator> (const basic_string<charT,traits,Allocator>& lhs,
                   const basic_string<charT,traits,Allocator>& rhs);
template < class charT, class traits, class Allocator >
  bool operator> (const basic_string<charT,traits,Allocator>& lhs,
                   const charT* rhs);
template < class charT, class traits, class Allocator >
  bool operator> (const charT* lhs,
                   const basic_string<charT,traits,Allocator>& rhs);
template < class charT, class traits, class Allocator >
  bool operator <= (const basic_string < charT, traits, Allocator > & lhs,
                   const basic_string<charT,traits,Allocator>& rhs);
template < class charT, class traits, class Allocator>
  bool operator <= (const basic_string < charT, traits, Allocator > & lhs,
                  const charT* rhs);
template < class charT, class traits, class Allocator >
  bool operator<=(const charT* lhs,</pre>
                   const basic_string<charT,traits,Allocator>& rhs);
template < class charT, class traits, class Allocator >
  bool operator>=(const basic_string<charT,traits,Allocator>& lhs,
                   const basic_string<charT,traits,Allocator>& rhs);
```

21.2 String classes Strings library 584

```
template<class charT, class traits, class Allocator>
  bool operator>=(const basic_string<charT,traits,Allocator>& lhs,
                  const charT* rhs);
template<class charT, class traits, class Allocator>
  bool operator>=(const charT* lhs,
                  const basic_string<charT,traits,Allocator>& rhs);
// 21.3.8.8: swap
template < class charT, class traits, class Allocator >
   void swap(basic_string<charT,traits,Allocator>& lhs,
             basic_string<charT,traits,Allocator>& rhs);
template < class charT, class traits, class Allocator >
   void swap(basic_string<charT,traits,Allocator>&& lhs,
             basic_string<charT,traits,Allocator>& rhs);
template < class charT, class traits, class Allocator >
   void swap(basic_string<charT,traits,Allocator>& lhs,
             basic_string<charT,traits,Allocator>&& rhs);
// 21.3.8.9: inserters and extractors
template < class charT, class traits, class Allocator >
 basic_istream<charT,traits>&
  operator>>(basic_istream<charT,traits>&& is,
             basic_string<charT,traits,Allocator>& str);
template < class charT, class traits, class Allocator >
 basic_ostream<charT, traits>&
  operator<<(basic_ostream<charT, traits>&& os,
             const basic_string<charT,traits,Allocator>& str);
template < class charT, class traits, class Allocator >
 basic_istream<charT,traits>&
   getline(basic_istream<charT,traits>&& is,
           basic_string<charT,traits,Allocator>& str,
           charT delim);
template < class charT, class traits, class Allocator>
 basic_istream<charT,traits>&
   getline(basic_istream<charT,traits>&& is,
           basic_string<charT,traits,Allocator>& str);
// basic_string typedef names
typedef basic_string<char> string;
typedef basic_string<char16_t> u16string;
typedef basic_string<char32_t> u32string;
typedef basic_string<wchar_t> wstring;
// 21.4: numeric conversions
int stoi(const string& str, size_t *idx = 0, int base = 10);
long stol(const string str, size_t *idx = 0, int base = 10);
unsigned long stoul(const string str, size_t *idx = 0, int base = 10);
long long stoll(const string str, size_t *idx = 0, int base = 10);
unsigned long long stoull(const string str, size_t *idx = 0, int base = 10);
float stof(const string str, size_t *idx = 0);
```

```
double stod(const string str, size_t *idx = 0);
long double stold(const string str, size_t *idx = 0);
string to_string(long long val);
string to_string(unsigned long long val);
string to_string(long double val);
int stoi(const wstring str, size_t *idx = 0, int base = 10);
long stol(const wstring str, size_t *idx = 0, int base = 10);
unsigned long stoul(const wstring str, size_t *idx = 0, int base = 10);
long long stoll(const wstring str, size_t *idx = 0, int base = 10);
unsigned long long stoull(const wstring str, size_t *idx = 0, int base = 10);
float stof(const wstring str, size_t *idx = 0);
double stod(const wstring str, size_t *idx = 0);
long double stold(const wstring str, size_t *idx = 0);
wstring to_wstring(long long val);
wstring to_wstring(unsigned long long val);
wstring to_wstring(long double val);
```

21.3 Class template basic_string

[basic.string]

- The class template basic_string describes objects that can store a sequence consisting of a varying number of arbitrary char-like objects with the first element of the sequence at position zero. Such a sequence is also called a "string" if the type of the char-like objects that it holds is clear from context. In the rest of this clause, the type of the char-like objects held in a basic_string object is designated by charT.
- 2 The member functions of basic_string use an object of the Allocator class passed as a template parameter to allocate and free storage for the contained char-like objects ²³⁰⁾
- The class template basic_string conforms to the requirements for a Sequence Container (23.1.1), and for a Reversible Container (23.1), and for an Allocator-aware container (91). Thus, tThe iterators supported by basic_string are random access iterators (24.1.5).
- 4 In all cases, size() <= capacity().
- 5 The functions described in this clause can report two kinds of errors, each associated with an exception type:
 - a *length* error is associated with exceptions of type length_error (19.1.4);
 - an *out-of-range* error is associated with exceptions of type out_of_range (19.1.5).

 $^{^{230)}}$ [Note: Allocator::value_type must name the same type as charT (21.3.1). —end note]

```
typedef typename Allocator::size_type
                                            size_type;
typedef typename Allocator::difference_type difference_type;
typedef typename Allocator::reference
                                          reference;
typedef typename Allocator::const_reference const_reference;
typedef typename Allocator::pointer
                                       pointer;
typedef typename Allocator::const_pointer const_pointer;
typedef implementation-defined
                                            iterator;
                                                            // See 23.1
typedef implementation-defined
                                            const_iterator; // See 23.1
typedef std::reverse_iterator<iterator> reverse_iterator;
typedef std::reverse_iterator<const_iterator> const_reverse_iterator;
static const size_type npos = -1;
// 21.3.2 construct/copy/destroy:
explicit basic_string(const Allocator& a = Allocator());
basic_string(const basic_string& str);
basic_string(basic_string&& str);
basic_string(const basic_string& str, size_type pos, size_type n = npos,
             const Allocator& a = Allocator());
basic_string(const charT* s,
             size_type n, const Allocator& a = Allocator());
basic_string(const charT* s, const Allocator& a = Allocator());
basic_string(size_type n, charT c, const Allocator& a = Allocator());
template<class InputIterator>
  basic_string(InputIterator begin, InputIterator end,
               const Allocator& a = Allocator());
basic_string(const basic_string&, const Allocator&);
basic_string(basic_string&&, const Allocator&);
~basic_string();
basic_string& operator=(const basic_string& str);
basic_string& operator=(basic_string&& str);
basic_string& operator=(const charT* s);
basic_string& operator=(charT c);
// 21.3.3 iterators:
              begin();
iterator
const_iterator begin() const;
iterator
          end();
const_iterator end() const;
reverse_iterator
                       rbegin();
const_reverse_iterator rbegin() const;
reverse_iterator rend();
const_reverse_iterator rend() const;
                      cbegin() const;
const_iterator
const_iterator cend() const;
const_reverse_iterator crbegin() const;
```

```
const_reverse_iterator crend() const;
// 21.3.4 capacity:
size_type size() const;
size_type length() const;
size_type max_size() const;
void resize(size_type n, charT c);
void resize(size_type n);
size_type capacity() const;
void reserve(size_type res_arg = 0);
void clear();
bool empty() const;
// 21.3.5 element access:
const_reference operator[](size_type pos) const;
reference operator[](size_type pos);
const_reference at(size_type n) const;
reference
               at(size_type n);
const charT& front() const;
charT& front();
const charT& back() const;
charT& back();
// 21.3.6 modifiers:
basic_string& operator+=(const basic_string& str);
basic_string& operator+=(const charT* s);
basic_string& operator+=(charT c);
basic_string& append(const basic_string& str);
basic_string& append(const basic_string& str, size_type pos,
                     size_type n);
basic_string& append(const charT* s, size_type n);
basic_string& append(const charT* s);
basic_string& append(size_type n, charT c);
template < class InputIterator>
 basic_string& append(InputIterator first, InputIterator last);
void push_back(charT c);
basic_string& assign(const basic_string& str);
basic_string& assign(basic_string&& str);
basic_string& assign(const basic_string& str, size_type pos,
                     size_type n);
basic_string& assign(const charT* s, size_type n);
basic_string& assign(const charT* s);
basic_string& assign(size_type n, charT c);
template < class InputIterator>
 basic_string& assign(InputIterator first, InputIterator last);
basic_string& insert(size_type pos1, const basic_string& str);
basic_string& insert(size_type pos1, const basic_string& str,
```

```
size_type pos2, size_type n);
basic_string& insert(size_type pos, const charT* s, size_type n);
basic_string& insert(size_type pos, const charT* s);
basic_string& insert(size_type pos, size_type n, charT c);
iterator insert(iterator p, charT c);
         insert(iterator p, size_type n, charT c);
void
template<class InputIterator>
 void insert(iterator p, InputIterator first, InputIterator last);
basic_string& erase(size_type pos = 0, size_type n = npos);
iterator erase(iterator position);
iterator erase(iterator first, iterator last);
void pop_back();
basic_string& replace(size_type pos1, size_type n1,
                      const basic_string& str);
basic_string& replace(size_type pos1, size_type n1,
                      const basic_string& str,
                      size_type pos2, size_type n2);
basic\_string \& \ replace(size\_type \ pos, \ size\_type \ n1, \ const \ charT* \ s,
                      size_type n2);
basic_string& replace(size_type pos, size_type n1, const charT* s);
basic_string& replace(size_type pos, size_type n1, size_type n2,
                      charT c);
basic_string& replace(iterator i1, iterator i2,
          const basic_string& str);
basic_string& replace(iterator i1, iterator i2, const charT* s,
                      size_type n);
basic_string& replace(iterator i1, iterator i2, const charT* s);
basic_string& replace(iterator i1, iterator i2,
                      size_type n, charT c);
template < class InputIterator>
 basic_string& replace(iterator i1, iterator i2,
                        InputIterator j1, InputIterator j2);
size_type copy(charT* s, size_type n, size_type pos = 0) const;
void swap(basic_string&& str);
// 21.3.7 string operations:
const charT* c_str() const;
                                     // explicit
const charT* data() const;
allocator_type get_allocator() const;
size_type find (const basic_string& str, size_type pos = 0) const;
size_type find (const charT* s, size_type pos, size_type n) const;
size_type find (const charT* s, size_type pos = 0) const;
size_type find (charT c, size_type pos = 0) const;
size_type rfind(const basic_string& str, size_type pos = npos) const;
```

}

```
size_type rfind(const charT* s, size_type pos, size_type n) const;
  size_type rfind(const charT* s, size_type pos = npos) const;
  size_type rfind(charT c, size_type pos = npos) const;
  size_type find_first_of(const basic_string& str,
                          size_type pos = 0) const;
 size_type find_first_of(const charT* s,
                          size_type pos, size_type n) const;
  size_type find_first_of(const charT* s, size_type pos = 0) const;
  size_type find_first_of(charT c, size_type pos = 0) const;
  size_type find_last_of (const basic_string& str,
                          size_type pos = npos) const;
  size_type find_last_of (const charT* s,
                          size_type pos, size_type n) const;
  size_type find_last_of (const charT* s, size_type pos = npos) const;
  size_type find_last_of (charT c, size_type pos = npos) const;
  size_type find_first_not_of(const basic_string& str,
              size_type pos = 0) const;
  size_type find_first_not_of(const charT* s, size_type pos,
                              size_type n) const;
  size_type find_first_not_of(const charT* s, size_type pos = 0) const;
 size_type find_first_not_of(charT c, size_type pos = 0) const;
 size_type find_last_not_of (const basic_string& str,
                              size_type pos = npos) const;
 size_type find_last_not_of (const charT* s, size_type pos,
                              size_type n) const;
 size_type find_last_not_of (const charT* s,
                              size_type pos = npos) const;
  size_type find_last_not_of (charT c, size_type pos = npos) const;
 basic_string substr(size_type pos = 0, size_type n = npos) const;
 int compare(const basic_string& str) const;
 int compare(size_type pos1, size_type n1,
              const basic_string& str) const;
 int compare(size_type pos1, size_type n1,
              const basic_string& str,
              size_type pos2, size_type n2) const;
 int compare(const charT* s) const;
  int compare(size_type pos1, size_type n1,
              const charT* s) const;
  int compare(size_type pos1, size_type n1,
             const charT* s, size_type n2) const;
};
template <class charT, class traits, class Alloc
 struct constructible_with_allocator_suffix<
    basic_string<charT, traits, Alloc> > : true_type { };
```

21.3.1 basic_string general requirements

[string.require]

- If any operation would cause size() to exceed max_size(), that operation shall throw an exception object of type length_error.
- In every specialization basic_string<charT, traits, Allocator>, the nested type Allocator::value_type shall name the same type as charT. Every object of type basic_string<charT, traits, Allocator> shall use an object of type Allocator to allocate and free storage for the contained charT objects as needed. The Allocator object used shall be a copy of the Allocator object passed to the basic_string object's constructor or, if the constructor does not take an Allocator argument, a copy of a default-constructed Allocator object.
- The char-like objects in a basic_string object shall be stored contiguously. That is, for any basic_string object s, the identity &*(s.begin() + n) == &*s.begin() + n shall hold for all values of n such that 0 <= n < s.size().
- 4 References, pointers, and iterators referring to the elements of a basic_string sequence may be invalidated by the following uses of that basic_string object:
 - As an argument to non-member functions swap() (21.3.8.8), operator>>() (21.3.8.9), and getline() (21.3.8.9).
 - As an argument to basic_string::swap().
 - Calling data() and c_str() member functions.
 - Calling non-const member functions, except operator[], at, begin, rbegin, end, and rend.
 - Following construction or any of the above uses, except the forms of insert and erase that return iterators, the first call to non-const member functions operator[], at, begin, rbegin, end, or rend.
- 5 [*Note:* These rules are formulated to allow, but not require, a reference counted implementation. A reference counted implementation must have the same semantics as a non-reference counted implementation. [*Example:*

1

21.3.2 basic_string constructors and assigment operators

[string.cons]

```
explicit basic_string(const Allocator& a = Allocator());
```

Effects: Constructs an object of class basic_string. The postconditions of this function are indicated in Table 57.

```
basic_string(const basic_string<charT,traits,Allocator>& str);
basic_string(basic_string<charT,traits,Allocator>&& str);
```

2 Effects: Constructs an object of class basic_string as indicated in Table 58. In the first form, the stored Allocator value is copied from str.get_allocator(). In the second form, the stored Allocator value is move constructed from str.get_allocator(), and str is left in a valid state with an unspecified value.

Table 5	/: basic_string(const_Allocator&) effects
Element	Value
data()	a non-null pointer that is copyable and can have 0 added to it
size()	0
capacity()	an unspecified value

Table 57: basic_string(const Allocator&) effects

3 Throws: The second form throws nothing if the allocator's move constructor throws nothing.

Table 58: basic_string(const basic_string&) effects

	_ 0: _ 0:
Element	Value
data()	points at the first element of an allocated copy of the
	array whose first element is pointed at by str.data()
size()	str.size()
capacity()	a value at least as large as size()

- 4 Requires: pos <= str.size()</pre>
- 5 Throws: out_of_range if pos > str.size().
- 6 Effects: Constructs an object of class basic_string and determines the effective length rlen of the initial string value as the smaller of n and str.size() pos, as indicated in Table 59.

Table 59: basic_string(const basic_string&, size_type, size_type, const Allocator&) effects

Element	Value
data()	points at the first element of an allocated copy of rlen
	consecutive elements of the string controlled by str
	beginning at position pos
size()	rlen
capacity()	a value at least as large as size()

- 7 Requires: s shall not be a null pointer and n < npos.
- 8 *Effects:* Constructs an object of class basic_string and determines its initial string value from the array of charT of length n whose first element is designated by s, as indicated in Table 60.

```
basic_string(const charT* s, const Allocator& a = Allocator());
```

Table 60: basic_string(const charT*, size_type, const Allocator&) effects

Element	Value
data()	points at the first element of an allocated copy of the array whose first element is pointed at by s
size()	n
capacity()	a value at least as large as size()

- Requires: s shall not be a null pointer. 9
- 10 Effects: Constructs an object of class basic_string and determines its initial string value from the array of charT of length traits::length(s) whose first element is designated by s, as indicated in Table 61.

Table 61: basic_string(const charT*, const Allocator&) effects

Element	Value
data()	points at the first element of an allocated copy of the
	array whose first element is pointed at by s
size()	traits::length(s)
capacity()	a value at least as large as size()

Remarks: Uses traits::length(). 11

basic_string(size_type n, charT c, const Allocator& a = Allocator());

- Requires: n < npos 12
- Effects: Constructs an object of class basic_string and determines its initial string value by repeating the char-13 like object c for all n elements, as indicated in Table 62:

Table 62: basic_string(size_t, charT, const Allocator&) effects

Element	Value
data()	points at the first element of an allocated array of n
	elements, each storing the initial value c
size()	n
capacity()	a value at least as large as size()

template<class InputIterator>

basic_string(InputIterator begin, InputIterator end, const Allocator& a = Allocator());

- Effects: If InputIterator is an integral type, equivalent to 14
 - basic_string(static_cast<size_type>(begin), static_cast<value_type>(end), a)
- 15 Otherwise constructs a string from the values in the range [begin, end), as indicated in the Sequence Requirements table (see 23.1.1).

basic_string(const basic_string&, const Allocator&);
basic_string(basic_string&&, const Allocator&);

Effects: Constructs an object of class basic_string as indicated in Table 63. The stored allocator is constructed from alloc. In the second form, str is left in a valid state with an unspecified value.

Table 63: basic_string(const basic_string&, const Allocator&) and basic_string(basic_string&&, const Allocator&) effects

Element	Value
data()	points at the first element of an allocated copy of the
	array whose first element is pointed at by the original
	value of str.data().
size()	the original value of str.size()
capacity()	a value at least as large as size()
<pre>get_allocator()</pre>	alloc

Throws: The second form throws nothing if alloc == str.get_allocator() unless the copy constructor for Allocator throws.

```
basic_string<charT,traits,Allocator>&
  operator=(const basic_string<charT,traits,Allocator>& str);
```

- 17 Effects: If *this and str are not the same object, modifies *this as shown in Table 64.
- If *this and str are the same object, the member has no effect.
- 19 Returns: *this

16

Table 64: operator=(const basic_string<charT, traits, Allocator>&) effects

Element	Value
data()	points at the first element of an allocated copy of the
	array whose first element is pointed at by str.data()
size()	str.size()
capacity()	a value at least as large as size()

```
basic_string<charT,traits,Allocator>&
  operator=(const basic_string<charT,traits,Allocator>&& \farg{str});
```

- *Effects:* If *this and str are not the same object, modifies *this as shown in Table 65. The constructor leaves str in a valid but unspecified state. [*Note:* A valid implementation is swap(str). end note]
- 21 If *this and str are the same object, the member has no effect.
- 22 Throws: Nothing.
- 23 Returns: *this

```
basic_string<charT,traits,Allocator>&
  operator=(const charT* s);
```

Table 65: operator=(const basic_string<charT, traits, Allocator>&&) effects

Element	Value
data()	points at the array whose first element was pointed at
	by str.data()
size()	previous value of str.size()
capacity()	a value at least as large as size()

```
Returns: *this = basic_string<charT, traits, Allocator>(s).
24
         Remarks: Uses traits::length().
25
    basic_string<charT,traits,Allocator>& operator=(charT c);
26
         Returns: *this = basic_string<charT, traits, Allocator>(1, c).
    21.3.3 basic_string iterator support
                                                                                                [string.iterators]
    iterator
                    begin();
    const_iterator begin() const;
         Returns: an iterator referring to the first character in the string.
    const_iterator end() const;
2
         Returns: an iterator which is the past-the-end value.
    reverse_iterator
                            rbegin();
    const_reverse_iterator rbegin() const;
         Returns: an iterator which is semantically equivalent to reverse_iterator(end()).
3
    reverse_iterator
                            rend();
    const_reverse_iterator rend() const;
         Returns: an iterator which is semantically equivalent to reverse_iterator(begin()).
                                                                                                 [string.capacity]
    21.3.4 basic_string capacity
    size_type size() const;
         Returns: a count of the number of char-like objects currently in the string.
    size_type length() const;
         Returns: size().
    size_type max_size() const;
```

```
Returns: The maximum size of the string.
3
          Remark: See Container requirements table (23.1).
4
    void resize(size_type n, charT c);
5
          Requires: n <= max_size()
          Throws: length_error if n > max_size().
6
          Effects: Alters the length of the string designated by *this as follows:
7
           — If n <= size(), the function replaces the string designated by *this with a string of length n whose
               elements are a copy of the initial elements of the original string designated by *this.
           — If n > size(), the function replaces the string designated by *this with a string of length n whose first
               size() elements are a copy of the original string designated by *this, and whose remaining elements are
               all initialized to c.
    void resize(size_type n);
8
          Effects: resize(n,charT()).
    size_type capacity() const;
          Returns: the size of the allocated storage in the string.
9
    void reserve(size_type res_arg=0);
          The member function reserve() is a directive that informs a basic_string object of a planned change in size,
10
          so that it can manage the storage allocation accordingly.
          Effects: After reserve(), capacity() is greater or equal to the argument of reserve. [Note: Calling re-
          serve() with a res_arg argument less than capacity() is in effect a non-binding shrink request. A call with
          res_arg <= size() is in effect a non-binding shrink-to-fit request. — end note]
          Throws: length_error if res_arg > max_size().<sup>231)</sup>
12
    void clear();
          Effects: Behaves as if the function calls:
13
            erase(begin(), end());
    bool empty() const;
          Returns: size() == 0.
14
    21.3.5 basic_string element access
                                                                                                        [string.access]
    const_reference operator[](size_type pos) const;
                      operator[](size_type pos);
    reference
    ^{231)} reserve() uses Allocator::allocate() which may throw an appropriate exception.
```

```
1
        Returns: If pos < size(), returns *(begin() + pos). Otherwise, if pos == size(), the const version
        returns charT(). Otherwise, the behavior is undefined.
   const_reference at(size_type pos) const;
   reference
                   at(size_type pos);
2
        Requires: pos < size()</pre>
3
        Throws: out_of_range if pos >= size().
        Returns: operator[](pos).
   const charT& front() const;
   charT& front();
5
        Requires: !empty()
        Effects: Equivalent to operator[](0).
6
   const charT& back() const;
   charT& back();
7
        Requires: !empty()
        Effects: Equivalent to operator[](size() - 1).
   21.3.6 basic_string modifiers
                                                                                           [string.modifiers]
   21.3.6.1 basic_string::operator+=
                                                                                              [string::op+=]
   basic_string<charT,traits,Allocator>&
     operator+=(const basic_string<charT,traits,Allocator>& str);
        Returns: append(str).
1
   basic_string<charT,traits,Allocator>& operator+=(const charT* s);
        Returns: *this += basic_string<charT,traits,Allocator>(s).
2
        Remarks: Uses traits::length().
3
   basic_string<charT,traits,Allocator>& operator+=(charT c);
        Returns: *this += basic_string<charT, traits, Allocator>(1, c).
                                                                                            [string::append]
   21.3.6.2 basic_string::append
   basic_string<charT,traits,Allocator>&
     append(const basic_string<charT,traits>& str);
        Returns: append(str, 0, npos).
```

```
basic_string<charT,traits,Allocator>&
      append(const basic_string<charT,traits>& str, size_type pos, size_type n);
         Requires: pos <= str.size()</pre>
2
         Throws: out_of_range if pos > str.size().
3
         Effects: Determines the effective length rlen of the string to append as the smaller of n and str.size() - pos.
4
         The function then throws length_error if size() >= npos - rlen.
         Otherwise, the function replaces the string controlled by *this with a string of length size() + rlen whose
         first size() elements are a copy of the original string controlled by *this and whose remaining elements are a
         copy of the initial elements of the string controlled by str beginning at position pos.
5
         Returns: *this.
   basic_string<charT,traits,Allocator>&
     append(const charT* s, size_type n);
         Returns: append(basic_string<charT, traits, Allocator>(s,n)).
6
   basic_string<charT,traits,Allocator>& append(const charT* s);
         Returns: append(basic_string<charT, traits, Allocator>(s)).
7
         Remarks: Uses traits::length().
   basic_string<charT,traits,Allocator>&
     append(size_type n, charT c);
         Returns: append(basic_string<charT,traits,Allocator>(n,c)).
   template<class InputIterator>
     basic_string& append(InputIterator first, InputIterator last);
         Returns: append(basic_string<charT, traits, Allocator>(first, last)).
10
   void push_back(charT c)
         Effects: Equivalent to append(static_cast<size_type>(1), c).
11
                                                                                                [string::assign]
   21.3.6.3 basic_string::assign
   basic_string<charT,traits,Allocator>&
     assign(const basic_string<charT,traits>& str);
         Returns: assign(str, 0, npos).
   basic_string<charT,traits,Allocator>&
      assign(const basic_string<charT,traits>&& str);
         The function replaces the string controlled by *this with a string of length str.size() whose elements are a
         copy of the string controlled by str. Leaves str in a valid but unspecified state. [Note: A valid implementation
         is swap(str). — end note]
```

```
2
         Throws: Nothing.
         Returns: *this.
3
   basic_string<charT,traits,Allocator>&
      assign(const basic_string<charT,traits>& str, size_type pos,
             size_type n);
         Requires: pos <= str.size()</pre>
4
         Throws: out_of_range if pos > str.size().
5
         Effects: Determines the effective length rlen of the string to assign as the smaller of n and str.size() - pos.
6
         The function then replaces the string controlled by *this with a string of length rlen whose elements are a copy
         of the string controlled by str beginning at position pos.
7
         Returns: *this.
   basic_string<charT,traits,Allocator>&
      assign(const charT* s, size_type n);
8
         Returns: assign(basic_string<charT,traits,Allocator>(s,n)).
   basic_string<charT,traits,Allocator>& assign(const charT* s);
9
         Returns: assign(basic_string<charT, traits, Allocator>(s)).
10
         Remarks: Uses traits::length().
   basic_string<charT,traits,Allocator>&
      assign(size_type n, charT c);
11
         Returns: assign(basic_string<charT,traits,Allocator>(n,c)).
   template<class InputIterator>
      basic_string& assign(InputIterator first, InputIterator last);
12
         Returns: assign(basic_string<charT,traits,Allocator>(first,last)).
   21.3.6.4 basic_string::insert
                                                                                               [string::insert]
   basic_string<charT,traits,Allocator>&
      insert(size_type pos1,
             const basic_string<charT,traits,Allocator>& str);
         Returns: insert(pos1,str,0,npos).
   basic_string<charT,traits,Allocator>&
      insert(size_type pos1,
             const basic_string<charT,traits,Allocator>& str,
             size_type pos2, size_type n);
```

```
2
         Requires: pos1 <= size() and pos2 <= str.size()
         Throws: out_of_range if pos1 > size() or pos2 > str.size().
3
         Effects: Determines the effective length rlen of the string to insert as the smaller of n and str.size() - pos2.
4
         Then throws length_error if size() >= npos - rlen.
         Otherwise, the function replaces the string controlled by *this with a string of length size() + rlen whose
         first pos1 elements are a copy of the initial elements of the original string controlled by *this, whose next
         rlen elements are a copy of the elements of the string controlled by str beginning at position pos2, and whose
         remaining elements are a copy of the remaining elements of the original string controlled by *this.
         Returns: *this.
5
   basic_string<charT,traits,Allocator>&
      insert(size_type pos, const charT* s, size_type n);
         Returns: insert(pos,basic_string<charT,traits,Allocator>(s,n)).
6
   basic_string<charT,traits,Allocator>&
      insert(size_type pos, const charT* s);
7
         Returns: insert(pos,basic_string<charT,traits,Allocator>(s)).
8
         Remarks: Uses traits::length().
   basic_string<charT,traits,Allocator>&
      insert(size_type pos, size_type n, charT c);
         Returns: insert(pos,basic_string<charT,traits,Allocator>(n,c)).
   iterator insert(iterator p, charT c);
         Requires: p is a valid iterator on *this.
10
         Effects: inserts a copy of c before the character referred to by p.
11
         Returns: an iterator which refers to the copy of the inserted character.
12
   void insert(iterator p, size_type n, charT c);
         Requires: p is a valid iterator on *this.
13
         Effects: inserts n copies of c before the character referred to by p.
14
   template < class InputIterator>
      void insert(iterator p, InputIterator first, InputIterator last);
         Requires: p is a valid iterator on *this. [first,last) is a valid range.
15
         Effects: Equivalent to insert(p - begin(), basic_string(first, last)).
16
   21.3.6.5 basic_string::erase
                                                                                                   [string::erase]
```

```
basic_string<charT,traits,Allocator>&
      erase(size_type pos = 0, size_type n = npos);
          Requires: pos <= size()</pre>
1
          Throws: out_of_range if pos > size().
2
          Effects: Determines the effective length xlen of the string to be removed as the smaller of n and size() - pos.
3
4
          The function then replaces the string controlled by *this with a string of length size() - xlen whose first
          pos elements are a copy of the initial elements of the original string controlled by *this, and whose remaining
          elements are a copy of the elements of the original string controlled by *this beginning at position pos + xlen.
          Returns: *this.
5
    iterator erase(iterator p);
          Effects: removes the character referred to by p.
6
7
          Returns: an iterator which points to the element immediately following p prior to the element being erased. If no
          such element exists, end() is returned.
    iterator erase(iterator first, iterator last);
8
          Requires: first and last are valid iterators on *this, defining a range [first,last).
9
          Effects: removes the characters in the range [first,last).
          Returns: an iterator which points to the element pointed to by last prior to the other elements being erased. If no
10
          such element exists, end() is returned.
    void pop_back();
          Requires: !empty()
11
          Effects: Equivalent to erase(size() - 1, 1).
12
    21.3.6.6 basic_string::replace
                                                                                                   [string::replace]
    basic_string<charT,traits,Allocator>&
      replace(size_type pos1, size_type n1,
               const basic_string<charT,traits,Allocator>& str);
          Returns: replace(pos1, n1, str, 0, npos).
    basic_string<charT,traits,Allocator>&
      replace(size_type pos1, size_type n1,
               const basic_string<charT,traits,Allocator>& str,
               size_type pos2, size_type n2);
          Requires: pos1 <= size() && pos2 <= str.size().
2
          Throws: out_of_range if pos1 > size() or pos2 > str.size(), or length_error if the length of the
3
          resulting string would exceed max_size() (see below).
```

4

```
- pos2. If size() - xlen >= max_size() - rlen, throws length_error. Otherwise, the function re-
         places the string controlled by *this with a string of length size() - xlen + rlen whose first pos1 elements
         are a copy of the initial elements of the original string controlled by *this, whose next rlen elements are a copy
         of the initial elements of the string controlled by str beginning at position pos2, and whose remaining elements
         are a copy of the elements of the original string controlled by *this beginning at position pos1 + xlen.
5
         Returns: *this.
    basic_string<charT,traits,Allocator>&
      replace(size_type pos, size_type n1, const charT* s, size_type n2);
6
         Returns: replace(pos,n1,basic_string<charT,traits,Allocator>(s,n2)).
    basic_string<charT,traits,Allocator>&
      replace(size_type pos, size_type n1, const charT* s);
7
         Returns: replace(pos,n1,basic_string<charT,traits,Allocator>(s)).
8
         Remarks: Uses traits::length().
    basic_string<charT,traits,Allocator>&
      replace(size_type pos, size_type n1,
              size_type n2, charT c);
         Returns: replace(pos,n1,basic_string<charT,traits,Allocator>(n2,c)).
    basic_string& replace(iterator i1, iterator i2, const basic_string& str);
         Requires: The iterators i1 and i2 are valid iterators on *this, defining a range [i1,i2).
10
         Effects: Replaces the string controlled by *this with a string of length size() - (i2 - i1) + str.size()
11
         whose first begin() - i1 elements are a copy of the initial elements of the original string controlled by *this,
         whose next str.size() elements are a copy of the string controlled by str, and whose remaining elements are
         a copy of the elements of the original string controlled by *this beginning at position i2.
12
         Returns: *this.
         Remarks: After the call, the length of the string will be changed by: str.size() - (i2 - i1).
13
    basic_string&
      replace(iterator i1, iterator i2, const charT* s, size_type n);
         Returns: replace(i1,i2,basic_string(s,n)).
14
         Remarks: Length change: n - (i2 - i1).
15
    basic_string& replace(iterator i1, iterator i2, const charT* s);
         Returns: replace(i1,i2,basic_string(s)).
16
         Remarks: Length change: traits::length(s) - (i2 - i1).
17
         Uses traits::length().
```

Effects: Determines the effective length xlen of the string to be removed as the smaller of n1 and size() -

pos1. Also determines the effective length rlen of the string to be inserted as the smaller of n2 and str.size()

```
basic_string& replace(iterator i1, iterator i2, size_type n,
                           charT c);
         Returns: replace(i1,i2,basic_string(n,c)).
18
         Remarks: Length change: n - (i2 - i1).
19
    template<class InputIterator>
      basic_string& replace(iterator i1, iterator i2,
                              InputIterator j1, InputIterator j2);
         Returns: replace(i1,i2,basic_string(j1,j2)).
20
         Remarks: Length change: j2 - j1 - (i2 - i1).
21
    21.3.6.7 basic_string::copy
                                                                                                    [string::copy]
    size_type copy(charT* s, size_type n, size_type pos = 0) const;
         Requires: pos <= size()
 1
         Throws: out_of_range if pos > size().
2
         Effects: Determines the effective length rlen of the string to copy as the smaller of n and size() - pos. s shall
3
         designate an array of at least rlen elements.
         The function then replaces the string designated by s with a string of length rlen whose elements are a copy of
         the string controlled by *this beginning at position pos.
         The function does not append a null object to the string designated by s.
4
         Returns: rlen.
    21.3.6.8 basic_string::swap
                                                                                                   [string::swap]
    void swap(basic_string<charT,traits,Allocator>&& s);
         Throws: Nothing.
 1
         Postcondition: *this contains the same sequence of characters that was in s, s contains the same sequence of
2
         characters that was in *this.
3
          Complexity: constant time.
    21.3.7 basic_string string operations
                                                                                                      [string.ops]
    21.3.7.1 basic_string accessors
                                                                                                [string.accessors]
    const charT* c_str() const;
```

- Returns: A pointer to the initial element of an array of length size() + 1 whose first size() elements equal the corresponding elements of the string controlled by *this and whose last element is a null character specified by charT().
- 2 Requires: The program shall not alter any of the values stored in the array. Nor shall the program treat the returned value as a valid pointer value after any subsequent call to a non-const member function of the class basic_string that designates the same object as this.

```
const charT* data() const;
```

- Returns: If size() is nonzero, the member returns a pointer to the initial element of an array whose first size() elements equal the corresponding elements of the string controlled by *this. If size() is zero, the member returns a non-null pointer that is copyable and can have zero added to it.
- 4 Requires: The program shall not alter any of the values stored in the character array. Nor shall the program treat the returned value as a valid pointer value after any subsequent call to a non- const member function of basic_string that designates the same object as this.

```
allocator_type get_allocator() const;
```

5 Returns: a copy of the Allocator object used to construct the string.

```
21.3.7.2 basic_string::find
```

[string::find]

- 1 Effects: Determines the lowest position xpos, if possible, such that both of the following conditions obtain:
 - pos <= xpos and xpos + str.size() <= size();</pre>
 - traits::eq(at(xpos+I), str.at(I)) for all elements I of the string controlled by str.
- 2 Returns: xpos if the function can determine such a value for xpos. Otherwise, returns npos.
- 3 Remarks: Uses traits::eq().

```
size_type find(const charT* s, size_type pos, size_type n) const;
```

4 Returns: find(basic_string<charT, traits, Allocator>(s,n), pos).

```
size_type find(const charT* s, size_type pos = 0) const;
```

- 5 Returns: find(basic_string<charT, traits, Allocator>(s), pos).
- 6 Remarks: Uses traits::length().

```
size_type find(charT c, size_type pos = 0) const;
```

7 Returns: find(basic_string<charT, traits, Allocator>(1,c), pos).

```
21.3.7.3 basic_string::rfind
                                                                                                [string::rfind]
   size_type rfind(const basic_string<charT,traits,Allocator>& str,
                    size_type pos = npos) const;
        Effects: Determines the highest position xpos, if possible, such that both of the following conditions obtain:
1
          — xpos <= pos and xpos + str.size() <= size();</pre>
          — traits::eq(at(xpos+I), str.at(I)) for all elements I of the string controlled by str.
        Returns: xpos if the function can determine such a value for xpos. Otherwise, returns npos.
2
        Remarks: Uses traits::eq().
3
   size_type rfind(const charT* s, size_type pos, size_type n) const;
        Returns: rfind(basic_string<charT,traits,Allocator>(s,n),pos).
4
   size_type rfind(const charT* s, size_type pos = npos) const;
        Returns: rfind(basic_string<charT, traits, Allocator>(s), pos).
5
        Remarks: Uses traits::length().
6
   size_type rfind(charT c, size_type pos = npos) const;
7
        Returns: rfind(basic_string<charT,traits,Allocator>(1,c),pos).
                                                                                          [string::find.first.of]
   21.3.7.4 basic_string::find_first_of
   size_type
     find_first_of(const basic_string<charT,traits,Allocator>& str,
                    size_type pos = 0) const;
        Effects: Determines the lowest position xpos, if possible, such that both of the following conditions obtain:
          — pos <= xpos and xpos < size();</pre>
          — traits::eq(at(xpos), str.at(I)) for some element I of the string controlled by str.
2
        Returns: xpos if the function can determine such a value for xpos. Otherwise, returns npos.
        Remarks: Uses traits::eq().
3
   size_type
     find_first_of(const charT* s, size_type pos, size_type n) const;
        Returns: find_first_of(basic_string<charT, traits, Allocator>(s,n), pos).
   size_type find_first_of(const charT* s, size_type pos = 0) const;
5
        Returns: find_first_of(basic_string<charT,traits,Allocator>(s),pos).
        Remarks: Uses traits::length().
```

```
size_type find_first_of(charT c, size_type pos = 0) const;
        Returns: find_first_of(basic_string<charT, traits, Allocator>(1,c), pos).
7
                                                                                          [string::find.last.of]
   21.3.7.5 basic_string::find_last_of
   size_type
     find_last_of(const basic_string<charT,traits,Allocator>& str,
                   size_type pos = npos) const;
        Effects: Determines the highest position xpos, if possible, such that both of the following conditions obtain:
1
          — xpos <= pos and xpos < size();</pre>
          — traits::eq(at(xpos), str.at(I)) for some element I of the string controlled by str.
2
        Returns: xpos if the function can determine such a value for xpos. Otherwise, returns npos.
3
        Remarks: Uses traits::eq().
   size_type find_last_of(const charT* s, size_type pos, size_type n) const;
        Returns: find_last_of(basic_string<charT, traits, Allocator>(s,n), pos).
   size_type find_last_of(const charT* s, size_type pos = npos) const;
        Returns: find_last_of(basic_string<charT, traits, Allocator>(s), pos).
5
        Remarks: Uses traits::length().
6
   size_type find_last_of(charT c, size_type pos = npos) const;
7
        Returns: find_last_of(basic_string<charT, traits, Allocator>(1, c), pos).
   21.3.7.6 basic_string::find_first_not_of
                                                                                      [string::find.first.not.of]
   size_type
     find_first_not_of(const basic_string<charT,traits,Allocator>& str,
                        size_type pos = 0) const;
1
        Effects: Determines the lowest position xpos, if possible, such that both of the following conditions obtain:
          — pos <= xpos and xpos < size();</pre>
          — traits::eq(at(xpos), str.at(I)) for no element I of the string controlled by str.
        Returns: xpos if the function can determine such a value for xpos. Otherwise, returns npos.
2
3
        Remarks: Uses traits::eq().
   size type
     find_first_not_of(const charT* s, size_type pos, size_type n) const;
        Returns: find_first_not_of(basic_string<charT,traits,Allocator>(s,n),pos).
```

```
size_type find_first_not_of(const charT* s, size_type pos = 0) const;
        Returns: find_first_not_of(basic_string<charT,traits,Allocator>(s),pos).
5
        Remarks: Uses traits::length().
6
   size_type find_first_not_of(charT c, size_type pos = 0) const;
7
        Returns: find_first_not_of(basic_string<charT, traits, Allocator>(1,c),pos).
   21.3.7.7 basic_string::find_last_not_of
                                                                                     [string::find.last.not.of]
   size_type
     find_last_not_of(const basic_string<charT,traits,Allocator>& str,
                      size_type pos = npos) const;
        Effects: Determines the highest position xpos, if possible, such that both of the following conditions obtain:
          — xpos <= pos and xpos < size();</pre>
          — traits::eq(at(xpos), str.at(I)) for no element I of the string controlled by str.
2
        Returns: xpos if the function can determine such a value for xpos. Otherwise, returns npos.
        Remarks: Uses traits::eq().
3
   size_type find_last_not_of(const charT* s, size_type pos,
                               size_type n) const;
4
        Returns: find_last_not_of(basic_string<charT, traits, Allocator>(s,n), pos).
   size_type find_last_not_of(const charT* s, size_type pos = npos) const;
5
        Returns: find_last_not_of(basic_string<charT, traits, Allocator>(s), pos).
        Remarks: Uses traits::length().
6
   size_type find_last_not_of(charT c, size_type pos = npos) const;
        Returns: find_last_not_of(basic_string<charT, traits, Allocator>(1,c), pos).
7
   21.3.7.8 basic_string::substr
                                                                                             [string::substr]
   basic_string<charT,traits,Allocator>
     substr(size_type pos = 0, size_type n = npos) const;
1
        Requires: pos <= size()
        Throws: out_of_range if pos > size().
2
3
        Effects: Determines the effective length rlen of the string to copy as the smaller of n and size() - pos.
        Returns: basic_string<charT, traits, Allocator>(data()+pos, rlen).
4
```

21.3.7.9 basic_string::compare

[string::compare]

int compare(const basic_string<charT,traits,Allocator>& str) const

- Effects: Determines the effective length *rlen* of the strings to compare as the smallest of size() and str.size(). The function then compares the two strings by calling traits::compare(data(), str.data(), rlen).
- 2 *Returns:* the nonzero result if the result of the comparison is nonzero. Otherwise, returns a value as indicated in Table 66.

Table 66: compare() results

Condition		Return Value	
size()	<	str.size()	< 0
size()	==	str.size()	0
size()	>	str.size()	> 0

```
int compare(size_type pos1, size_type n1,
               const basic_string<charT,traits,Allocator>& str) const;
3
        Returns:
          basic_string<charT,traits,Allocator>(*this,pos1,n1).compare(str).
   int compare(size_type pos1, size_type n1,
               const basic_string<charT,traits,Allocator>& str,
               size_type pos2, size_type n2 ) const;
4
        Returns:
          basic_string<charT,traits,Allocator>(*this,pos1,n1).compare(
            basic_string<charT, traits, Allocator>(str,pos2,n2)).
   int compare(const charT *s) const;
5
        Returns: this->compare(basic_string<charT, traits, Allocator>(s)).
   int compare(size_type pos, size_type n1,
               const charT *s) const;
6
        Returns:
          basic_string<charT,traits,Allocator>(*this,pos,n1).compare(
            basic_string<charT,traits,Allocator>(s))
   int compare(size_type pos, size_type n1,
               const charT *s, size_type n2) const;
7
        Returns:
          basic_string<charT,traits,Allocator>(*this,pos,n1).compare(
            basic_string<charT,traits,Allocator>(s,n2))
```

21.3.8.1 operator+

```
21.3.8 basic_string non-member functions
```

[string.nonmembers]

[string::op+]

```
template < class charT, class traits, class Allocator>
     basic_string<charT,traits,Allocator>
      operator+(const basic_string<charT,traits,Allocator>& lhs,
                 const basic_string<charT,traits,Allocator>& rhs);
        Returns: basic_string<charT, traits, Allocator>(lhs).append(rhs)
   template<class charT, class traits, class Allocator>
     basic_string<charT,traits,Allocator>&&
       operator+(basic_string<charT,traits,Allocator>&& lhs,
                 const basic_string<charT,traits,Allocator>& rhs);
        Returns: lhs.append(rhs)
   template<class charT, class traits, class Allocator>
     basic_string<charT,traits,Allocator>&&
       operator+(const basic_string<charT,traits,Allocator>& lhs,
                 basic_string<charT,traits,Allocator>&& rhs);
3
        Returns: rhs.insert(0, lhs)
   template<class charT, class traits, class Allocator>
     basic_string<charT,traits,Allocator>&&
       operator+(basic_string<charT,traits,Allocator>&& lhs,
                 basic_string<charT,traits,Allocator>&& rhs);
        Returns: lhs.append(rhs) [Note: Or equivalently rhs.insert(0, lhs) — end note]
4
   template<class charT, class traits, class Allocator>
     basic_string<charT,traits,Allocator>
       operator+(const charT* lhs,
                 const basic_string<charT,traits,Allocator>& rhs);
        Returns: basic_string<charT,traits,Allocator>(lhs) + rhs.
5
6
        Remarks: Uses traits::length().
   template<class charT, class traits, class Allocator>
     basic_string<charT,traits,Allocator>&&
       operator+(const charT* lhs,
                 basic_string<charT,traits,Allocator>&& rhs);
7
        Returns: rhs.insert(0, lhs).
        Remarks: Uses traits::length().
8
   template<class charT, class traits, class Allocator>
     basic_string<charT,traits,Allocator>
       operator+(charT lhs,
                 const basic_string<charT,traits,Allocator>& rhs);
```

```
Returns: basic_string<charT,traits,Allocator>(1,lhs) + rhs.
   template<class charT, class traits, class Allocator>
      basic_string<charT,traits,Allocator>&&
        operator+(charT lhs,
                  basic_string<charT,traits,Allocator>&& rhs);
10
         Returns: rhs.insert(0, 1, 1hs).
   template < class charT, class traits, class Allocator>
     basic_string<charT,traits,Allocator>
        operator+(const basic_string<charT,traits,Allocator>& lhs,
                  const charT* rhs);
         Returns: lhs + basic_string<charT, traits, Allocator>(rhs).
11
         Remarks: Uses traits::length().
12
   template<class charT, class traits, class Allocator>
      basic_string<charT,traits,Allocator>&&
        operator+(basic_string<charT,traits,Allocator>&& lhs,
                  const charT* rhs);
13
         Returns: lhs.append(rhs).
         Remarks: Uses traits::length().
14
   template<class charT, class traits, class Allocator>
      basic_string<charT,traits,Allocator>
        operator+(const basic_string<charT,traits,Allocator>& lhs,
                  charT rhs);
15
         Returns: lhs + basic_string<charT, traits, Allocator>(1, rhs).
   template < class charT, class traits, class Allocator >
      basic_string<charT,traits,Allocator>&&
        operator+(basic_string<charT,traits,Allocator>&& lhs,
                  charT rhs);
16
         Returns: lhs.append(1, rhs).
   21.3.8.2 operator==
                                                                                        [string::operator==]
   template < class charT, class traits, class Allocator >
      bool operator == (const basic_string < charT, traits, Allocator > & lhs,
                      const basic_string<charT,traits,Allocator>& rhs);
1
         Returns: lhs.compare(rhs) == 0.
   template<class charT, class traits, class Allocator>
     bool operator==(const charT* lhs,
                      const basic_string<charT, traits, Allocator>& rhs);
```

```
2
        Returns: basic_string<charT, traits, Allocator>(lhs) == rhs.
   template<class charT, class traits, class Allocator>
     bool operator==(const basic_string<charT,traits,Allocator>& lhs,
                     const charT* rhs);
3
        Returns: lhs == basic_string<charT, traits, Allocator>(rhs).
        Remarks: Uses traits::length().
   21.3.8.3 operator!=
                                                                                             [string::op!=]
   template<class charT, class traits, class Allocator>
     bool operator!=(const basic_string<charT,traits,Allocator>& lhs,
                     const basic_string<charT,traits,Allocator>& rhs);
        Returns: !(lhs == rhs).
1
   template < class charT, class traits, class Allocator >
     bool operator!=(const charT* lhs,
                     const basic_string<charT,traits,Allocator>& rhs);
        Returns: basic_string<charT, traits, Allocator>(lhs) != rhs.
2
   template < class charT, class traits, class Allocator>
     bool operator!=(const basic_string<charT,traits,Allocator>& lhs,
                     const charT* rhs);
3
        Returns: lhs != basic_string<charT, traits, Allocator>(rhs).
        Remarks: Uses traits::length().
4
   21.3.8.4 operator<
                                                                                              [string::op<]
   template < class charT, class traits, class Allocator >
     bool operator< (const basic_string<charT,traits,Allocator>& lhs,
                     const basic_string<charT,traits,Allocator>& rhs);
        Returns: lhs.compare(rhs) < 0.
   template < class charT, class traits, class Allocator >
     bool operator< (const charT* lhs,
                     const basic_string<charT,traits,Allocator>& rhs);
        Returns: basic_string<charT,traits,Allocator>(lhs) < rhs.</pre>
2
   template < class charT, class traits, class Allocator >
     bool operator< (const basic_string<charT,traits,Allocator>& lhs,
                     const charT* rhs);
3
        Returns: lhs < basic_string<charT, traits, Allocator>(rhs).
```

21.3.8.5 operator>

[string::op>]

```
template<class charT, class traits, class Allocator>
     bool operator> (const basic_string<charT,traits,Allocator>& lhs,
                     const basic_string<charT,traits,Allocator>& rhs);
1
        Returns: lhs.compare(rhs) > 0.
   template < class charT, class traits, class Allocator >
     bool operator> (const charT* lhs,
                     const basic_string<charT, traits, Allocator>& rhs);
        Returns: basic_string<charT,traits,Allocator>(lhs) > rhs.
   template < class charT, class traits, class Allocator>
     bool operator> (const basic_string<charT,traits,Allocator>& lhs,
                     const charT* rhs);
        Returns: lhs > basic_string<charT,traits,Allocator>(rhs).
3
   21.3.8.6 operator<=
                                                                                             [string::op<=]
   template<class charT, class traits, class Allocator>
     bool operator<=(const basic_string<charT,traits,Allocator>& lhs,
                     const basic_string<charT, traits, Allocator>& rhs);
        Returns: lhs.compare(rhs) <= 0.
1
   template < class charT, class traits, class Allocator>
     bool operator<=(const charT* lhs,</pre>
                     const basic_string<charT,traits,Allocator>& rhs);
2
        Returns: basic_string<charT, traits, Allocator>(lhs) <= rhs.</pre>
   template < class charT, class traits, class Allocator>
     bool operator<=(const basic_string<charT,traits,Allocator>& lhs,
                     const charT* rhs);
3
        Returns: lhs <= basic_string<charT, traits, Allocator>(rhs).
   21.3.8.7 operator>=
                                                                                             [string::op>=]
   template<class charT, class traits, class Allocator>
     bool operator>=(const basic_string<charT,traits,Allocator>& lhs,
                     const basic_string<charT,traits,Allocator>& rhs);
        Returns: lhs.compare(rhs) >= 0.
   template<class charT, class traits, class Allocator>
     bool operator>=(const charT* lhs,
                     const basic_string<charT,traits,Allocator>& rhs);
```

```
2
        Returns: basic_string<charT, traits, Allocator>(lhs) >= rhs.
   template < class charT, class traits, class Allocator>
     bool operator>=(const basic_string<charT,traits,Allocator>& lhs,
                      const charT* rhs);
3
        Returns: lhs >= basic_string<charT, traits, Allocator>(rhs).
                                                                                                 [string.special]
   21.3.8.8 swap
     template<class charT, class traits, class Allocator>
        void swap(basic_string<charT,traits,Allocator>& lhs,
              basic_string<charT,traits,Allocator>& rhs);
     template < class charT, class traits, class Allocator>
        void swap(basic_string<charT,traits,Allocator>&& lhs,
               basic_string<charT,traits,Allocator>& rhs);
     template < class charT, class traits, class Allocator>
        void swap(basic_string<charT,traits,Allocator>& lhs,
               basic_string<charT,traits,Allocator>&& rhs);
        Effects: lhs.swap(rhs);
   21.3.8.9 Inserters and extractors
                                                                                                      [string.io]
   template < class charT, class traits, class Allocator>
     basic_istream<charT,traits>&
       operator>>(basic_istream<charT,traits>&& is,
                   basic_string<charT,traits,Allocator>& str);
        Effects: Behaves as a formatted input function (27.6.1.2.1). After constructing a sentry object, if the sentry
1
        converts to true, calls str.erase() and then extracts characters from is and appends them to str as if by
        calling str.append(1,c). If is.width() is greater than zero, the maximum number n of characters appended is
        is.width(); otherwise n is str.max_size(). Characters are extracted and appended until any of the following
        occurs:
          — n characters are stored:
          — end-of-file occurs on the input sequence;
          — isspace(c,is.getloc()) is true for the next available input character c.
        After the last character (if any) is extracted, is.width(0) is called and the sentry object k is destroyed.
2
3
        If the function extracts no characters, it calls is.setstate(ios::failbit), which may throw ios_base::
        failure (27.4.4.3).
        Returns: is
4
   template<class charT, class traits, class Allocator>
     \verb|basic_ostream<charT, traits>\&
```

operator << (basic_ostream < charT, traits > & os,

5

6

7

8

10

11

```
const basic_string<charT,traits,Allocator>& str);
template<class charT, class traits, class Allocator>
  basic_ostream<charT, traits>&
    operator << (basic_ostream < charT, traits > && os,
                const basic_string<charT,traits,Allocator>& str);
     Effects: Behaves as a formatted output function (27.6.2.6.1). After constructing a sentry object, if this object
     returns true when converted to a value of type bool, determines padding as described in 22.2.2.2, then inserts
     the resulting sequence of characters seq as if by calling os.rdbuf()->sputn(seq, n), where n is the larger of
     os.width() and str.size(); then calls os.width(0).
     Returns: os
template < class charT, class traits, class Allocator>
  basic_istream<charT,traits>&
    getline(basic_istream<charT,traits>&& is,
             basic_string<charT,traits,Allocator>& str,
             charT delim);
     Effects: Behaves as an unformatted input function (27.6.1.3), except that it does not affect the value returned
     by subsequent calls to basic_istream<>::gcount(). After constructing a sentry object, if the sentry con-
     verts to true, calls str.erase() and then extracts characters from is and appends them to str as if by calling
     str.append(1, c) until any of the following occurs:
       — end-of-file occurs on the input sequence (in which case, the getline function calls is.setstate(ios_-
          base::eofbit)).
       — traits::eq(c, delim) for the next available input character c (in which case, c is extracted but not
          appended) (27.4.4.3)
       — str.max_size() characters are stored (in which case, the function calls is.setstate(ios_base::fail-
          bit)) (27.4.4.3)
     The conditions are tested in the order shown. In any case, after the last character is extracted, the sentry object
     k is destroyed.
     If the function extracts no characters, it calls is.setstate(ios_base::failbit) which may throw ios_base
      ::failure(27.4.4.3).
     Returns: is.
template < class charT, class traits, class Allocator >
  basic_istream<charT,traits>&
    getline(basic_istream<charT,traits>&& is,
             basic_string<charT,traits,Allocator>& str)
     Returns: getline(is,str,is.widen('\n'))
21.4 Numeric Conversions
                                                                                           [string.conversions]
```

int stoi(const string& str, size_t *idx = 0, int base = 10);
long stol(const string& str, size_t *idx = 0, int base = 10);

21.4 Numeric Conversions Strings library 614

```
unsigned long stoul(const string& str, size_t *idx = 0, int base = 10);
long long stoll(const string& str, size_t *idx = 0, int base = 10);
unsigned long long stoull(const string& str, size_t *idx = 0, int base = 10);
```

Effects: the first two functions call strtol(str.c_str(), ptr, base), and the last three functions call strtoul(str.c_str(), ptr, base), strtoll(str.c_str(), ptr, base), and strtoull(str.c_str(), ptr, base), respectively. Each function returns the converted result, if any. The argument ptr designates a pointer to an object internal to the function that is used to determine what to store at *idx. If the function does not throw an exception and idx != 0, the function stores in *idx the index of the first unconverted element of str.

2 *Returns:* the converted result.

1

Throws: invalid_argument if strtol, strtoul, strtoll, or strtoull reports that no conversion could be performed. Throws out_of_range if the converted value is outside the range of representable values for the return type.

```
float stof(const string& str, size_t *idx = 0);
double stod(const string& str, size_t *idx = 0);
long double stold(const string& str, size_t *idx = 0);
```

- 4 Effects: the first two functions call strtod(str.c_str(), ptr) and the third function calls strtold(str.c_-str(), ptr). Each function returns the converted result, if any. The argument ptr designates a pointer to an object internal to the function that is used to determine what to store at *idx. If the function does not throw an exception and idx != 0, the function stores in *idx the index of the first unconverted element of str.
- 5 *Returns:* the converted result.
- 6 Throws: invalid_argument if strtod or strtold reports that no conversion could be performed. Throws out_of_range if strtod or strtold sets errno to ERANGE.

```
string to_string(long long val);
string to_string(unsigned long long val);
string to_string(long double val);
```

- *Returns:* each function returns a string object holding the character representation of the value of its argument that would be generated by calling sprintf(buf, fmt, val) with a format specifier of "%lld", "%llu", or "%Lf", respectively.
- 8 Throws: nothing

```
int stoi(const wstring& str, size_t *idx = 0, int base = 10);
long stol(const wstring& str, size_t *idx = 0, int base = 10);
unsigned long stoul(const wstring& str, size_t *idx = 0, int base = 10);
long long stoll(const wstring& str, size_t *idx = 0, int base = 10);
unsigned long long stoull(const wstring& str, size_t *idx = 0, int base = 10);
```

9 Effects: the first two functions call wcstol(str.c_str(), ptr, base), and the last three functions call wcstoul(str.c_str(), ptr, base), wcstoll(str.c_str(), ptr, base), and wcstoull(str.c_str(), ptr, base), respectively. Each function returns the converted result, if any. The argument ptr designates a pointer to an object internal to the function that is used to determine what to store at *idx. If the function does

not throw an exception and idx != 0, the function stores in *idx the index of the first unconverted element of str.

- 10 Returns: the converted result.
- Throws: invalid_argument if wcstol, wcstoul, wcstoll, or wcstoull reports that no conversion could be performed. Throws out_of_range if the converted value is outside the range of representable values for the return type.

```
float stof(const wstring& str, size_t *idx = 0);
double stod(const wstring& str, size_t *idx = 0);
long double stold(const wstring& str, size_t *idx = 0);
```

- Effects: the first two functions call wcstod(str.c_str(), ptr) and the third function calls wcstold(str.c_str(), ptr). Each function returns the converted result, if any. The argument ptr designates a pointer to an object internal to the function that is used to determine what to store at *idx. If the function does not throw an exception and idx != 0, the function stores in *idx the index of the first unconverted element of str.
- 13 Returns: the converted result.
- Throws: invalid_argument if wcstod or wcstold reports that no conversion could be performed. Throws out_of_range if wcstod or wcstold sets errno to ERANGE.

```
string to_wstring(long long val);
string to_wstring(unsigned long long val);
string to_wstring(long double val);
```

- Returns: each function returns a wstring object holding the character representation of the value of its argument that would be generated by calling wsprintf(buf, fmt, val) with a format specifier of L"%lld", L"%llu", or L"%Lf", respectively.
- 16 Throws: nothing

21.5 Null-terminated sequence utilities

[c.strings]

- 1 Tables 67,68, 69, 70,71. and 72 describe headers <cctype>, <cwctype>, <cstring>, <cwchar>, <cstdlib> (character conversions), and <cuchar>, respectively.
- The contents of these headers shall be the same as the Standard C Library headers <ctype.h>, <wctype.h>, <string.h>, <wchar.h>, and <stdlib.h> and the C Unicode TR header <uchar.h>, respectively, with the following modifications:
- 3 The headers shall not define the types char16_t, char32_t, and wchar_t (2.11).
- 4 The function signature strchr(const char*, int) shall be replaced by the two declarations:

both of which shall have the same behavior as the original declaration.

5 The function signature strpbrk(const char*, const char*) shall be replaced by the two declarations:

6 The function signature strrchr(const char*, int) shall be replaced by the two declarations:

both of which shall have the same behavior as the original declaration.

7 The function signature strstr(const char*, const char*) shall be replaced by the two declarations:

both of which shall have the same behavior as the original declaration.

8 The function signature memchr(const void*, int, size_t) shall be replaced by the two declarations:

```
const void* memchr(const void* s, int c, size_t n);
   void* memchr(   void* s, int c, size_t n);
```

both of which shall have the same behavior as the original declaration.

9 The function signature wcschr(const wchar_t*, wchar_t) shall be replaced by the two declarations:

```
const wchar_t* wcschr(const wchar_t* s, wchar_t c);
    wchar_t* wcschr( wchar_t* s, wchar_t c);
```

both of which shall have the same behavior as the original declaration.

10 The function signature wcspbrk(const wchar_t*, const wchar_t*) shall be replaced by the two declarations:

```
const wchar_t* wcspbrk(const wchar_t* s1, const wchar_t* s2);
     wchar_t* wcspbrk( wchar_t* s1, const wchar_t* s2);
```

both of which shall have the same behavior as the original declaration.

11 The function signature wcsrchr(const wchar_t*, wchar_t) shall be replaced by the two declarations:

both of which shall have the same behavior as the original declaration.

12 The function signature wcsstr(const wchar_t*, const wchar_t*) shall be replaced by the two declarations:

both of which shall have the same behavior as the original declaration.

13 The function signature wmemchr(const wwchar_t*, int, size_t) shall be replaced by the two declarations:

```
const wchar_t* wmemchr(const wchar_t* s, wchar_t c, size_t n);
    wchar_t* wmemchr( wchar_t* s, wchar_t c, size_t n);
```

both of which shall have the same behavior as the original declaration.

SEE ALSO: ISO C subclauses 7.3, 7.10.7, 7.10.8, and 7.11. Amendment 1 subclauses 4.4, 4.5, and 4.6.

Table 67: Header <cctype> synopsis

			<u> </u>	
Type	Name(s)			
Functions				
isalnum	isblank	isdigit	isprint	isupper
tolower	isalpha	isgraph	ispunct	isxdigit
toupper	iscntrl	islower	isspace	

Table 68: Header <cwctype> synopsis

Type	Name(s)				
Macro:	WEOF <cwctype></cwctype>				
Types:	wctrans_t	wctype_t	wint_t <c< th=""><th>wctype></th><th></th></c<>	wctype>	
Functions :					
iswalnum	iswcntrl	iswgraph	iswpunct	iswxdigit	towupper
iswalpha	iswctype	iswlower	iswspace	towctrans	wctrans
iswblank	iswdigit	iswprint	iswupper	towlower	wctype

Table 69: Header <cstring> synopsis

Tueste ey. Treuder (ex et 1116) synopsis				
Type	Name(s)			
Macro:	NULL <cstring></cstring>			
Type:	size_t <cstring></cstring>			
Functions				
memchr	strcat	strcspn	strncpy	strtok
memcmp	strchr	strerror	strpbrk	strxfrm
memcpy	strcmp	strlen	strrchr	
memmove	strcoll	strncat	$\operatorname{\mathtt{strspn}}$	
memset	strcpy	$\operatorname{strncmp}$	strstr	

Table 70: Header < cwchar > synopsis

Type		N	lame(s)		
Macros:	NULL <cwchar></cwchar>	WCHAR_MAX	WCHAR_MIN	WEOF <cwchar></cwchar>	
Types:	mbstate_t	wint_t <cwchar></cwchar>	size_t	tm	
Functions :					
btowc	mbrlen	vfwscanf	wcscpy	wcsspn	wcsxfrm
fgetwc	mbrtowc	vswscanf	wcscspn	wcsstr	wctob
fgetws	mbsinit	vswprintf	wcsftime	wcstod	wmemchr
fputwc	mbsrtowcs	vwprintf	wcslen	wcstof	wmemcmp
fputws	putwc	vwscanf	wcsncat	wcstok	wmemcpy
fwide	putwchar	wcrtomb	wcsncmp	wcstol	wmemmove
fwprintf	swprintf	wcscat	wcsncpy	wcstold	wmemset
fwscanf	swscanf	wcschr	wcspbrk	wcstoll	wprintf
getwc	ungetwc	wcscmp	wcsrchr	wcstoul	wscanf
getwchar	vfwprintf	wcscoll	wcsrtombs	wcstoull	

Table 71: Header <cstdlib> synopsis

Type		Name(s)	
Macros:	MB_CUR_MAX		
Functions	S:		
atof	mblen	strtof	strtoul
atoi	mbtowc	strtol	strtoull
atol	mbstowcs	strtold	wctomb
atoll	strtod	strtoll	wcstombs

Table 72: Header < cuchar > synopsis

Type	Name(s)		
Macros:	STDC_UTF_16	STDC_UTF_32	
Functions :	mbrtoc16	c16rtomb	
	mbrtoc32	c32rtomb	

Chapter 22 Localization library

[localization]

- This clause describes components that C++ programs may use to encapsulate (and therefore be more portable when confronting) cultural differences. The locale facility includes internationalization support for character classification and string collation, numeric, monetary, and date/time formatting and parsing, and message retrieval.
- The following subclauses describe components for locales themselves, the standard facets, and facilities from the ISO C library, as summarized in Table 73

Table 73: Localization library summary

Subclause	Header(s)
22.1 Locales	<locale></locale>
22.2 Standard locale Categories	
22.3 Standard code conversion facets	<codecvt></codecvt>
22.4 C library locales	<clocale></clocale>

22.1 Locales [locales]

Header <locale> synopsis

```
namespace std {
 // 22.1.1, locale:
 class locale;
 template <class Facet> const Facet& use_facet(const locale&);
 template <class Facet> bool
                                     has_facet(const locale&) throw();
 // 22.1.3, convenience interfaces:
 template <class charT> bool isspace (charT c, const locale& loc);
 template <class charT> bool isprint (charT c, const locale& loc);
 template <class charT> bool iscntrl (charT c, const locale& loc);
 template <class charT> bool isupper (charT c, const locale& loc);
 template <class charT> bool islower (charT c, const locale& loc);
 template <class charT> bool isalpha (charT c, const locale& loc);
 template <class charT> bool isdigit (charT c, const locale& loc);
 template <class charT> bool ispunct (charT c, const locale& loc);
 template <class charT> bool isxdigit(charT c, const locale& loc);
 template <class charT> bool isalnum (charT c, const locale& loc);
 template <class charT> bool isgraph (charT c, const locale& loc);
 template <class charT> charT toupper(charT c, const locale& loc);
```

```
template <class charT> charT tolower(charT c, const locale& loc);
template <class Codecvt, class Elem = wchar_t> class wstring_convert;
template <class Codecvt, class Elem = wchar_t,</pre>
   class Tr = std::char_traits<Elem\shr{} class wbuffer_convert;</pre>
// 22.2.1 and 22.2.1.3, ctype:
class ctype_base;
template <class charT> class ctype;
template <>
             class ctype<char>;
                                                        // specialization
template <class charT> class ctype_byname;
template <>
                       class ctype_byname<char>;
                                                        // specialization
class codecvt_base;
template <class internT, class externT, class stateT> class codecvt;
template <class internT, class externT, class stateT> class codecvt_byname;
// 22.2.2 and 22.2.3, numeric:
template <class charT, class InputIterator> class num_get;
template <class charT, class OutputIterator> class num_put;
template <class charT> class numpunct;
template <class charT> class numpunct_byname;
// 22.2.4, collation:
template <class charT> class collate;
template <class charT> class collate_byname;
// 22.2.5, date and time:
class time_base;
template <class charT, class InputIterator> class time_get;
template <class charT, class InputIterator> class time_get_byname;
template <class charT, class OutputIterator> class time_put;
template <class charT, class OutputIterator> class time_put_byname;
// 22.2.6, money:
class money_base;
template <class charT, class InputIterator> class money_get;
template <class charT, class OutputIterator> class money_put;
template <class charT, bool Intl> class moneypunct;
template <class charT, bool Intl> class moneypunct_byname;
// 22.2.7, message retrieval:
class messages_base;
template <class charT> class messages;
template <class charT> class messages_byname;
```

2 The header <locale> defines classes and declares functions that encapsulate and manipulate the information peculiar

to a locale. 232)

}

```
22.1.1 Class locale
                                                                                                  [locale]
 namespace std {
   class locale {
    public:
      // types:
      class facet;
      class id;
      typedef int category;
      static const category
                              // values assigned here are for exposition only
       none
                = 0,
        collate = 0x010, ctype
                                    = 0x020,
        monetary = 0x040, numeric = 0x080,
                 = 0x100, messages = 0x200,
        all = collate | ctype | monetary | numeric | time | messages;
      // construct/copy/destroy:
      locale() throw();
      locale(const locale& other) throw();
      explicit locale(const char* std_name);
      explicit locale(const string& std_name);
      locale(const locale& other, const char* std_name, category);
      locale(const locale& other, const string& std_name, category);
      template <class Facet> locale(const locale& other, Facet* f);
      locale(const locale& other, const locale& one, category);
     ~locale() throw();
                                   // non-virtual
      const locale& operator=(const locale& other) throw();
      template <class Facet> locale combine(const locale& other) const;
      // locale operations:
      basic_string<char>
                                           name() const;
      bool operator==(const locale& other) const;
      bool operator!=(const locale& other) const;
      template <class charT, class Traits, class Allocator>
        bool operator()(const basic_string<charT,Traits,Allocator>& s1,
                        const basic_string<charT,Traits,Allocator>& s2) const;
      // global locale objects:
                   locale global(const locale&);
      static const locale& classic();
   };
```

1 Class locale implements a type-safe polymorphic set of facets, indexed by facet *type*. In other words, a facet has a dual role: in one sense, it's just a class interface; at the same time, it's an index into a locale's set of facets.

 $^{^{232)}}$ In this subclause, the type name struct $\,$ tm is an incomplete type that is defined in <ctime>.

2 Access to the facets of a locale is via two function templates, use_facet<> and has_facet<>.

3 [Example: An iostream operator<< might be implemented as: 233)

— end example]

- In the call to use_facet<Facet>(loc), the type argument chooses a facet, making available all members of the named type. If Facet is not present in a locale, it throws the standard exception bad_cast. A C++ program can check if a locale implements a particular facet with the function template has_facet<Facet>(). User-defined facets may be installed in a locale, and used identically as may standard facets (22.2.8).
- 5 [Note: All locale semantics are accessed via use_facet<> and has_facet<>, except that:
 - A member operator template operator()(basic_string<C,T,A>&, basic_string<C,T,A>&) is provided so that a locale may be used as a predicate argument to the standard collections, to collate strings.
 - Convenient global interfaces are provided for traditional ctype functions such as isdigit() and isspace(), so that given a locale object loc a C++ program can call isspace(c,loc). (This eases upgrading existing extractors (27.6.1.2).) end note]
- Once a facet reference is obtained from a locale object by calling use_facet<>, that reference remains usable, and the results from member functions of it may be cached and re-used, as long as some locale object refers to that facet.
- 7 In successive calls to a locale facet member function on a facet object installed in the same locale, the returned result shall be identical.
- A locale constructed from a name string (such as "POSIX"), or from parts of two named locales, has a name; all others do not. Named locales may be compared for equality; an unnamed locale is equal only to (copies of) itself. For an unnamed locale, locale::name() returns the string "*".

22.1.1.1 locale **types**

[locale.types]

22.1.1.1.1 Type locale::category

[locale.category]

typedef int category;

²³³⁾ Notice that, in the call to put, the stream is implicitly converted to an ostreambuf_iterator<charT, traits>.

1 Valid category values include the locale member bitmask elements collate, ctype, monetary, numeric, time, and messages, each of which represents a single locale category. In addition, locale member bitmask constant none is defined as zero and represents no category. And locale member bitmask constant all is defined such that the expression

```
(collate | ctype | monetary | numeric | time | messages | all) == all
```

is true, and represents the union of all categories. Further, the expression (X | Y), where X and Y each represent a single category, represents the union of the two categories.

2 locale member functions expecting a category argument require one of the category values defined above, or the union of two or more such values. Such a category value identifies a set of locale categories. Each locale category, in turn, identifies a set of locale facets, including at least those shown in Table 74:

Table 74: Locale Category Facets

Category	Includes Facets
collate	collate <char>, collate<wchar_t></wchar_t></char>
ctype	ctype <char>, ctype<wchar_t></wchar_t></char>
	<pre>codecvt<char,char,mbstate_t></char,char,mbstate_t></pre>
	<pre>codecvt<char16_t,char,mbstate_t></char16_t,char,mbstate_t></pre>
	<pre>codecvt<char32_t,char,mbstate_t></char32_t,char,mbstate_t></pre>
	<pre>codecvt<wchar_t,char,mbstate_t></wchar_t,char,mbstate_t></pre>
monetary	<pre>moneypunct<char>, moneypunct<wchar_t></wchar_t></char></pre>
	<pre>moneypunct<char,true>, moneypunct<wchar_t,true></wchar_t,true></char,true></pre>
	<pre>money_get<char>, money_get<wchar_t></wchar_t></char></pre>
	<pre>money_put<char>, money_put<wchar_t></wchar_t></char></pre>
numeric	numpunct <char>, numpunct<wchar_t></wchar_t></char>
	<pre>num_get<char>, num_get<wchar_t></wchar_t></char></pre>
	<pre>num_put<char>, num_put<wchar_t></wchar_t></char></pre>
time	time_get <char>, time_get<wchar_t></wchar_t></char>
	time_put <char>, time_put<wchar_t></wchar_t></char>
messages	messages <char>, messages<wchar_t></wchar_t></char>

- For any locale loc either constructed, or returned by locale::classic(), and any facet Facet shown in Table 74, has_facet<Facet>(loc) is true. Each locale member function which takes a locale::category argument operates on the corresponding set of facets.
- 4 An implementation is required to provide those specializations for facet templates identified as members of a category, and for those shown in Table 75:
- 5 The provided implementation of members of facets num_get<charT> and num_put<charT> calls use_facet <F> (1) only for facet F of types numpunct<charT> and ctype<charT>, and for locale 1 the value obtained by calling member getloc() on the ios_base& argument to these functions.
- 6 In declarations of facets, a template formal parameter with name InputIterator or OutputIterator indicates the set of all possible specializations on parameters that satisfy the requirements of an Input Iterator or an Output Iterator, respectively (24.1). A template formal parameter with name C represents the set of all possible specializations on a

Table 75: Required Specializations

Category	Includes Facets
collate	collate_byname <char>, collate_byname<wchar_t></wchar_t></char>
ctype	ctype_byname <char>, ctype_byname<wchar_t></wchar_t></char>
	<pre>codecvt_byname<char,char,mbstate_t></char,char,mbstate_t></pre>
	<pre>codecvt_byname<char16_t,char,mbstate_t></char16_t,char,mbstate_t></pre>
	<pre>codecvt_byname<char32_t,char,mbstate_t></char32_t,char,mbstate_t></pre>
	<pre>codecvt_byname<wchar_t,char,mbstate_t></wchar_t,char,mbstate_t></pre>
monetary	<pre>moneypunct_byname<char,international></char,international></pre>
	<pre>moneypunct_byname<wchar_t,international></wchar_t,international></pre>
	<pre>money_get<c,inputiterator></c,inputiterator></pre>
	<pre>money_put<c,outputiterator></c,outputiterator></pre>
numeric	<pre>numpunct_byname<char>, numpunct_byname<wchar_t></wchar_t></char></pre>
	<pre>num_get<c,inputiterator>, num_put<c,outputiterator></c,outputiterator></c,inputiterator></pre>
time	time_get <char,inputiterator></char,inputiterator>
	time_get_byname <char,inputiterator></char,inputiterator>
	time_get <wchar_t,inputiterator></wchar_t,inputiterator>
	time_get_byname <wchar_t,inputiterator></wchar_t,inputiterator>
	time_put <char,outputiterator></char,outputiterator>
	<pre>time_put_byname<char,outputiterator></char,outputiterator></pre>
	time_put <wchar_t,outputiterator></wchar_t,outputiterator>
	time_put_byname <wchar_t,outputiterator></wchar_t,outputiterator>

parameter that satisfies the requirements for a character on which any of the iostream components can be instantiated. A template formal parameter with name International represents the set of all possible specializations on a bool parameter.

22.1.1.1.2 Class locale::facet

[locale.facet]

```
namespace std {
  class locale::facet {
  protected:
    explicit facet(size_t refs = 0);
    virtual ~facet();
    facet(const facet&) = delete;
    void operator=(const facet&) = delete;
};
}
```

- Template parameters in this clause which are required to be facets are those named Facet in declarations. A program that passes a type that is *not* a facet, or a type that refers to a volatile-qualified facet, as an (explicit or deduced) template parameter to a locale function expecting a facet, is ill-formed. A const-qualified facet is a valid template argument to any locale function that expects a Facet template parameter.
- 2 The refs argument to the constructor is used for lifetime management.
 - For refs == 0, the implementation performs delete static_cast<locale::facet*>(f) (where f is a pointer to the facet) when the last locale object containing the facet is destroyed; for refs == 1, the implementation never destroys the facet.
- 3 Constructors of all facets defined in this clause take such an argument and pass it along to their facet base class constructor. All one-argument constructors defined in this clause are *explicit*, preventing their participation in automatic conversions.
- For some standard facets a standard "..._byname" class, derived from it, implements the virtual function semantics equivalent to that facet of the locale constructed by locale(const char*) with the same name. Each such facet provides a constructor that takes a const char* argument, which names the locale, and a refs argument, which is passed to the base class constructor. Each such facet also provides a constructor that takes a string argument str and a refs argument, which has the same effect as calling the first constructor with the two arguments str.c_str() and refs. If there is no "..._byname" version of a facet, the base class implements named locale semantics itself by reference to other facets.

22.1.1.1.3 Class locale::id

[locale.id]

```
namespace std {
  class locale::id {
  public:
    id();
    void operator=(const id&) = delete;
    id(const id&) = delete;
};
}
```

The class locale::id provides identification of a locale facet interface, used as an index for lookup and to encapsulate initialization.

[Note: Because facets are used by iostreams, potentially while static constructors are running, their initialization cannot depend on programmed static initialization. One initialization strategy is for locale to initialize each facet's id member the first time an instance of the facet is installed into a locale. This depends only on static storage being zero before constructors run (3.6.2). — end note]

22.1.1.2 locale constructors and destructor

[locale.cons]

```
locale() throw();
         Default constructor: a snapshot of the current global locale.
1
2
         Effects: Constructs a copy of the argument last passed to locale::global(locale&), if it has been called;
         else, the resulting facets have virtual function semantics identical to those of locale::classic(). [Note:
         This constructor is commonly used as the default value for arguments of functions that take a const locale&
         argument. — end note ]
   locale(const locale& other) throw();
3
         Effects: Constructs a locale which is a copy of other.
   const locale& operator=(const locale& other) throw();
         Effects: Creates a copy of other, replacing the current value.
4
         Returns: *this
   explicit locale(const char* std_name);
         Effects: Constructs a locale using standard C locale names, e.g. "POSIX". The resulting locale implements
6
         semantics defined to be associated with that name.
7
         Throws: runtime_error if the argument is not valid, or is null.
         Remarks: The set of valid string argument values is "C", "", and any implementation-defined values.
8
   explicit locale(const string& std_name);
         Effects: The same as locale(std_name.c_str()).
9
   locale(const locale& other, const char* std_name, category);
         Effects: Constructs a locale as a copy of other except for the facets identified by the category argument, which
10
         instead implement the same semantics as locale(std_name).
```

Throws: runtime_error if the argument is not valid, or is null.

Remarks: The locale has a name if and only if other has a name.

locale(const locale& other, const string& std_name, category cat);

Effects: The same as locale(other, std_name.c_str(), cat).

template <class Facet> locale(const locale& other, Facet* f);

11 12

13

- *Effects:* Constructs a locale incorporating all facets from the first argument except that of type Facet, and installs the second argument as the remaining facet. If f is null, the resulting object is a copy of other.
- 15 *Remarks:* The resulting locale has no name.

```
locale(const locale& other, const locale& one, category cats);
```

- *Effects:* Constructs a locale incorporating all facets from the first argument except those that implement cats, which are instead incorporated from the second argument.
- 17 Remarks: The resulting locale has a name if and only if the first two arguments have names.

```
~locale() throw();
```

A non-virtual destructor that throws no exceptions.

22.1.1.3 locale members [locale.members]

template <class Facet> locale combine(const locale& other) const;

- 1 *Effects:* Constructs a locale incorporating all facets from *this except for that one facet of other that is identified by Facet.
- 2 *Returns:* The newly created locale.
- 3 Throws: runtime_error if has_facet<Facet>(other) is false.
- 4 *Remarks:* The resulting locale has no name.

```
basic_string<char> name() const;
```

Returns: The name of *this, if it has one; otherwise, the string "*". If *this has a name, then locale(name(). c_str()) is equivalent to *this. Details of the contents of the resulting string are otherwise implementation-defined.

22.1.1.4 locale operators

1

[locale.operators]

```
bool operator==(const locale& other) const;
```

Returns: true if both arguments are the same locale, or one is a copy of the other, or each has a name and the names are identical; false otherwise.

```
bool operator!=(const locale& other) const;
```

2 Returns: The result of the expression: !(*this == other).

3 Effects: Compares two strings according to the collate<charT> facet.

4 *Remarks:* This member operator template (and therefore locale itself) satisfies requirements for a comparator predicate template argument (clause 25) applied to strings.

```
5 Returns: The result of the following expression:
```

```
use_facet< collate<charT> >(*this).compare
(s1.data(), s1.data()+s1.size(), s2.data(), s2.data()+s2.size()) < 0;</pre>
```

[*Example*: A vector of strings v can be collated according to collation rules in locale loc simply by (25.3.1, 23.2.6):

```
std::sort(v.begin(), v.end(), loc);

—end example]
```

22.1.1.5 locale static members

[locale.statics]

```
static locale global(const locale& loc);
```

- Sets the global locale to its argument.
- 2 *Effects:* Causes future calls to the constructor locale() to return a copy of the argument. If the argument has a name, does

```
std::setlocale(LC_ALL, loc.name().c_str());
```

otherwise, the effect on the C locale, if any, is implementation-defined. No library function other than locale:: global() shall affect the value returned by locale().

3 Returns: The previous value of locale().

```
static const locale& classic();
```

- 4 The "C" locale.
- 5 Returns: A locale that implements the classic "C" locale semantics, equivalent to the value locale("C").
- 6 Remarks: This locale, its facets, and their member functions, do not change with time.

22.1.2 locale globals

[locale.global.templates]

```
template <class Facet> const Facet& use_facet(const locale& loc);
```

- 1 Requires: Facet is a facet class whose definition contains the public static member id as defined in 22.1.1.1.2.
- 2 *Returns:* a reference to the corresponding facet of loc, if present.
- 3 Throws: bad_cast if has_facet<Facet>(loc) is false.
- 4 Remarks: The reference returned remains valid at least as long as any copy of loc exists.

```
template <class Facet> bool has_facet(const locale& loc) throw();
```

5 Returns: true if the facet requested is present in loc; otherwise false.

22.1.3 Convenience interfaces

[locale.convenience]

22.1.3.1 Character classification

[classification]

```
template <class charT> bool isspace (charT c, const locale& loc);
template <class charT> bool isprint (charT c, const locale& loc);
template <class charT> bool iscntrl (charT c, const locale& loc);
template <class charT> bool isupper (charT c, const locale& loc);
template <class charT> bool islower (charT c, const locale& loc);
template <class charT> bool isalpha (charT c, const locale& loc);
template <class charT> bool isdigit (charT c, const locale& loc);
template <class charT> bool isquinct (charT c, const locale& loc);
template <class charT> bool ispunct (charT c, const locale& loc);
template <class charT> bool isxdigit(charT c, const locale& loc);
template <class charT> bool isalnum (charT c, const locale& loc);
template <class charT> bool isgraph (charT c, const locale& loc);
```

1 Each of these functions isF returns the result of the expression:

```
use_facet< ctype<charT> >(loc).is(ctype_base::F, c)
```

where F is the ctype_base::mask value corresponding to that function (22.2.1). (234)

22.1.3.2 Conversions

[conversions]

22.1.3.2.1 Character conversions

[conversions.character]

```
template <class charT> charT toupper(charT c, const locale& loc);
    Returns: use_facet<ctype<charT> >(loc).toupper(c).

template <class charT> charT tolower(charT c, const locale& loc);
    Returns: use_facet<ctype<charT> >(loc).tolower(c).
```

22.1.3.2.2 string conversions

[conversions.string]

Class template wstring_convert performs conversions between a wide string and a byte string. It lets you specify a code conversion facet (like class template codecvt) to perform the conversions, without affecting any streams or locales. [Example: Say, for example, you have a code conversion facet called codecvt_utf8 that you want to use to output to cout a UTF-8 multibyte sequence corresponding to a wide string, but you don't want to alter the locale for cout. You can write something like:

```
wstring_convert<codecvt_utf8<wchar_t>> myconv;
std::string mbstring = myconv.to_bytes(L"Hello\n");
std::cout << mbstring;

— end example]</pre>
```

Class template wstring_convert synopsis

²³⁴⁾ When used in a loop, it is faster to cache the ctype<> facet and use it directly, or use the vector form of ctype<>::is.

```
namespace std {
template < class Codecvt, class Elem = wchar_t> class wstring_convert {
 public:
    typedef std::basic_string<char> byte_string;
    typedef std::basic_string<Elem> wide_string;
    typedef typename Codecvt::state_type state_type;
    typedef typename wide_string::traits_type::int_type int_type;
    wstring_convert(Codecvt *pcvt = new Codecvt);
    wstring_convert(Codecvt *pcvt, state_type state);
    wstring_convert(const byte_string& byte_err,
                    const wide_string& wide_err = wide_string());
    ~wstring_convert();
    wide_string from_bytes(char byte);
    wide_string from_bytes(const char *ptr);
    wide_string from_bytes(const byte_string& str);
   wide_string from_bytes(const char *first, const char *last);
   byte_string to_bytes(Elem wchar);
   byte_string to_bytes(const _Elem *wptr);
   byte_string to_bytes(const wide_string& wstr);
   byte_string to_bytes(const Elem *first, const Elem *last);
   size_t converted() const;
   state_type state() const;
 private:
   byte_string byte_err_string;
                                     // exposition only
    wide_string wide_err_string;
                                    // exposition only
   Codecvt *cvtptr;
                                    // exposition only
   state_type cvtstate;
                                    // exposition only
   size_t cvtcount;
                                     // exposition only
 };
}
```

- The class template describes an object that controls conversions between wide string objects of class std::basic_string<Elem> and byte string objects of class std::basic_string<char> (also known as std::string). The class template defines the types wide_string and byte_string as synonyms for these two types. Conversion between a sequence of Elem values (stored in a wide_string object) and multibyte sequences (stored in a byte_string object) is performed by an object of class Codecvt<Elem, char, std::mbstate_t>, which meets the requirements of the standard code-conversion facet std::codecvt<Elem, char, std::mbstate_t>.
- 4 An object of this class template stores:
 - byte_err_string a byte string to display on errors
 - wide_err_string a wide string to display on errors
 - cvtptr a pointer to the allocated conversion object (which is freed when the wstring_convert object is destroyed)

7 Effects: The first member function shall convert the single-element sequence byte to a wide string. The second member function shall convert the nul-terminated sequence beginning at ptr to a wide string. The third member function shall convert the sequence stored in str to a wide string. The fourth member function shall convert the sequence defined by the range [first,last) to a wide string.

8 In all cases:

12

- If the cvtstate object was not constructed with an explicit value, it shall be set to its default value (the initial conversion state) before the conversion begins. Otherwise it shall be left unchanged.
- The number of input elements successfully converted shall be stored in cvtcount.
- *Returns:* If no conversion error occurs, the member function shall return the converted wide string. Otherwise, if the object was constructed with a wide-error string, the member function shall return the wide-error string. Otherwise, the member function throws an object of class std::range_error.

Effects: The first member function shall convert the single-element sequence wchar to a byte string. The second member function shall convert the nul-terminated sequence beginning at wptr to a byte string. The third member function shall convert the sequence stored in wstr to a byte string. The fourth member function shall convert the sequence defined by the range [first,last) to a byte string.

In all cases:

16

17

- If the cvtstate object was not constructed with an explicit value, it shall be set to its default value (the initial conversion state) before the conversion begins. Otherwise it shall be left unchanged.
- The number of input elements successfully converted shall be stored in cvtcount.

Returns: If no conversion error occurs, the member function shall return the converted byte string. Otherwise, if the object was constructed with a byte-error string, the member function shall return the byte-error string. Otherwise, the member function shall throw an object of class std::range_error.

```
typedef std::basic_string<Elem> wide_string;
```

The type shall be a synonym for std::basic_string<Elem>.

Effects: The first constuctor shall store pcvt in cvtptr and default values in cvtstate, byte_err_string, and wide_err_string. The second constructor shall store pcvt in cvtptr, state in cvtstate, and default values in byte_err_string and wide_err_string; moreover the stored state shall be retained between calls to from_bytes and to_bytes. The third constructor shall store new Codecvt in cvtptr, state_type() in cvtstate, byte_err in byte_err_string, and wide_err in wide_err_string.

\tilde{}wstring_convert();

Effects: The destructor shall delete cvtptr.

22.1.3.2.3 Buffer conversions

[conversions.buffer]

- 1 Class template wbuffer_convert looks like a wide stream buffer, but performs all its I/O through an underlying byte stream buffer that you specify when you construct it. Like class template wstring_convert, it lets you specify a code conversion facet to perform the conversions, without affecting any streams or locales.
- 2 Class template wbuffer_convert synopsis

633 Localization library

- The class template describes a stream buffer that controls the transmission of elements of type Elem, whose character traits are described by the class Tr, to and from a byte stream buffer of type std::streambuf. Conversion between a sequence of Elem values and multibyte sequences is performed by an object of class Codecvt<Elem, char, std::mbstate_t>, which shall meet the requirements of the standard code-conversion facet std::codecvt<Elem, char, std::mbstate_t>.
- 4 An object of this class template stores:
 - bufptr a pointer to its underlying byte stream buffer
 - cvtptr a pointer to the allocated conversion object (which is freed when the wbuffer_convert object is destroyed)
 - cvtstate a conversion state object

Effects: The constructor constructs a stream buffer object, initializes bufptr to bytebuf, initializes cvtptr to pcvt, and initializes cvtstate to state.

```
\tilde{}wbuffer_convert();
```

10

11

Effects: The destructor shall delete cvtptr.

22.2 Standard locale categories

[locale.categories]

- Each of the standard categories includes a family of facets. Some of these implement formatting or parsing of a datum, for use by standard or users' iostream operators << and >>, as members put() and get(), respectively. Each such member function takes an ios_base& argument whose members flags(), precision(), and width(), specify the format of the corresponding datum. (27.4.2). Those functions which need to use other facets call its member getloc() to retrieve the locale imbued there. Formatting facets use the character argument fill to fill out the specified width where necessary.
- 2 The put() members make no provision for error reporting. (Any failures of the OutputIterator argument must be extracted from the returned iterator.) The get() members take an ios_base::iostate& argument whose value they ignore, but set to ios_base::failbit in case of a parse error.

22.2.1 The ctype category

[category.ctype]

```
namespace std {
  class ctype_base {
  public:
    typedef T mask;
    // numeric values are for exposition only.
    static const mask space = 1 << 0;
    static const mask print = 1 << 1;</pre>
    static const mask cntrl = 1 << 2;</pre>
    static const mask upper = 1 << 3;
    static const mask lower = 1 << 4;
    static const mask alpha = 1 << 5;
    static const mask digit = 1 << 6;
    static const mask punct = 1 << 7;
    static const mask xdigit = 1 << 8;</pre>
    static const mask alnum = alpha | digit;
    static const mask graph = alnum | punct;
  };
}
```

The type mask is a bitmask type (17.3.2.1.2).

22.2.1.1 Class template ctype

[locale.ctype]

```
namespace std {
 template <class charT>
  class ctype : public locale::facet, public ctype_base {
  public:
    typedef charT char_type;
    explicit ctype(size_t refs = 0);
                 is(mask m, charT c) const;
    const charT* is(const charT* low, const charT* high, mask* vec) const;
    const charT* scan_is(mask m,
                         const charT* low, const charT* high) const;
```

```
const charT* scan_not(mask m,
                       const charT* low, const charT* high) const;
   charT
               toupper(charT c) const;
   const charT* toupper(charT* low, const charT* high) const;
               tolower(charT c) const;
   const charT* tolower(charT* low, const charT* high) const;
   charT
               widen(char c) const;
   const char* widen(const char* low, const char* high, charT* to) const;
               narrow(charT c, char dfault) const;
   const charT* narrow(const charT* low, const charT*, char dfault,
                     char* to) const;
   static locale::id id;
 protected:
   ctype();
   virtual bool
                      do_is(mask m, charT c) const;
   virtual const charT* do_is(const charT* low, const charT* high,
                           mask* vec) const;
   virtual const charT* do_scan_is(mask m,
                                const charT* low, const charT* high) const;
   virtual const charT* do_scan_not(mask m,
                                 const charT* low, const charT* high) const;
   virtual const charT* do_toupper(charT* low, const charT* high) const;
   virtual const charT* do_tolower(charT* low, const charT* high) const;
   virtual const char* do_widen(const char* low, const char* high,
                              charT* dest) const;
   virtual char do_narrow(charT, char dfault) const;
   virtual const charT* do_narrow(const charT* low, const charT* high,
                               char dfault, char* dest) const;
 };
}
```

- 1 Class ctype encapsulates the C library <cctype> features. istream members are required to use ctype<> for character classing during input parsing.
- The specializations required in Table 74 (22.1.1.1.1), namely ctype<char> and ctype<wchar_t>, implement character classing appropriate to the implementation's native character set.

22.2.1.1.1 ctype **members**

[locale.ctype.members]

```
const charT* scan_is(mask m,
                        const charT* low, const charT* high) const;
        Returns: do_scan_is(m,low,high)
2
   const charT* scan_not(mask m,
                         const charT* low, const charT* high) const;
        Returns: do_scan_not(m,low,high)
3
   charT
                toupper(charT) const;
   const charT* toupper(charT* low, const charT* high) const;
        Returns: do_toupper(c) or do_toupper(low,high)
                tolower(charT c) const;
   charT
   const charT* tolower(charT* low, const charT* high) const;
        Returns: do_tolower(c) or do_tolower(low,high)
   charT
               widen(char c) const;
   const char* widen(const char* low, const char* high, charT* to) const;
        Returns: do_widen(c) or do_widen(low,high,to)
   char
                narrow(charT c, char dfault) const;
   const charT* narrow(const charT* low, const charT*, char dfault,
                       char* to) const;
        Returns: do_narrow(c,dfault) or do_narrow(low,high,dfault,to)
7
   22.2.1.1.2 ctype virtual functions
```

[locale.ctype.virtuals]

```
bool
             do_is(mask m, charT c) const;
const charT* do_is(const charT* low, const charT* high,
                   mask* vec) const;
```

- Effects: Classifies a character or sequence of characters. For each argument character, identifies a value M of 1 type ctype_base::mask. The second form identifies a value M of type ctype_base::mask for each *p where (low<=p && p<high), and places it into vec[p-low].
- Returns: The first form returns the result of the expression (M & m) != 0; i.e., true if the character has the 2 characteristics specified. The second form returns high.

```
const charT* do_scan_is(mask m,
                       const charT* low, const charT* high) const;
```

- 3 Effects: Locates a character in a buffer that conforms to a classification m.
- Returns: The smallest pointer p in the range [low, high) such that is(m,*p) would return true; otherwise, 4 returns high.

```
const charT* do_scan_not(mask m,
```

11

12

```
const charT* low, const charT* high) const;
```

- 5 Effects: Locates a character in a buffer that fails to conform to a classification m.
- Returns: The smallest pointer p, if any, in the range [low,high) such that is(m,*p) would return false; otherwise, returns high.

```
charT do_toupper(charT c) const;
const charT* do_toupper(charT* low, const charT* high) const;
```

- 7 *Effects:* Converts a character or characters to upper case. The second form replaces each character *p in the range [low,high) for which a corresponding upper-case character exists, with that character.
- 8 *Returns:* The first form returns the corresponding upper-case character if it is known to exist, or its argument if not. The second form returns high.

- 9 *Effects:* Converts a character or characters to lower case. The second form replaces each character *p in the range [low,high) and for which a corresponding lower-case character exists, with that character.
- *Returns:* The first form returns the corresponding lower-case character if it is known to exist, or its argument if not. The second form returns high.

Effects: Applies the simplest reasonable transformation from a char value or sequence of char values to the corresponding charT value or values.²³⁵⁾ The only characters for which unique transformations are required are those in the basic source character set (2.2).

For any named ctype category with a ctype<charT> facet ctc and valid ctype_base::mask value M, (ctc. is(M, c) || !is(M, do_widen(c))) is true. (236)

The second form transforms each character *p in the range [low,high), placing the result in dest[p-low].

Returns: The first form returns the transformed value. The second form returns high.

Effects: Applies the simplest reasonable transformation from a charT value or sequence of charT values to the corresponding char value or values.

For any character c in the basic source character set(2.2) the transformation is such that

```
do_widen(do_narrow(c,0)) == c
```

For any named ctype category with a ctype<char> facet ctc however, and ctype_base::mask value M,

²³⁵⁾ The char argument of do_widen is intended to accept values derived from character literals for conversion to the locale's encoding.

²³⁶⁾ In other words, the transformed character is not a member of any character classification that c is not also a member of.

```
(is(M,c) || !ctc.is(M, do_narrow(c,dfault)) )
```

is true (unless do_narrow returns dfault). In addition, for any digit character c, the expression (do_narrow(c, dfault) - '0') evaluates to the digit value of the character. The second form transforms each character *p in the range [low,high), placing the result (or dfault if no simple transformation is readily available) in dest[p-low].

Returns: The first form returns the transformed value; or dfault if no mapping is readily available. The second form returns high.

22.2.1.2 Class template ctype_byname

14

[locale.ctype.byname]

```
namespace std {
  template <class charT>
  class ctype_byname : public ctype<charT> {
  public:
    typedef typename ctype<charT>::mask mask;
    explicit ctype_byname(const char*, size_t refs = 0);
    explicit ctype_byname(const string&, size_t refs = 0);
  protected:
    ~ctype_byname();
  };
}
```

22.2.1.3 ctype specializations

[facet.ctype.special]

```
namespace std {
  template <> class ctype<char>
    : public locale::facet, public ctype_base {
    typedef char char_type;
    explicit ctype(const mask* tab = 0, bool del = false,
                   size_t refs = 0);
    bool is(mask m, char c) const;
    const char* is(const char* low, const char* high, mask* vec) const;
    const char* scan_is (mask m,
                         const char* low, const char* high) const;
    const char* scan not(mask m.
                         const char* low, const char* high) const;
    char
                toupper(char c) const;
    const char* toupper(char* low, const char* high) const;
    char
                tolower(char c) const;
    const char* tolower(char* low, const char* high) const;
    char widen(char c) const;
    const char* widen(const char* low, const char* high, char* to) const;
```

```
char narrow(char c, char dfault) const;
  const char* narrow(const char* low, const char* high, char dfault,
                     char* to) const;
  static locale::id id;
  static const size_t table_size = implementation-defined;
protected:
  const mask* table() const throw();
  static const mask* classic_table() throw();
protected:
  ctype();
  virtual char
                      do_toupper(char c) const;
  virtual const char* do_toupper(char* low, const char* high) const;
  virtual char
                      do_tolower(char c) const;
  virtual const char* do_tolower(char* low, const char* high) const;
                      do_widen(char c) const;
  virtual char
  virtual const char* do_widen(const char* low,
                               const char* high,
                               char* to) const;
  virtual char
                      do_narrow(char c, char dfault) const;
  virtual const char* do_narrow(const char* low,
                                const char* high,
                                char dfault, char* to) const;
};
```

A specialization ctype<char> is provided so that the member functions on type char can be implemented inline. 237)
The implementation-defined value of member table_size is at least 256.

22.2.1.3.1 ctype<char> destructor

[facet.ctype.char.dtor]

~ctype();

Effects: If the constructor's first argument was nonzero, and its second argument was true, does delete [] table().

22.2.1.3.2 ctype<char> members

[facet.ctype.char.members]

In the following member descriptions, for unsigned char values v where (v >= table_size), table()[v] is assumed to have an implementation-defined value (possibly different for each such value v) without performing the array lookup.

²³⁷⁾ Only the char (not unsigned char and signed char) form is provided. The specialization is specified in the standard, and not left as an implementation detail, because it affects the derivation interface for ctype<char>.

```
2
         Precondition: tbl either 0 or an array of at least table_size elements.
         Effects: Passes its refs argument to its base class constructor.
3
                 is(mask m, char c) const;
    const char* is(const char* low, const char* high,
                   mask* vec) const;
         Effects: The second form, for all *p in the range [low, high), assigns into vec [p-low] the value table() [ (un-
         signed char)*p].
         Returns: The first form returns table() [(unsigned char)c] & m; the second form returns high.
5
    const char* scan_is(mask m,
                         const char* low, const char* high) const;
         Returns: The smallest p in the range [low, high) such that
6
           table()[(unsigned char) *p] & m
         is true.
    const char* scan_not(mask m,
                          const char* low, const char* high) const;
7
         Returns: The smallest p in the range [low, high) such that
           table()[(unsigned char) *p] & m
         is false.
                 toupper(char c) const;
    char
    const char* toupper(char* low, const char* high) const;
8
         Returns: do_toupper(c) or do_toupper(low,high), respectively.
                 tolower(char c) const;
    char
    const char* tolower(char* low, const char* high) const;
         Returns: do_tolower(c) or do_tolower(low, high), respectively.
    char widen(char c) const;
    const char* widen(const char* low, const char* high,
        char* to) const;
10
         Returns: do_widen(c) or do_widen(low, high, to), respectively.
                narrow(char c, char dfault) const;
    char
    const char* narrow(const char* low, const char* high,
                        char dfault, char* to) const;
         Returns: do_narrow(c, dfault) or do_narrow(low, high, dfault, to), respectively.
11
    const mask* table() const throw();
         Returns: The first constructor argument, if it was non-zero, otherwise classic_table().
12
```

1

22.2.1.3.3 ctype<char> static members

[facet.ctype.char.statics]

```
static const mask* classic_table() throw();
```

Returns: A pointer to the initial element of an array of size table_size which represents the classifications of characters in the "C" locale.

22.2.1.3.4 ctype<char> virtual functions

[facet.ctype.char.virtuals]

These functions are described identically as those members of the same name in the ctype class template (22.2.1.1.1).

22.2.1.4 Class template codecvt

[locale.codecvt]

```
namespace std {
  class codecvt_base {
  public:
    enum result { ok, partial, error, noconv };
  };
  template <class internT, class externT, class stateT>
  class codecvt : public locale::facet, public codecvt_base {
 public:
   typedef internT intern_type;
    typedef externT extern_type;
    typedef stateT state_type;
   explicit codecvt(size_t refs = 0);
   result out(stateT& state,
              const internT* from, const internT* from_end, const internT*& from_next,
               externT* to,
                                   externT* to_limit, externT*& to_next) const;
    result unshift(stateT& state,
                   externT* to,
                                         externT* to_limit, externT*& to_next) const;
   result in(stateT& state,
              const externT* from, const externT* from_end, const externT*& from_next,
              internT* to,
                                  internT* to_limit, internT*& to_next) const;
```

```
int encoding() const throw();
  bool always_noconv() const throw();
  int length(stateT&, const externT* from, const externT* end,
             size_t max) const;
  int max_length() const throw();
  static locale::id id;
protected:
  ~codecvt();
  virtual result do_out(stateT& state,
                        const internT* from, const internT* from_end, const internT*& from_next,
                                            externT* to_limit, externT*& to_next) const;
                        externT* to.
  virtual result do_in(stateT& state,
                       const externT* from, const externT* from_end, const externT*& from_next,
                       internT* to.
                                            internT* to_limit, internT*& to_next) const;
  virtual result do_unshift(stateT& state,
                            externT* to.
                                                 externT* to_limit, externT*& to_next) const;
  virtual int do_encoding() const throw();
  virtual bool do_always_noconv() const throw();
  virtual int do_length(stateT&, const externT* from,
                        const externT* end, size_t max) const;
  virtual int do_max_length() const throw();
};
```

- The class codecvt<internT,externT,stateT> is for use when converting from one codeset to another, such as from wide characters to multibyte characters or between wide character encodings such as Unicode and EUC.
- 2 The stateT argument selects the pair of codesets being mapped between.
- The specializations required in Table 74 (22.1.1.1.1) convert the implementation-defined native character set. codecvt<char, char, mbstate_t> implements a degenerate conversion; it does not convert at all. The specialization codecvt<char16_t, char, mbstate_t> converts between the UTF-16 and UTF-8 encodings schemes, and the specialization codecvt <char32_t, char, mbstate_t> converts between the UTF-32 and UTF-8 encodings schemes. codecvt<wchar_t, char, mbstate_t> converts between the native character sets for narrow and wide characters. Specializations on mbstate_t perform conversion between encodings known to the library implementor. Other encodings can be converted by specializing on a user-defined stateT type. The stateT object can contain any state that is useful to communicate to or from the specialized do_in or do_out members.

22.2.1.4.1 codecvt members

[locale.codecvt.members]

```
result out(stateT& state,
  const internT* from, const internT* from_end, const internT*& from_next,
        externT* to, externT* to_limit, externT*& to_next) const;
     Returns: do_out(state, from, from_end, from_next, to,to_limit, to_next)
result unshift(stateT& state,
        externT* to, externT* to_limit, externT*& to_next) const;
```

```
2
        Returns: do_unshift(state, to, to_limit, to_next)
   result in(stateT& state.
     const externT* from, const externT* from_end, const externT*& from_next,
           internT* to, internT* to_limit, internT*& to_next) const;
3
        Returns: do_in(state, from,from_end,from_next, to,to_limit,to_next)
   int encoding() const throw();
        Returns: do_encoding()
   bool always_noconv() const throw();
5
        Returns: do_always_noconv()
   int length(stateT& state, const externT* from, const externT* from_end,
              size_t max) const;
        Returns: do_length(state, from,from_end,max)
6
   int max_length() const throw();
7
        Returns: do_max_length()
   22.2.1.4.2 codecyt virtual functions
                                                                                       [locale.codecvt.virtuals]
   result do_out(stateT& state,
     const internT* from, const internT* from_end, const internT*& from_next,
     externT* to, externT* to_limit, externT*& to_next) const;
   result do_in(stateT& state,
     const externT* from, const externT* from_end, const externT*& from_next,
           internT* to, internT* to_limit, internT*& to_next) const;
        Preconditions: (from<=from_end && to<=to_end) well-defined and true; state initialized, if at the begin-
        ning of a sequence, or else equal to the result of converting the preceding characters in the sequence.
2
        Effects: Translates characters in the source range [from,from_end), placing the results in sequential positions
        starting at destination to. Converts no more than (from_end-from) source elements, and stores no more than
         (to_limit-to) destination elements.
```

Stops if it encounters a character it cannot convert. It always leaves the from_next and to_next pointers pointing one beyond the last element successfully converted. If returns noconv, internT and externT are the same type and the converted sequence is identical to the input sequence [from, from_next). to_next is set equal to to, the value of state is unchanged, and there are no changes to the values in [to, to_limit).

A codecvt facet that is used by basic_filebuf (27.8) shall have the property that if do_out(state, from, from_end, from_next, to, to_limit, to_next)

would return ok, where from != from_end, then

```
do_out(state, from, from + 1, from_next, to, to_end, to_next)
shall also return ok, and that if
  do_in(state, from, from_end, from_next, to, to_limit, to_next)
would return ok, where to != to_end, then
  do_in(state, from, from_end, from_next, to, to + 1, to_next)
shall also return ok.<sup>238)</sup> [Note: As a result of operations on state, it can return ok or partial and set next == from and to_next != to. —end note]
```

- *Remarks:* Its operations on state are unspecified. [*Note:* This argument can be used, for example, to maintain shift state, to specify conversion options (such as count only), or to identify a cache of seek offsets. *end note*]
- 5 Returns: An enumeration value, as summarized in Table 76:

Table 76: do_in/do_out result values

Value	Meaning
ok	completed the conversion
partial	not all source characters converted
error	encountered a character in [from,from_end) that it
	could not convert
noconv	internT and externT are the same type, and input
	sequence is identical to converted sequence

A return value of partial, if (from_next==from_end), indicates that either the destination sequence has not absorbed all the available destination elements, or that additional source elements are needed before another destination element can be produced.

```
result do_unshift(stateT& state,
  externT* to, externT* to_limit, externT*& to_next) const;
```

- Requires: (to <= to_end) well defined and true; state initialized, if at the beginning of a sequence, or else equal to the result of converting the preceding characters in the sequence.
- 7 Effects: Places characters starting at to that should be appended to terminate a sequence when the current stateT is given by state.²³⁹⁾ Stores no more than (to_limit-to) destination elements, and leaves the to_next pointer pointing one beyond the last element successfully stored. codecvt<char, char, mbstate_t> stores no characters.
- 8 *Returns:* An enumeration value, as summarized in Table 77:

codecvt<char,char,mbstate_t>, returns noconv.

```
int do_encoding() const throw();
```

²³⁸⁾ Informally, this means that basic_filebuf assumes that the mappings from internal to external characters is 1 to N: a codecvt facet that is used by basic_filebuf must be able to translate characters one internal character at a time.

²³⁹⁾ Typically these will be characters to return the state to stateT()

Table 77: do uns	hift result values
------------------	--------------------

Value	Meaning
ok	completed the sequence
partial	space for more than to_limit-to destination elements was
	needed to terminate a sequence given the value of state
error	an unspecified error has occurred
noconv	no termination is needed for this state_type

9 Returns: -1 if the encoding of the externT sequence is state-dependent; else the constant number of externT characters needed to produce an internal character; or 0 if this number is not a constant²⁴⁰.

```
bool do_always_noconv() const throw();
```

Returns: true if do_in() and do_out() return noconv for all valid argument values. codecvt<char, char, mbstate_t> returns true.

- 11 Preconditions: (from<=from_end) well-defined and true; state initialized, if at the beginning of a sequence, or else equal to the result of converting the preceding characters in the sequence.
- 12 Effects: The effect on the state argument is "as if" it called do_in(state, from, from_end, from, to, to+max, to) for to pointing to a buffer of at least max elements.
- Returns: (from_next-from) where from_next is the largest value in the range [from,from_end] such that the sequence of values in the range [from,from_next) represents max or fewer valid complete characters of type internT. The specialization codecvt<char, char, mbstate_t>, returns the lesser of max and (from_end-from).

```
int do_max_length() const throw();
```

14

Returns: The maximum value that do_length(state, from, from_end, 1) can return for any valid range [from, from_end) and stateT value state. The specialization codecvt<char, char, mbstate_t>:: do_max_length() returns 1.

22.2.1.5 Class template codecvt_byname

[locale.codecvt.byname]

```
namespace std {
  template <class internT, class externT, class stateT>
  class codecvt_byname : public codecvt<internT, externT, stateT> {
  public:
    explicit codecvt_byname(const char*, size_t refs = 0);
    explicit codecvt_byname(const string&, size_t refs = 0);
  protected:
    ~codecvt_byname();
```

²⁴⁰⁾ If encoding() yields -1, then more than max_length() externT elements may be consumed when producing a single internT character, and additional externT elements may appear at the end of a sequence after those that yield the final internT character.

```
};
```

22.2.2 The numeric category

[category.numeric]

- The classes num_get<> and num_put<> handle numeric formatting and parsing. Virtual functions are provided for several numeric types. Implementations may (but are not required to) delegate extraction of smaller types to extractors for larger types.²⁴¹⁾
- 2 All specifications of member functions for num_put and num_get in the subclauses of 22.2.2 only apply to the specializations required in Tables 74 and 75 (22.1.1.1.1), namely num_get<char>, num_get<wchar_t>, num_get<C, InputIterator>, num_put<char>, num_put<wchar_t>, and num_put<C,OutputIterator>. These specializations refer to the ios_base& argument for formatting specifications (22.2), and to its imbued locale for the numpunct<> facet to identify all numeric punctuation preferences, and also for the ctype<> facet to perform character classification.
- Extractor and inserter members of the standard iostreams use num_get<> and num_put<> member functions for formatting and parsing numeric values (27.6.1.2.1, 27.6.2.6.1).

22.2.2.1 Class template num_get

[locale.num.get]

```
namespace std {
  template <class charT, class InputIterator = istreambuf_iterator<charT> >
  class num_get : public locale::facet {
  public:
    typedef charT
                             char_type;
    typedef InputIterator
                             iter_type;
    explicit num_get(size_t refs = 0);
    iter_type get(iter_type in, iter_type end, ios_base&,
                  ios_base::iostate& err, bool& v) const;
    iter_type get(iter_type in, iter_type end, ios_base& ,
                  ios_base::iostate& err, long& v) const;
    iter_type get(iter_type in, iter_type end, ios_base& ,
                  ios_base::iostate& err, long long& v) const;}
    iter_type get(iter_type in, iter_type end, ios_base&,
                  ios_base::iostate& err, unsigned short& v) const;
    iter_type get(iter_type in, iter_type end, ios_base&,
                  ios_base::iostate& err, unsigned int& v) const;
    iter_type get(iter_type in, iter_type end, ios_base&,
                  ios_base::iostate& err, unsigned long& v) const;
    iter_type get(iter_type in, iter_type end, ios_base& ,
                  ios_base::iostate& err, unsigned long long& v) const;
    iter_type get(iter_type in, iter_type end, ios_base&,
                  ios_base::iostate& err, float& v) const;
    iter_type get(iter_type in, iter_type end, ios_base&,
                  ios_base::iostate& err, double& v) const;
    iter_type get(iter_type in, iter_type end, ios_base&,
                  ios_base::iostate& err, long double& v) const;
```

²⁴¹⁾ Parsing "-1" correctly into (e.g.) an unsigned short requires that the corresponding member get () at least extract the sign before delegating.

```
iter_type get(iter_type in, iter_type end, ios_base&,
                ios_base::iostate& err, void*& v) const;
  static locale::id id;
protected:
  ~num_get();
  virtual iter_type do_get(iter_type, iter_type, ios_base&,
                           ios_base::iostate& err, bool& v) const;
  virtual iter_type do_get(iter_type, iter_type, ios_base&,
                           ios_base::iostate& err, long& v) const;
  virtual iter_type do_get(iter_type, iter_type, ios_base&,
                           ios_base::iostate& err, long long& v) const;
  virtual iter_type do_get(iter_type, iter_type, ios_base&,
                           ios_base::iostate& err, unsigned short& v) const;
  virtual iter_type do_get(iter_type, iter_type, ios_base&,
                           ios_base::iostate& err, unsigned int& v) const;
  virtual iter_type do_get(iter_type, iter_type, ios_base&,
                           ios_base::iostate& err, unsigned long& v) const;
  virtual iter_type do_get(iter_type, iter_type, ios_base&,
                           ios_base::iostate& err, unsigned long long& v) const;
  virtual iter_type do_get(iter_type, iter_type, ios_base&,
                           ios_base::iostate& err, float& v) const;
  virtual iter_type do_get(iter_type, iter_type, ios_base&,
                           ios_base::iostate& err, double& v) const;
  virtual iter_type do_get(iter_type, iter_type, ios_base&,
                           ios_base::iostate& err, long double& v) const;
  virtual iter_type do_get(iter_type, iter_type, ios_base&,
                           ios_base::iostate& err, void*& v) const;
};
```

1 The facet num_get is used to parse numeric values from an input sequence such as an istream.

22.2.2.1.1 num_get members

[facet.num.get.members]

```
iter_type get(iter_type in, iter_type end, ios_base& str,
  ios_base::iostate& err, bool& val) const;
iter_type get(iter_type in, iter_type end, ios_base& str,
  ios_base::iostate& err, long& val) const;
iter_type get(iter_type in, iter_type end, ios_base& str,
  ios_base::iostate& err, long long& val) const;
iter_type get(iter_type in, iter_type end, ios_base& str,
  ios_base::iostate& err, unsigned short& val) const;
iter_type get(iter_type in, iter_type end, ios_base& str,
  ios_base::iostate& err, unsigned int& val) const;
iter_type get(iter_type in, iter_type end, ios_base& str,
  ios_base::iostate& err, unsigned long& val) const;
iter_type get(iter_type in, iter_type end, ios_base& str,
  ios_base::iostate& err, unsigned long& val) const;
```

```
iter_type get(iter_type in, iter_type end, ios_base& str,
  ios_base::iostate& err, float& val) const;
iter_type get(iter_type in, iter_type end, ios_base& str,
  ios_base::iostate& err, double& val) const;
iter_type get(iter_type in, iter_type end, ios_base& str,
  ios_base::iostate& err, long double& val) const;
iter_type get(iter_type in, iter_type end, ios_base& str,
  ios_base::iostate& err, void*& val) const;
     Returns: do_get(in, end, str, err, val).
```

22.2.2.1.2 num_get virtual functions

[facet.num.get.virtuals]

```
iter_type do_get(iter_type in, iter_type end, ios_base& str,
  ios_base::iostate& err, long& val) const;
iter_type do_get(iter_type in, iter_type end, ios_base& str,
  ios_base::iostate& err, long long& val) const;
iter_type do_get(iter_type in, iter_type end, ios_base& str,
  ios_base::iostate& err, unsigned short& val) const;
iter_type do_get(iter_type in, iter_type end, ios_base& str,
 ios_base::iostate& err, unsigned int& val) const;
iter_type do_get(iter_type in, iter_type end, ios_base& str,
 ios_base::iostate& err, unsigned long& val) const;
iter_type do_get(iter_type in, iter_type end, ios_base& str,
 ios_base::iostate& err, unsigned long long& val) const;
iter_type do_get(iter_type in, iter_type end, ios_base& str,
  ios_base::iostate& err, float& val) const;
iter_type do_get(iter_type in, iter_type end, ios_base& str,
  ios_base::iostate& err, double& val) const;
iter_type do_get(iter_type in, iter_type end, ios_base& str,
  ios_base::iostate& err, long double& val) const;
iter_type do_get(iter_type in, iter_type end, ios_base& str,
 ios_base::iostate& err, void*& val) const;
```

Effects: Reads characters from in, interpreting them according to str.flags(), use_facet<ctype<charT> >(loc), and use_facet< numpunct<charT> >(loc), where loc is str.getloc(). If an error occurs, val is unchanged; otherwise it is set to the resulting value.

- 2 The details of this operation occur in three stages
 - Stage 1: Determine a conversion specifier
 - Stage 2: Extract characters from in and determine a corresponding char value for the format expected by the conversion specification determined in stage 1.
 - Stage 3: Store results
- The details of the stages are presented below.

Stage 1: The function initializes local variables via

```
fmtflags flags = str .flags();
```

```
fmtflags basefield = (flags & ios_base::basefield);
fmtflags uppercase = (flags & ios_base::uppercase);
fmtflags boolalpha = (flags & ios_base::boolalpha);
```

For conversion to an integral type, the function determines the integral conversion specifier as indicated in Table 78. The table is ordered. That is, the first line whose condition is true applies.

Table 78: Integer Conversions

State	stdio equivalent
basefield == oct	% o
basefield == hex	%X
basefield == 0	%i
signed integral type	%d
unsigned integral type	%u

For conversions to a floating type the specifier is %g.

For conversions to void* the specifier is %p.

A length modifier is added to the conversion specification, if needed, as indicated in Table 79.

Table 79: Length Modifier

type	length modifier
short	h
unsigned short	h
long	1
unsigned long	1
long long	11
unsigned long long	11
double	1
long double	L

Stage 2: If in==end then stage 2 terminates. Otherwise a charT is taken from in and local variables are initialized as if by

```
char_type ct = *in ;
char c = src[find(atoms, atoms + sizeof(src) - 1, ct) - atoms];
if (ct == use_facet<numpunct<charT> >(loc).decimal_point())
c = '.';
bool discard =
  ct == use_facet<numpunct<charT> >(loc).thousands_sep()
  && use_facet<numpunct<charT> >(loc).grouping().length() != 0;
```

where the values src and atoms are defined as if by:

```
static const char src[] = "0123456789abcdefxABCDEFX+-";
```

```
char_type atoms[sizeof(src)];
use_facet<ctype<charT> >(loc).widen(src, src + sizeof(src), atoms);
```

for this value of loc.

If discard is true, then if '.' has not yet been accumulated, then the position of the character is remembered, but the character is otherwise ignored. Otherwise, if '.' has already been accumulated, the character is discarded and Stage 2 terminates.

If the character is either discarded or accumulated then in is advanced by ++in and processing returns to the beginning of stage 2.

Stage 3: The result of stage 2 processing can be one of

- A sequence of chars has been accumulated in stage 2 that is converted (according to the rules of scanf) to a value of the type of val. This value is stored in val and ios_base::goodbit is stored in err.
- The sequence of chars accumulated in stage 2 would have caused scanf to report an input failure. ios_base::failbit is assigned to err.
- 4 Digit grouping is checked. That is, the positions of discarded separators is examined for consistency with use_facet<numpunct<charT> >(loc).grouping(). If they are not consistent then ios_base::failbit is assigned to err.
- In any case, if stage 2 processing was terminated by the test for in==end then err |=ios_base::eofbit is 5 performed.

```
iter_type do_get(iter_type in, iter_type end, ios_base& str,
                 ios_base::iostate& err, bool& val) const;
```

- Effects: If (str.flags()&ios_base::boolalpha) == 0 then input proceeds as it would for a long except that 6 if a value is being stored into val, the value is determined according to the following: If the value to be stored is 0 then false is stored. If the value is 1 then true is stored. Otherwise err | =ios_base::failbit is performed and no value is stored.
- Otherwise target sequences are determined "as if" by calling the members falsename() and truename() of 7 the facet obtained by use_facet<numpunct<charT> >(str.getloc()). Successive characters in the range [in, end) (see 23.1.1) are obtained and matched against corresponding positions in the target sequences only as necessary to identify a unique match. The input iterator in is compared to end only when necessary to obtain a character. If and only if a target sequence is uniquely matched, val is set to the corresponding value.
- The in iterator is always left pointing one position beyond the last character successfully matched. If val is 8 set, then err is set to str.goodbit; or to str.eofbit if, when seeking another character to match, it is found that (in == end). If val is not set, then err is set to str.failbit; or to (str.failbit|str.eofbit) if the reason for the failure was that (in == end). [Example: For targets true: "a" and false: "abb", the input sequence "a" yields val == true and err == str.eofbit; the input sequence "abc" yields err = str.failbit, with in ending at the 'c' element. For targets true: "1" and false: "0", the input sequence "1" yields val == true and err == str.goodbit. For empty targets (""), any input sequence yields err == str.failbit. — end example]
- 9 Returns: in.

22.2.2.2 Class template num_put

[locale.nm.put]

```
namespace std {
  template <class charT, class OutputIterator = ostreambuf_iterator<charT> >
  class num_put : public locale::facet {
    typedef charT
                             char_type;
    typedef OutputIterator
                             iter_type;
    explicit num_put(size_t refs = 0);
    iter_type put(iter_type s, ios_base& f, char_type fill, bool v) const;
    iter_type put(iter_type s, ios_base& f, char_type fill, long v) const;
    iter_type put(iter_type s, ios_base& f, char_type fill, long long v) const;
    iter_type put(iter_type s, ios_base& f, char_type fill,
                  unsigned long v) const;
    iter_type put(iter_type s, ios_base& f, char_type fill,
                  unsigned long long v) const;
    iter_type put(iter_type s, ios_base& f, char_type fill,
                  double v) const;
    iter_type put(iter_type s, ios_base& f, char_type fill,
                  long double v) const;
    iter_type put(iter_type s, ios_base& f, char_type fill,
                  const void* v) const;
    static locale::id id;
  protected:
    ~num_put();
    virtual iter_type do_put(iter_type, ios_base&, char_type fill,
                             bool v) const;
    virtual iter_type do_put(iter_type, ios_base&, char_type fill,
                             long v) const;
    virtual iter_type do_put(iter_type, ios_base&, char_type fill,
                             long long v) const;
    virtual iter_type do_put(iter_type, ios_base&, char_type fill,
                             unsigned long) const;
    virtual iter_type do_put(iter_type, ios_base&, char_type fill,
                             unsigned long long) const;
    virtual iter_type do_put(iter_type, ios_base&, char_type fill,
                             double v) const;
    virtual iter_type do_put(iter_type, ios_base&, char_type fill,
                             long double v) const;
    virtual iter_type do_put(iter_type, ios_base&, char_type fill,
                             const void* v) const;
 };
}
```

The facet num_put is used to format numeric values to a character sequence such as an ostream.

```
22.2.2.1 num_put members
```

[facet.num.put.members]

```
iter_type put(iter_type out, ios_base& str, char_type fill,
 bool val) const;
iter_type put(iter_type out, ios_base& str, char_type fill,
 long val) const;
iter_type put(iter_type out, ios_base& str, char_type fill,
 long long val) const;
iter_type put(iter_type out, ios_base& str, char_type fill,
 unsigned long val) const;
iter_type put(iter_type out, ios_base& str, char_type fill,
 unsigned long long val) const;
iter_type put(iter_type out, ios_base& str, char_type fill,
  double val) const;
iter_type put(iter_type out, ios_base& str, char_type fill,
 long double val) const;
iter_type put(iter_type out, ios_base& str, char_type fill,
  const void* val) const;
     Returns: do_put(out, str, fill, val).
```

22.2.2.2 num_put virtual functions

1

1

[facet.num.put.virtuals]

```
iter_type do_put(iter_type out, ios_base& str, char_type fill,
  long val) const;
iter_type do_put(iter_type out, ios_base& str, char_type fill,
  long long val) const;
iter_type do_put(iter_type out, ios_base& str, char_type fill,
  unsigned long val) const;
iter_type do_put(iter_type out, ios_base& str, char_type fill,
  unsigned long val) const;
iter_type do_put(iter_type out, ios_base& str, char_type fill,
  double val) const;
iter_type do_put(iter_type out, ios_base& str, char_type fill,
  long double val) const;
iter_type do_put(iter_type out, ios_base& str, char_type fill,
  const void* val) const;
```

Effects: Writes characters to the sequence out, formatting val as desired. In the following description, a local variable initialized with

```
locale loc = str.getloc();
```

- 2 The details of this operation occur in several stages:
 - Stage 1: Determine a printf conversion specifier spec and determining the characters that would be printed by printf(27.8.2) given this conversion specifier for

```
printf(spec, val )
```

assuming that the current locale is the "C" locale.

- Stage 2: Adjust the representation by converting each char determined by stage 1 to a charT using a conversion and values returned by members of use_facet< numpunct<charT> >(str.getloc())
- Stage 3: Determine where padding is required.
- Stage 4: Insert the sequence into the out.
- 3 Detailed descriptions of each stage follow.
- 4 Returns: out.

5

Stage 1: The first action of stage 1 is to determine a conversion specifier. The tables that describe this determination use the following local variables

```
fmtflags flags = str.flags() ;
fmtflags basefield = (flags & (ios_base::basefield));
fmtflags uppercase = (flags & (ios_base::uppercase));
fmtflags floatfield = (flags & (ios_base::floatfield));
fmtflags showpos = (flags & (ios_base::showpos));
fmtflags showbase = (flags & (ios_base::showbase));
```

All tables used in describing stage 1 are ordered. That is, the first line whose condition is true applies. A line without a condition is the default behavior when none of the earlier lines apply.

For conversion from an integral type other than a character type, the function determines the integral conversion specifier as indicated in Table 80.

Table 80: Integer Conversions		
State	stdio equivalent	
basefield == ios_base::oct	%0	
(basefield == ios_base::hex) && !uppercase	%x	
(basefield == ios_base::hex)	%X	
for a signed integral type	%d	
for an unsigned integral type	%u	

Table 80: Integer Conversions

For conversion from a floating-point type, the function determines the floating-point conversion specifier as indicated in Table 81:

For conversions from an integral or floating type a length modifier is added to the conversion specifier as indicated in Table 82

The conversion specifier has the following optional additional qualifiers prepended as indicated in Table 83

For conversion from a floating-point type, str.precision() is specified in the conversion specification.

For conversion from void* the specifier is %p.

The representations at the end of stage 1 consists of the char's that would be printed by a call of printf(s, val) where s is the conversion specifier determined above.

Table 81: Floating-point Conversions

State	stdio equivalent
floatfield == ios_base::fixed	%f
floatfield == ios_base::scientific && !uppercase	%e
floatfield == ios_base::scientific	%E
floatfield == ios_base::fixed ios_base::scientific && !uppercase	%a
floatfield == ios_base::fixed ios_base::scientific	%A
!uppercase	%g
otherwise	%G

Table 82: Length Modifier

type	length modifier
long	1
long long	11
unsigned long	1
unsigned long long	11
long double	L
otherwise	none

Table 83: Numeric conversions

Type(s)	State	stdio equivalent
an integral type	flags & showpos	+
	flags & showbase	#
a floating-point type	flags & showpos	+
	flags & showpoint	#

A local variable punct is initialized via

```
const numpunct<charT>& punct = use_facet< numpunct<charT> >(str.getloc());
```

For arithmetic types, punct.thousands_sep() characters are inserted into the sequence as determined by the value returned by punct.do_grouping() using the method described in 22.2.3.1.2

Decimal point characters(.) are replaced by punct.decimal_point()

Stage 3: A local variable is initialized as

```
fmtflags adjustfield= (flags & (ios_base::adjustfield));
```

The location of any padding²⁴²⁾ is determined according to Table 84

Table 84: Fill padding

State	Location
adjustfield == ios_base::left	pad after
adjustfield == ios_base::right	pad before
adjustfield == internal and a sign occurs in the representation	pad after the sign
adjustfield == internal and representation after stage 1 began with 0x or 0X	pad after x or X
otherwise	pad before

If str.width() is nonzero and the number of charT's in the sequence after stage 2 is less than str. width(), then enough fill characters are added to the sequence at the position indicated for padding to bring the length of the sequence to str.width().

```
str.width(0) is called.
```

*out++ = c

6

Stage 4: The sequence of chart's at the end of stage 3 are output via

```
to a decide the top to the decide the second state of the second s
```

Returns: If str.flags() & ios_base::boolalpha) == 0 returns do_put(out, str, fill, (int)val),
otherwise obtains a string s as if by

```
string_type s =
  val ? use_facet<ctype<charT> >(loc).truename()
  : use_facet<ctype<charT> >(loc).falsename();
```

and then inserts each character c of s into out via *out++ = c and returns out.

²⁴²⁾ The conversion specification #o generates a leading 0 which is *not* a padding character.

22.2.3 The numeric punctuation facet

[facet.numpunct]

22.2.3.1 Class template numpunct

[locale.numpunct]

```
namespace std {
  template <class charT>
  class numpunct : public locale::facet {
 public:
    typedef charT
                                char_type;
    typedef basic_string<charT> string_type;
    explicit numpunct(size_t refs = 0);
                decimal_point()
    char_type
                                   const:
    char_type
                thousands_sep()
                                  const;
    string
                 grouping()
                                   const;
    string_type truename()
                                   const;
    string_type falsename()
                                   const;
    static locale::id id;
 protected:
   ~numpunct();
                                // virtual
   virtual char_type do_decimal_point() const;
    virtual char_type
                        do_thousands_sep() const;
    virtual string
                        do_grouping()
                                           const;
    virtual string_type do_truename()
                                                       //for bool
                                            const:
                                                        //for bool
    virtual string_type do_falsename()
                                            const;
 };
}
```

- numpunct<> specifies numeric punctuation. The specializations required in Table 74 (22.1.1.1.1), namely numpunct< wchar_t> and numpunct<char>, provide classic "C" numeric formats, i.e. they contain information equivalent to that contained in the "C" locale or their wide character counterparts as if obtained by a call to widen.
- 2 The syntax for number formats is as follows, where digit represents the radix set specified by the fmtflags argument value, and thousands-sep and decimal-point are the results of corresponding numpunct<charT> members. Integer values have the format:

```
::= [sign] units
 integer
 sign
           ::= plusminus
 plusminus ::= '+' | '-'
 units ::= digits [thousands-sep units]
 digits
           ::= digit [digits]
and floating-point values have:
 floatval ::= [sign] units [decimal-point [digits]] [e [sign] digits] |
                            decimal-point digits [e [sign] digits]
               [sign]
          ::= 'e' | 'E'
```

where the number of digits between thousands-seps is as specified by do_grouping(). For parsing, if the digits portion contains no thousands-separators, no grouping constraint is applied.

22.2.3.1.1 numpunct members

[facet.numpunct.members]

```
char_type decimal_point() const;

Returns: do_decimal_point()

char_type thousands_sep() const;

Returns: do_thousands_sep()

string grouping() const;

Returns: do_grouping()

string_type truename() const;

string_type falsename() const;

4 Returns: do_truename() or do_falsename(), respectively.
```

22.2.3.1.2 numpunct virtual functions

[facet.numpunct.virtuals]

```
char_type do_decimal_point() const;
```

Returns: A character for use as the decimal radix separator. The required specializations return '.' or L'.'.

```
char_type do_thousands_sep() const;
```

2 Returns: A character for use as the digit group separator. The required specializations return ', ' or L', '.

```
string do_grouping() const;
```

3

- Returns: A basic_string<char> vec used as a vector of integer values, in which each element vec[i] represents the number of digits²⁴³⁾ in the group at position i, starting with position 0 as the rightmost group. If vec.size() <= i, the number is the same as group (i-1); if (i<0 || vec[i]<=0 || vec[i]==CHAR_MAX), the size of the digit group is unlimited.
- 4 The required specializations return the empty string, indicating no grouping.

```
string_type do_truename() const;
string_type do_falsename() const;
```

- 5 Returns: A string representing the name of the boolean value true or false, respectively.
- In the base class implementation these names are "true" and "false", or L"true" and L"false".

²⁴³⁾ Thus, the string "\003" specifies groups of 3 digits each, and "3" probably indicates groups of 51 (!) digits each, because 51 is the ASCII value of "3"

22.2.3.2 Class template numpunct_byname

[locale.numpunct.byname]

22.2.4 The collate category

[category.collate]

22.2.4.1 Class template collate

[locale.collate]

```
namespace std {
 template <class charT>
  class collate : public locale::facet {
 public:
    typedef charT
                                char_type;
    typedef basic_string<charT> string_type;
    explicit collate(size_t refs = 0);
    int compare(const charT* low1, const charT* high1,
                const charT* low2, const charT* high2) const;
    string_type transform(const charT* low, const charT* high) const;
    long hash(const charT* low, const charT* high) const;
    static locale::id id;
  protected:
    ~collate();
    virtual int do_compare(const charT* low1, const charT* high1,
                           const charT* low2, const charT* high2) const;
    virtual string_type do_transform(const charT* low, const charT* high) const;
    virtual long do_hash (const charT* low, const charT* high) const;
 };
}
```

The class collate<charT> provides features for use in the collation (comparison) and hashing of strings. A locale member function template, operator(), uses the collate facet to allow a locale to act directly as the predicate argument for standard algorithms (clause 25) and containers operating on strings. The specializations required in Table 74 (22.1.1.1.1), namely collate<char> and collate<wchar_t>, apply lexicographic ordering (25.3.8).

2 Each function compares a string of characters *p in the range [low,high).

```
22.2.4.1.1 collate members
```

[locale.collate.members]

22.2.4.1.2 collate virtual functions

[locale.collate.virtuals]

Returns: 1 if the first string is greater than the second, -1 if less, zero otherwise. The specializations required in Table 74 (22.1.1.1.1), namely collate<char> and collate<wchar_t>, implement a lexicographical comparison (25.3.8).

```
string_type do_transform(const charT* low, const charT* high) const;
```

2 Returns: A basic_string<charT> value that, compared lexicographically with the result of calling transform() on another string, yields the same result as calling do_compare() on the same two strings.²⁴⁴⁾

```
long do_hash(const charT* low, const charT* high) const;
```

Returns: An integer value equal to the result of calling hash() on any other string for which do_compare() returns 0 (equal) when passed the two strings. [Note: The probability that the result equals that for another string which does not compare equal should be very small, approaching (1.0/numeric_limits<unsigned long>::max()). —end note]

22.2.4.2 Class template collate_byname

[locale.collate.byname]

```
namespace std {
  template <class charT>
  class collate_byname : public collate<charT> {
  public:
    typedef basic_string<charT> string_type;
    explicit collate_byname(const char*, size_t refs = 0);
    explicit collate_byname(const string&, size_t refs = 0);
  protected:
    ~collate_byname();
```

²⁴⁴⁾ This function is useful when one string is being compared to many other strings.

```
};
}
```

22.2.5 The time category

[category.time]

Templates time_get<charT, InputIterator> and time_put<charT, OutputIterator> provide date and time formatting and parsing. All specifications of member functions for time_put and time_get in the subclauses of 22.2.5 only apply to the specializations required in Tables 74 and 75 (22.1.1.1.1). Their members use their ios_base&, ios_base::iostate&, and fill arguments as described in (22.2), and the ctype<> facet, to determine formatting details.

22.2.5.1 Class template time_get

[locale.time.get]

```
{\tt namespace std}\ \{
  class time_base {
  public:
    enum dateorder { no_order, dmy, mdy, ymd, ydm };
  };
  template <class charT, class InputIterator = istreambuf_iterator<charT> >
  class time_get : public locale::facet, public time_base {
  public:
    typedef charT
                             char_type;
    typedef InputIterator
                             iter_type;
    explicit time_get(size_t refs = 0);
    dateorder date_order() const { return do_date_order(); }
    iter_type get_time(iter_type s, iter_type end, ios_base& f,
                       ios_base::iostate& err, tm* t) const;
    iter_type get_date(iter_type s, iter_type end, ios_base& f,
                       ios_base::iostate& err, tm* t) const;
    iter_type get_weekday(iter_type s, iter_type end, ios_base& f,
                       ios_base::iostate& err, tm* t) const;
    iter_type get_monthname(iter_type s, iter_type end, ios_base& f,
                       ios_base::iostate& err, tm* t) const;
    iter_type get_year(iter_type s, iter_type end, ios_base& f,
                       ios_base::iostate& err, tm* t) const;
    iter_type get(iter_type s, iter_type end, ios_base& f,
                       ios_base::iostate& err, tm *t, char format, char modifier = 0) const;
    iter_type get(iter_type s, iter_type end, ios_base& f,
                       ios_base::iostate& err, tm *t, const char_type *fmt, const char_type *fmtend) const;
    static locale::id id;
 protected:
    ~time_get();
    virtual dateorder do_date_order() const;
    virtual iter_type do_get_time(iter_type s, iter_type end, ios_base&,
                                  ios_base::iostate& err, tm* t) const;
    virtual iter_type do_get_date(iter_type s, iter_type end, ios_base&,
```

- time_get is used to parse a character sequence, extracting components of a time or date into a struct tm record. Each get member parses a format as produced by a corresponding format specifier to time_put<>::put. If the sequence being parsed matches the correct format, the corresponding members of the struct tm argument are set to the values used to produce the sequence; otherwise either an error is reported or unspecified values are assigned.²⁴⁵⁾
- 2 If the end iterator is reached during parsing by any of the get() member functions, the member sets ios_base::eof-bit in err.

22.2.5.1.1 time_get members

[locale.time.get.members]

```
dateorder date_order() const;
        Returns: do_date_order()
1
   iter_type get_time(iter_type s, iter_type end, ios_base& str,
                      ios_base::iostate& err, tm* t) const;
2
        Returns: do_get_time(s, end, str, err, t)
   iter_type get_date(iter_type s, iter_type end, ios_base& str,
                      ios_base::iostate& err, tm* t) const;
3
        Returns: do_get_date(s, end, str, err, t)
   iter_type get_weekday(iter_type s, iter_type end, ios_base& str,
                        ios_base::iostate& err, tm* t) const;
   iter_type get_monthname(iter_type s, iter_type end, ios_base& str,
                           ios_base::iostate& err, tm* t) const;
        Returns: do_get_weekday(s, end, str, err, t) or do_get_monthname(s, end, str, err, t)
4
   iter_type get_year(iter_type s, iter_type end, ios_base& str,
                      ios_base::iostate& err, tm* t) const;
        Returns: do_get_year(s, end, str, err, t)
   iter_type get(iter_type s, iter_type end, ios_base& f,
       ios_base::iostate& err, tm *t, char format, char modifier = 0) const;
```

²⁴⁵⁾ In other words, user confirmation is required for reliable parsing of user-entered dates and times, but machine-generated formats can be parsed reliably. This allows parsers to be aggressive about interpreting user variations on standard formats.

```
6 Returns: do_get(s, end, f, err, t, format, modifier)
iter_type get(iter_type s, iter_type end, ios_base& f,
    ios_base::iostate& err, tm *t, const char_type *fmt, const char_type *fmtend) const;
```

- 7 Requires: [fmt,end) shall be a valid range.
- 8 *Effects:* The function starts by evaluating err = ios_base::goodbit. It then enters a loop, reading zero or more characters from s at each iteration. Unless otherwise specified below, the loop terminates when the first of the following conditions holds:
 - The expression fmt == end evaluates to true.
 - The expression err == ios_base::goodbit evaluates to false.
 - The expression s == end evaluates to true, in which case the function evaluates err = ios_base::eofbit | ios_base::failbit.
 - The next element of fmt is equal to '%', optionally followed by a modifier character, followed by a conversion specifier character, format, together forming a conversion specification valid for the ISO/IEC 9945 function strptime. If the number of elements in the range [fmt,end) is not sufficient to unambiguously determine whether the conversion specification is complete and valid, the function evaluates err = ios_base::failbit. Otherwise, the function evaluates s = do_get(s, end, f, err, t, format, modifier), where the value of modifier is '\0' when the optional modifier is absent from the conversion specification. If err == ios_base::goodbit holds after the evaluation of the expression, the function increments fmt to point just past the end of the conversion specification and continues looping.
 - The expression isspace(*fmt, f.getloc() evaluates to true, in which case the function first increments fmt until fmt == end || !isspace(*fmt, f.getloc()) evaluates to true, then advances s until s == end || !isspace(*s, f.getloc()) is true, and finally resumes looping.
 - The next character read from s matches the element pointed to by fmt in a case-insensitive comparison, in which case the function evaluates ++fmt, ++s and continues looping. Otherwise, the function evaluates err = ios_base::failbit.
- 9 [Note: The function uses the ctype<charT> facet installed in f's locale to determine valid whitespace characters. It is unspecified by what means the function performs case-insensitive comparison or whether multi-character sequences are considered while doing so.
- 10 Returns: s

22.2.5.1.2 time_get virtual functions

[locale.time.get.virtuals]

dateorder do_date_order() const;

Returns: An enumeration value indicating the preferred order of components for those date formats that are composed of day, month, and year. Returns no_order if the date format specified by 'x' contains other variable components (e.g. Julian day, week number, week day).

²⁴⁶⁾ This function is intended as a convenience only, for common formats, and may return no_order in valid locales.

- 2 Effects: Reads characters starting at s until it has extracted those struct tm members, and remaining format characters, used by time_put<>::put to produce the format specified by "%H:%M:%S", or until it encounters an error or end of sequence.
- 3 Returns: An iterator pointing immediately beyond the last character recognized as possibly part of a valid time.

4 Effects: Reads characters starting at s until it has extracted those struct tm members, and remaining format characters, used by time_put<>::put to produce one of the following formats, or until it encounters an error. The format depends on the value returned by date_order() as in Table 85:

Table 83: do_get_date effects	
date_order()	format
no_order	"%m%d%y"
dmy	"%d%m%y"
mdy	"%m%d%y"
ymd	"%y%m%d"
vdm	"%v%d%m"

Table 85: do_get_date effects

An implementation may also accept additional implementation-defined formats.

Returns: An iterator pointing immediately beyond the last character recognized as possibly part of a valid date.

- *Effects:* Reads characters starting at s until it has extracted the (perhaps abbreviated) name of a weekday or month. If it finds an abbreviation that is followed by characters that could match a full name, it continues reading until it matches the full name or fails. It sets the appropriate struct tm member accordingly.
- 6 Returns: An iterator pointing immediately beyond the last character recognized as part of a valid name.

- 7 *Effects:* Reads characters starting at s until it has extracted an unambiguous year identifier. It is implementation-defined whether two-digit year numbers are accepted, and (if so) what century they are assumed to lie in. Sets the t->tm_year member accordingly.
- 8 Returns: An iterator pointing immediately beyond the last character recognized as part of a valid year identifier.

```
iter_type do_get(iter_type s, iter_type end, ios_base& f,
    ios_base::iostate& err, tm *t, char format, char modifier) const;
```

- 9 Requires: [fmt,end) shall be a valid range and t shall be dereferenceable.
- Effects: The function starts by evaluating err = ios_base::goodbit. It then reads characters starting at s until it encounters an error, or until it has extracted and assigned those struct tm members, and any remaining format characters, corresponding to a conversion directive appropriate for the ISO/IEC 9945 function strptime, formed by concatenating '%', the modifier character, when non-NUL, and the format character. When the concatenation fails to yield a complete valid directive the function leaves the object pointed to by t unchanged and evaluates err |= ios_base::failbit. When s == end evaluates to true after reading a character the function evaluates err |= ios_base::eofbit.
- For complex conversion directives such as %c, %x, or %X, or directives that involve the optional modifiers E or 0, when the function is unable to unambiguously determine some or all struct tm members from the input sequence [s,end), it evaluates err |= ios_base::eofbit. In such cases the values of those struct tm members are unspecified and may be outside their valid range.
- Remark: It is unspecified whether multiple calls to do_get() with the address of the same struct tm object will update the current contents of the object or simply overwrite its members. Portable programs must zero out the object before invoking the function.
- Returns: An iterator pointing immediately beyond the last character recognized as possibly part of a valid input sequence for the given format and modifier.

22.2.5.2 Class template time_get_byname

[locale.time.get.byname]

```
namespace std {
  template <class charT, class InputIterator = istreambuf_iterator<charT> >
  class time_get_byname : public time_get<charT, InputIterator> {
  public:
    typedef time_base::dateorder dateorder;
    typedef InputIterator iter_type;

    explicit time_get_byname(const char*, size_t refs = 0);
    explicit time_get_byname(const string&, size_t refs = 0);
  protected:
    ~time_get_byname();
  };
}
```

22.2.5.3 Class template time_put

[locale.time.put]

// the following is implemented in terms of other member functions.

22.2.5.3.1 time_put members

[locale.time.put.members]

Effects: The first form steps through the sequence from pattern to pat_end, identifying characters that are part of a format sequence. Each character that is not part of a format sequence is written to s immediately, and each format sequence, as it is identified, results in a call to do_put; thus, format elements and other characters are interleaved in the output in the order in which they appear in the pattern. Format sequences are identified by converting each character c to a char value as if by ct.narrow(c,0), where ct is a reference to ctype<charT> obtained from str.getloc(). The first character of each sequence is equal to '%', followed by an optional modifier character mod²⁴⁷⁾ and a format specifier character spec as defined for the function strftime. If no modifier character is present, mod is zero. For each valid format sequence identified, calls do_put(s, str, fill, t, spec, mod).

- The second form calls do_put(s, str, fill, t, format, modifier).
- 3 [*Note:* The fill argument may be used in the implementation-defined formats, or by derivations. A space character is a reasonable default for this argument. *end note*]
- 4 *Returns:* An iterator pointing immediately after the last character produced.

22.2.5.3.2 time_put virtual functions

1

[locale.time.put.virtuals]

Effects: Formats the contents of the parameter t into characters placed on the output sequence s. Formatting is controlled by the parameters format and modifier, interpreted identically as the format specifiers in the string argument to the standard library function strftime().²⁴⁸⁾ except that the sequence of characters produced for

²⁴⁷⁾ Although the C programming language defines no modifiers, most vendors do.

²⁴⁸⁾ Interpretation of the modifier argument is implementation-defined, but should follow POSIX conventions.

those specifiers that are described as depending on the C locale are instead implementation-defined.²⁴⁹⁾

Returns: An iterator pointing immediately after the last character produced. [*Note:* The fill argument may be used in the implementation-defined formats, or by derivations. A space character is a reasonable default for this argument. — *end note*]

22.2.5.4 Class template time_put_byname

[locale.time.put.byname]

22.2.6 The monetary category

[category.monetary]

- These templates handle monetary formats. A template parameter indicates whether local or international monetary formats are to be used.
- 2 All specifications of member functions for money_put and money_get in the subclauses of 22.2.6 only apply to the specializations required in Tables 74 and 75 (22.1.1.1.1). Their members use their ios_base&, ios_base::iostate&, and fill arguments as described in (22.2), and the moneypunct<> and ctype<> facets, to determine formatting details.

22.2.6.1 Class template money_get

[locale.money.get]

²⁴⁹⁾ Implementations are encouraged to refer to other standards (such as POSIX) for these definitions.

1

2

```
ios_base& f, ios_base::iostate& err,
                    string_type& digits) const;
      static locale::id id;
   protected:
      ~money_get();
      virtual iter_type do_get(iter_type, iter_type, bool, ios_base&,
                               ios_base::iostate& err, long double& units) const;
      virtual iter_type do_get(iter_type, iter_type, bool, ios_base&,
                               ios_base::iostate& err, string_type& digits) const;
   };
 }
22.2.6.1.1 money_get members
                                                                             [locale.money.get.members]
iter_type get(iter_type s, iter_type end, bool intl,
              ios_base& f, ios_base::iostate& err,
              long double& quant) const;
iter_type get(s, iter_type end, bool intl, ios_base&f,
              ios_base::iostate& err, string_type& quant) const;
     Returns: do_get(s, end, intl, f, err, quant)
22.2.6.1.2 money_get virtual functions
                                                                              [locale.money.get.virtuals]
iter_type do_get(iter_type s, iter_type end, bool intl,
                 ios_base& str, ios_base::iostate& err,
                 long double& units) const;
iter_type do_get(iter_type s, iter_type end, bool intl,
                 ios_base& str, ios_base::iostate& err,
                 string_type& digits) const;
```

Effects: Reads characters from s to parse and construct a monetary value according to the format specified by a moneypunct<charT, Intl> facet reference mp and the character mapping specified by a ctype<charT> facet reference ct obtained from the locale returned by str.getloc(), and str.flags(). If a valid sequence is recognized, does not change err; otherwise, sets err to (err|str.failbit), or (err|str.failbit|str.eof-bit) if no more characters are available, and does not change units or digits. Uses the pattern returned by mp.neg_format() to parse all values. The result is returned as an integral value stored in units or as a sequence of digits possibly preceded by a minus sign (as produced by ct.widen(c) where c is '-' or in the range from '0' through '9', inclusive) stored in digits. [Example: The sequence \$1,056.23 in a common United States locale would yield, for units, 105623, or, for digits, "105623". —end example] If mp.grouping() indicates that no thousands separators are permitted, any such characters are not read, and parsing is terminated at the point where they first appear. Otherwise, thousands separators are optional; if present, they are checked for correct placement only after all format components have been read.

Where space or none appears in the format pattern, except at the end, optional white space (as recognized by ct.is) is consumed after any required space. If (str.flags() & str.showbase) is false, the currency symbol

is optional and is consumed only if other characters are needed to complete the format; otherwise, the currency symbol is required.

- 3 If the first character (if any) in the string pos returned by mp.positive_sign() or the string neg returned by mp.negative_sign() is recognized in the position indicated by sign in the format pattern, it is consumed and any remaining characters in the string are required after all the other format components. [Example: If showbase is off, then for a neg value of "()" and a currency symbol of "L", in "(100 L)" the "L" is consumed; but if neg is "-", the "L" in "-100 L" is not consumed. —end example] If pos or neg is empty, the sign component is optional, and if no sign is detected, the result is given the sign that corresponds to the source of the empty string. Otherwise, the character in the indicated position must match the first character of pos or neg, and the result is given the corresponding sign. If the first character of pos is equal to the first character of neg, or if both strings are empty, the result is given a positive sign.
- Digits in the numeric monetary component are extracted and placed in digits, or into a character buffer buf1 4 for conversion to produce a value for units, in the order in which they appear, preceded by a minus sign if and only if the result is negative. The value units is produced as if by 250

```
for (int i = 0; i < n; ++i)
 buf2[i] = src[find(atoms, atoms+sizeof(src), buf1[i]) - atoms];
buf2[n] = 0;
sscanf(buf2, "%Lf", &units);
```

where n is the number of characters placed in buf1, buf2 is a character buffer, and the values src and atoms are defined as if by

```
static const char src[] = "0123456789-";
charT atoms[sizeof(src)];
ct.widen(src, src + sizeof(src) - 1, atoms);
```

Returns: An iterator pointing immediately beyond the last character recognized as part of a valid monetary quan-5 tity.

22.2.6.2 Class template money_put

[locale.money.put]

```
namespace std {
 template <class charT,
    class OutputIterator = ostreambuf_iterator<charT> >
  class money_put : public locale::facet {
  public:
    typedef charT
                                char_type;
    typedef OutputIterator
                                iter_type;
    typedef basic_string<charT> string_type;
    explicit money_put(size_t refs = 0);
    iter_type put(iter_type s, bool intl, ios_base& f,
                  char_type fill, long double units) const;
    iter_type put(iter_type s, bool intl, ios_base& f,
```

 $^{^{250)}}$ The semantics here are different from ct.narrow.

1

1

```
char_type fill, const string_type& digits) const;
      static locale::id id;
   protected:
      ~money_put();
      virtual iter_type do_put(iter_type, bool, ios_base&, char_type fill,
                               long double units) const;
      virtual iter_type do_put(iter_type, bool, ios_base&, char_type fill,
                               const string_type& digits) const;
   };
22.2.6.2.1 money_put members
                                                                             [locale.money.put.members]
iter_type put(iter_type s, bool intl, ios_base& f, char_type fill,
              long double quant) const;
iter_type put(iter_type s, bool intl, ios_base& f, char_type fill,
              const string_type& quant) const;
     Returns: do_put(s, intl, f, loc, quant)
22.2.6.2.2 money_put virtual functions
                                                                              [locale.money.put.virtuals]
iter_type do_put(iter_type s, bool intl, ios_base& str,
                 char_type fill, long double units) const;
iter_type do_put(iter_type s, bool intl, ios_base& str,
                 char_type fill, const string_type& digits) const;
```

Effects: Writes characters to s according to the format specified by a moneypunct<charT, Intl> facet reference mp and the character mapping specified by a ctype<charT> facet reference ct obtained from the locale returned by str.getloc(), and str.flags(). The argument units is transformed into a sequence of wide characters as if by

```
ct.widen(buf1, buf1 + sprintf(buf1, "%.OLf", units), buf2)
```

for character buffers buf1 and buf2. If the first character in digits or buf2 is equal to ct.widen('-'), then the pattern used for formatting is the result of mp.neg_format(); otherwise the pattern is the result of mp.pos_format(). Digit characters are written, interspersed with any thousands separators and decimal point specified by the format, in the order they appear (after the optional leading minus sign) in digits or buf2. In digits, only the optional leading minus sign and the immediately subsequent digit characters (as classified according to ct) are used; any trailing characters (including digits appearing after a non-digit character) are ignored. Calls str.width(0).

Remarks: The currency symbol is generated if and only if (str.flags() & str.showbase) is nonzero. If the number of characters generated for the specified format is less than the value returned by str.width() on entry to the function, then copies of fill are inserted as necessary to pad to the specified width. For the value af equal to (str.flags() & str.adjustfield), if (af == str.internal) is true, the fill characters are placed where none or space appears in the formatting pattern; otherwise if (af == str.left) is true, they are placed after

the other characters; otherwise, they are placed before the other characters. [Note: It is possible, with some combinations of format patterns and flag values, to produce output that cannot be parsed using num_get<>::get. —end note]

Returns: An iterator pointing immediately after the last character produced.

22.2.6.3 Class template moneypunct

3

[locale.moneypunct]

```
namespace std {
  class money_base {
  public:
   enum part { none, space, symbol, sign, value };
   struct pattern { char field[4]; };
  };
 template <class charT, bool International = false>
  class moneypunct : public locale::facet, public money_base {
  public:
   typedef charT char_type;
   typedef basic_string<charT> string_type;
   explicit moneypunct(size_t refs = 0);
   charT
                decimal_point() const;
   charT
                thousands_sep() const;
                grouping()
   string
                                const;
   string_type curr_symbol() const;
   string_type positive_sign() const;
   string_type negative_sign() const;
                frac_digits()
                               const;
   pattern
                pos_format()
                                const;
                neg_format()
                                const;
   pattern
   static locale::id id;
   static const bool intl = International;
  protected:
    ~moneypunct();
   virtual charT
                        do_decimal_point() const;
   virtual charT
                        do_thousands_sep() const;
                   do_grouping()
   virtual string
                                            const;
   virtual string_type do_curr_symbol()
                                            const;
   virtual string_type do_positive_sign() const;
   virtual string_type do_negative_sign() const;
   virtual int
                        do_frac_digits()
                                           const;
   virtual pattern
                        do_pos_format()
                                           const;
   virtual pattern
                        do_neg_format()
                                            const;
  };
}
```

- The moneypunct<> facet defines monetary formatting parameters used by money_get<> and money_put<>. A monetary format is a sequence of four components, specified by a pattern value p, such that the part value static_cast<part>(p.field[i]) determines the ith component of the format²⁵¹⁾ In the field member of a pattern object, each value symbol, sign, value, and either space or none appears exactly once. The value none, if present, is not first; the value space, if present, is neither first nor last.
- Where none or space appears, white space is permitted in the format, except where none appears at the end, in which case no white space is permitted. The value space indicates that at least one space is required at that position. Where symbol appears, the sequence of characters returned by curr_symbol() is permitted, and can be required. Where sign appears, the first (if any) of the sequence of characters returned by positive_sign() or negative_sign() (respectively as the monetary value is non-negative or negative) is required. Any remaining characters of the sign sequence are required after all other format components. Where value appears, the absolute numeric monetary value is required.
- 3 The format of the numeric monetary value is a decimal number:

```
value ::= units [ decimal-point [ digits ]] |
    decimal-point digits

if frac_digits() returns a positive value, or
    value ::= units
```

otherwise. The symbol decimal-point indicates the character returned by decimal_point(). The other symbols are defined as follows:

```
units ::= digits [ thousands-sep units ]
digits ::= adigit [ digits ]
```

In the syntax specification, the symbol adigit is any of the values ct.widen(c) for c in the range '0' through '9', inclusive, and ct is a reference of type const ctype<charT>& obtained as described in the definitions of money_get<> and money_put<>. The symbol thousands-sep is the character returned by thousands_sep(). The space character used is the value ct.widen(' '). White space characters are those characters c for which ci.is(space,c) returns true. The number of digits required after the decimal point (if any) is exactly the value returned by frac_digits().

The placement of thousands-separator characters (if any) is determined by the value returned by grouping(), defined identically as the member numpunct<>::do_grouping().

22.2.6.3.1 moneypunct members

[locale.moneypunct.members]

```
decimal_point() const;
charT
charT
             thousands_sep() const;
             grouping()
string
                              const;
string_type curr_symbol()
                              const;
string_type positive_sign() const;
string_type negative_sign() const;
             frac_digits()
                              const;
pattern
             pos_format()
                              const;
pattern
             neg_format()
                              const:
```

²⁵¹⁾ An array of char, rather than an array of part, is specified for pattern::field purely for efficiency.

Each of these functions F returns the result of calling the corresponding virtual member function do_F().

```
22.2.6.3.2 moneypunct virtual functions
                                                                                               [locale.moneypunct.virtuals]
   charT do_decimal_point() const;
          Returns: The radix separator to use in case do_frac_digits() is greater than zero.<sup>252)</sup>
1
   charT do_thousands_sep() const;
          Returns: The digit group separator to use in case do_grouping() specifies a digit grouping pattern. 253)
2
   string do_grouping() const;
          Returns: A pattern defined identically as, but not necessarily equal to, the result of numpunct<charT>::do_-
3
          grouping().<sup>254)</sup>
   string_type do_curr_symbol() const;
          Returns: A string to use as the currency identifier symbol. 255)
   string_type do_positive_sign() const;
   string_type do_negative_sign() const;
          Returns: do_positive_sign() returns the string to use to indicate a positive monetary value; 256 do_nega-
5
          tive_sign() returns the string to use to indicate a negative value.
   int do_frac_digits() const;
          Returns: The number of digits after the decimal radix separator, if any. 257)
6
   pattern do_pos_format() const;
   pattern do_neg_format() const;
7
          Returns: The specializations required in Table 75 (22.1.1.1.1), namely moneypunct<char>, moneypunct<wchar_-
          t>, moneypunct<char, true>, and moneypunct<wchar_t, true>, return an object of type pattern initialized
          to { symbol, sign, none, value }. 258)
   22.2.6.4 Class template moneypunct_byname
                                                                                               [locale.moneypunct.byname]
      namespace std {
        template <class charT, bool Intl = false>
        class moneypunct_byname : public moneypunct<charT, Intl> {
        public:
           typedef money_base::pattern pattern;
           typedef basic_string<charT> string_type;
    <sup>252)</sup> In common U.S. locales this is '.'.
    ^{253)} In common U.S. locales this is ','.
    <sup>254)</sup> To specify grouping by 3s, the value is "\003" not "3").
    <sup>255)</sup> For international specializations (second template parameter true) this is always typically four characters long, usually three letters and a space.
    <sup>256)</sup> This is usually the empty string.
    <sup>257)</sup> In common U.S. locales, this is 2.
    <sup>258)</sup> Note that the international symbol returned by do_curr_sym() usually contains a space, itself; for example, "USD ".
```

22.2.7 The message retrieval category

[category.messages]

Class messages < charT > implements retrieval of strings from message catalogs.

22.2.7.1 Class template messages

[locale.messages]

```
namespace std {
  class messages_base {
  public:
    typedef int catalog;
  };
  template <class charT>
  class messages : public locale::facet, public messages_base {
 public:
    typedef charT char_type;
    typedef basic_string<charT> string_type;
    explicit messages(size_t refs = 0);
    catalog open(const basic_string<char>& fn, const locale&) const;
    string_type get(catalog c, int set, int msgid,
                     const string_type& dfault) const;
    void close(catalog c) const;
    static locale::id id;
  protected:
    "messages();
    virtual catalog do_open(const basic_string<char>&, const locale&) const;
    virtual string_type do_get(catalog, int set, int msgid,
                               const string_type& dfault) const;
    virtual void do_close(catalog) const;
 };
}
```

Values of type messages_base::catalog usable as arguments to members get and close can be obtained only by calling member open.

22.2.7.1.1 messages members

[locale.messages.members]

catalog open(const basic_string<char>& name, const locale& loc) const;

```
1
        Returns: do_open(name, loc).
   string_type get(catalog cat, int set, int msgid,
                   const string_type& dfault) const;
2
        Returns: do_get(cat, set, msgid, dfault).
   void close(catalog cat) const;
        Effects: Calls do_close(cat).
3
```

22.2.7.1.2 messages virtual functions

[locale.messages.virtuals]

```
catalog do_open(const basic_string<char>& name,
                const locale& loc) const;
```

- Returns: A value that may be passed to get() to retrieve a message, from the message catalog identified by 1 the string name according to an implementation-defined mapping. The result can be used until it is passed to close().
- Returns a value less than 0 if no such catalog can be opened. 2
- Remarks: The locale argument loc is used for character set code conversion when retrieving messages, if needed. 3

```
string_type do_get(catalog cat, int set, int msgid,
              const string_type& dfault) const;
```

- Requires: cat shall be a catalog obtained from open() and not yet closed. 4
- 5 Returns: A message identified by arguments set, msgid, and dfault, according to an implementation-defined mapping. If no such message can be found, returns dfault.

```
void do_close(catalog cat) const;
```

- Requires: cat shall be a catalog obtained from open() and not yet closed. 6
- 7 Effects: Releases unspecified resources associated with cat.
- Remarks: The limit on such resources, if any, is implementation-defined. 8

22.2.7.2 Class template messages_byname

[locale.messages.byname]

```
namespace std {
 template <class charT>
  class messages_byname : public messages<charT> {
 public:
    typedef messages_base::catalog catalog;
    typedef basic_string<charT>
                                   string_type;
    explicit messages_byname(const char*, size_t refs = 0);
    explicit messages_byname(const string&, size_t refs = 0);
  protected:
```

```
~messages_byname();
};
```

22.2.8 Program-defined facets

cin.imbue(locale(""));

return (cin.fail() != 0);

double f;

}

cout.imbue(locale::classic());

while (cin >> f) cout << f << endl;

[facets.examples]

- A C++ program may define facets to be added to a locale and used identically as the built-in facets. To create a new facet interface, C++ programs simply derive from locale::facet a class containing a static member: static locale::id id.
- 2 [Note: The locale member function templates verify its type and storage class. —end note]
- 3 [Note: This paragraph is intentionally empty. end note]
- 4 [Example: Traditional global localization is still easy:

```
#include <iostream>
     #include <locale>
     int main(int argc, char** argv) {
       using namespace std;
       locale::global(locale(""));
                                                // set the global locale
                                                // imbue it on all the std streams
       cin.imbue(locale());
       cout.imbue(locale());
       cerr.imbue(locale());
       wcin.imbue(locale());
       wcout.imbue(locale());
       wcerr.imbue(locale());
       return MyObject(argc, argv).doit();
     }
   — end example ]
5 [Example: Greater flexibility is possible:
     #include <iostream>
     #include <locale>
     int main() {
       using namespace std;
```

In a European locale, with input 3.456, 78, output is 3456.78. —end example]

6 This can be important even for simple programs, which may need to write a data file in a fixed format, regardless of a user's preference.

// the user's preferred locale

7 [Example: Here is an example of the use of locales in a library interface.

```
// file: Date.h
#include <iosfwd>
#include <string>
#include <locale>
class Date {
public:
  Date(unsigned day, unsigned month, unsigned year);
  std::string asString(const std::locale& = std::locale());
};
istream& operator>>(istream& s, Date& d);
ostream& operator<<(ostream& s, Date d);</pre>
```

- 8 This example illustrates two architectural uses of class locale.
- The first is as a default argument in Date::asString(), where the default is the global (presumably user-preferred) locale.
- 10 The second is in the operators << and >>, where a locale "hitchhikes" on another object, in this case a stream, to the point where it is needed.

```
// file: Date.C
#include "Date"
                                 //includes <ctime>
#include <sstream>
std::string Date::asString(const std::locale& 1) {
  using namespace std;
  ostringstream s; s.imbue(1);
  s << *this; return s.str();</pre>
std::istream& operator>>(std::istream& s, Date& d) {
  using namespace std;
  istream::sentry cerberos(s);
  if (cerberos) {
    ios_base::iostate err = goodbit;
    struct tm t;
    use_facet< time_get<char> >(s.getloc()).get_date(s, 0, s, err, &t);
    if (!err) d = Date(t.tm_day, t.tm_mon + 1, t.tm_year + 1900);
    s.setstate(err);
  return s;
}
```

- end example]
- 11 A locale object may be extended with a new facet simply by constructing it with an instance of a class derived from locale::facet. The only member a C++ program must define is the static member id, which identifies your class interface as a new facet.
- 12 [Example: Classifying Japanese characters:

```
// file: <jctype>
#include <locale>
namespace My {
  using namespace std;
  class JCtype : public locale::facet {
  public:
    static locale::id id;
                                   // required for use as a new locale facet
    bool is_kanji (wchar_t c) const;
    JCtype() { }
  protected:
    ~JCtype() { }
  };
}
// file: filt.C
#include <iostream>
#include <locale>
                                   // above
#include "jctype"
std::locale::id My::JCtype::id; // the static JCtype member declared above.
int main() {
  using namespace std;
  typedef ctype<wchar_t> wctype;
  locale loc(locale(""),
                                   // the user's preferred locale ...
         new My::JCtype);
                                  // and a new feature ...
  wchar_t c = use_facet<wctype>(loc).widen('!');
  if (!use_facet<My::JCtype>(loc).is_kanji(c))
    cout << "no it isn't!" << endl;</pre>
  return 0;
}
```

- The new facet is used exactly like the built-in facets. end example]
- 14 [Example: Replacing an existing facet is even easier. Here we do not define a member id because we are reusing the numpunct<charT> facet interface:

```
// file: my_bool.C
#include <iostream>
#include <locale>
#include <string>
namespace My {
    using namespace std;
    typedef numpunct_byname<char> cnumpunct;
    class BoolNames: public cnumpunct {
    protected:
        string do_truename() const { return "Oui Oui!"; }
        string do_falsename() const { return "Mais Non!"; }
        "BoolNames() { }
    public:
        BoolNames(const char* name): cnumpunct(name) { }
```

```
};
 int main(int argc, char** argv) {
   using namespace std;
   // make the user's preferred locale, except for...
   locale loc(locale(""), new My::BoolNames(""));
   cout.imbue(loc);
   cout << boolalpha << "Any arguments today? " << (argc > 1) << endl;</pre>
   return 0;
— end example]
```

22.3 Standard code conversion facets

[locale.stdcvt]

- 1 The header <codecvt provides code conversion facets for various character encodings.
- 2 Header <codecvt> synopsis

```
namespace std {
  enum codecvt_mode {
    consume_header = 4,
    generate_header = 2,
    little_endian = 1
  };
  template<class Elem, unsigned long Maxcode = 0x10ffff,
    codecvt_mode Mode = (codecvt_mode)0>
  class codecvt_utf8
    : public codecvt<Elem, char, mbstate_t> {
    // unspecified
  };
  template<class Elem, unsigned long Maxcode = 0x10ffff,</pre>
    codecvt_mode Mode = (codecvt_mode)0>
  class codecvt_utf16
    : public codecvt<Elem, char, mbstate_t> {
    // unspecified
  };
  template < class Elem, unsigned long Maxcode = 0x10ffff,
    codecvt_mode Mode = (codecvt_mode)0>
  class codecvt_utf8_utf16
    : public codecvt<Elem, char, mbstate_t> {
    // unspecified
  };
```

- 3 For each of the three code conversion facets codecvt_utf8, codecvt_utf16, and codecvt_utf8_utf16:
 - Elem is the wide-character type, such as wchar_t, char16_t, or char32_t.

- Maxcode is the largest wide-character code that the facet will read or write without reporting a conversion error.
- If (Mode & consume_header), the facet shall consume an initial header sequence, if present, when reading a multibyte sequence to determine the endianness of the subsequent multibyte sequence to be read.
- If (Mode & generate_header), the facet shall generate an initial header sequence when writing a multibyte sequence to advertise the endianness of the subsequent multibyte sequence to be written.
- If (Mode & little_endian), the facet shall generate a multibyte sequence in little-endian order, as opposed to the default big-endian order.
- 4 For the facet codecvt_utf8:
 - The facet shall convert between UTF-8 multibyte sequences and UCS2 or UCS4 (depending on the size of Elem) within the program.
 - Endianness shall not affect how multibyte sequences are read or written.
 - The multibyte sequences may be written as either a text or a binary file.
- 5 For the facet codecvt_utf16:
 - The facet shall convert between UTF-16 multibyte sequences and UCS2 or UCS4 (depending on the size of Elem) within the program.
 - Multibyte sequences shall be read or written according to the Mode flag, as set out above.
 - The multibyte sequences may be written only as a binary file. Attempting to write to a text file produces undefined behavior.
- 6 For the facet codecvt_utf8_utf16:
 - The facet shall convert between UTF-8 multibyte sequences and UTF-16 (one or two 16-bit codes) within the program.
 - Endianness shall not affect how multibyte sequences are read or written.
 - The multibyte sequences may be written as either a text or a binary file.

SEE ALSO: ISO/IEC 10646-1:1993.

22.4 C Library Locales

[c.locales]

Header <clocale> (Table 86):

Table 86: Header <clocale> synopsis

Type		Name(s)	
Macros:	LC_ALL	LC_COLLATE	LC_CTYPE
	LC_MONETARY NULL	LC_NUMERIC	LC_TIME
Struct:	lconv		
Functions :	localeconv	setlocale	

2 The contents are the same as the Standard C library header <locale.h>.

SEE ALSO: ISO C clause 7.4.

Chapter 23 Containers library

[containers]

- 1 This clause describes components that C++ programs may use to organize collections of information.
- The following subclauses describe container requirements, and components for sequence containers and associative containers, as summarized in Table 87:

Table 87: Containers library summary

Subclause	Header(s)
23.1 Requirements	
23.2 Sequence containers	<array></array>
	<deque></deque>
	<list></list>
	<queue></queue>
	<stack></stack>
	<vector></vector>
23.3 Associative containers	<map></map>
	<set></set>
23.3.5 bitset	 ditset>
23.4 Unordered associative containers	<unordered_map></unordered_map>
	<pre><unordered_set></unordered_set></pre>

23.1 Container requirements

[container.requirements]

- Containers are objects that store other objects. They control allocation and deallocation of these objects through constructors, destructors, insert and erase operations.
- 2 All of the complexity requirements in this clause are stated solely in terms of the number of operations on the contained objects. [Example: the copy constructor of type vector <vector<int> > has linear complexity, even though the complexity of copying each contained vector<int> is itself linear. —end example]
 - Objects stored in these components shall be MoveConstructible and MoveAssignable. If the copy constructor of a container is used, objects stored in that container shall be CopyConstructible. If the copy assignment operator of a sequence container is used, objects stored in that container shall be CopyConstructible and CopyAssignable. If the copy assignment operator of an associative container is used, objects stored in that container shall be CopyConstructible.
- Objects stored in these components shall be constructed using construct_element (20.6.9). For each operation that inserts an element of type T into a container (insert, push_back, push_front, emplace, etc.) with arguments args...

T shall be ConstructibleAsElement, as described in table 88. [Note: If the component is instantiated with a scoped allocator of type A (i.e., an allocator for which is_scoped_allocator<A>::value is true), then construct_element may pass an inner allocator argument to T's constructor. —end note]

In table 88, T denotes an object type, A denotes an allocator, I denotes an allocator of type A::inner_allocator_type (if any), and Args denotes a template parameter pack

Table 88: ConstructibleAsElement<A, T, Args> requirements [constructibleaselement]

expression	post-condition
!(is_scoped_allocator <a>::value && uses_allocator<t, i="">::value)</t,>	true
constructible_with_allocator_prefix <t, args="" i,="">::value</t,>	
constructible_with_allocator_suffix <t, args="" i,="">::value</t,>	

5 In Tables 89 and 90, X denotes a container class containing objects of type T, a and b denote values of type X, u denotes an identifier, r denotes an Ivalue or a const rvalue of type X, and rv denotes a non-const rvalue of type X.

Table 89: Container requirements

expression	return type	operational semantics	assertion/note pre/post-condition	complexity
X::value	T	Schunces	T is	compile time
type			CopyConstructible	
X::reference	lvalue of T			compile time
X::const reference	const lvalue of T			compile time
X::iterator	iterator type whose value type is T		any iterator category except output iterator. convertible to X::const_iterator.	compile time
X::const	constant iterator		any iterator category	compile time
iterator	type whose value type is T		except output iterator	-
X::dif-	signed integral		is identical to the	compile time
ference_type	type		difference type of	
			X::iterator and	
			X::const_iterator	
X::size_type	unsigned		size_type can	compile time
	integral type		represent any	
			non-negative value of	
			difference_type	
X u;			post: u.size() == 0	constant
X();			X().size() == 0	constant
X(a);			Requires: T is	linear
			CopyConstructible. post: a == X(a).	

expression	return type	operational	assertion/note	complexity
		semantics	pre/post-condition	
X u(a);			Requires: T is	linear
•			CopyConstructible.	
X u = a;			post: u == a	
,			Equivalent to:	
			X u; u = a;	
X u(rv);			Requires: T is	constant(Note
			MoveConstructible.	B)
X u = rv;			post: u shall be equal to	
			the value that rv had	
			before this construction	
			Equivalent to:	
			X u; u = rv;	
a = rv;	X&	All existing elements of	a shall be equal to the	constant (Note
		a are either move	value that rv had	C)
		assigned or destroyed	before this construction	
(&a)->~X();	void		note: the destructor is	linear
			applied to every	
			element of a; all the	
			memory is deallocated.	
a.begin();	iterator;		•	constant
_	const			
	iterator for			
	constant a			
a.end();	iterator;			constant
	const			
	iterator for			
	constant a			
a.cbegin();	const	const_cast <x< td=""><td></td><td>constant</td></x<>		constant
	iterator	<pre>const&>(a).begin();</pre>		
a.cend();	const	const_cast <x< td=""><td></td><td>constant</td></x<>		constant
	iterator	<pre>const&>(a).end();</pre>		
a == b	convertible to		== is an equivalence	linear
	bool		relation.a.size() ==	
			b.size() &&	
			equal(a.begin(),	
			a.end(), b.begin()	
a != b	convertible to		Equivalent to: !(a ==	linear
	bool		b)	
a.swap(b);	void		swap(a,b)	(Note A)
r = a	X&		post: r == a.	linear
a.size()	size_type	a.end() -		(Note A)
		a.begin()		

expression	return type	operational semantics	assertion/note pre/post-condition	complexity
a.max_size()	size_type	size() of the largest possible container		(Note A)
a.empty()	convertible to bool	a.size() == 0		constant
a < b	convertible to bool	<pre>lexicographical compare(a.begin(), a.end(), b.begin(), b.end())</pre>	pre: < is defined for values of T. < is a total ordering relationship.	linear
a > b	convertible to bool	b < a		linear
a <= b	convertible to bool	!(a > b)		linear
a >= b	convertible to bool	!(a < b)		linear

Notes: the algorithms swap(), equal() and lexicographical_compare() are defined in clause 25. Those entries marked "(Note A)" should have constant complexity. Those entries marked "(Note B)" have constant complexity unless allocator_propagate_never<X::allocator_type>::value is true, in which case they have linear complexity. Those entries marked "(Note C)" have constant complexity if a.get_allocator() == rv.get_allocator() or if eitherallocator_propagate_on_move_assignment<X::allocator_type>::value is true or allocator_propagate_on_copy_assignment<X::allocator_type>::value is true and linear complexity otherwise.

- The member function size() returns the number of elements in the container. Its semantics is defined by the rules of constructors, inserts, and erases.
- 7 begin() returns an iterator referring to the first element in the container. end() returns an iterator which is the pastthe-end value for the container. If the container is empty, then begin() == end();
- 8 In the expressions

i == i

i != j

i < j

i <= j

i >= j

i > ji - j

where i and j denote objects of a container's iterator type, either or both may be replaced by an object of the container's const_iterator type referring to the same element with no change in semantics.

Copy and move constructors for all container types defined in this clause copy obtain an allocator argument from by calling allocator_propogation_map<allocator_type>::select_for_copy_construction() on their respective first parameters. All other constructors for these container types take an Allocator& argument (20.1.2), an allocator whose value type is the same as the container's value type. A copy of this argument is used for any memory allocation performed, by these constructors and by all member functions, during the lifetime of each container object or until the allocator is replaced. The allocator may be replaced only via assignment or swap(). Allocator replacement is performed by calling allocator_propogation_map<allocator_type>::move_assign(), allocator_propogation_map<allocator_type>::move_assign(), or allocator_propogation_map<allocator_type>::swap() within the implementation of the corresponding container operation. In all container types defined in this clause, the member get_allocator() returns a copy of the Allocator object used to construct the container, or to replace the allocator.²⁵⁹

10 If the iterator type of a container belongs to the bidirectional or random access iterator categories (24.1), the container is called *reversible* and satisfies the additional requirements in Table 90.

expression	return type	assertion/note pre/post-condition	complexity
X::reverse iterator	iterator type pointing to T	reverse_iterator <iterator></iterator>	compile time
X::const reverse iterator	iterator type pointing to const T	reverse_iterator <const iterator=""></const>	compile time
a.rbegin()	reverse_iterator; const_reverse_iterator for constant a	reverse_iterator(end())	constant
a.rend()	reverse_iterator; const_reverse_iterator for constant a	reverse_iterator(begin())	constant
a.crbegin();	const_reverse_iterator	<pre>const_cast<x const&="">(a).rbegin();</x></pre>	constant
a.crend();	const_reverse_iterator	<pre>const_cast<x const&="">(a).rend();</x></pre>	constant

Table 90: Reversible container requirements

- 11 Unless otherwise specified (see 23.2.2.3 and 23.2.6.4) all container types defined in this clause meet the following additional requirements:
 - if an exception is thrown by an insert() function while inserting a single element, that function has no effects.
 - if an exception is thrown by a push_back() or push_front() function, that function has no effects.
 - no erase(), pop_back() or pop_front() function throws an exception.
 - no copy constructor or assignment operator of a returned iterator throws an exception.
 - no swap() function throws an exception unless that exception is thrown by the copy constructor or assignment operator of the container's Compare object (if any; see 23.1.2).

²⁵⁹⁾ As specified in 20.1.2, paragraphs 4-5, the semantics described in this clause applies only to the case where allocators compare equal.

15

- no swap() function invalidates any references, pointers, or iterators referring to the elements of the containers being swapped.
- Unless otherwise specified (either explicitly or by defining a function in terms of other functions), invoking a container member function or passing a container as an argument to a library function shall not invalidate iterators to, or change the values of, objects within that container.
- Objects passed to member functions of a container as rvalue references shall not be elements of that container. No diagnostic required.
- All of the containers defined in this clause and in clause (21.3) except array meet the additional requirements of an allocator-aware container, as described in Table 91.

In Table 91, X denotes an allocator-aware container class with a value_type of T using allocator of type A, u denotes a variable, t denotes an Ivalue or a const rvalue of type X, rv denotes a non-const rvalue of type X, m is a value of type A, and Q is an allocator type.

Table 91: Allocator-aware container requirements

expression	return type	assertion/note pre/post-condition	complexity
allocator_type	е <u>А</u>	Requires: allocator_type::value_type is the same as X::value_type.	compile time
uses_allo- cator <x, q=""></x,>	derived from true_type or false_type	true_type if Q is convertible to A	compile time
<pre>construct- ible_with allocator suffix<x></x></pre>	derived from true_type		compile time
<pre>get allocator()</pre>	<u>A</u>		constant
X() Xu;		Requires: A is DefaultConstructible post: u.size() == 0, get_allocator() == A()	constant
X(m) Xu(m);		<pre>post: u.size() == 0, get_allocator() == m</pre>	constant
X(t, m) Xu(t, m);		<pre>Requires: ConstructibleAsElement<a, get_allocator()="=" m<="" post:="" pre="" t,="" u="="></a,></pre>	linear T>
X(rv, m)		Requires: ConstructibleAsElement <a, t&&="" t,=""></a,>	<pre>constant if m == rv.get_allocat otherwise linear</pre>

expression	return type	assertion/note pre/post-condition	complexity
Xu(rv, m);		post: u shall be equal to the value	
		that rv had before this	
		construction,	
		<pre>get_allocator() == m</pre>	

23.1.1 Sequence containers

[sequence.reqmts]

- A sequence container organizes a finite set of objects, all of the same type, into a strictly linear arrangement. The library provides three basic kinds of sequence containers: vector, list, and deque. It also provides container adaptors that make it easy to construct abstract data types, such as stacks or queues, out of the basic sequence container kinds (or out of other kinds of sequence containers that the user might define).
- vector, list, and deque offer the programmer different complexity trade-offs and should be used accordingly. vector is the type of sequence container that should be used by default. list should be used when there are frequent insertions and deletions from the middle of the sequence. deque is the data structure of choice when most insertions and deletions take place at the beginning or at the end of the sequence.
- In Tables 92 and 93, X denotes a sequence container class, a denotes a value of X containing elements of type T, A denotes X::allocator_type if it exists and std::allocator<T> if it doesn't,, i and j denote iterators satisfying input iterator requirements and refer to elements implicitly convertible to value_type, [i, j) denotes a valid range, n denotes a value of X::size_type, p denotes a valid const iterator to a, q denotes a valid dereferenceable const iterator to a, [q1, q2) denotes a valid range of const iterators in a, t denotes an Ivalue or a const rvalue of X::value_type, and rv denotes a non-const rvalue of X::value_type. Args denotes a template parameter pack; args denotes a function parameter pack with the pattern Args&&.
- 4 The complexities of the expressions are sequence dependent.

Table 92: Sequence container requirements (in addition to container)

expression	return type	assertion/note pre/post-condition
X(n, t)		Requires: T shall be CopyConstructible.
X a(n, t)		post: size() == n
		Constructs a sequence container with n copies of t
X(i, j)		Requires: If the iterator's dereference operation
X a(i, j)		returns an Ivalue or a const rvalue, T shall be
		CopyConstructible. Each iterator in the range
		[i,j) shall be dereferenced exactly once.
		post: size() == distance between i and j
		Constructs a sequence container equal to the range
		[i, j)
a.emplace(p, args);	iterator	Requires: ConstructibleAsElement <a,< td=""></a,<>
		T, Args>. Inserts an object of type T constructed
		with T(std::forward <args>(args)).</args>

expression	return type	assertion/note
		pre/post-condition
a.insert(p,t)	iterator	Requires: T shall be CopyConstructible
_		ConstructibleAsElement <a, args="" t,=""> and T</a,>
		shall be CopyAssignable.
		Inserts a copy of t before p.
a.insert(p,rv)	iterator	Requires: ConstructibleAsElement <a,< td=""></a,<>
		T, T&&> and T shall be MoveAssignable. Inserts
		a copy of rv before p.
a.insert(p,n,t)	void	Requires: T shall be CopyConstructible and
		CopyAssignable.
		Inserts n copies of t before p.
a.insert(p,i,j)	void	Requires: If the iterator's dereference operation
		returns an Ivalue or a const rvalue, T shall be
		CopyConstructible. Each iterator in the range
		[i,j) shall be dereferenced exactly once.
		pre: i and j are not iterators into a.
		Inserts copies of elements in [i, j) before p
a.erase(q)	iterator	Requires: T shall be MoveAssignable. Erases the
		element pointed to by q
a.erase(q1,q2)	iterator	Requires: T shall be MoveAssignable. Erases the
		elements in the range [q1, q2).
a.clear()	void	erase(begin(), end())
		post: size() == 0
a.assign(i,j)	void	Requires: If the iterator's dereference operation
		returns an lvalue or a const rvalue, T shall be
		CopyConstructible and CopyAssignable.
		Each iterator in the range [i,j) shall be
		dereferenced exactly once.
		pre: i, j are not iterators into a.
		Replaces elements in a with a copy of [i, j).
a.assign(n,t)	void	Requires: T shall be CopyConstructible and
		CopyAssignable.
		pre: t is not a reference into a.
		Replaces elements in a with n copies of t.

- 5 iterator and const_iterator types for sequence containers shall be at least of the forward iterator category.
- 6 The iterator returned from a.insert(p,t) points to the copy of t inserted into a.
- The iterator returned from a.erase(q) points to the element immediately following q prior to the element being erased. If no such element exists, a.end() is returned.
- 8 The iterator returned by a.erase (q1,q2) points to the element pointed to by q2 prior to any elements being erased. If no such element exists, a.end() is returned.
- 9 For every sequence container defined in this clause and in clause 21:

— If the constructor

```
template <class InputIterator>
X(InputIterator first, InputIterator last,
  const allocator_type& alloc = allocator_type())
```

is called with a type InputIterator that does not qualify as an input iterator, then the constructor will behave as if the overloaded constructor:

```
X(size_type, const value_type& = value_type(),
  const allocator_type& = allocator_type())
```

were called instead, with the arguments static_cast<size_type>(first), last and alloc, respectively.

— If the member functions of the forms:

are called with a type InputIterator that does not qualify as an input iterator, then these functions will behave as if the overloaded member functions:

```
rt fx1(iterator, size_type, const value_type&);
rt fx2(size_type, const value_type&);
rt fx3(iterator, iterator, size_type, const value_type&);
```

were called instead, with the same arguments.

- In the previous paragraph the alternative binding will fail if first is not implicitly convertible to X::size_type or if last is not implicitly convertible to X::value_type.
- 11 The extent to which an implementation determines that a type cannot be an input iterator is unspecified, except that as a minimum integral types shall not qualify as input iterators.
- Table 93 lists operations that are provided for some types of sequence containers but not others. An implementation shall provide these operations for all container types shown in the "container" column, and shall implement them so as to take amortized constant time.

Table 93: Optional sequence container operations

expression	return type	assertion/note	container
		pre/post-condition	
a.front()	reference; const_reference	*a.begin()	vector, list,
	for constant a		deque,
			basic_string
a.back()	reference; const_reference	{ iterator tmp = a.end();	vector, list,
	for constant a	tmp;	deque,
		return *tmp; }	basic_string
a.push	void	a.emplace(a.begin(),	list, deque
front(args)		<pre>std::forward<args>(args))</args></pre>	
		Requires:	
		ConstructibleAsElement <a,< td=""><td></td></a,<>	
		T, Args>	
a.push	void	a.emplace(a.end(),	list, deque,
back(args)		<pre>std::forward<args>(args))</args></pre>	vector
		Requires:	
		ConstructibleAsElement <a,< td=""><td></td></a,<>	
		T, Args>	
a.pop	void	a.erase(a.begin())	list, deque
front()			
a.pop_back()	void	{ iterator tmp = a.end();	vector, list,
		tmp;	deque,
		<pre>a.erase(tmp); }</pre>	basic_string
a[n]	reference; const_reference	*(a.begin() + n)	vector, deque,
	for constant a		<pre>basic_string,</pre>
			match
			results
a.at(n)	reference; const_reference	*(a.begin() + n)	vector, deque
	for constant a		

The member function at() provides bounds-checked access to container elements. at() throws out_of_range if n >= a.size().

23.1.2 Associative containers

[associative.reqmts]

- Associative containers provide an ability for fast retrieval of data based on keys. The library provides four basic kinds of associative containers: set, multiset, map and multimap.
- Each associative container is parameterized on Key and an ordering relation Compare that induces a strict weak ordering (25.3) on elements of Key. In addition, map and multimap associate an arbitrary type T with the Key. The object of type Compare is called the *comparison object* of a container. This comparison object may be a pointer to function or an object of a type with an appropriate function call operator. If the Compare type uses an allocator, then it conforms to the same rules as a container item; the container will construct the comparison object with the allocator appropriate to

the allocator-related traits of the Compare type and whether is_scoped_allocator is true for the container's allocator type.

- The phrase "equivalence of keys" means the equivalence relation imposed by the comparison and *not* the operator== on keys. That is, two keys k1 and k2 are considered to be equivalent if for the comparison object comp, comp(k1, k2) == false && comp(k2, k1) == false. For any two keys k1 and k2 in the same container, calling comp(k1, k2) shall always return the same value.
- 4 An associative container supports *unique keys* if it may contain at most one element for each key. Otherwise, it supports *equivalent keys*. The set and map classes support unique keys; the multiset and multimap classes support equivalent keys. For multiset and multimap, insert and erase preserve the relative ordering of equivalent elements.
- 5 For set and multiset the value type is the same as the key type. For map and multimap it is equal to pair<const Key, T>. Keys in an associative container are immutable.
- 6 iterator of an associative container is of the bidirectional iterator category. For associative containers where the value type is the same as the key type, both iterator and const_iterator are constant iterators. It is unspecified whether or not iterator and const_iterator are the same type.
- In Table 94, X denotes an associative container class, a denotes a value of X, a_uniq denotes a value of X when X supports unique keys, a_eq denotes a value of X when X supports multiple keys, u denotes an identifier, r denotes an Ivalue or a const rvalue of type X, rv denotes a non-const rvalue of type X, i and j satisfy input iterator requirements and refer to elements implicitly convertible to value_type, [i,j) denotes a valid range, p denotes a valid const iterator to a, q denotes a valid dereferenceable const iterator to a, [q1, q2) denotes a valid range of const iterators in a, t denotes a value of X::value_type, k denotes a value of X::key_type and c denotes a value of type X::key_compare. A denotes the storage allocator used by X, if any, or std::allocator<X::value_type> otherwise, and m denotes an allocator of a type convertible to A.

Table 94: Associative container requirements (in addition to container)

expression	return type	assertion/note	complexity
		pre/post-condition	
X::key_type	Key	Key is CopyConstructible and	compile time
		CopyAssignable	
X::key	Compare	defaults to less <key_type></key_type>	compile time
compare			
X::value	a binary predicate	is the same as key_compare for	compile time
compare	type	set and multiset; is an ordering	
		relation on pairs induced by the	
		first component (i.e. Key) for map	
		and multimap.	
X(c)		Requires:	constant
X a(c);		ConstructibleAsElement <a,< td=""><td></td></a,<>	
		key_compare, key_compare>.	
		Constructs an empty container.	
		Uses a copy of c as a comparison	
		object.	

expression	return type	assertion/note pre/post-condition	complexity
X() X a;		Requires: ConstructibleAsElement <a, key_compare="" key_compare,="">. Constructs an empty container.</a,>	constant
X(i,j,c)		Uses Compare() as a comparison object Requires:	$N \log N$ in general (N is the
X a(i,j,c);		ConstructibleAsElement <a, key_compare="" key_compare,="">. Constructs an empty container and inserts elements from the range [i, j) into it; uses c as a comparison object.</a,>	distance from i to j); linear if [i, j) is sorted with value_comp()
X(i,j) X a(i,j);		Requires: ConstructibleAsElement <a, key_compare="" key_compare,="">. Same as above, but uses Compare() as a comparison object</a,>	same as above
a.key comp()	X::key compare	returns the comparison object out of which a was constructed.	constant
a.value comp()	X::value compare	returns an object of value_compare constructed out of the comparison object	constant
a_uniq.em- place(args)	pair <iterator, bool=""></iterator,>	inserts a T object t constructed with std::forward <args>(args) if and only if there is no element in the container with key equivalent to the key of t. The bool component of the returned pair is true if and only if the insertion takes place, and the iterator component of the pair points to the element with key equivalent to the key of t.</args>	logarithmic
a_eq.em- place(args)	iterator	inserts a T object t constructed with std::forward <args>(args) and returns the iterator pointing to the newly inserted element.</args>	logarithmic

expression	return type	assertion/note	complexity
		pre/post-condition	
a. emplace(p, args)	iterator	equivalent to a.emplace(std::forward <args>(args) Return value is an iterator pointing to the element with the key equivalent to the newly inserted element. The const_iterator p is a hint pointing to where the search</args>	logarithmic in general, but). amortized constant if the element is inserted right after r
		should start. Implementations are	
a_uniq. insert(t)	pair <iterator, bool=""></iterator,>	permitted to ignore the hint. inserts t if and only if there is no element in the container with key equivalent to the key of t. The bool component of the returned pair is true if and only if the insertion takes place, and the iterator component of the pair points to the element with key equivalent to the key of t.	logarithmic
a eq.insert(t)	iterator	inserts t and returns the iterator pointing to the newly inserted element. If a range containing elements equivalent to t exists in a_eq, t is inserted at the end of that range.	logarithmic
a.insert(p, t)	iterator	inserts t if and only if there is no element with key equivalent to the key of t in containers with unique keys; always inserts t in containers with equivalent keys. always returns the iterator pointing to the element with key equivalent to the key of t. t is inserted as close as possible to the position just prior to p.	logarithmic in general, but amortized constant if t is inserted right before p.
a.insert(i, j)	void	pre: i, j are not iterators into a. inserts each element from the range [i,j) if and only if there is no element with key equivalent to the key of that element in containers with unique keys; always inserts that element in containers with equivalent keys.	$N\log(\operatorname{size}()+N)$ (N is the distance from i to j)

expression	return type	assertion/note	complexity
		pre/post-condition	
a.erase(k)	size_type	erases all elements in the	$\log(\text{size}()) + \text{count}(k)$
		container with key equivalent to k.	
		returns the number of erased	
		elements.	
a.erase(q)	iterator	erases the element pointed to by q.	amortized constant
		Returns an iterator pointing to the	
		element immediately following q	
		prior to the element being erased.	
		If no such element exists, returns	
		a.end().	
a.erase(q1,	iterator	erases all the elements in the	$\log(\text{size}()) + N$ where N is the
q2)		range [q1,q2). Returns q2.	distance from q1 to q2.
a.clear()	void	erase(a.begin(),a.end())	linear in size().
		post: size() == 0	
a.find(k)	iterator;	returns an iterator pointing to an	logarithmic
	const	element with the key equivalent to	_
	iterator for	k, or a.end() if such an element	
	constant a.	is not found	
a.count(k)	size_type	returns the number of elements	$\log(\text{size}()) + \text{count}(k)$
		with key equivalent to k	
a.lower	iterator;	returns an iterator pointing to the	logarithmic
bound(k)	const	first element with key not less	_
	iterator for	than k, or a.end() if such an	
	constant a.	element is not found.	
a.upper	iterator;	returns an iterator pointing to the	logarithmic
bound(k)	const	first element with key greater than	_
	iterator for	k, or a.end() if such an element	
	constant a.	is not found.	
a.equal	pair <iterator,< td=""><td>equivalent to make</td><td>logarithmic</td></iterator,<>	equivalent to make	logarithmic
range(k)	iterator>;	pair(a.lower_bound(k),	-
<u> </u>	pair <const< td=""><td>a.upper_bound(k)).</td><td></td></const<>	a.upper_bound(k)).	
	iterator,		
	const_itera-		
	tor> for constant		
	a.		

- 8 The insert members shall not affect the validity of iterators and references to the container, and the erase members shall invalidate only iterators and references to the erased elements.
- The fundamental property of iterators of associative containers is that they iterate through the containers in the nondescending order of keys where non-descending is defined by the comparison that was used to construct them. For any two dereferenceable iterators i and j such that distance from i to j is positive,

```
value_comp(*j, *i) == false
```

10 For associative containers with unique keys the stronger condition holds,

```
value_comp(*i, *j) != false.
```

When an associative container is constructed by passing a comparison object the container shall not store a pointer or reference to the passed object, even if that object is passed by reference. When an associative container is copied, either through a copy constructor or an assignment operator, the target container shall then use the comparison object from the container being copied, as if that comparison object had been passed to the target container in its constructor.

23.1.3 Unordered associative containers

[unord.req]

- Unordered associative containers provide an ability for fast retrieval of data based on keys. The worst-case complexity for most operations is linear, but the average case is much faster. The library provides four unordered associative containers: unordered_set, unordered_map, unordered_multiset, and unordered_multimap.
- 2 Unordered associative containers conform to the requirements for Containers (23.1), except that the expressions in table 95 are not required to be valid, where a and b denote values of a type X, and X is an unordered associative container class:

Table 95: Container requirements that are not required for unordered associative containers

unsupported expressions			
a == b			
a != b			
a < b			
a > b			
a <= b			
a >= b			

- Each unordered associative container is parameterized by Key, by a function object Hash that acts as a hash function for values of type Key, and by a binary predicate Pred that induces an equivalence relation on values of type Key. Additionally, unordered_map and unordered_multimap associate an arbitrary mapped type T with the Key. If the Hash or the Pred type uses an allocator, it shall conform to the same rules as container items; the container will construct the Hash and Pred objects with the allocator appropriate to the the allocator-related traits of the Hash and Pred types and whether is_scoped_allocator is true for the container's allocator type.
- 4 A hash function is a function object that takes a single argument of type Key and returns a value of type std::size_t.
- 5 Two values k1 and k2 of type Key are considered equal if the container's equality function object returns true when passed those values. If k1 and k2 are equal, the hash function shall return the same value for both.
- An unordered associative container supports *unique keys* if it may contain at most one element for each key. Otherwise, it supports *equivalent keys*. unordered_set and unordered_map support unique keys. unordered_multiset and unordered_multimap support equivalent keys. In containers that support equivalent keys, elements with equivalent keys are adjacent to each other.
- 7 For unordered_set and unordered_multiset the value type is the same as the key type. For unordered_map and unordered_multimap it is std::pair<const Key, T>.

- The elements of an unordered associative container are organized into *buckets*. Keys with the same hash code appear in the same bucket. The number of buckets is automatically increased as elements are added to an unordered associative container, so that the average number of elements per bucket is kept below a bound. Rehashing invalidates iterators, changes ordering between elements, and changes which buckets elements appear in, but does not invalidate pointers or references to elements.
- In table 96: X is an unordered associative container class, a is an object of type X, b is a possibly const object of type X, a_uniq is an object of type X when X supports unique keys, a_eq is an object of type X when X supports equivalent keys, i and j are input iterators that refer to value_type, [i, j) is a valid range, p and q2 are valid const iterators to a, q and q1 are valid dereferenceable const iterators to a, [q1, q2) is a valid range in a, t is a value of type X::value_type, k is a value of type key_type, hf is a possibly const value of type hasher, eq is a possibly const value of type key_equal, n is a value of type size_type, and z is a value of type float.

Table 96: Unordered associative container requirements (in addition to container)

expression	return type	assertion/note pre/post-condition	complexity
X::key_type	Key	Key shall be CopyAssignable and CopyConstructible	compile time
X::hasher	Hash	Hash shall be a unary function object type such that the expression hf(k) has type std::size_t.	compile time
X::key_equal	Pred	Pred shall be a binary predicate that takes two arguments of type Key. Pred is an equivalence relation.	compile time
X::local_iterator	An iterator type whose category, value type, difference type, and pointer and reference types are the same as X::iterator's.	A local_iterator object may be used to iterate through a single bucket, but may not be used to iterate across buckets.	compile time
X::const_local iterator	An iterator type whose category, value type, difference type, and pointer and reference types are the same as X::const_iterator's.	A const_local_iterator object may be used to iterate through a single bucket, but may not be used to iterate across buckets.	compile time
X(n, hf, eq) X a(n, hf, eq)	X	Constructs an empty container with at least n buckets, using hf as the hash function and eq as the key equality predicate.	$\mathscr{O}(n)$
X(n, hf) X a(n, hf)	X	Constructs an empty container with at least n buckets, using hf as the hash function and key_equal() as the key equality predicate.	$\mathscr{O}(n)$

expression	return type	assertion/note pre/post-condition	complexity
X(n) X a(n)	X	Constructs an empty container with at least n buckets, using hasher() as the hash function and key_equal() as the key equality	$\mathscr{O}(n)$
X() X a	X	predicate. Constructs an empty container with an unspecified number of buckets, using hasher() as the hash function and key_equal as the key	constant
X(i, j, n, hf, eq) X a(i, j, n, hf, eq)	X	equality predicate. Constructs an empty container with at least n buckets, using hf as the hash function and eq as the key equality predicate, and inserts elements from [i, j) into it.	Average case $\mathcal{O}(N)$ (N is distance(i, j)), worst case $\mathcal{O}(N^2)$
X(i, j, n, hf) X a(i, j, n, hf)	X	Constructs an empty container with at least n buckets, using hf as the hash function and key_equal() as the key equality predicate, and inserts elements from [i, j) into it.	Average case $\mathcal{O}(N)$ (N is distance(i, j)), worst case $\mathcal{O}(N^2)$
X(i, j, n) X a(i, j, n)	X	Constructs an empty container with at least n buckets, using hasher() as the hash function and key_equal() as the key equality predicate, and inserts elements from [i, j) into it.	Average case $\mathcal{O}(N)$ (N is distance(i, j)), worst case $\mathcal{O}(N^2)$
X(i, j) X a(i, j)	X	Constructs an empty container with an unspecified number of buckets, using hasher() as the hash function and key_equal as the key equality predicate, and inserts elements from [i, j) into it.	Average case $\mathcal{O}(N)$ (N is distance(i, j)), worst case $\mathcal{O}(N^2)$
X(b) X a(b)	X	Copy constructor. In addition to the contained elements, copies the hash function, predicate, and maximum load factor.	Average case linear in b.size(), worst case quadratic.
a = b	X	Copy assignment operator. In addition to the contained elements, copies the hash function, predicate, and maximum load factor.	Average case linear in b.size(), worst case quadratic.
b.hash_function()	hasher	Returns b's hash function.	constant
b.key_eq()	key_equal	Returns b's key equality predicate.	constant

expression	return type	assertion/note pre/post-condition	complexity
a_uniq.	pair <iterator, bool=""></iterator,>	inserts a T object t constructed with	Average case
emplace(args)		std::forward <args>(args)</args>	$\mathcal{O}(1)$, worst case
		if and only if there is no element in	$\mathscr{O}(\mathtt{a_uniq}.$
		the container with key equivalent to	size()).
		the key of t. The bool component	
		of the returned pair is true if and	
		only if the insertion takes place,	
		and the iterator component of the	
		pair points to the element with key	
		equivalent to the key of t.	
a_eq. emplace(args)	iterator	inserts a T object t constructed with	Average case
		std::forward <args>(args)</args>	$\mathcal{O}(1)$, worst case
		and returns the iterator pointing to	$\mathscr{O}(\mathtt{a_eq}.$
		the newly inserted element.	size()).
a. emplace(p, args)	iterator	equivalent to a.emplace(Average case
		std::forward <args>(args)).</args>	_
		Return value is an iterator pointing	$\mathcal{O}(a. size()).$
		to the element with the key	
		equivalent to the newly inserted	
		element. The const_iterator p	
		is a hint pointing to where the	
		search should start.	
		Implementations are permitted to	
		ignore the hint.	
a_uniq.insert(t)	pair <iterator, bool=""></iterator,>	Inserts t if and only if there is no	Average case
1	1	element in the container with key	$\mathcal{O}(1)$, worst case
		equivalent to the key of t. The	$\mathscr{O}(\mathtt{a_uniq})$
		bool component of the returned	.size()).
		pair indicates whether the insertion	
		takes place, and the iterator	
		component points to the element	
		with key equivalent to the key of t.	
a_eq.insert(t)	iterator	Inserts t, and returns an iterator	Average case
		pointing to the newly inserted	$\mathcal{O}(1)$, worst case
		element.	$\mathcal{O}(a_eq$
			.size()).
a.insert(q, t)	iterator	Equivalent to a.insert(t). Return	Average case
		value is an iterator pointing to the	$\mathcal{O}(1)$, worst case
		element with the key equivalent to	$\mathscr{O}(a.size()).$
		that of t. The iterator q is a hint	- (2.2220()).
		pointing to where the search should	
		start. Implementations are	
		permitted to ignore the hint.	
		permitted to ignore the mint.	

expression	return type	assertion/note pre/post-condition	complexity
a.insert(i, j)	void	Pre: i and j are not iterators in a. Equivalent to a.insert(t) for each element in [i,j).	Average case $\mathcal{O}(N)$, where N is distance(i, j). Worst case $\mathcal{O}(N * a.size())$.
a.erase(k)	size_type	Erases all elements with key equivalent to k. Returns the number of elements erased.	Average case $\mathcal{O}(\texttt{a.count}(\texttt{k}))$. Worst case $\mathcal{O}(\texttt{a.size}())$.
a.erase(q)	iterator	Erases the element pointed to by q. Return value is the iterator immediately following q prior to the erasure.	Average case $\mathcal{O}(1)$, worst case $\mathcal{O}(a.size())$.
a.erase(q1, q2)	iterator	Erases all elements in the range [q1, q2). Return value is the iterator immediately following the erased elements prior to the erasure.	Average case linear in distance(q1, q2), worst case $\mathcal{O}(a.size())$.
a.clear()	void	Erases all elements in the container. Post: a.size() == 0	Linear.
b.find(k)	<pre>iterator; const_iterator for const b.</pre>	Returns an iterator pointing to an element with key equivalent to k, or b.end() if no such element exists.	Average case $\mathcal{O}(1)$, worst case $\mathcal{O}(b.size())$.
b.count(k)	size_type	Returns the number of elements with key equivalent to k.	Average case $\mathcal{O}(1)$, worst case $\mathcal{O}(b.size())$.
b.equal_range(k)	<pre>pair<iterator, iterator="">; pair<const_iterator, const_iterator=""> for const b.</const_iterator,></iterator,></pre>	Returns a range containing all elements with keys equivalent to k. Returns make_pair(b.end(), b.end()) if no such elements exist.	Average case $\mathcal{O}(b.count(k))$. Worst case $\mathcal{O}(b.size())$.
b.bucket_count()	size_type	Returns the number of buckets that b contains.	Constant
b.max_bucket_count()	size_type	Returns an upper bound on the number of buckets that b might ever contain.	Constant
b.bucket(k)	size_type	Returns the index of the bucket in which elements with keys equivalent to k would be found, if any such element existed. Post: the return value shall be in the range [0, b.bucket_count()).	Constant

expression	return type	assertion/note pre/post-condition	complexity
b.bucket_size(n)	size_type	Pre: n shall be in the range [0,	$\mathscr{O}(\texttt{b.bucket}_ ext{-}$
		b.bucket_count()). Returns the	size(n))
		number of elements in the n th	
		bucket.	
b.begin(n)	<pre>local_iterator;</pre>	Pre: n shall be in the range [0,	Constant
	const_local_iterator	b.bucket_count()). Note:	
	for const b.	[b.begin(n), b.end(n)) is a	
		valid range containing all of the	
		elements in the n th bucket.	
b.end(n)	<pre>local_iterator;</pre>	Pre: n shall be in the range [0,	Constant
	const_local_iterator	<pre>b.bucket_count()).</pre>	
	for const b.		
b.load_factor()	float	Returns the average number of	Constant
		elements per bucket.	
b.max_load_factor()	float	Returns a positive number that the	Constant
		container attempts to keep the load	
		factor less than or equal to. The	
		container automatically increases	
		the number of buckets as necessary	
		to keep the load factor below this	
		number.	
a.max_load_factor(z)	void	Pre: z shall be positive. Changes	Constant
		the container's maximum load load	
		factor, using z as a hint.	
a.rehash(n)	void	<pre>Post: a.bucket_count() ></pre>	Average case
		a.size() /	linear in
		$a.max_load_factor()$ and	<pre>a.size(), worst</pre>
		a.bucket_count() >= n.	case quadratic.

- 10 Unordered associative containers are not required to support the expressions a == b or a != b. [*Note:* This is because the container requirements define operator equality in terms of equality of ranges. Since the elements of an unordered associative container appear in an arbitrary order, range equality is not a useful operation. end note]
- 11 The iterator types iterator and const_iterator of an unordered associative container are of at least the forward iterator category. For unordered associative containers where the key type and value type are the same, both iterator and const_iterator are const iterators.
- 12 The insert members shall not affect the validity of references to container elements, but may invalidate all iterators to the container. The erase members shall invalidate only iterators and references to the erased elements.
- 13 The insert members shall not affect the validity of iterators if (N+n) < z * B, where N is the number of elements in the container prior to the insert operation, n is the number of elements inserted, B is the container's bucket count, and z

is the container's maximum load factor.

23.1.3.1 Exception safety guarantees

[unord.req.except]

- 1 For unordered associative containers, no clear() function throws an exception. No erase() function throws an exception unless that exception is thrown by the container's Hash or Pred object (if any).
- 2 For unordered associative containers, if an exception is thrown by any operation other than the container's hash function from within an insert() function inserting a single element, the insert() function has no effect.
- 3 For unordered associative containers, no swap function throws an exception unless that exception is thrown by the copy constructor or copy assignment operator of the container's Hash or Pred object (if any).
- 4 For unordered associative containers, if an exception is thrown from within a rehash() function other than by the container's hash function or comparison function, the rehash() function has no effect.

23.2 Sequence containers

[sequences]

Headers <array>, <deque>, <forward_list>, <list>, <queue>, <stack>, and <vector>.

Header <array> synopsis

```
namespace std {
  template <class T, size_t N > struct array;
  template <class T, size_t N>
    bool operator == (const array < T, N>& x, const array < T, N>& y);
  template <class T, size_t N>
    bool operator!=(const array<T,N>& x, const array<T,N>& y);
  template <class T, size_t N>
    bool operator<(const array<T,N>& x, const array<T,N>& y);
 template <class T, size_t N>
    bool operator>(const array<T,N>& x, const array<T,N>& y);
  template <class T, size_t N>
    bool operator<=(const array<T,N>& x, const array<T,N>& y);
  template <class T, size_t N>
   bool operator>=(const array<T,N>& x, const array<T,N>& y);
  template <class T, size_t N >
    void swap(array<T,N>& x, array<T,N>& y);
  template <class T> class tuple_size;
  template <int I, class T> class tuple_element;
  template <class T, size_t N>
    struct tuple_size<array<T, N> >;
  template <int I, class T, size_t N>
    struct tuple_element<I, array<T, N> >;
  template <int I, class T, size_t N>
    T& get(array<T, N>&);
 template <int I, class T, size_t N>
    const T& get(const array<T, N>&);
}
```

Header <deque> synopsis

bool operator< (const list<T,Allocator>& x, const list<T,Allocator>& y);

```
template <class T, class Allocator>
      bool operator!=(const list<T,Allocator>& x, const list<T,Allocator>& y);
    template <class T, class Allocator>
      bool operator> (const list<T,Allocator>& x, const list<T,Allocator>& y);
    template <class T, class Allocator>
      bool operator>=(const list<T,Allocator>& x, const list<T,Allocator>& y);
    template <class T, class Allocator>
      bool operator<=(const list<T,Allocator>& x, const list<T,Allocator>& y);
    template <class T, class Allocator>
      void swap(list<T,Allocator>& x, list<T,Allocator>& y);
    template <class T, class Allocator>
      void swap(list<T,Allocator>&& x, list<T,Allocator>& y);
    template <class T, class Allocator>
      void swap(list<T,Allocator>& x, list<T,Allocator>&& y);
Header <queue> synopsis
  namespace std {
    template <class T, class Container = deque<T> > class queue;
    template <class T, class Container>
      bool operator == (const queue < T, Container > & x, const queue < T, Container > & y);
    template <class T, class Container>
      bool operator< (const queue<T, Container>& x,const queue<T, Container>& y);
   template <class T, class Container>
      bool operator!=(const queue<T, Container>& x,const queue<T, Container>& y);
    template <class T, class Container>
      bool operator> (const queue<T, Container>& x,const queue<T, Container>& y);
    template <class T, class Container>
      bool operator>=(const queue<T, Container>& x,const queue<T, Container>& y);
    template <class T, class Container>
      bool operator<=(const queue<T, Container>& x,const queue<T, Container>& y);
    template <class T, class Allocator>
      void swap(queue<T,Allocator>& x, queue<T,Allocator>& y);
    template <class T, class Allocator>
      void swap(queue<T,Allocator>&& x, queue<T,Allocator>& y);
    template <class T, class Allocator>
      void swap(queue<T,Allocator>& x, queue<T,Allocator>&& y);
    template <class T, class Container = vector<T>,
          class Compare = less<typename Container::value_type> >
    class priority_queue;
    template <class T, class Allocator>
      void swap(priority_queue<T,Allocator>& x, priority_queue<T,Allocator>& y);
    template <class T, class Allocator>
      void swap(priority_queue<T,Allocator>&& x, priority_queue<T,Allocator>& y);
    template <class T, class Allocator>
      void swap(priority_queue<T,Allocator>& x, priority_queue<T,Allocator>&& y);
```

```
Header <stack> synopsis
 namespace std {
    template <class T, class Container = deque<T> > class stack;
    template <class T, class Container>
     bool operator==(const stack<T, Container>& x,const stack<T, Container>& y);
    template <class T, class Container>
     bool operator< (const stack<T, Container>& x,const stack<T, Container>& y);
    template <class T, class Container>
     bool operator!=(const stack<T, Container>& x,const stack<T, Container>& y);
    template <class T, class Container>
     bool operator> (const stack<T, Container>& x,const stack<T, Container>& y);
    template <class T, class Container>
     bool operator>=(const stack<T, Container>& x,const stack<T, Container>& y);
    template <class T, class Container>
     bool operator<=(const stack<T, Container>& x,const stack<T, Container>& y);
    template <class T, class Allocator>
     void swap(stack<T,Allocator>& x, stack<T,Allocator>& y);
    template <class T, class Allocator>
     void swap(stack<T,Allocator>&& x, stack<T,Allocator>& y);
    template <class T, class Allocator>
     void swap(stack<T,Allocator>& x, stack<T,Allocator>&& y);
Header <vector> synopsis
 namespace std {
    template <class T, class Allocator = allocator<T> > class vector;
    template <class T, class Allocator>
     bool operator==(const vector<T,Allocator>& x,const vector<T,Allocator>& y);
    template <class T, class Allocator>
     bool operator< (const vector<T,Allocator>& x,const vector<T,Allocator>& y);
    template <class T, class Allocator>
     bool operator!=(const vector<T,Allocator>& x,const vector<T,Allocator>& y);
    template <class T, class Allocator>
     bool operator> (const vector<T,Allocator>& x,const vector<T,Allocator>& y);
    template <class T, class Allocator>
     bool operator>=(const vector<T,Allocator>& x,const vector<T,Allocator>& y);
    template <class T, class Allocator>
     bool operator<=(const vector<T,Allocator>& x,const vector<T,Allocator>& y);
    template <class T, class Allocator>
     void swap(vector<T,Allocator>& x, vector<T,Allocator>& y);
    template <class T, class Allocator>
     void swap(vector<T,Allocator>&& x, vector<T,Allocator>& y);
   template <class T, class Allocator>
      void swap(vector<T,Allocator>& x, vector<T,Allocator>&& y);
```

template <class Allocator> class vector<bool, Allocator>;

23.2.1 Class template array

[array]

- The header <array> defines a class template for storing fixed-size sequences of objects. An array supports random access iterators. An instance of array<T, N> stores N elements of type T, so that size() == N is an invariant. The elements of an array are stored contiguously, meaning that if a is an array<T, N> then it obeys the identity &a[n] == &a[0] + n for all 0 <= n < N.
- 2 An array is an aggregate (8.5.1) that can be initialized with the syntax

```
array a = { initializer-list };
```

where *initializer-list* is a comma separated list of up to N elements whose types are convertible to T.

Unless otherwise specified, all array operations are as described in 23.1. Descriptions are provided here only for operations on array that are not described in that clause or for operations where there is additional semantic information.

```
namespace std {
  template <class T, size_t N >
  struct array {
    // types:
    typedef T &
                                                    reference:
    typedef const T &
                                                    const_reference;
    typedef implementation defined
                                                    iterator;
    typedef implementation defined
                                                    const_iterator;
    typedef size_t
                                                    size_type;
    typedef ptrdiff_t
                                                    difference_type;
    typedef T
                                                    value_type;
    typedef std::reverse_iterator<iterator>
                                                    reverse_iterator;
    typedef std::reverse_iterator<const_iterator> const_reverse_iterator;
    Т
            elems[N];
                                 // exposition only
    // No explicit construct/copy/destroy for aggregate type
    void assign(const T& u);
    void swap(array<T, N> &);
    // iterators:
    iterator
                            begin();
                            begin() const;
    const_iterator
                            end();
    iterator
    const_iterator
                           end() const;
    reverse_iterator
                           rbegin();
    const_reverse_iterator rbegin() const;
    reverse_iterator
                          rend();
    const_reverse_iterator rend() const;
    const_iterator
                            cbegin() const;
    const_iterator
                           cend() const;
    const_reverse_iterator crbegin() const;
```

```
const_reverse_iterator crend() const;
    // capacity:
    constexpr size_type size() const;
    constexpr size_type max_size() const;
    bool
              empty() const;
    // element access:
    reference
                    operator[](size_type n);
    const_reference operator[](size_type n) const;
    const_reference at(size_type n) const;
    reference
                   at(size_type n);
    reference
                    front();
    const_reference front() const;
    reference
                  back();
    const_reference back() const;
              data();
    const T * data() const;
 };
}
```

4 [Note: The member variable elems is shown for exposition only, to empahasize that array is a class aggregate. The name elems is not part of array's interface. — end note]

23.2.1.1 array constructors, copy, and assignment

[array.cons]

The conditions for an aggregate (8.5.1) shall be met. Class array relies on the implicitly-declared special member functions (12.1, 12.4, and 12.8) to conform to the container requirements table in 23.1.

23.2.1.2 array specialized algorithms

Returns: elems.

[array.special]

```
template <class T, size_t N> void swap(array<T,N>& x, array<T,N>& y);
        Effects:
1
          swap_ranges(x.begin(), x.end(), y.begin() );
   23.2.1.3 array::size
                                                                                                [array.size]
   template <class T, size_t N> size_type array<T,N>::size();
        Returns: N
   23.2.1.4 array::data
                                                                                                [array.data]
   T *data();
   const T *data() const;
```

23.2.1.5 Zero sized arrays

[array.zero]

- array shall provide support for the special case N == 0.
- 2 In the case that N == 0, begin() == end() == unique value. The return value of data() is unspecified.
- The effect of calling front() or back() for a zero-sized array is implementation defined.

23.2.1.6 Tuple interface to class template array

[array.tuple]

```
tuple_size<array<T, N> >::value
1
         Return type: integral constant expression.
2
         Value: N
   tuple_element<I, array<T, N> >::type
         Requires: 0 \le I \le N. The program is ill-formed if I is out of bounds.
3
         Value: The type T.
4
   template <int I, class T, size_t N> T& get(array<T, N>& a);
         Requires: 0 \le I \le N. The program is ill-formed if I is out of bounds.
5
         Returns: A reference to the Ith element of a, where indexing is zero-based.
   template <int I, class T, size_t N> const T& get(const array<T, N>& a);
         Requires: 0 \le I \le N. The program is ill-formed if I is out of bounds.
6
         Returns: A const reference to the 1th element of a, where indexing is zero-based.
7
```

23.2.2 Class template deque

[deque]

- A deque is a sequence container that, like a vector (23.2.6), supports random access iterators. In addition, it supports constant time insert and erase operations at the beginning or the end; insert and erase in the middle take linear time. That is, a deque is especially optimized for pushing and popping elements at the beginning and end. As with vectors, storage management is handled automatically.
- A deque satisfies all of the requirements of a container, and of a reversible container (given in tables in 23.1), and of a sequence container, including the optional sequence container requirements (23.1.1), and of an allocator-aware container (Table 91). Descriptions are provided here only for operations on deque that are not described in one of these tables or for operations where there is additional semantic information.

```
typedef implementation-defined
                                              const_iterator; // See 23.1
typedef implementation-defined
                                              size_type; // See 23.1
typedef implementation-defined
                                              difference_type;//See 23.1
                                              value_type;
typedef T
typedef Allocator
                                              allocator_type;
typedef typename Allocator::pointer
                                            pointer;
typedef typename Allocator::const_pointer const_pointer;
typedef std::reverse_iterator<iterator> reverse_iterator;
typedef std::reverse_iterator<const_iterator> const_reverse_iterator;
// 23.2.2.1 construct/copy/destroy:
explicit deque(const Allocator& = Allocator());
explicit deque(size_type n);
deque(size_type n, const T& value,const Allocator& = Allocator());
template <class InputIterator>
  deque(InputIterator first, InputIterator last,const Allocator& = Allocator());
deque(const deque<T,Allocator>& x);
deque(deque&&);
deque(const deque&, const Allocator&);
deque(deque&&, const Allocator&);
~deque();
deque<T,Allocator>& operator=(const deque<T,Allocator>& x);
deque<T,Allocator>& operator=(const deque<T,Allocator>&& x);
template <class InputIterator>
  void assign(InputIterator first, InputIterator last);
void assign(size_type n, const T& t);
allocator_type get_allocator() const;
// iterators:
iterator
                     end();
const_iterator end() const;
reverse_iterator rbegin();
const_reverse_iterator rbegin() const;
reverse_iterator rend();
const_reverse_iterator rend() const;
const_reverse_iterator crbegin() const;
const_reverse_iterator crend() const;
// 23.2.2.2 capacity:
size_type size() const;
size_type max_size() const;
void resize(size_type sz);
void
        resize(size_type sz, # const T& c);
      empty() const;
bool
```

```
// element access:
  reference
                  operator[](size_type n);
  const_reference operator[](size_type n) const;
             at(size_type n);
  reference
  const_reference at(size_type n) const;
  reference
              front();
  const_reference front() const;
             back();
  reference
  const_reference back() const;
  // 23.2.2.3 modifiers:
  template <class... Args> void push_front(Args&&... args);
  template <class... Args> void push_back(Args&&... args);
  template <class... Args> iterator emplace(const_iterator position, Args&&... args);
  iterator insert(const_iterator position, const T& x);
  iterator insert(const_iterator position, T&& x);
         insert(const_iterator position, size_type n, const T& x);
  template <class InputIterator>
   void insert (const_iterator position, InputIterator first, InputIterator last);
  void pop_front();
  void pop_back();
  iterator erase(const_iterator position);
  iterator erase(const_iterator first, const_iterator last);
  void
           swap(deque<T,Allocator>&&);
  void
           clear();
};
template <class T, class Allocator>
  bool operator == (const deque < T, Allocator > & x, const deque < T, Allocator > & y);
template <class T, class Allocator>
  bool operator< (const deque<T,Allocator>& x, const deque<T,Allocator>& y);
template <class T, class Allocator>
  bool operator!=(const deque<T,Allocator>& x, const deque<T,Allocator>& y);
template <class T, class Allocator>
  bool operator> (const deque<T,Allocator>& x, const deque<T,Allocator>& y);
template <class T, class Allocator>
  bool operator>=(const deque<T,Allocator>& x, const deque<T,Allocator>& y);
template <class T, class Allocator>
  bool operator<=(const deque<T,Allocator>& x, const deque<T,Allocator>& y);
// specialized algorithms:
template <class T, class Allocator>
  void swap(deque<T,Allocator>& x, deque<T,Allocator>& y);
template <class T, class Allocator>
  void swap(deque<T,Allocator>&& x, deque<T,Allocator>& y);
template <class T, class Allocator>
```

```
void swap(deque<T,Allocator>& x, deque<T,Allocator>&& y);
        template <class T, class Alloc
          struct constructible_with_allocator_suffix<deque<T, Alloc> >
            : true_type { };
      }
    23.2.2.1 deque constructors, copy, and assignment
                                                                                                    [deque.cons]
    explicit deque(const Allocator& = Allocator());
         Effects: Constructs an empty deque, using the specified allocator.
 1
2
         Complexity: Constant.
    explicit deque(size_type n);
         Effects: Constructs a deque with n default constructed elements.
3
         Requires: T shall be DefaultConstructible.
4
5
         Complexity: Linear in n.
    deque(size_type n, const T& value,
          const Allocator& = Allocator());
6
         Effects: Constructs a deque with n copies of value, using the specified allocator.
         Requires: T shall be CopyConstructible.
7
         Complexity: Linear in n.
8
    template <class InputIterator>
      deque(InputIterator first, InputIterator last,
            const Allocator& = Allocator());
         Effects: Constructs a deque equal to the the range [first,last), using the specified allocator.
9
         Complexity: distance(first, last).
10
    template <class InputIterator>
      void assign(InputIterator first, InputIterator last);
11
         Effects:
            erase(begin(), end());
            insert(begin(), first, last);
    void assign(size_type n, const T& t);
         Effects:
12
            erase(begin(), end());
            insert(begin(), n, t);
```

23.2.2.2 deque capacity

void resize(size_type sz);

[deque.capacity]

```
Effects: If sz < size(), equivalent to erase(begin() + sz, end());. If size() < sz, appends sz -
size() default constructed elements to the sequence.</pre>
Requires: T shall be DefaultConstructible.
```

```
void resize(size_type sz, T const T& c);

Effects:

if (sz > size())
   insert(end(), sz-size(), c);
else if (sz < size())
   erase(begin()+sz, end());
else
  ;  // do nothing</pre>
```

4 Requires: T shall be CopyConstructible.

23.2.2.3 deque modifiers

1

[deque.modifiers]

- *Effects:* An insertion in the middle of the deque invalidates all the iterators and references to elements of the deque. An insertion at either end of the deque invalidates all the iterators to the deque, but has no effect on the validity of references to elements of the deque.
- 2 *Remarks:* If an exception is thrown other than by the copy constructor or assignment operator of T there are no effects.
- *Complexity:* The complexity is linear in the number of elements inserted plus the lesser of the distances to the beginning and end of the deque. Inserting a single element either at the beginning or end of a deque always takes constant time and causes a single call to a constructor of T.

```
iterator erase(const_iterator position);
iterator erase(const_iterator first, const_iterator last);
```

4 *Effects:* An erase in the middle of the deque invalidates all the iterators and references to elements of the deque. An erase at either end of the deque invalidates only the iterators and the references to the erased elements.

- 5 Complexity: The number of calls to the destructor is the same as the number of elements erased, but the number of the calls to the assignment operator is at most equal to the minimum of the number of elements before the erased elements and the number of elements after the erased elements.
- Throws: Nothing unless an exception is thrown by the copy constructor or assignment operator of T. 6

23.2.2.4 deque specialized algorithms

[deque.special]

```
template <class T, class Allocator>
  void swap(deque<T,Allocator>& x, deque<T,Allocator>& y);
template <class T, class Allocator>
  void swap(deque<T,Allocator>&& x, deque<T,Allocator>& y);
template <class T, class Allocator>
  void swap(deque<T,Allocator>& x, deque<T,Allocator>&& y);
     Effects:
       x.swap(y);
```

23.2.3 Class template forward_list

[forwardlist]

- A forward_list is a container that supports forward iterators and allows constant time insert and erase operations anywhere within the sequence, with storage management handled automatically. Fast random access to list elements is not supported. [Note: It is intended that forward_list have zero space or time overhead relative to a hand-written C-style singly linked list. Features that would conflict with that goal have been omitted. — end note
- A forward_list satisfies all of the requirements of a container (table 89), except that the size() member function is not provided. Descriptions are provided here only for operations on forward_list that are not described in that table or for operations where there is additional semantic information.

```
namespace std {
  template <class T, class Allocator = allocator<T> >
  class forward_list {
  public:
    // types:
    typedef typename Allocator::reference reference;
    typedef typename Allocator::const_reference const_reference;
    typedef implementation-defined iterator;
                                                   // See 23.1
    typedef implementation-defined const_iterator; // See 23.1
    typedef implementation-defined size_type;
                                                   // See 23.1
    typedef implementation-defined difference_type; // See 23.1
    typedef T value_type;
    typedef Allocator allocator_type;
    typedef typename Allocator::pointer pointer;
    typedef typename Allocator::const_pointer const_pointer;
    // 23.2.3.1 construct/copy/destroy:
    explicit forward_list(const Allocator& = Allocator());
    explicit forward_list(size_type n);
```

```
forward_list(size_type n, const T& value,
             const Allocator& = Allocator());
template <class InputIterator>
  forward_list(InputIterator first, InputIterator last,
               const Allocator& = Allocator());
forward_list(const forward_list<T,Allocator>& x);
forward_list(forward_list<T,Allocator>&& x);
~forward_list();
forward_list<T,Allocator>& operator=(const forward_list<T,Allocator>& x);
forward_list<T,Allocator>& operator=(forward_list<T,Allocator>&& x);
template <class InputIterator>
  void assign(InputIterator first, InputIterator last);
void assign(size_type n, const T& t);
allocator_type get_allocator() const;
// 23.2.3.2 iterators:
iterator before_begin();
const_iterator before_begin() const;
iterator begin();
const_iterator begin() const;
iterator end();
const_iterator end() const;
const_iterator cbegin() const;
const_iterator cbefore_begin() const;
const_iterator cend() const;
// capacity:
bool empty() const;
size_type max_size() const;
// 23.2.3.3 element access:
reference front();
const_reference front() const;
// 23.2.3.4 modifiers:
template <class... Args> void push_front(Args&&... args);
void pop_front();
template <class... Args> iterator emplace_after(const_iterator position, Args&&... args);
iterator insert_after(const_iterator position, const T& x);
iterator insert_after(const_iterator position, T&& x);
void insert_after(const_iterator position, size_type n, const T& x);
template <class InputIterator>
 void insert_after(const_iterator position, InputIterator first, InputIterator last);
iterator erase_after(const_iterator position);
iterator erase_after(const_iterator position, iterator last);
void swap(forward_list<T,Allocator>&&);
```

```
void resize(size_type sz);
  void resize(size_type sz, value_type c);
  void clear();
  // 23.2.3.5 forward_list operations:
  void splice_after(const_iterator position, forward_list<T,Allocator>&& x);
  void splice_after(const_iterator position, forward_list<T,Allocator>&& x,
                    const_iterator i);
  void splice_after(const_iterator position, forward_list<T,Allocator>&& x,
                    const_iterator first, const_iterator last);
  void remove(const T& value);
  template <class Predicate> void remove_if(Predicate pred);
  void unique();
  template <class BinaryPredicate> void unique(BinaryPredicate binary_pred);
  void merge(forward_list<T,Allocator>&& x);
  template <class Compare> void merge(forward_list<T,Allocator>&& x, Compare comp);
  void sort();
  template <class Compare> void sort(Compare comp);
  void reverse();
};
// Comparison operators
template <class T, class Allocator>
  bool operator == (const forward_list<T,Allocator>& x, const forward_list<T,Allocator>& y);
template <class T, class Allocator>
  bool operator< (const forward_list<T,Allocator>& x, const forward_list<T,Allocator>& y);
template <class T, class Allocator>
  bool operator!=(const forward_list<T,Allocator>& x, const forward_list<T,Allocator>& y);
template <class T, class Allocator>
  bool operator> (const forward_list<T,Allocator>& x, const forward_list<T,Allocator>& y);
template <class T, class Allocator>
  bool operator>=(const forward_list<T,Allocator>& x, const forward_list<T,Allocator>& y);
template <class T, class Allocator>
  bool operator<=(const forward_list<T,Allocator>& x, const forward_list<T,Allocator>& y);
// 23.2.3.6 specialized algorithms:
template <class T, class Allocator>
  void swap(forward_list<T,Allocator>& x, forward_list<T,Allocator>& y);
template <class T, class Allocator>
  void swap(forward_list<T,Allocator>&& x, forward_list<T,Allocator>& y);
template <class T, class Allocator>
  void swap(forward_list<T,Allocator>& x, forward_list<T,Allocator>&& y);
```

```
23.2.3.1 forward_list constructors, copy, assignment
                                                                                               [forwardlist.cons]
    explicit forward_list(const Allocator& = Allocator());
         Effects: Constructs an empty forward_list object using the specified allocator.
 1
2
         Complexity: Constant.
    explicit forward_list(size_type n);
3
         Effects: Constructs a forward_list object with n default constructed elements.
         Requires: T shall be DefaultConstructible.
4
         Complexity: Linear in n.
5
    forward_list(size_type n, const T& value, const Allocator& = Allocator());
         Effects: Constructs a forward_list object with n copies of value using the specified allocator.
6
         Requires: T shall be CopyConstructible.
7
8
         Complexity: Linear in n.
    template <class InputIterator>
      forward_list(InputIterator first, InputIterator last, const Allocator& = Allocator());
         Effects: Constructs a forward_list object equal to the range [first,last).
9
10
         Complexity: Linear in distance(first, last).
    template <class InputIterator>
      void assign(InputIterator first, InputIterator last);
         Effects: clear(); insert_after(before_begin(), first, last);
11
    void assign(size_type n, const T& t);
12
         Effects: clear(); insert_after(before_begin(), n, t);
                                                                                                [forwardlist.iter]
    23.2.3.2 forward_list iterators
    iterator before_begin();
    const_iterator before_begin() const;
    const_iterator cbefore_begin() const;
1
         Returns: A non-dereferenceable iterator that, when incremented, is equal to the iterator returned by begin().
    23.2.3.3 forward_list element access
                                                                                             [forwardlist.access]
    reference front();
    const_reference front() const;
```

Returns: *begin()

23.2.3.4 forward_list modifiers

iterator erase_after(const_iterator position);

13

14

Requires: The iterator following position is dereferenceable.

Effects: Erases the element pointed to by the iterator following position.

[forwardlist.modifiers]

None of the overloads of insert_after shall affect the validity of iterators and reference, and erase_after shall invalidate only the iterators and references to the erased elements. If an exception is thrown during insert_after there shall be no effect. Insertion of n elements into a forward_list is linear in n, and the number of calls to the copy or move constructor of T is exactly equal to n. Erasing n elements from a forward_list is linear time in n and the number of calls to the destructor of type T is exactly equal to n.

```
template <class... Args> void push_front(Args&&... args);
2
         Effects: Inserts an object of type value_type constructed with value_type(std::forward<Args>(args)...)
         at the beginning of the list.
    void pop_front();
         Effects: erase_after(before_begin())
3
    iterator insert_after(const_iterator position, const T& x);
    iterator insert_after(const_iterator position, T&& x);
4
         Requires: position is dereferenceable or equal to before_begin().
          Effects: Inserts a copy of x after position.
5
         Returns: An iterator pointing to the copy of x.
6
    void insert_after(const_iterator position, size_type n, const T& x);
7
         Requires: position is dereferenceable or equal to before_begin().
         Effects: Inserts n copies of x after position.
8
    template <class InputIterator>
      void insert_after(const_iterator position, InputIterator first, InputIterator last);
          Requires: position is dereferenceable or equal to before_begin(). first and last are not iterators in *this.
9
          Effects: Inserts copies of elements in [first,last) after position.
10
    template <class... Args>
      iterator emplace_after(const_iterator position, Args&&... args);
         Requires: position is dereferenceable or equal to before_begin().
11
         Effects: Inserts an object of type value_type constructed with value_type(std::forward<Args>(args)...)
12
         after position.
```

Draft

iterator last);

15 Returns: An iterator pointing to the element following the one that was erased, or end() if no such element exists. iterator erase_after(const_iterator position, iterator last); *Requires:* All iterators in the range [position,last) are dereferenceable. 16 *Effects:* Erases the elements in the range [position,last). 17 18 Returns: last void resize(size_type sz); void resize(size_type sz, value_type c); Effects: If sz < distance(begin(), end()), erases the last distance(begin(), end()) - sz elements from 19 the list. Otherwise, inserts sz - distance(begin(), end()) elements at the end of the list. For the first signature the inserted elements are default constructed, and for the second signature they are copies of c. void clear(); Effects: Erases all elements in the range [begin(), end()). 20 23.2.3.5 forward_list operations [forwardlist.ops] void splice_after(const_iterator position, forward_list<T,Allocator>&& x); Requires: position is dereferenceable or equal to before_begin(). &x != this. 1 Effects: Inserts the contents of x before position, and x becomes empty. Pointers and references to the moved el-2 ements of x now refer to those same elements but as members of *this. Iterators referring to the moved elements will continue to refer to their elements, but they now behave as iterators into *this, not into x. Throws: Nothing. 3 Complexity: $\mathcal{O}(1)$ 4 void splice_after(const_iterator position, forward_list<T,Allocator>&& x, const_iterator i); Requires: position is dereferenceable or equal to before_begin(). The iterator following i is a dereference-5 able iterator in x. Effects: Inserts the element following i into *this, following position, and removes it from x. Pointers and 6 references to the moved elements of x now refer to those same elements but as members of *this. Iterators referring to the moved elements will continue to refer to their elements, but they now behave as iterators into *this, not into x. Throws: Nothing. 7 Complexity: $\mathcal{O}(1)$ 8

void splice_after(const_iterator position, forward_list<T,Allocator>&& x, const_iterator first, const_-

- *Requires*: position is dereferenceable or equal to before_begin(). (first,last) is a valid range in x, and all iterators in the range (first,last) are dereferenceable. position is not an iterator in the range (first,last).
- Effects: Inserts elements in the range (first,last) after position and removes the elements from x. Pointers and references to the moved elements of x now refer to those same elements but as members of *this. Iterators referring to the moved elements will continue to refer to their elements, but they now behave as iterators into *this, not into x.

```
void remove(const T& value);
template <class Predicate > void remove_if(Predicate pred);
```

- Effects: Erases all the elements in the list referred by a list iterator i for which the following conditions hold:

 *i == value (for remove()), pred(*i) is true (for remove_if()). This operation shall be stable: the relative order of the elements that are not removed is the same as their relative order in the original list.
- 12 Throws: Nothing unless an exception is thrown by the equality comparison or the predicate.
- 13 Complexity: Exactly distance(begin(), end()) applications of the corresponding predicate.

```
void unique();
template <class BinaryPredicate> void unique(BinaryPredicate pred);
```

- 14 Effects: Eliminates all but the first element from every consecutive group of equal elements referred to by the iterator i in the range [first + 1,last) for which *i == *(i-1) (for the version with no arguments) or pred(*i, *(i-1)) (for the version with a predicate argument) holds.
- 15 Throws: Nothing unless an exception is thrown by the equality comparison or the predicate.
- 16 <u>Complexity:</u> If the range [first,last) is not empty, exactly (last first) 1 applications of the corresponding predicate, otherwise no applications of the predicate.

```
void merge(forward_list<T,Allocator>&& x);
template <class Compare> void merge(forward_list<T,Allocator>&& x, Compare comp)
```

- 17 Requires: comp defines a strict weak ordering (25.3), and *this and x are both sorted according to this ordering.
- Effects: Merges x into *this. This operation shall be stable: for equivalent elements in the two lists, the elements from *this shall always precede the elements from x. x is empty after the merge. If an exception is thrown other than by a comparison there are no effects.
- 19 Complexity: At most size() + x.size() 1 comparisons.

```
void sort();
template <class Compare> void sort(Compare comp);
```

- 20 <u>Requires:</u> operator< (for the version with no arguments) or comp (for the version with a comparison argument) defines a strict weak ordering (25.3).
- 21 Effects: Sorts the list according to the operator< or the comp function object. This operation shall be stable: the relative order of the equivalent elements is preserved. If an exception is thrown the order of the elements in *this is unspecified.
- 22 Complexity: Approximately $N \log N$ comparisons, where N is distance(begin(), end()).

```
void reverse();

Effects: Reverses the order of the elements in the list.

Ihrows: Nothing.

Complexity: Linear time.

23.2.3.6 forward_list specialized algorithms [forwardlist.spec]

template <class T, class Allocator>
    void swap(forward_list<T,Allocator>& x, forward_list<T,Allocator>& y);
template <class T, class Allocator>
    void swap(forward_list<T,Allocator>& x, forward_list<T,Allocator>& x, forward_list<T,A
```

23.2.4 Class template list

Effects: x.swap(y)

[list]

- 1 A list is a sequence container that supports bidirectional iterators and allows constant time insert and erase operations anywhere within the sequence, with storage management handled automatically. Unlike vectors (23.2.6) and deques (23.2.2), fast random access to list elements is not supported, but many algorithms only need sequential access anyway.
- A list satisfies all of the requirements of a container, and of a reversible container (given in two tables in 23.1), and of a sequence container, including most of the optional sequence container requirements (23.1.1), and of an allocator-aware container (Table 91). The exceptions are the operator[] and at member functions, which are not provided. Descriptions are provided here only for operations on list that are not described in one of these tables or for operations where there is additional semantic information.

```
namespace std {
  template <class T, class Allocator = allocator<T> >
  class list {
 public:
    // types:
    typedef typename Allocator::reference
                                                  reference:
    typedef typename Allocator::const_reference const_reference;
                                                                  // See 23.1
    typedef implementation-defined
                                                  iterator;
    typedef implementation-defined
                                                   const_iterator; // See 23.1
                                                   size_type; // See 23.1
    typedef implementation-defined
    typedef implementation-defined
                                                   difference_type; // See 23.1
    typedef T
                                                  value_type;
    typedef Allocator
                                                  allocator_type;
    typedef typename Allocator::pointer
                                                  pointer;
    typedef typename Allocator::const_pointer
                                                  const_pointer;
    typedef std::reverse_iterator<iterator>
                                                  reverse_iterator;
    typedef std::reverse_iterator<const_iterator> const_reverse_iterator;
```

 $^{^{260)}}$ These member functions are only provided by containers whose iterators are random access iterators.

```
// 23.2.4.1 construct/copy/destroy:
explicit list(const Allocator& = Allocator());
explicit list(size_type n);
list(size_type n, const T& value, const Allocator& = Allocator());
template <class InputIterator>
  list(InputIterator first, InputIterator last, const Allocator& = Allocator());
list(const list<T,Allocator>& x);
list(list&& x);
list(const list&, const Allocator&);
list(list&&, const Allocator&);
~list();
list<T,Allocator>& operator=(const list<T,Allocator>& x);
list<T,Allocator>& operator=(list<T,Allocator>&& x);
template <class InputIterator>
  void assign(InputIterator first, InputIterator last);
void assign(size_type n, const T& t);
allocator_type get_allocator() const;
// iterators:
iterator
                       begin();
const_iterator
                       begin() const;
iterator
                       end();
const_iterator
                       end() const;
reverse_iterator rbegin();
const_reverse_iterator rbegin() const;
reverse_iterator
                      rend();
const_reverse_iterator rend() const;
const_iterator
                       cbegin() const;
const_iterator
                       cend() const;
const_reverse_iterator crbegin() const;
const_reverse_iterator crend() const;
// 23.2.4.2 capacity:
          empty() const;
size_type size() const;
size_type max_size() const;
          resize(size_type sz);
void
void
          resize(size_type sz, # const T& c);
// element access:
reference
                front();
const_reference front() const;
reference back();
const_reference back() const;
// 23.2.4.3 modifiers:
template <class... Args> void push_front(Args&&... args);
void pop_front();
```

```
template <class... Args> void push_back(Args&&... args);
  void pop_back();
  template <class... Args> iterator emplace(const_iterator position, Args&&... args);
  iterator insert(const_iterator position, const T& x);
  iterator insert(const_iterator position, T&& x);
           insert(const_iterator position, size_type n, const T& x);
  void
  template <class InputIterator>
    void insert(const_iterator position, InputIterator first,
                InputIterator last);
  iterator erase(const_iterator position);
  iterator erase(const_iterator position, const_iterator last);
  void
           swap(list<T,Allocator>&&);
  void
           clear();
  // 23.2.4.4 list operations:
  void splice(const_iterator position, list<T,Allocator>&& x);
  void splice(const_iterator position, list<T,Allocator>&& x, const_iterator i);
  void splice(const_iterator position, list<T,Allocator>&& x,
              const_iterator first, const_iterator last);
  void remove(const T& value);
  template <class Predicate> void remove_if(Predicate pred);
  void unique();
  template <class BinaryPredicate>
    void unique(BinaryPredicate binary_pred);
  void merge(list<T,Allocator>&& x);
  template <class Compare> void merge(list<T,Allocator>&& x, Compare comp);
  void sort();
  template <class Compare> void sort(Compare comp);
  void reverse();
};
template <class T, class Allocator>
  bool operator==(const list<T,Allocator>& x, const list<T,Allocator>& y);
template <class T, class Allocator>
  bool operator< (const list<T,Allocator>& x, const list<T,Allocator>& y);
template <class T, class Allocator>
  bool operator!=(const list<T,Allocator>& x, const list<T,Allocator>& y);
template <class T, class Allocator>
  bool operator> (const list<T,Allocator>& x, const list<T,Allocator>& y);
template <class T, class Allocator>
  bool operator>=(const list<T,Allocator>& x, const list<T,Allocator>& y);
template <class T, class Allocator>
  bool operator<=(const list<T,Allocator>& x, const list<T,Allocator>& y);
```

```
// specialized algorithms:
        template <class T, class Allocator>
          void swap(list<T,Allocator>& x, list<T,Allocator>& y);
        template <class T, class Allocator>
          void swap(list<T,Allocator>&& x, list<T,Allocator>& y);
        template <class T, class Allocator>
          void swap(list<T,Allocator>& x, list<T,Allocator>&& y);
        template <class T, class Alloc>
          struct constructible_with_allocator_suffix<list<T, Alloc> >
            : true_type { };
      }
                                                                                                       [list.cons]
   23.2.4.1 list constructors, copy, and assignment
   explicit list(const Allocator& = Allocator());
1
         Effects: Constructs an empty list, using the specified allocator.
         Complexity: Constant.
2
   explicit list(size_type n);
         Effects: Constructs a list with n default constructed elements.
3
         Requires: T shall be DefaultConstructible.
4
5
         Complexity: Linear in n.
   list(size_type n, const T& value,
                   const Allocator& = Allocator());
         Effects: Constructs a list with n copies of value, using the specified allocator.
6
7
         Requires: T shall be CopyConstructible.
8
         Complexity: Linear in n.
   template <class InputIterator>
   list(InputIterator first, InputIterator last,
         const Allocator& = Allocator());
9
         Effects: Constructs a list equal to the range [first,last).
         Complexity: Linear in distance(first, last).
10
   template <class InputIterator>
      void assign(InputIterator first, InputIterator last);
         Effects: Replaces the contents of the list with the range [first, last).
11
           erase(begin(), end());
           insert(begin(), n, t);
```

void assign(size_type n, const T& t);

template <class InputIterator>

```
Effects: Replaces the contents of the list with n copies of t.
12
    23.2.4.2 list capacity
                                                                                                   [list.capacity]
    void resize(size_type sz);
1
         Effects: If sz < size(), equivalent to list<T>::iterator it = begin(); advance(it, sz); erase(it,
         end()); If size() < sz, appends sz - size() default constructed elements to the sequence.
         Requires: T shall be DefaultConstructible.
    void resize(size_type sz, T const T& c);
3
         Effects:
           if (sz > size())
             insert(end(), sz-size(), c);
           else if (sz < size()) {
             iterator i = begin();
             advance(i, sz);
             erase(i, end());
           }
           else
                                // do nothing
         Requires: T shall be CopyConstructible.
    23.2.4.3 list modifiers
                                                                                                  [list.modifiers]
    iterator insert(const_iterator position, const T& x);
    iterator insert(const_iterator position, T&& x);
    void
             insert(const_iterator position, size_type n, const T& x);
```

1 Remarks: Does not affect the validity of iterators and references. If an exception is thrown there are no effects.

template <class... Args> iterator emplace(const_iterator position, Args&&... args);

2 Complexity: Insertion of a single element into a list takes constant time and exactly one call to a constructor of T. Insertion of multiple elements into a list is linear in the number of elements inserted, and the number of calls to the copy constructor or move constructor of T is exactly equal to the number of elements inserted.

```
iterator erase(const_iterator position);
iterator erase(const_iterator first, const_iterator last);
```

void insert(const_iterator position, InputIterator first,

template <class... Args> void push_front(Args&&... args);
template <class... Args> void push_back(Args&&... args);

InputIterator last);

```
void pop_front();
void pop_back();
void clear();
```

- Effects: Invalidates only the iterators and references to the erased elements. 3
- Throws: Nothing. 4
- Complexity: Erasing a single element is a constant time operation with a single call to the destructor of T. Erasing 5 a range in a list is linear time in the size of the range and the number of calls to the destructor of type T is exactly equal to the size of the range.

23.2.4.4 list operations

[list.ops]

- Since lists allow fast insertion and erasing from the middle of a list, certain operations are provided specifically for them.²⁶¹⁾
- 2 list provides three splice operations that destructively move elements from one list to another. The behavior of splice operations is undefined if get_allocator() != x.get_allocator().

```
void splice(const_iterator position, list<T,Allocator>&& x);
```

- 3 Requires: &x != this.
- Effects: Inserts the contents of x before position and x becomes empty. Pointers and references to the moved 4 elements of x now refer to those same elements but as members of *this. Iterators referring to the moved elements will continue to refer to their elements, but they now behave as iterators into *this, not into x.
- Throws: Nothing 5
- Complexity: Constant time. 6

```
void splice(const_iterator position, list<T,Allocator>&& x, iterator i);
```

- 7 Effects: Inserts an element pointed to by i from list x before position and removes the element from x. The result is unchanged if position == i or position == ++i. Pointers and references to *i continue to refer to this same element but as a member of *this. Iterators to *i (including i itself) continue to refer to the same element, but now behave as iterators into *this, not into x.
- 8 Throws: Nothing
- Requires: i is a valid dereferenceable iterator of x. 9
- Complexity: Constant time. 10

```
void splice(const_iterator position, list<T,Allocator>&& x, iterator first,
            iterator last);
```

Effects: Inserts elements in the range [first,last) before position and removes the elements from x. 11

²⁶¹⁾As specified in 20.1.2, the requirements in this clause apply only to lists whose allocators compare equal.

- Requires: [first, last) is a valid range in x. The result is undefined if position is an iterator in the range [first,last). Pointers and references to the moved elements of x now refer to those same elements but as members of *this. Iterators referring to the moved elements will continue to refer to their elements, but they now behave as iterators into *this, not into x.
- 13 Throws: Nothing
- 14 *Complexity:* Constant time if &x == this; otherwise, linear time.

```
void remove(const T& value);
template <class Predicate> void remove_if(Predicate pred);
```

- Effects: Erases all the elements in the list referred by a list iterator i for which the following conditions hold: *i == value, pred(*i) != false.
- 16 Throws: Nothing unless an exception is thrown by *i == value or pred(*i) != false.
- 17 *Remarks:* Stable.
- 18 *Complexity*: Exactly size() applications of the corresponding predicate.

```
void unique();
template <class BinaryPredicate> void unique(BinaryPredicate binary_pred);
```

- 19 Effects: Eliminates all but the first element from every consecutive group of equal elements referred to by the iterator i in the range [first + 1,last) for which *i == *(i-1) (for the version of unique with no arguments) or pred(*i, *(i 1)) (for the version of unique with a predicate argument) holds.
- 20 Throws: Nothing unless an exception in thrown by *i == *(i-1) or pred(*i, *(i-1))
- 21 *Complexity:* If the range [first, last) is not empty, exactly (last first) 1 applications of the corresponding predicate, otherwise no applications of the predicate.

- 22 Requires: comp shall define a strict weak ordering (25.3), and both the list and the argument list shall be sorted according to this ordering.
- Effects: If (&x == this) does nothing; otherwise, merges the two sorted ranges [begin(), end()) and [x. begin(), x.end()). The result is a range in which the elements will be sorted in non-decreasing order according to the ordering defined by comp; that is, for every iterator i, in the range other than the first, the condition comp(*i, *(i 1) will be false.
- 24 Remarks: Stable. If (&x != this) the range [x.begin(), x.end()) is empty after the merge.
- 25 Complexity: At most size() + x.size() 1 applications of comp if (&x != this); otherwise, no applications of comp are performed. If an exception is thrown other than by a comparison there are no effects.

```
void reverse();
```

- 26 Effects: Reverses the order of the elements in the list.
- 27 Throws: Nothing.

28 *Complexity:* Linear time.

```
void sort();
template <class Compare> void sort(Compare comp);
```

- 29 Requires: operator < (for the first version) or comp (for the second version) shall define a strict weak ordering (25.3).
- 30 Effects: Sorts the list according to the operator or a Compare function object.
- 31 *Remarks:* Stable.
- 32 Complexity: Approximately $N \log(N)$ comparisons, where N == size().

23.2.4.5 list specialized algorithms

[list.special]

```
template <class T, class Allocator>
  void swap(list<T,Allocator>& x, list<T,Allocator>& y);
template <class T, class Allocator>
  void swap(list<T,Allocator>&& x, list<T,Allocator>& y);
template <class T, class Allocator>
  void swap(list<T,Allocator>& x, list<T,Allocator>& y);
  Effects:
     x.swap(y);
```

23.2.5 Container adaptors

[container.adaptors]

The container adaptors each take a Container template parameter, and each constructor takes a Container reference argument. This container is copied into the Container member of each adaptor. If the container takes an allocator, then a compatible allocator may be passed in to the adaptor's constructor. Otherwise, normal copy or move construction is used for the container argument. [Note: it is not necessary for an implementation to distinguish between the one-argument constructor that takes a Container and the one-argument constructor that takes an allocator_type. Both forms use their argument to construct an instance of the container. —end note]

23.2.5.1 Class template queue

[queue]

Any sequence container supporting operations front(), back(), push_back() and pop_front() can be used to instantiate queue. In particular, list (23.2.4) and deque (23.2.2) can be used.

23.2.5.1.1 queue definition

[queue.defn]

```
namespace std {
  template <class T, class Container = deque<T> >
  class queue {
  public:
    typedef typename Container::value_type value_type;
    typedef typename Container::reference reference;
    typedef typename Container::const_reference const_reference;
    typedef typename Container::size_type size_type;
```

```
typedef
                   Container
                                                     container_type;
protected:
 Container c;
public:
  explicit queue(const Container&);
  explicit queue(Container&& = Container());
  queue(queue&& q) : c(std::move(q.c)) {}
  template <class Alloc> explicit queue(const Alloc&);
  template <class Alloc> queue(const Container&, const Alloc&);
  template <class Alloc> queue(Container&&, const Alloc&);
  template <class Alloc> queue(queue&&, const Alloc&);
  queue& operator=(queue&& q)
                                      { c = std::move(q.c); return *this; }
 bool
                    empty() const
                                      { return c.empty(); }
  size_type
                    size() const
                                      { return c.size(); }
 reference
                    front()
                                      { return c.front(); }
 const_reference front() const
                                     { return c.front(); }
                                     { return c.back(); }
 reference
                  back()
 const_reference back() const { return c.back(); }
void push(const value_type& x) { c.push_back(x); }
 void push(value_type&& x)
                                     { c.push_back(std::move(x)); }
 void pop()
                                      { c.pop_front(); }
 void swap(queue&& q)
                                      { c.swap(q.c); }
};
template <class T, class Container>
 bool operator == (const queue < T, Container > & x, const queue < T, Container > & y);
template <class T, class Container>
 bool operator< (const queue<T, Container>& x, const queue<T, Container>& y);
template <class T, class Container>
 bool operator!=(const queue<T, Container>& x, const queue<T, Container>& y);
template <class T, class Container>
 bool operator> (const queue<T, Container>& x, const queue<T, Container>& y);
template <class T, class Container>
 bool operator>=(const queue<T, Container>& x, const queue<T, Container>& y);
template <class T, class Container>
 bool operator <= (const queue < T, Container > & x, const queue < T, Container > & y);
template <class T, class Container>
 void swap(queue<T, Container>& x, queue<T, Container>& y);
template <class T, class Container>
 void swap(queue<T, Container>&& x, queue<T, Container>& y);
template <class T, class Container>
 void swap(queue<T, Container>& x, queue<T, Container>&& y);
template <class T, class Container, class Alloc>
  struct uses_allocator<queue<T, Container>, Alloc>
    : uses_allocator<Container, Alloc>::type { };
```

```
template <class T, class Container>
         struct constructible_with_allocator_suffix<queue<T, Container> >
           : true_type { };
   23.2.5.1.2 queue operators
                                                                                                [queue.ops]
   template <class T, class Container>
       bool operator==(const queue<T, Container>& x,
                       const queue<T, Container>& y);
        Returns: x.c == y.c.
   template <class T, class Container>
       bool operator!=(const queue<T, Container>& x,
                       const queue<T, Container>& y);
        Returns: x.c != y.c.
   template <class T, class Container>
       bool operator< (const queue<T, Container>& x,
                       const queue<T, Container>& y);
3
        Returns: x.c < y.c.
   template <class T, class Container>
       bool operator<=(const queue<T, Container>& x,
                       const queue<T, Container>& y);
        Returns: x.c <= y.c.
4
   template <class T, class Container>
       bool operator> (const queue<T, Container>& x,
                       const queue<T, Container>& y);
5
        Returns: x.c > y.c.
   template <class T, class Container>
       bool operator>=(const queue<T, Container>& x,
                       const queue<T, Container>& y);
        Returns: x.c >= y.c.
6
   23.2.5.1.3 queue specialized algorithms
                                                                                            [queue.special]
   template <class T, class Container>
     void swap(queue<T, Container>& x, queue<T, Container>& y);
   template <class T, class Container>
     void swap(queue<T, Container>&& x, queue<T, Container>& y);
   template <class T, class Container>
     void swap(queue<T, Container>& x, queue<T, Container>&& y);
```

Effects: x.swap(y).

23.2.5.2 Class template priority_queue

[priority.queue]

Any sequence container with random access iterator and supporting operations front(), push_back() and pop_back() can be used to instantiate priority_queue. In particular, vector (23.2.6) and deque (23.2.2) can be used. Instantiating priority_queue also involves supplying a function or function object for making priority comparisons; the library assumes that the function or function object defines a strict weak ordering (25.3).

```
namespace std {
 template <class T, class Container = vector<T>,
    class Compare = less<typename Container::value_type> >
  class priority_queue {
  public:
    typedef typename Container::value_type
                                                      value_type;
    typedef typename Container::reference
                                                      reference:
    typedef typename Container::const_reference
                                                      const_reference;
    typedef typename Container::size_type
                                                      size_type;
    typedef
                    Container
                                                      container_type;
  protected:
    Container c;
    Compare comp;
 public:
    priority_queue(const Compare& x, const Container&);
    explicit priority_queue(const Compare& x = Compare(), Container&& = Container());
    template <class InputIterator>
     priority_queue(InputIterator first, InputIterator last,
             const Compare& x, const Container&);
    template <class InputIterator>
     priority_queue(InputIterator first, InputIterator last,
             const Compare& x = Compare(), Container&& = Container());
    priority_queue(priority_queue&&);
    priority_queue& operator=(priority_queue&&);
    template <class Alloc> explicit priority_queue(const Alloc&);
    template <class Alloc> priority_queue(const Compare&, const Alloc&);
    template <class Alloc> priority_queue(const Compare&,
      const Container&, const Alloc&);
    template <class Alloc> priority_queue(const Compare&,
      Container&&, const Alloc&);
    template <class Alloc> priority_queue(priority_queue&&, const Alloc&);
    bool
                                  { return c.empty(); }
              empty() const
    size_type size() const
                                  { return c.size(); }
    const_reference top() const { return c.front(); }
    void push(const value_type& x);
    void push(value_type&& x);
    void pop();
    void swap(priority_queue&&);
```

1

3

4

1

```
};
                  // no equality is provided
    template <class T, class Container, Compare>
      void swap(priority_queue<T, Container, Compare>& x, priority_queue<T, Container, Compare>& y);
   template <class T, class Container, Compare>
      void swap(priority_queue<T, Container, Compare>& x, priority_queue<T, Container, Compare>& y);
   template <class T, class Container, Compare>
      void swap(priority_queue<T, Container, Compare>& x, priority_queue<T, Container, Compare>&& y);
    template <class T, class Container, class Compare, class Alloc>
      struct uses_allocator<priority_queue<T, Container, Compare>, Alloc>
        : uses_allocator<Container, Alloc>::type { };
    template <class T, class Container, class Compare>
      struct constructible_with_allocator_suffix<
        priority_queue<T, Container, Compare> >\added{: true_type \{ \};}
                                                                                          [priqueue.cons]
23.2.5.2.1 priority_queue constructors
priority_queue(const Compare& x,
               const Container& y);
explicit priority_queue(const Compare& x = Compare(),
               Container&& y = Container());
     Requires: x shall define a strict weak ordering (25.3).
     Effects: Initializes comp with x and c with y (copy constructing or move constructing as appropriate); calls make_-
     heap(c.begin(), c.end(), comp).
template <class InputIterator>
 priority_queue(InputIterator first, InputIterator last,
                 const Compare& x,
                 const Container& y);
template <class InputIterator>
 priority_queue(InputIterator first, InputIterator last,
                 const Compare& x = Compare(),
                 Container&& y = Container());
     Requires: x shall define a strict weak ordering (25.3).
     Effects: Initializes comp with x and c with y (copy constructing or move constructing as appropriate); calls
     c.insert(c.end(), first, last); and finally calls make_heap(c.begin(), c.end(), comp).
23.2.5.2.2 priority_queue members
                                                                                      [priqueue.members]
void push(const value_type& x);
     Effects:
       c.push_back(x);
       push_heap(c.begin(), c.end(), comp);
```

```
void push(value_type&& x);
2
        Effects:
          c.push_back(std::move(x));
          push_heap(c.begin(), c.end(), comp);
   void pop();
3
        Effects:
          pop_heap(c.begin(), c.end(), comp);
          c.pop_back();
                                                                                          [priqueue.special]
   23.2.5.2.3 priority_queue specialized algorithms
   template <class T, class Container, Compare>
     void swap(priority_queue<T, Container, Compare>& x, priority_queue<T, Container, Compare>& y);
   template <class T, class Container, Compare>
     void swap(priority_queue<T, Container, Compare>&& x, priority_queue<T, Container, Compare>& y);
   template <class T, class Container, Compare>
     void swap(priority_queue<T, Container, Compare>& x, priority_queue<T, Container, Compare>&& y);
        Effects: x.swap(y).
```

23.2.5.3 Class template stack

[stack]

1 Any sequence container supporting operations back(), push_back() and pop_back() can be used to instantiate stack. In particular, vector (23.2.6), list (23.2.4) and deque (23.2.2) can be used.

23.2.5.3.1 stack definition

[stack.defn]

```
namespace std {
  template <class T, class Container = deque<T> >
  class stack {
  public:
    typedef typename Container::value_type
                                                      value_type;
    typedef typename Container::reference
                                                      reference;
    typedef typename Container::const_reference
                                                      const_reference;
    typedef typename Container::size_type
                                                      size_type;
    typedef
                    Container
                                                      container_type;
 protected:
    Container c;
 public:
    explicit stack(const Container&);
    explicit stack(Container&& = Container());
    template <class Alloc> explicit stack(const Alloc&);
    template <class Alloc> stack(const Container&, const Alloc&);
    template <class Alloc> stack(Container&&, const Alloc&);
```

template <class Alloc> stack(stack&&, const Alloc&);

```
bool
                empty() const
                                          { return c.empty(); }
      size_type size() const
                                          { return c.size(); }
                                          { return c.back(); }
     reference
                        top()
      const_reference top() const
                                         { return c.back(); }
      void push(const value_type& x)
                                         { c.push_back(x); }
     void push(value_type&& x)
                                          { c.push_back(std::move(x)); }
     void pop()
                                          { c.pop_back(); }
      void swap(stack&& s)
                                          { c.swap(s.c); }
    };
    template <class T, class Container>
     bool operator==(const stack<T, Container>& x, const stack<T, Container>& y);
    template <class T, class Container>
     bool operator< (const stack<T, Container>& x, const stack<T, Container>& y);
    template <class T, class Container>
     bool operator!=(const stack<T, Container>& x, const stack<T, Container>& y);
    template <class T, class Container>
     bool operator> (const stack<T, Container>& x, const stack<T, Container>& y);
    template <class T, class Container>
     bool operator>=(const stack<T, Container>& x, const stack<T, Container>& y);
    template <class T, class Container>
     bool operator<=(const stack<T, Container>& x, const stack<T, Container>& y);
    template <class T, class Allocator>
     void swap(stack<T,Allocator>& x, stack<T,Allocator>& y);
    template <class T, class Allocator>
      void swap(stack<T,Allocator>&& x, stack<T,Allocator>& y);
    template <class T, class Allocator>
      void swap(stack<T,Allocator>& x, stack<T,Allocator>&& y);
   template <class T, class Container, class Alloc>
      struct uses_allocator<stack<T, Container>, Alloc>
        : uses_allocator<Container, Alloc>::type { };
    template <class T, class Container>
      struct constructible_with_allocator_suffix<stack<T, Container> >
        : true_type { };
 }
                                                                                            [stack.ops]
23.2.5.3.2 stack operators
template <class T, class Container>
    bool operator==(const stack<T, Container>& x,
                    const stack<T, Container>& y);
     Returns: x.c == y.c.
template <class T, class Container>
    bool operator!=(const stack<T, Container>& x,
```

```
2
        Returns: x.c != y.c.
   template <class T, class Container>
       bool operator< (const stack<T, Container>& x,
                       const stack<T, Container>& y);
3
        Returns: x.c < y.c.
   template <class T, class Container>
       bool operator <= (const stack < T, Container > & x,
                       const stack<T, Container>& y);
        Returns: x.c \le y.c.
   template <class T, class Container>
       bool operator> (const stack<T, Container>& x,
                       const stack<T, Container>& y);
        Returns: x.c > y.c.
5
   template <class T, class Container>
       bool operator>=(const stack<T, Container>& x,
                       const stack<T, Container>& y);
        Returns: x.c >= y.c.
   23.2.5.3.3 stack specialized algorithms
                                                                                              [stack.special]
   template <class T, class Container>
     void swap(stack<T, Container>& x, stack<T, Container>& y);
   template <class T, class Container>
     void swap(stack<T, Container>&& x, stack<T, Container>& y);
   template <class T, class Container>
     void swap(stack<T, Container>& x, stack<T, Container>&& y);
        Effects: x.swap(y).
```

const stack<T, Container>& y);

23.2.6 Class template vector

[vector]

- A vector is a sequence container that supports random access iterators. In addition, it supports (amortized) constant time insert and erase operations at the end; insert and erase in the middle take linear time. Storage management is handled automatically, though hints can be given to improve efficiency. The elements of a vector are stored contiguously, meaning that if v is a vector<T, Allocator> where T is some type other than bool, then it obeys the identity &v[n] == &v[0] + n for all 0 <= n < v.size().
- A vector satisfies all of the requirements of a container and of a reversible container (given in two tables in 23.1), and of a sequence container, including most of the optional sequence container requirements (23.1.1), and of an allocator-aware container (Table 91). The exceptions are the push_front and pop_front member functions, which are not

provided. Descriptions are provided here only for operations on vector that are not described in one of these tables or for operations where there is additional semantic information.

```
namespace std {
  template <class T, class Allocator = allocator<T> >
  class vector {
  public:
    // types:
    typedef typename Allocator::reference
                                                    reference:
    typedef typename Allocator::const_reference const_reference;
    typedef implementation-defined
                                                     iterator; // See 23.1
    typedef implementation-defined
                                                    const_iterator; // See 23.1
    typedef implementation-defined
                                                    size_type; // See 23.1
    typedef implementation-defined
                                                    difference_type; // See 23.1
    typedef T
                                                    value_type;
    typedef Allocator
                                                    allocator_type;
    typedef typename Allocator::pointer
                                                  pointer;
    typedef typename Allocator::const_pointer const_pointer;
typedef std::reverse_iterator<iterator> reverse_iterator;
    typedef std::reverse_iterator<const_iterator> const_reverse_iterator;
    // 23.2.6.1 construct/copy/destroy:
    explicit vector(const Allocator& = Allocator());
    explicit vector(size_type n);
    vector(size_type n, const T& value, const Allocator& = Allocator());
    template <class InputIterator>
      vector(InputIterator first, InputIterator last,
             const Allocator& = Allocator());
    vector(const vector<T,Allocator>& x);
    vector(vector&&);
    vector(const vector&, const Allocator&);
    vector(vector&&, const Allocator&);
    vector<T,Allocator>& operator=(const vector<T,Allocator>& x);
    vector<T,Allocator>& operator=(vector<T,Allocator>&& x);
    template <class InputIterator>
      void assign(InputIterator first, InputIterator last);
    void assign(size_type n, const T& u);
    allocator_type get_allocator() const;
    // iterators:
    iterator
                            begin();
    const_iterator
                          begin() const;
    iterator
                            end();
    const_iterator end() const;
reverse_iterator rbegin();
    const_reverse_iterator rbegin() const;
                          rend();
    reverse iterator
    const_reverse_iterator rend() const;
```

```
cbegin() const;
  const_iterator
  const_iterator
                         cend() const;
  const_reverse_iterator crbegin() const;
  const_reverse_iterator crend() const;
  // 23.2.6.2 capacity:
  size_type size() const;
  size_type max_size() const;
        resize(size_type sz);
           resize(size_type sz, T const T& c);
  size_type capacity() const;
  bool
           empty() const;
  biov
            reserve(size_type n);
  // element access:
                 operator[](size_type n);
  const_reference operator[](size_type n) const;
  const_reference at(size_type n) const;
  reference at(size_type n);
  reference
                front();
  const_reference front() const;
  reference back();
  const_reference back() const;
  // 23.2.6.3 data access
  pointer
                 data();
  const_pointer data() const;
  // 23.2.6.4 modifiers:
  template <class... Args> void push_back(Args&&... args);
  void pop_back();
  template <class... Args> iterator emplace(const_iterator position, Args&&... args);
  iterator insert(const_iterator position, const T& x);
  void
           insert(const_iterator position, T&& x);
  void
           insert(const_iterator position, size_type n, const T& x);
  template <class InputIterator>
      void insert(const_iterator position,
                  InputIterator first, InputIterator last);
  iterator erase(const_iterator position);
  iterator erase(const_iterator first, const_iterator last);
       swap(vector<T,Allocator>&&);
  void
           clear();
};
template <class T, class Allocator>
 bool operator==(const vector<T,Allocator>& x, const vector<T,Allocator>& y);
template <class T, class Allocator>
 bool operator< (const vector<T, Allocator>& x, const vector<T, Allocator>& y);
template <class T, class Allocator>
```

```
template <class T, class Allocator>
          bool operator> (const vector<T,Allocator>& x, const vector<T,Allocator>& y);
        template <class T, class Allocator>
          bool operator>=(const vector<T,Allocator>& x, const vector<T,Allocator>& y);
        template <class T, class Allocator>
          bool operator<=(const vector<T,Allocator>& x, const vector<T,Allocator>& y);
        // specialized algorithms:
        template <class T, class Allocator>
          void swap(vector<T,Allocator>& x, vector<T,Allocator>& y);
        template <class T, class Allocator>
          void swap(vector<T,Allocator>&& x, vector<T,Allocator>& y);
        template <class T, class Allocator>
          void swap(vector<T,Allocator>& x, vector<T,Allocator>&& y);
        template <class T, class Alloc>
          struct constructible_with_allocator_suffix<vector<T, Alloc> >
            : true_type { };
      }
   23.2.6.1 vector constructors, copy, and assignment
                                                                                                    [vector.cons]
   vector(const Allocator& = Allocator());
         Effects: Constructs an empty vector, using the specified allocator.
1
         Complexity: Constant.
2
   explicit vector(size_type n);
3
         Effects: Constructs a vector with n default constructed elements.
         Requires: T shall be DefaultConstructible.
4
         Complexity: Linear in n.
5
   explicit vector(size_type n, const T& value,
                     const Allocator& = Allocator());
6
         Effects: Constructs a vector with n copies of value, using the specified allocator.
         Requires: T shall be CopyConstructible.
7
         Complexity: Linear in n.
8
   template <class InputIterator>
      vector(InputIterator first, InputIterator last,
             const Allocator& = Allocator());
         Effects: Constructs a vector equal to the range [first,last), using the specified allocator.
9
         Complexity: Makes only N calls to the copy constructor of T (where N is the distance between first and last)
10
         and no reallocations if iterators first and last are of forward, bidirectional, or random access categories. It makes
```

bool operator!=(const vector<T,Allocator>& x, const vector<T,Allocator>& y);

order N calls to the copy constructor of T and order log(N) reallocations if they are just input iterators.

```
template <class InputIterator>
    void assign(InputIterator first, InputIterator last);

If Effects:
        erase(begin(), end());
        insert(begin(), first, last);

void assign(size_type n, const T& t);

If Effects:
        erase(begin(), end());
        insert(begin(), n, t);
```

23.2.6.2 vector capacity

[vector.capacity]

```
size_type capacity() const;
```

Returns: The total number of elements that the vector can hold without requiring reallocation.

```
void reserve(size_type n);
```

1

- 2 Requires: If value_type has a move constructor, that constructor shall not throw any exceptions.
- Effects: A directive that informs a vector of a planned change in size, so that it can manage the storage allocation accordingly. After reserve(), capacity() is greater or equal to the argument of reserve if reallocation happens; and equal to the previous value of capacity() otherwise. Reallocation happens at this point if and only if the current capacity is less than the argument of reserve(). If an exception is thrown, there are no effects.
- 4 *Complexity:* It does not change the size of the sequence and takes at most linear time in the size of the sequence.
- 5 Throws: length_error if n > max_size().²⁶²⁾
- Remarks: Reallocation invalidates all the references, pointers, and iterators referring to the elements in the sequence. It is guaranteed that no reallocation takes place during insertions that happen after a call to reserve() until the time when an insertion would make the size of the vector greater than the value of capacity().

```
void swap(vector<T,Allocator>&& x);
```

- 7 Effects: Exchanges the contents and capacity() of *this with that of x.
- 8 *Complexity:* Constant time.

```
void resize(size_type sz);
```

- 9 Effects: If sz < size(), equivalent to erase(begin() + sz, end());. If size() < sz, appends sz size() default constructed elements to the sequence.
- 10 Requires: T shall be DefaultConstructible.

²⁶²⁾ reserve() uses Allocator::allocate() which may throw an appropriate exception.

```
void resize(size_type sz, # const T& c);

Effects:
    if (sz > size())
        insert(end(), sz-size(), c);
    else if (sz < size())
        erase(begin()+sz, end());
    else
    ;    // do nothing</pre>
```

12 Requires: If value_type has a move constructor, that constructor shall not throw any exceptions.

23.2.6.3 vector data [vector.data]

```
pointer data();
const_pointer data() const;
```

- Returns: A pointer such that [data(),data() + size()) is a valid range. For a non-empty vector, data() == &front().
- 2 *Complexity:* Constant time.
- 3 *Throws:* Nothing.

23.2.6.4 vector modifiers

[vector.modifiers]

```
iterator insert(const_iterator position, const T& x);
iterator insert(const_iterator position, T&& x);
void    insert(const_iterator position, size_type n, const T& x);
template <class InputIterator>
    void insert(const_iterator position, InputIterator first, InputIterator last);

template <class... Args> void push_back(Args&&... args);
template <class... Args> iterator emplace(const_iterator position, Args&&... args);
```

- 1 Requires: If value_type has a move constructor, that constructor shall not throw any exceptions.
- 2 Remarks: Causes reallocation if the new size is greater than the old capacity. If no reallocation happens, all the iterators and references before the insertion point remain valid. If an exception is thrown other than by the copy constructor or assignment operator of T or by any InputIterator operation there are no effects.
- 3 *Complexity:* The complexity is linear in the number of elements inserted plus the distance to the end of the vector.

```
iterator erase(const_iterator position);
iterator erase(const_iterator first, const_iterator last);
```

- 4 Effects: Invalidates iterators and references at or after the point of the erase.
- 5 Complexity: The destructor of T is called the number of times equal to the number of the elements erased, but the move assignment operator of T is called the number of times equal to the number of elements in the vector after the erased elements.

6 Throws: Nothing unless an exception is thrown by the copy constructor or assignment operator of T.

23.2.6.5 vector specialized algorithms

[vector.special]

```
template <class T, class Allocator>
  void swap(vector<T,Allocator>& x, vector<T,Allocator>& y);
template <class T, class Allocator>
  void swap(vector<T,Allocator>&& x, vector<T,Allocator>& y);
template <class T, class Allocator>
  void swap(vector<T,Allocator>& x, vector<T,Allocator>& y);

  Effects:
     x.swap(y);
```

23.2.7 Class vector<bool>

[vector.bool]

1 To optimize space allocation, a specialization of vector for bool elements is provided:

```
namespace std {
  template <class Allocator> class vector<bool, Allocator> {
  public:
    // types:
    typedef bool
                                                    const_reference;
    typedef implementation-defined
                                                    iterator; // See 23.1
    typedef implementation-defined
                                                    const_iterator; // See 23.1
                                                    size_type; // See 23.1
    typedef implementation-defined
    typedef implementation-defined
                                                    difference_type; // See 23.1
    typedef bool
                                                    value_type;
    typedef Allocator
                                                    allocator_type;
    typedef implementation-defined
                                                    pointer;
    \verb"typedef" implementation-defined"
                                                   const_pointer;
    typedef std::reverse_iterator<iterator>
                                                   reverse_iterator;
    typedef std::reverse_iterator<const_iterator> const_reverse_iterator;
    // bit reference:
    class reference {
      friend class vector;
      reference();
    public:
      ~reference();
      operator bool() const;
      reference& operator=(const bool x);
      reference& operator=(const reference& x);
      void flip();
                                 // flips the bit
    };
    // construct/copy/destroy:
    explicit vector(const Allocator& = Allocator());
```

```
explicit vector(size_type n, const bool& value = bool(),
                const Allocator& = Allocator());
template <class InputIterator>
  vector(InputIterator first, InputIterator last,
         const Allocator& = Allocator());
vector(const vector<bool,Allocator>& x);
vector(vector<bool,Allocator>&& x);
vector(const vector&, const Allocator&);
vector(vector&&, const Allocator&);
~vector();
vector<bool,Allocator>& operator=(const vector<bool,Allocator>& x);
vector<bool,Allocator>& operator=(vector<bool,Allocator>&& x);
template <class InputIterator>
  void assign(InputIterator first, InputIterator last);
void assign(size_type n, const bool& t);
allocator_type get_allocator() const;
// iterators:
iterator
                       begin();
const_iterator
                       begin() const;
iterator
                       end();
const_iterator
                       end() const;
reverse_iterator rbegin();
const_reverse_iterator rbegin() const;
reverse_iterator
                      rend();
const_reverse_iterator rend() const;
const_iterator
                       cbegin() const;
const_iterator
                       cend() const;
const_reverse_iterator crbegin() const;
const_reverse_iterator crend() const;
// capacity:
size_type size() const;
size_type max_size() const;
      resize(size_type sz, bool c = false);
size_type capacity() const;
          empty() const;
bool
          reserve(size_type n);
void
// element access:
reference
                operator[](size_type n);
const_reference operator[](size_type n) const;
const_reference at(size_type n) const;
reference at(size_type n);
reference
               front();
const_reference front() const;
reference
               back();
const_reference back() const;
```

```
// modifiers:
    void push_back(const bool& x);
    void pop_back();
    iterator insert(const_iterator position, const bool& x);
             insert (const_iterator position, size_type n, const bool& x);
    void
    template <class InputIterator>
        void insert(const_iterator position,
                    InputIterator first, InputIterator last);
    iterator erase(const_iterator position);
    iterator erase(const_iterator first, const_iterator last);
    void swap(vector<bool, Allocator>&&);
    static void swap(reference x, reference y);
    void flip();
                                // flips all bits
    void clear();
  };
}
```

- 2 Unless described below, all operations have the same requirements and semantics as the primary vector template, except that operations dealing with the bool value type map to bit values in the container storage.
- 3 There is no requirement that the data be stored as a contiguous allocation of bool values. A space-optimized representation of bits is recommended instead.
- 4 reference is a class that simulates the behavior of references of a single bit in vector
bool>. The conversion operator returns true when the bit is set, and false otherwise. The assignment operator sets the bit when the argument is (convertible to) true and clears it otherwise. flip reverses the state of the bit.

void flip();

5 *Effects:* Replaces each element in the container with its complement. It is unspecified whether the function has any effect on allocated but unused bits.

23.3 Associative containers

[associative]

Headers <map> and <set>:

Header <map> synopsis

23.3 Associative containers Containers Total Containers

```
bool operator!=(const map<Key,T,Compare,Allocator>& x,
                  const map<Key,T,Compare,Allocator>& y);
template <class Key, class T, class Compare, class Allocator>
  bool operator> (const map<Key,T,Compare,Allocator>& x,
                  const map<Key,T,Compare,Allocator>& y);
template <class Key, class T, class Compare, class Allocator>
  bool operator>=(const map<Key,T,Compare,Allocator>& x,
                  const map<Key,T,Compare,Allocator>& y);
template <class Key, class T, class Compare, class Allocator>
 bool operator <= (const map < Key, T, Compare, Allocator > & x,
                  const map<Key,T,Compare,Allocator>& y);
template <class Key, class T, class Compare, class Allocator>
  void swap(map<Key,T,Compare,Allocator>& x,
            map<Key,T,Compare,Allocator>& y);
template <class Key, class T, class Compare, class Allocator>
  void swap(map<Key,T,Compare,Allocator&& x,</pre>
            map<Key,T,Compare,Allocator>& y);
template <class Key, class T, class Compare, class Allocator>
  void swap(map<Key,T,Compare,Allocator& x,</pre>
            map<Key,T,Compare,Allocator>&& y);
template <class Key, class T, class Compare = less<Key>,
          class Allocator = allocator<pair<const Key, T> > >
  class multimap;
template <class Key, class T, class Compare, class Allocator>
  bool operator == (const multimap < Key, T, Compare, Allocator > & x,
                  const multimap<Key,T,Compare,Allocator>& y);
template <class Key, class T, class Compare, class Allocator>
  bool operator< (const multimap<Key,T,Compare,Allocator>& x,
                  const multimap<Key,T,Compare,Allocator>& y);
template <class Key, class T, class Compare, class Allocator>
  bool operator!=(const multimap<Key,T,Compare,Allocator>& x,
                  const multimap<Key,T,Compare,Allocator>& y);
template <class Key, class T, class Compare, class Allocator>
 bool operator> (const multimap<Key,T,Compare,Allocator>& x,
                  const multimap<Key,T,Compare,Allocator>& y);
template <class Key, class T, class Compare, class Allocator>
  bool operator>=(const multimap<Key,T,Compare,Allocator>& x,
                  const multimap<Key,T,Compare,Allocator>& y);
template <class Key, class T, class Compare, class Allocator>
  bool operator <= (const multimap < Key, T, Compare, Allocator > & x,
                  const multimap<Key,T,Compare,Allocator>& y);
template <class Key, class T, class Compare, class Allocator>
  void swap(multimap<Key,T,Compare,Allocator>& x,
            multimap<Key,T,Compare,Allocator>& y);
template <class Key, class T, class Compare, class Allocator>
  void swap(multimap<Key,T,Compare,Allocator&& x,</pre>
            multimap<Key,T,Compare,Allocator>& y);
template <class Key, class T, class Compare, class Allocator>
  void swap(multimap<Key,T,Compare,Allocator& x,</pre>
```

```
multimap<Key,T,Compare,Allocator>&& y);
 }
Header <set> synopsis
 namespace std {
    template <class Key, class Compare = less<Key>,
              class Allocator = allocator<Key> >
      class set;
    template <class Key, class Compare, class Allocator>
      bool operator == (const set < Key, Compare, Allocator > & x,
                      const set<Key,Compare,Allocator>& y);
   template <class Key, class Compare, class Allocator>
      bool operator< (const set<Key,Compare,Allocator>& x,
                      const set<Key,Compare,Allocator>& y);
   template <class Key, class Compare, class Allocator>
      bool operator!=(const set<Key,Compare,Allocator>& x,
                      const set<Key,Compare,Allocator>& y);
    template <class Key, class Compare, class Allocator>
      bool operator> (const set<Key,Compare,Allocator>& x,
                      const set<Key,Compare,Allocator>& y);
    template <class Key, class Compare, class Allocator>
      bool operator>=(const set<Key,Compare,Allocator>& x,
                      const set<Key,Compare,Allocator>& y);
    template <class Key, class Compare, class Allocator>
      bool operator<=(const set<Key,Compare,Allocator>& x,
                      const set<Key,Compare,Allocator>& y);
    template <class Key, class Compare, class Allocator>
      void swap(set<Key,Compare,Allocator>& x,
                set<Key,Compare,Allocator>& y);
    template <class Key, class T, class Compare, class Allocator>
      void swap(set<Key,T,Compare,Allocator&& x,</pre>
                set<Key,T,Compare,Allocator>& y);
    template <class Key, class T, class Compare, class Allocator>
      void swap(set<Key,T,Compare,Allocator& x,</pre>
                set<Key,T,Compare,Allocator>&& y);
    template <class Key, class Compare = less<Key>,
              class Allocator = allocator<Key> >
      class multiset;
    template <class Key, class Compare, class Allocator>
      bool operator == (const multiset < Key, Compare, Allocator > & x,
                      const multiset<Key,Compare,Allocator>& y);
    template <class Key, class Compare, class Allocator>
      bool operator< (const multiset<Key,Compare,Allocator>& x,
                      const multiset<Key,Compare,Allocator>& y);
    template <class Key, class Compare, class Allocator>
      bool operator!=(const multiset<Key,Compare,Allocator>& x,
                      const multiset<Key,Compare,Allocator>& y);
    template <class Key, class Compare, class Allocator>
```

23.3 Associative containers Containers Total Containers

```
bool operator> (const multiset<Key,Compare,Allocator>& x,
                  const multiset<Key,Compare,Allocator>& y);
template <class Key, class Compare, class Allocator>
  bool operator>=(const multiset<Key,Compare,Allocator>& x,
                  const multiset<Key,Compare,Allocator>& y);
template <class Key, class Compare, class Allocator>
 bool operator<=(const multiset<Key,Compare,Allocator>& x,
                  const multiset<Key,Compare,Allocator>& y);
template <class Key, class Compare, class Allocator>
  void swap(multiset<Key,Compare,Allocator>& x,
            multiset<Key,Compare,Allocator>& y);
template <class Key, class T, class Compare, class Allocator>
  void swap(multiset<Key,T,Compare,Allocator&& x,</pre>
            multiset<Key,T,Compare,Allocator>& y);
template <class Key, class T, class Compare, class Allocator>
  void swap(multiset<Key,T,Compare,Allocator& x,</pre>
            multiset<Key,T,Compare,Allocator>&& y);
```

23.3.1 Class template map

}

[map]

- A map is an associative container that supports unique keys (contains at most one of each key value) and provides for fast retrieval of values of another type T based on the keys. The map class supports bidirectional iterators.
- A map satisfies all of the requirements of a container, and of a reversible container (23.1), and of an associative container (23.1.2), and of an allocator-aware container (Table 91). A map also provides most operations described in (23.1.2) for unique keys. This means that a map supports the a_uniq operations in (23.1.2) but not the a_eq operations. For a map<Key,T> the key_type is Key and the value_type is pair<const Key,T>. Descriptions are provided here only for operations on map that are not described in one of those tables or for operations where there is additional semantic information.

```
namespace std {
 template <class Key, class T, class Compare = less<Key>,
            class Allocator = allocator<pair<const Key, T> > >
 class map {
 public:
    // types:
    typedef Key
                                                   key_type;
                                                   mapped_type;
    typedef T
    typedef pair<const Key, T>
                                                   value_type;
    typedef Compare
                                                   key_compare;
    typedef Allocator
                                                   allocator_type;
    typedef typename Allocator::reference
                                                   reference;
    typedef typename Allocator::const_reference const_reference;
                                                                    // See 23.1
    typedef implementation-defined
                                                   iterator;
    typedef implementation-defined
                                                   const_iterator; // See 23.1
    typedef implementation-defined
                                                                  // See 23.1
                                                   size_type;
    typedef implementation-defined
                                                   difference_type; // See 23.1
    typedef typename Allocator::pointer
                                                   pointer;
    typedef typename Allocator::const_pointer
                                                   const_pointer;
```

```
typedef std::reverse_iterator<iterator>
                                              reverse_iterator;
typedef std::reverse_iterator<const_iterator> const_reverse_iterator;
class value_compare
  : public binary_function<value_type,value_type,bool> {
friend class map;
protected:
 Compare comp;
  value_compare(Compare c) : comp(c) {}
 bool operator()(const value_type& x, const value_type& y) const {
    return comp(x.first, y.first);
 }
};
// 23.3.1.1 construct/copy/destroy:
explicit map(const Compare& comp = Compare(),
             const Allocator& = Allocator());
template <class InputIterator>
 map(InputIterator first, InputIterator last,
      const Compare& comp = Compare(), const Allocator& = Allocator());
map(const map<Key,T,Compare,Allocator>& x);
map(map<Key,T,Compare,Allocator>&& x);
map(const Allocator&);
map(const map&, const Allocator&);
map(map&&, const Allocator&);
map<Key,T,Compare,Allocator>&
  operator=(const map<Key,T,Compare,Allocator>& x);
map<Key,T,Compare,Allocator>&
  operator=(map<Key,T,Compare,Allocator>&& x);
allocator_type get_allocator() const;
// iterators:
iterator
                       begin();
                       begin() const;
const_iterator
iterator
                       end();
const_iterator
                       end() const;
reverse_iterator
                       rbegin();
const_reverse_iterator rbegin() const;
reverse_iterator rend();
const_reverse_iterator rend() const;
const_iterator
                       cbegin() const;
const_iterator
                       cend() const;
const_reverse_iterator crbegin() const;
const_reverse_iterator crend() const;
// capacity:
```

23.3 Associative containers Containers library 746

```
bool
            empty() const;
  size_type size() const;
  size_type max_size() const;
  // 23.3.1.2 element access:
 T& operator[](const key_type& x);
 T& operator[](key_type&& x);
           at(const key_type& x);
  const T& at(const key_type& x) const;
  // modifiers:
  template <class... Args> pair<iterator, bool> emplace(Args&&... args);
  template <class... Args> iterator emplace(const_iterator position, Args&&... args);
  pair<iterator, bool> insert(const value_type& x);
  template <class P> pair<iterator, bool> insert(P&& x);
  iterator insert(const_iterator position, const value_type& x);
  template <class P>
    iterator insert(const_iterator position, P&&);
  template <class InputIterator>
   void insert(InputIterator first, InputIterator last);
  iterator erase(const_iterator position);
 size_type erase(const key_type& x);
 iterator erase(const_iterator first, const_iterator last);
 void swap(map<Key,T,Compare,Allocator>&&);
 void clear();
  // observers:
 key_compare key_comp() const;
  value_compare value_comp() const;
  // 23.3.1.4 map operations:
                find(const key_type& x);
  iterator
  const_iterator find(const key_type& x) const;
  size_type
             count(const key_type& x) const;
                lower_bound(const key_type& x);
 const_iterator lower_bound(const key_type& x) const;
                 upper_bound(const key_type& x);
  const_iterator upper_bound(const key_type& x) const;
 pair<iterator,iterator>
    equal_range(const key_type& x);
 pair<const_iterator,const_iterator>
    equal_range(const key_type& x) const;
};
template <class Key, class T, class Compare, class Allocator>
 bool operator == (const map < Key, T, Compare, Allocator > & x,
                  const map<Key,T,Compare,Allocator>& y);
```

1

2

3

the range [first,last).

```
template <class Key, class T, class Compare, class Allocator>
      bool operator< (const map<Key,T,Compare,Allocator>& x,
                       const map<Key,T,Compare,Allocator>& y);
    template <class Key, class T, class Compare, class Allocator>
      bool operator!=(const map<Key,T,Compare,Allocator>& x,
                      const map<Key,T,Compare,Allocator>& y);
    template <class Key, class T, class Compare, class Allocator>
      bool operator> (const map<Key,T,Compare,Allocator>& x,
                      const map<Key,T,Compare,Allocator>& y);
    template <class Key, class T, class Compare, class Allocator>
      bool operator>=(const map<Key,T,Compare,Allocator>& x,
                      const map<Key,T,Compare,Allocator>& y);
    template <class Key, class T, class Compare, class Allocator>
      bool operator <= (const map < Key, T, Compare, Allocator > & x,
                      const map<Key,T,Compare,Allocator>& y);
    // specialized algorithms:
    template <class Key, class T, class Compare, class Allocator>
      void swap(map<Key,T,Compare,Allocator>& x,
                map<Key,T,Compare,Allocator>& y);
    template <class Key, class T, class Compare, class Allocator>
      void swap(map<Key,T,Compare,Allocator&& x,</pre>
                map<Key,T,Compare,Allocator>& y);
    template <class Key, class T, class Compare, class Allocator>
      void swap(map<Key,T,Compare,Allocator& x,</pre>
                map<Key,T,Compare,Allocator>&& y);
    template <class Key, class T, class Compare, class Alloc>
      struct constructible_with_allocator_suffix<
        map<Key, T, Compare, Alloc> >
          : true_type { };
  }
23.3.1.1 map constructors, copy, and assignment
                                                                                               [map.cons]
explicit map(const Compare& comp = Compare(),
             const Allocator& = Allocator());
     Effects: Constructs an empty map using the specified comparison object and allocator.
     Complexity: Constant.
template <class InputIterator>
  map(InputIterator first, InputIterator last,
      const Compare& comp = Compare(), const Allocator& = Allocator());
     Requires: If the iterator's dereference operator returns an Ivalue or a const rvalue pair<key_type, mapped_-
     type>, then both key_type and mapped_type shall be CopyConstructible.
     Effects: Constructs an empty map using the specified comparison object and allocator, and inserts elements from
```

23.3 Associative containers Containers T48

5 Complexity: Linear in N if the range [first,last) is already sorted using comp and otherwise $N \log N$, where N is last-first.

23.3.1.2 map element access

[map.access]

```
Effects: If there is no key equivalent to x in the map, inserts value_type(x, T()) into the map.

Requires: key_type shall be CopyConstructible and mapped_type shall be DefaultConstructible.
```

4 *Complexity:* logarithmic.

1

2

3

```
T& operator[](const key_type&& x);
```

T& operator[](const key_type& x);

- 5 Effects: If there is no key equivalent to x in the map, inserts value_type(std::move(x), T()) into the map.
- 6 Requires: mapped_type shall be DefaultConstructible.
- 7 Returns: A reference to the mapped_type corresponding to x in *this.
- 8 *Complexity:* logarithmic.

```
T& at(const key_type& x);
const T& at(const key_type& x) const;
```

- 9 Returns: A reference to the element whose key is equivalent to x.
- 10 Throws: An exception object of type out_of_range if no such element is present.

Returns: A reference to the mapped_type corresponding to x in *this.

11 *Complexity:* logarithmic.

23.3.1.3 map modifiers

[map.modifiers]

```
template <class P> pair<iterator, bool> insert(P&& x); template <class P> pair<iterator, bool> insert(const_iterator position, P&& x);
```

1 Requires: P shall be convertible to value_type.

If P is instantiated as a reference type, then the argument x is copied from. Otherwise x is considered to be an rvalue as it is converted to value_type and inserted into the map. Specifically, in such cases CopyConstructible is not required of key_type or mapped_type unless the conversion from P specifically requires it (e.g. if P is a tuple<const key_type, mapped_type>, then key_type must be CopyConstructible). The signature taking InputIterator parameters does not require CopyConstructible of either key_type or mapped_type if the dereferenced InputIterator returns a non-const rvalue pair<key_type,mapped_type>. Otherwise CopyConstructible is required for both key_type and mapped_type.

23.3.1.4 map operations [map.ops]

```
iterator find(const key_type& x);
const_iterator find(const key_type& x) const;

iterator lower_bound(const key_type& x);
const_iterator lower_bound(const key_type& x) const;

iterator upper_bound(const key_type& x);
const_iterator upper_bound(const key_type& x);
const_iterator upper_bound(const key_type & x) const;

pair<iterator, iterator>
    equal_range(const key_type & x);
pair<const_iterator, const_iterator>
    equal_range(const key_type& x) const;
```

The find, lower_bound, upper_bound and equal_range member functions each have two versions, one const and the other non-const. In each case the behavior of the two functions is identical except that the const version returns a const_iterator and the non-const version an iterator (23.1.2).

23.3.1.5 map specialized algorithms

1

1

[map.special]

23.3.2 Class template multimap

[multimap]

- A multimap is an associative container that supports equivalent keys (possibly containing multiple copies of the same key value) and provides for fast retrieval of values of another type T based on the keys. The multimap class supports bidirectional iterators.
- A multimap satisfies all of the requirements of a container and of a reversible container (23.1), and of an associative container (23.1.2), and of an allocator-aware container (Table 91). A multimap also provides most operations described in (23.1.2) for equal keys. This means that a multimap supports the a_eq operations in (23.1.2) but not the a_uniq operations. For a multimap<Key,T> the key_type is Key and the value_type is pair<const Key,T>. Descriptions are provided here only for operations on multimap that are not described in one of those tables or for operations where there is additional semantic information.

23.3 Associative containers Containers T50

```
namespace std {
 template <class Key, class T, class Compare = less<Key>,
            class Allocator = allocator<pair<const Key, T> > >
 class multimap {
 public:
   // types:
    typedef Key
                                                  key_type;
    typedef T
                                                  mapped_type;
    typedef pair<const Key,T>
                                                  value_type;
    typedef Compare
                                                  key_compare;
                                                  allocator_type;
    typedef Allocator
    typedef typename Allocator::reference
                                                  reference;
    typedef typename Allocator::const_reference const_reference;
    typedef implementation-defined
                                                  iterator; // See 23.1
    typedef implementation-defined
                                                  const_iterator; // See 23.1
    typedef implementation-defined
                                                  size_type; // See 23.1
    typedef implementation-defined
                                                 difference_type; // See 23.1
                                                pointer;
    typedef typename Allocator::pointer
    typedef typename Allocator::const_pointer const_pointer;
    typedef std::reverse_iterator<iterator> reverse_iterator;
    typedef std::reverse_iterator<const_iterator> const_reverse_iterator;
    class value_compare
      : public binary_function<value_type,value_type,bool> {
   friend class multimap;
   protected:
     Compare comp;
     value_compare(Compare c) : comp(c) { }
     bool operator()(const value_type& x, const value_type& y) const {
        return comp(x.first, y.first);
   };
    // construct/copy/destroy:
    explicit multimap(const Compare& comp = Compare(),
                      const Allocator& = Allocator());
    template <class InputIterator>
     multimap(InputIterator first, InputIterator last,
               const Compare& comp = Compare(),
               const Allocator& = Allocator());
   multimap(const multimap<Key,T,Compare,Allocator>& x);
   multimap(multimap<Key,T,Compare,Allocator>&& x);
   multimap(const Allocator&);
   multimap(const multimap&, const Allocator&);
   multimap(multimap&&, const Allocator&);
   ~multimap();
   multimap<Key,T,Compare,Allocator>&
     operator=(const multimap<Key,T,Compare,Allocator>& x);
   multimap<Key,T,Compare,Allocator>&
```

```
operator=(const multimap<Key,T,Compare,Allocator>&& x);
allocator_type get_allocator() const;
// iterators:
iterator
                      begin();
                      begin() const;
const_iterator
                      end();
iterator
                      end() const;
const_iterator
reverse_iterator
                     rbegin();
const_reverse_iterator rbegin() const;
reverse_iterator
                     rend();
const_reverse_iterator rend() const;
const_iterator
                      cbegin() const;
const_iterator
                      cend() const;
const_reverse_iterator crbegin() const;
const_reverse_iterator crend() const;
// capacity:
bool
               empty() const;
size_type
              size() const;
size_type
              max_size() const;
// modifiers:
template <class... Args> iterator emplace(Args&&... args);
template <class... Args> iterator emplace(const_iterator position, Args&&... args);
iterator insert(const value_type& x);
template <class P> iterator insert(P&& x);
iterator insert(const_iterator position, const value_type& x);
template <class P> iterator insert(const_iterator position, P&& x);
template <class InputIterator>
 void insert(InputIterator first, InputIterator last);
iterator erase(const_iterator position);
size_type erase(const key_type& x);
iterator erase(const_iterator first, const_iterator last);
void swap(multimap<Key,T,Compare,Allocator>&&);
void clear();
// observers:
key_compare
              key_comp() const;
value_compare value_comp() const;
// map operations:
          find(const key_type& x);
iterator
const_iterator find(const key_type& x) const;
size_type count(const key_type& x) const;
iterator
              lower_bound(const key_type& x);
```

23.3 Associative containers Containers Total Containers

```
const_iterator lower_bound(const key_type& x) const;
                 upper_bound(const key_type& x);
  const_iterator upper_bound(const key_type& x) const;
  pair<iterator,iterator>
    equal_range(const key_type& x);
  pair<const_iterator,const_iterator>
    equal_range(const key_type& x) const;
};
template <class Key, class T, class Compare, class Allocator>
  bool operator == (const multimap < Key, T, Compare, Allocator > & x,
                  const multimap<Key,T,Compare,Allocator>& y);
template <class Key, class T, class Compare, class Allocator>
  bool operator< (const multimap<Key,T,Compare,Allocator>& x,
                  const multimap<Key,T,Compare,Allocator>& y);
template <class Key, class T, class Compare, class Allocator>
  bool operator!=(const multimap<Key,T,Compare,Allocator>& x,
                  const multimap<Key,T,Compare,Allocator>& y);
template <class Key, class T, class Compare, class Allocator>
  bool operator> (const multimap<Key,T,Compare,Allocator>& x,
                  const multimap<Key,T,Compare,Allocator>& y);
template <class Key, class T, class Compare, class Allocator>
  bool operator>=(const multimap<Key,T,Compare,Allocator>& x,
                  const multimap<Key,T,Compare,Allocator>& y);
template <class Key, class T, class Compare, class Allocator>
  bool operator <= (const multimap < Key, T, Compare, Allocator > & x,
                  const multimap<Key,T,Compare,Allocator>& y);
// specialized algorithms:
template <class Key, class T, class Compare, class Allocator>
  void swap(multimap<Key,T,Compare,Allocator>& x,
            multimap<Key,T,Compare,Allocator>& y);
template <class Key, class T, class Compare, class Allocator>
  void swap(multimap<Key,T,Compare,Allocator&& x,</pre>
            multimap<Key,T,Compare,Allocator>& y);
template <class Key, class T, class Compare, class Allocator>
  void swap(multimap<Key,T,Compare,Allocator& x,</pre>
            multimap<Key,T,Compare,Allocator>&& y);
template <class Key, class T, class Compare, class Alloc>
  struct constructible_with_allocator_suffix<
    multimap<Key, T, Compare, Alloc> >
      : true_type { };
```

23.3.2.1 multimap constructors

}

[multimap.cons]

- 1 Effects: Constructs an empty multimap using the specified comparison object and allocator.
- 2 *Complexity:* Constant.

- Requires: If the iterator's dereference operator returns an lvalue or a const rvalue pair<key_type, mapped_-type>, then both key_type and mapped_type shall be CopyConstructible.
- 4 *Effects:* Constructs an empty multimap using the specified comparison object and allocator, and inserts elements from the range [first,last).
- 5 Complexity: Linear in N if the range [first,last) is already sorted using comp and otherwise $N \log N$, where N is last first.

23.3.2.2 multimap modifiers

[multimap.modifiers]

```
template <class P> iterator insert(P&& x);
template <class P> iterator insert(const_iterator position, P&& x);
```

1 Requires: P shall be convertible to value_type.

If P is instantiated as a reference type, then the argument x is copied from. Otherwise x is considered to be an rvalue as it is converted to value_type and inserted into the map. Specifically, in such cases CopyConstructible is not required of key_type or tcodemapped_type unless the conversion from P specifically requires it (e.g. if P is a tuple<const key_type, mapped_type>, then key_type must be CopyConstructible). The signature taking InputIterator parameters does not require CopyConstructible of either key_type or mapped_type if the dereferenced InputIterator returns a non-const rvalue pair<key_type,mapped_type>. Otherwise CopyConstructible is required for both key_type and mapped_type.

23.3.2.3 multimap operations

[multimap.ops]

```
iterator find(const key_type &x);
const_iterator find(const key_type& x) const;

iterator lower_bound(const key_type& x);
const_iterator lower_bound(const key_type& x) const;

pair<iterator, iterator>
    equal_range(const key_type& x);
pair<const_iterator, const_iterator>
    equal_range(const key_type& x) const;
```

The find, lower_bound, upper_bound, and equal_range member functions each have two versions, one const and one non-const. In each case the behavior of the two versions is identical except that the const version returns a const_iterator and the non-const version an iterator (23.1.2).

23.3 Associative containers Containers Containers

23.3.2.4 multimap specialized algorithms

[multimap.special]

23.3.3 Class template set

[set]

- A set is an associative container that supports unique keys (contains at most one of each key value) and provides for fast retrieval of the keys themselves. Class set supports bidirectional iterators.
- A set satisfies all of the requirements of a container, and of a reversible container (23.1), and of an associative container (23.1.2), and of an allocator-aware container (Table 91). A set also provides most operations described in (23.1.2) for unique keys. This means that a set supports the a_uniq operations in (23.1.2) but not the a_eq operations. For a set<Key> both the key_type and value_type are Key. Descriptions are provided here only for operations on set that are not described in one of these tables and for operations where there is additional semantic information.

```
namespace std {
 template <class Key, class Compare = less<Key>,
            class Allocator = allocator<Key> >
 class set {
 public:
    // types:
    typedef Key
                                                    key_type;
    typedef Key
                                                    value_type;
    typedef Compare
                                                    key_compare;
    typedef Compare
                                                    value_compare;
    typedef Allocator
                                                    allocator_type;
    typedef typename Allocator::reference
                                                   reference;
    typedef typename Allocator::const_reference
                                                    const_reference;
    typedef implementation-defined
                                                    iterator;
                                                                    // See 23.1
    typedef implementation-defined
                                                    const_iterator; // See 23.1
    typedef implementation-defined
                                                    size_type;
                                                                   // See 23.1
    typedef implementation-defined
                                                    difference_type; // See 23.1
    typedef typename Allocator::pointer
                                                   pointer;
    typedef typename Allocator::const_pointer
                                                    const_pointer;
    typedef std::reverse_iterator<iterator>
                                                   reverse_iterator;
    typedef std::reverse_iterator<const_iterator> const_reverse_iterator;
    // 23.3.3.1 construct/copy/destroy:
```

```
explicit set(const Compare& comp = Compare(),
              const Allocator& = Allocator());
template <class InputIterator>
  set(InputIterator first, InputIterator last,
      const Compare& comp = Compare(), const Allocator& = Allocator());
set(const set<Key,Compare,Allocator>& x);
set(set<Key,Compare,Allocator>&& x);
set(const Allocator&);
set(const set&, const Allocator&);
set(set&&, const Allocator&);
~set();
set<Key,Compare,Allocator>& operator=
  (const set<Key,Compare,Allocator>& x);
set<Key,Compare,Allocator>& operator=
  (set<Key,Compare,Allocator>&& x);
allocator_type get_allocator() const;
// iterators:
iterator
                       begin();
const_iterator
                       begin() const;
iterator
                       end();
const_iterator
                      end() const;
reverse_iterator
                     rbegin();
const_reverse_iterator rbegin() const;
reverse_iterator rend();
const_reverse_iterator rend() const;
const_iterator
                       cbegin() const;
const_iterator
                       cend() const;
const_reverse_iterator crbegin() const;
const_reverse_iterator crend() const;
// capacity:
bool
              empty() const;
              size() const;
size_type
size_type
              max_size() const;
// modifiers:
template <class... Args> pair<iterator, bool> emplace(Args&&... args);
template <class... Args> iterator emplace(const_iterator position, Args&&... args);
pair<iterator,bool> insert(const value_type& x);
pair<iterator,bool> insert(value_type&& x);
iterator insert(const_iterator position, const value_type& x);
iterator insert(const_iterator position, value_type&& x);
template <class InputIterator>
  void insert(InputIterator first, InputIterator last);
iterator erase(const_iterator position);
size_type erase(const key_type& x);
```

23.3 Associative containers Containers library 756

```
iterator erase(const_iterator first, const_iterator last);
  void swap(set<Key,Compare,Allocator>&);
  void clear();
  // observers:
  key_compare
               key_comp() const;
  value_compare value_comp() const;
  // set operations:
                  find(const key_type& x);
  iterator
  const_iterator find(const key_type& x) const;
  size_type count(const key_type& x) const;
  iterator
                  lower_bound(const key_type& x);
  const_iterator lower_bound(const key_type& x) const;
  iterator
                  upper_bound(const key_type& x);
  const_iterator upper_bound(const key_type& x) const;
  pair<iterator,iterator>
                                       equal_range(const key_type& x);
  pair<const_iterator,const_iterator> equal_range(const key_type& x) const;
};
template <class Key, class Compare, class Allocator>
  bool operator==(const set<Key,Compare,Allocator>& x,
                  const set<Key,Compare,Allocator>& y);
template <class Key, class Compare, class Allocator>
  bool operator< (const set<Key,Compare,Allocator>& x,
                  const set<Key,Compare,Allocator>& y);
template <class Key, class Compare, class Allocator>
  bool operator!=(const set<Key,Compare,Allocator>& x,
                  const set<Key,Compare,Allocator>& y);
template <class Key, class Compare, class Allocator>
  bool operator> (const set<Key,Compare,Allocator>& x,
                  const set<Key,Compare,Allocator>& y);
template <class Key, class Compare, class Allocator>
  bool operator>=(const set<Key,Compare,Allocator>& x,
                  const set<Key,Compare,Allocator>& y);
template <class Key, class Compare, class Allocator>
  bool operator<=(const set<Key,Compare,Allocator>& x,
                  const set<Key,Compare,Allocator>& y);
// specialized algorithms:
template <class Key, class Compare, class Allocator>
  void swap(set<Key,Compare,Allocator>& x,
            set<Key,Compare,Allocator>& y);
template <class Key, class Compare, class Allocator>
  void swap(set<Key,Compare,Allocator&& x,</pre>
            set<Key,Compare,Allocator>& y);
```

```
template <class Key, class Compare, class Allocator>
         void swap(set<Key,Compare,Allocator& x,</pre>
                    set<Key,Compare,Allocator>&& y);
       template <class Key, class Compare, class Alloc>
         struct constructible_with_allocator_suffix<</pre>
           set<Key, Compare, Alloc> >
              : true_type { };
     }
   23.3.3.1 set constructors, copy, and assignment
                                                                                                       [set.cons]
   explicit set(const Compare& comp = Compare(),
                 const Allocator& = Allocator());
        Effects: Constructs an empty set using the specified comparison objects and allocator.
2
         Complexity: Constant.
   template <class InputIterator>
     set(InputIterator first, InputIterator last,
         const Compare& comp = Compare(), const Allocator& = Allocator());
        Effects: Constructs an empty set using the specified comparison object and allocator, and inserts elements from
3
        the range [first,last).
        Requires: If the iterator's dereference operator returns an Ivalue or a non-const rvalue, then Key shall be CopyConstructible.
4
5
        Complexity: Linear in N if the range [first,last) is already sorted using comp and otherwise N \log N, where
        N is last - first.
   23.3.3.2 set specialized algorithms
                                                                                                     [set.special]
   template <class Key, class Compare, class Allocator>
     void swap(set<Key,Compare,Allocator>& x,
                set<Key,Compare,Allocator>& y);
   template <class Key, class Compare, class Allocator>
     void swap(set<Key,Compare,Allocator>&& x,
                set<Key,Compare,Allocator>& y);
   template <class Key, class Compare, class Allocator>
     void swap(set<Key,Compare,Allocator>& x,
```

23.3.4 Class template multiset

x.swap(y);

Effects:

1

set<Key,Compare,Allocator>&& y);

[multiset]

A multiset is an associative container that supports equivalent keys (possibly contains multiple copies of the same key value) and provides for fast retrieval of the keys themselves. Class multiset supports bidirectional iterators.

A multiset satisfies all of the requirements of a container, and of a reversible container (23.1), and of an associative container (23.1.2), and of an allocator-aware container (Table 91). multiset also provides most operations described in (23.1.2) for duplicate keys. This means that a multiset supports the a_eq operations in (23.1.2) but not the a_uniq operations. For a multiset<Key> both the key_type and value_type are Key. Descriptions are provided here only for operations on multiset that are not described in one of these tables and for operations where there is additional semantic information.

```
namespace std {
 template <class Key, class Compare = less<Key>,
           class Allocator = allocator<Key> >
 class multiset {
 public:
    // types:
    typedef Key
                                                  key_type;
    typedef Key
                                                  value_type;
    typedef Compare
                                                  key_compare;
    typedef Compare
                                                  value_compare;
    typedef Allocator
                                                  allocator_type;
    typedef typename Allocator::reference
                                                  reference;
    typedef typename Allocator::const_reference const_reference;
                                                 iterator; // See 23.1
    typedef implementation-defined
    typedef implementation-defined
                                                  const_iterator; // See 23.1
                                                 size_type; // See 23.1
    typedef implementation-defined
    typedef implementation-defined
                                                  difference_type;//See 23.1
    typedef typename Allocator::pointer
                                                 pointer;
    typedef typename Allocator::const_pointer
                                                 const_pointer;
    typedef std::reverse_iterator<iterator>
                                                 reverse_iterator;
    typedef std::reverse_iterator<const_iterator> const_reverse_iterator;
    // construct/copy/destroy:
    explicit multiset(const Compare& comp = Compare(),
                      const Allocator& = Allocator());
    template <class InputIterator>
     multiset(InputIterator first, InputIterator last,
               const Compare& comp = Compare(),
               const Allocator& = Allocator());
   multiset(const multiset<Key,Compare,Allocator>& x);
   multiset(multiset<Key,Compare,Allocator>&& x);
   multiset(const Allocator&);
   multiset(const multiset&, const Allocator&);
   multiset(multiset&&, const Allocator&);
   ~multiset();
   multiset<Key,Compare,Allocator>&
        operator=(const multiset<Key,Compare,Allocator>& x);
   multiset<Key,Compare,Allocator>&
        operator=(multiset<Key,Compare,Allocator>&& x);
    allocator_type get_allocator() const;
    // iterators:
    iterator
                           begin();
```

```
begin() const;
const_iterator
iterator
                       end();
const_iterator
                     end() const;
reverse_iterator rbegin();
const_reverse_iterator rbegin() const;
reverse_iterator rend();
const_reverse_iterator rend() const;
                     cbegin() const;
const_iterator
const_iterator
                      cend() const;
const_reverse_iterator crbegin() const;
const_reverse_iterator crend() const;
// capacity:
bool
             empty() const;
size_type
             size() const;
size_type
             max_size() const;
// modifiers:
template <class... Args> iterator emplace(Args&&... args);
template <class... Args> iterator emplace(const_iterator position, Args&&... args);
iterator insert(const value_type& x);
iterator insert(value_type&& x);
iterator insert(const_iterator position, const value_type& x);
iterator insert(const_iterator position, value_type&& x);
template <class InputIterator>
 void insert(InputIterator first, InputIterator last);
iterator erase(const_iterator position);
size_type erase(const key_type& x);
iterator erase(const_iterator first, const_iterator last);
void swap(multiset<Key,Compare,Allocator>&&);
void clear();
// observers:
key_compare key_comp() const;
value_compare value_comp() const;
// set operations:
iterator
                find(const key_type& x);
const_iterator find(const key_type& x) const;
size_type count(const key_type& x) const;
               lower_bound(const key_type& x);
iterator
const_iterator lower_bound(const key_type& x) const;
iterator
                upper_bound(const key_type& x);
const_iterator upper_bound(const key_type& x) const;
```

23.3 Associative containers Containers Tool Containers

pair<const_iterator,const_iterator> equal_range(const key_type& x) const;

equal_range(const key_type& x);

pair<iterator,iterator>

```
};
       template <class Key, class Compare, class Allocator>
         bool operator == (const multiset < Key, Compare, Allocator > & x,
                          const multiset<Key,Compare,Allocator>& y);
       template <class Key, class Compare, class Allocator>
         bool operator< (const multiset<Key,Compare,Allocator>& x,
                          const multiset<Key,Compare,Allocator>& y);
       template <class Key, class Compare, class Allocator>
         bool operator!=(const multiset<Key,Compare,Allocator>& x,
                          const multiset<Key,Compare,Allocator>& y);
       template <class Key, class Compare, class Allocator>
         bool operator> (const multiset<Key,Compare,Allocator>& x,
                          const multiset<Key,Compare,Allocator>& y);
       template <class Key, class Compare, class Allocator>
         bool operator>=(const multiset<Key,Compare,Allocator>& x,
                         const multiset<Key,Compare,Allocator>& y);
       template <class Key, class Compare, class Allocator>
         bool operator <= (const multiset < Key, Compare, Allocator > & x,
                          const multiset<Key,Compare,Allocator>& y);
       // specialized algorithms:
       template <class Key, class Compare, class Allocator>
         void swap(multiset<Key,Compare,Allocator>& x,
                    multiset<Key,Compare,Allocator>& y);
       template <class Key, class Compare, class Allocator>
         void swap(multiset<Key,Compare,Allocator&& x,</pre>
                   multiset<Key,Compare,Allocator>& y);
       template <class Key, class Compare, class Allocator>
         void swap(multiset<Key,Compare,Allocator& x,</pre>
                   multiset<Key,Compare,Allocator>&& y);
       template <class Key, class Compare, class Alloc>
         struct constructible_with_allocator_suffix<
           multiset<Key, Compare, Alloc> >
             : true_type { };
     }
   23.3.4.1 multiset constructors
                                                                                              [multiset.cons]
   explicit multiset(const Compare& comp = Compare(),
                     const Allocator& = Allocator());
        Effects: Constructs an empty set using the specified comparison object and allocator.
2
        Complexity: Constant.
   template <class InputIterator>
```

- 3 Requires: If the iterator's dereference operator returns an Ivalue or a const rvalue, then Key shall be CopyConstructible.
- 4 *Effects:* Constructs an empty multiset using the specified comparison object and allocator, and inserts elements from the range [first,last).
- 5 Complexity: Linear in N if the range [first,last) is already sorted using comp and otherwise $N \log N$, where N is last first.

23.3.4.2 multiset specialized algorithms

[multiset.special]

23.3.5 Class template bitset

[template.bitset]

Header

 bitset> synopsis

1

```
//for size_t
#include <cstddef>
#include <string>
#include <stdexcept>
                                 //for invalid_argument,
                                 // out_of_range, overflow_error
#include <iosfwd>
                                 //for istream, ostream
namespace std {
  template <size_t N> class bitset;
  // 23.3.5.3 bitset operators:
 template <size_t N>
   bitset<N> operator&(const bitset<N>&, const bitset<N>&);
  template <size_t N>
    bitset<N> operator | (const bitset<N>&, const bitset<N>&);
 template <size_t N>
    bitset<N> operator^(const bitset<N>&, const bitset<N>&);
  template <class charT, class traits, size_t N>
   basic_istream<charT, traits>&
    operator>>(basic_istream<charT, traits>& is, bitset<N>& x);
 template <class charT, class traits, size_t N>
```

Draft

23.3 Associative containers Containers library 762

```
basic_ostream<charT, traits>&
  operator<<(basic_ostream<charT, traits>& os, const bitset<N>& x);
}
```

The header <bitset> defines a class template and several related functions for representing and manipulating fixed-size sequences of bits.

```
namespace std {
  template<size_t N> class bitset {
  public:
    // bit reference:
    class reference {
      friend class bitset;
      reference();
    public:
     ~reference();
     reference& operator=(bool x);
                                                 // for b[i] = x;
      reference& operator=(const reference&);  //for b[i] = b[j];
      bool operator () const;
                                                  // flips the bit
      operator bool() const;
                                                  //for x = b[i];
      reference& flip();
                                                  //for b[i].flip();
    };
    // 23.3.5.1 constructors:
    constexpr bitset();
    constexpr bitset(unsigned long long val);
    template < class charT, class traits, class Allocator>
      explicit bitset(
        const basic_string<charT,traits,Allocator>& str,
        typename basic_string<charT,traits,Allocator>::size_type pos = 0,
        typename basic_string<charT,traits,Allocator>::size_type n =
          basic_string<charT,traits,Allocator>::npos);
    // 23.3.5.2 bitset operations:
    bitset<N>& operator&=(const bitset<N>& rhs);
    bitset<N>& operator|=(const bitset<N>& rhs);
    bitset<N>& operator^=(const bitset<N>& rhs);
    bitset<N>& operator<<=(size_t pos);</pre>
    bitset<N>& operator>>=(size_t pos);
    bitset<N>& set();
    bitset<N>& set(size_t pos, bool val = true);
    bitset<N>& reset();
    bitset<N>& reset(size_t pos);
    bitset<N> operator~() const;
    bitset<N>& flip();
    bitset<N>& flip(size_t pos);
    // element access:
    constexpr bool operator[](size_t pos) const;
                                                         // for b[i];
    reference operator[](size_t pos);
                                                         // for b[i];
```

```
unsigned long to_ulong() const;
    unsigned long long to_ullong() const;
    template <class charT, class traits, class Allocator>
      basic_string<charT, traits, Allocator> to_string() const;
    template <class charT, class traits>
      basic_string<charT, traits, allocator<charT> > to_string() const;
    template <class charT>
      basic_string<charT, char_traits<charT>, allocator<charT> > to_string() const;
    basic_string<char, char_traits<char>, allocator<char> > to_string() const;
    size_t count() const;
    constexpr size_t size() const;
    bool operator==(const bitset<N>& rhs) const;
    bool operator!=(const bitset<N>& rhs) const;
    bool test(size_t pos) const;
    bool all() const;
    bool any() const;
    bool none() const;
    bitset<N> operator<<(size_t pos) const;</pre>
    bitset<N> operator>>(size_t pos) const;
 };
}
```

- 2 The template class bitset<N> describes an object that can store a sequence consisting of a fixed number of bits, N.
- Each bit represents either the value zero (reset) or one (set). To *toggle* a bit is to change the value zero to one, or the value one to zero. Each bit has a non-negative position pos. When converting between an object of class bitset<N> and a value of some integral type, bit position pos corresponds to the *bit value* 1 << pos. The integral value corresponding to two or more bits is the sum of their bit values.
- 4 The functions described in this subclause can report three kinds of errors, each associated with a distinct exception:
 - an *invalid-argument* error is associated with exceptions of type invalid_argument (19.1.3);
 - an out-of-range error is associated with exceptions of type out_of_range (19.1.5);
 - an *overflow* error is associated with exceptions of type overflow_error (19.1.8).

23.3.5.1 bitset constructors

[bitset.cons]

```
constexpr bitset();
```

1

Effects: Constructs an object of class bitset<N>, initializing all bits to zero.

```
constexpr bitset(unsigned long long val);
```

2 Effects: Constructs an object of class bitset<N>, initializing the first M bit positions to the corresponding bit values in val. M is the smaller of N and the number of bits in the value representation (section 3.9) of unsigned long. If M<N, the remaining bit positions are initialized to zero.

```
template <class charT, class traits, class Allocator>
```

Containers library 23.3 Associative containers 764

3

5

7

1

3

4

5

— If I < pos, the new value is zero;

```
explicit
   bitset(const basic_string<charT, traits, Allocator>& str,
           typename basic_string<charT, traits, Allocator>::size_type pos = 0,
           typename basic_string<charT, traits, Allocator>::size_type n =
             basic_string<charT, traits, Allocator>::npos);
         Requires: pos <= str.size().
         Throws: out_of_range if pos > str.size().
4
         Effects: Determines the effective length rlen of the initializing string as the smaller of n and str.size() -
         pos.
         The function then throws invalid_argument if any of the rlen characters in str beginning at position pos is
         other than 0 or 1.
         Otherwise, the function constructs an object of class bitset<N>, initializing the first M bit positions to values
         determined from the corresponding characters in the string str. M is the smaller of N and rlen.
6
         An element of the constructed string has value zero if the corresponding character in str, beginning at position
         pos, is 0. Otherwise, the element has the value one. Character position pos + M - 1 corresponds to bit position
         zero. Subsequent decreasing character positions correspond to increasing bit positions.
         If M < N, remaining bit positions are initialized to zero.
   23.3.5.2 bitset members
                                                                                                    [bitset.members]
   bitset<N>& operator&=(const bitset<N>& rhs);
         Effects: Clears each bit in *this for which the corresponding bit in rhs is clear, and leaves all other bits un-
         changed.
2
         Returns: *this.
   bitset<N>& operator|=(const bitset<N>& rhs);
         Effects: Sets each bit in *this for which the corresponding bit in rhs is set, and leaves all other bits unchanged.
         Returns: *this.
   bitset<N>& operator^=(const bitset<N>& rhs);
         Effects: Toggles each bit in *this for which the corresponding bit in rhs is set, and leaves all other bits un-
         changed.
         Returns: *this.
6
   bitset<N>& operator<<=(size_t pos);</pre>
7
         Effects: Replaces each bit at position I in *this with a value determined as follows:
```

— If $I \ge pos$, the new value is the previous value of the bit at position I - pos.

```
8
          Returns: *this.
    bitset<N>& operator>>=(size_t pos);
          Effects: Replaces each bit at position I in *this with a value determined as follows:
9
            — If pos >= N - I, the new value is zero;
            — If pos < N - I, the new value is the previous value of the bit at position I + pos.
          Returns: *this.
10
    bitset<N>& set();
          Effects: Sets all bits in *this.
11
          Returns: *this.
12
    bitset<N>& set(size_t pos, bool val = true);
          Requires: pos is valid
13
          Throws: out_of_range if pos does not correspond to a valid bit position.
14
          Effects: Stores a new value in the bit at position pos in *this. If val is nonzero, the stored value is one, otherwise
15
          it is zero.
          Returns: *this.
16
    bitset<N>& reset();
17
          Effects: Resets all bits in *this.
18
          Returns: *this.
    bitset<N>& reset(size_t pos);
19
          Requires: pos is valid
          Throws: out_of_range if pos does not correspond to a valid bit position.
20
          Effects: Resets the bit at position pos in *this.
21
          Returns: *this.
22
    bitset<N> operator~() const;
          Effects: Constructs an object x of class bitset<N> and initializes it with *this.
23
          Returns: x.flip().
24
    bitset<N>& flip();
          Effects: Toggles all bits in *this.
25
          Returns: *this.
26
    bitset<N>& flip(size_t pos);
```

```
Requires: pos is valid
27
         Throws: out_of_range if pos does not correspond to a valid bit position.
28
         Effects: Toggles the bit at position pos in *this.
29
         Returns: *this.
30
    unsigned long to_ulong() const;
         Throws: overflow_error if the integral value x corresponding to the bits in *this cannot be represented as type
31
         unsigned long.
         Returns: x.
32
    unsigned long long to_ulong() const;
          Throws: overflow_error if the integral value x corresponding to the bits in *this cannot be represented as type
33
         unsigned long long.
         Returns: x.
34
    template <class charT, class traits, class Allocator>
    basic_string<charT, traits, Allocator> to_string() const;
         Effects: Constructs a string object of the appropriate type and initializes it to a string of length N characters.
35
         Each character is determined by the value of its corresponding bit position in *this. Character position N - 1
         corresponds to bit position zero. Subsequent decreasing character positions correspond to increasing bit positions.
         Bit value zero becomes the character 0, bit value one becomes the character 1.
         Returns: The created object.
36
    template <class charT, class traits>
      basic_string<charT, traits, allocator<charT> > to_string() const;
         Returns: to_string<charT, traits, allocator<charT> >().
37
    template <class charT>
      basic_string<charT, char_traits<charT>, allocator<charT> > to_string() const;
         Returns: to_string<charT, char_traits<charT>, allocator<charT> >().
38
    basic_string<char, char_traits<char>, allocator<char> > to_string() const;
39
         Returns: to_string<char, char_traits<char>, allocator<char> >().
    size_t count() const;
         Returns: A count of the number of bits set in *this.
40
    constexpr size_t size() const;
         Returns: N.
41
    bool operator==(const bitset<N>& rhs) const;
```

```
42
          Returns: A nonzero value if the value of each bit in *this equals the value of the corresponding bit in rhs.
    bool operator!=(const bitset<N>& rhs) const;
43
          Returns: A nonzero value if ! (*this == rhs).
    bool test(size_t pos) const;
          Requires: pos is valid
44
45
          Throws: out_of_range if pos does not correspond to a valid bit position.
          Returns: true if the bit at position pos in *this has the value one.
46
    bool all() const;
          Returns: count() == size()
47
    bool any() const;
          Returns: count() != 0 true if any bit in *this is one.
48
    bool none() const;
          Returns: count() == 0 true if no bit in *this is one.
49
    bitset<N> operator<<(size_t pos) const;</pre>
          Returns: bitset<N>(*this) <<= pos.</pre>
50
    bitset<N> operator>>(size_t pos) const;
          Returns: bitset<N>(*this) >>= pos.
51
    constexpr bool operator[](size_t pos) const;
          Requires: pos shall be valid.
52
          Throws: nothing.
53
54
          Returns: test(pos).
    bitset<N>::reference operator[](size_t pos);
55
          Requires: pos shall be valid.
          Throws: nothing.
56
          Returns: An object of type bitset<N>::reference such that (*this)[pos] == this->test(pos), and such
57
          that (*this) [pos] = val is equivalent to this->set(pos, val).
                                                                                                  [bitset.operators]
    23.3.5.3 bitset operators
    bitset<N> operator&(const bitset<N>& lhs, const bitset<N>& rhs);
          Returns: bitset<N>(lhs) &= rhs.
```

```
bitset<N> operator|(const bitset<N>& lhs, const bitset<N>& rhs);
        Returns: bitset<N>(lhs) |= rhs.
2
   bitset<N> operator^(const bitset<N>& lhs, const bitset<N>& rhs);
3
        Returns: bitset<N>(lhs) ^= rhs.
   template <class charT, class traits, size_t N>
     basic_istream<charT, traits>&
     operator>>(basic_istream<charT, traits>& is, bitset<N>& x);
        A formatted input function (27.6.1.2).
4
        Effects: Extracts up to N characters from is. Stores these characters in a temporary object str of type basic_-
5
        string<charT, traits>, then evaluates the expression x = bitset<N>(str). Characters are extracted and
        stored until any of the following occurs:

    N characters have been extracted and stored;

          — end-of-file occurs on the input sequence;
          — the next input character is neither is.widen('0') nor is.widen('1') (in which case the input character
              is not extracted).
        If no characters are stored in str, calls is.setstate(ios::failbit) (which may throw ios_base::failure
        (27.4.4.3)).
        Returns: is.
   template <class charT, class traits, size_t N>
     basic_ostream<charT, traits>&
     operator<<(basic_ostream<charT, traits>& os, const bitset<N>& x);
        Returns: os <<x.template to_string<charT, traits, allocator<charT> >() (27.6.2.6).
   23.4 Unordered associative containers
                                                                                                        [unord]
1 Headers <unordered_map> and <unordered_set>:
   Header <unordered_map> synopsis
     namespace std {
       // 23.4.1, class template unordered_map:
       template <class Key,
                  class T,
                  class Hash = hash<Key>,
                  class Pred = std::equal_to<Key>,
                  class Alloc = std::allocator<std::pair<const Key, T> > >
         class unordered_map;
       // 23.4.2, class template unordered_multimap:
       template <class Key,
                  class T,
```

```
class Hash = hash<Key>,
              class Pred = std::equal_to<Key>,
              class Alloc = std::allocator<std::pair<const Key, T> > >
      class unordered_multimap;
    template <class Key, class T, class Hash, class Pred, class Alloc>
      void swap(unordered_map<Key, T, Hash, Pred, Alloc>& x,
                unordered_map<Key, T, Hash, Pred, Alloc>& y);
   template <class Key, class T, class Hash, class Pred, class Alloc>
      void swap(unordered_multimap<Key, T, Hash, Pred, Alloc>& x,
                unordered_multimap<Key, T, Hash, Pred, Alloc>& y);
  } // namespace std
Header <unordered_set> synopsis
  namespace std {
    // 23.4.3, class template unordered_set:
    template <class Value,
              class Hash = hash<Value>,
              class Pred = std::equal_to<Value>,
              class Alloc = std::allocator<Value> >
      class unordered_set;
    // 23.4.4, class template unordered_multiset:
   template <class Value,
              class Hash = hash<Value>,
              class Pred = std::equal_to<Value>,
              class Alloc = std::allocator<Value> >
      class unordered_multiset;
    template <class Value, class Hash, class Pred, class Alloc>
      void swap(unordered_set<Value, Hash, Pred, Alloc>& x,
                unordered_set<Value, Hash, Pred, Alloc>& y);
    template <class Value, class Hash, class Pred, class Alloc>
      void swap(unordered_multiset<Value, Hash, Pred, Alloc>& x,
                unordered_multiset<Value, Hash, Pred, Alloc>& y);
 } // namespace std
```

23.4.1 Class template unordered_map

[unord.map]

- An unordered_map is an unordered associative container that supports unique keys (an unordered_map contains at most one of each key value) and that associates values of another type mapped_type with the keys.
- An unordered_map satisfies all of the requirements of a container, and of an unordered associative container, and of an allocator-aware container (Table 91). It provides the operations described in the preceding requirements table for unique keys; that is, an unordered_map supports the a_uniq operations in that table, not the a_eq operations. For an unordered_map<Key, T> the key type is Key, the mapped type is T, and the value type is std::pair<const Key, T>.

This section only describes operations on unordered_map that are not described in one of the requirement tables, or for which there is additional semantic information.

```
namespace std {
  template <class Key,
            class T,
            class Hash = hash<Key>,
            class Pred = std::equal_to<Key>,
            class Alloc = std::allocator<std::pair<const Key, T> > >
  class unordered_map
  public:
    // types
    typedef Key
                                                      key_type;
    typedef std::pair<const Key, T>
                                                       value_type;
    typedef T
                                                      mapped_type;
    typedef Hash
                                                      hasher;
    typedef Pred
                                                      key_equal;
    typedef Alloc
                                                       allocator_type;
                                                      pointer;
    typedef typename allocator_type::pointer
    typedef typename allocator_type::const_pointer const_pointer;
    typedef typename allocator_type::reference
                                                      reference;
    typedef typename allocator_type::const_reference const_reference;
    typedef implementation-defined
                                                       size_type;
    typedef implementation-defined
                                                       difference_type;
    typedef implementation-defined
                                                       iterator;
    typedef implementation-defined
                                                       const_iterator;
    \verb"typedef" implementation-defined"
                                                       local_iterator;
    {\tt typedef} \ \textit{implementation-defined}
                                                       const_local_iterator;
    // construct/destroy/copy
    explicit unordered_map(size_type n = implementation-defined,
                            const hasher& hf = hasher(),
                            const key_equal& eql = key_equal(),
                            const allocator_type& a = allocator_type());
    template <class InputIterator>
      unordered_map(InputIterator f, InputIterator 1,
                    size_type n = implementation-defined,
                    const hasher& hf = hasher(),
                    const key_equal& eql = key_equal(),
                    const allocator_type& a = allocator_type());
    unordered_map(const unordered_map&);
    unordered_map(const Allocator&);
    unordered_map(const unordered_map&, const Allocator&);
    unordered_map(unordered_map&&, const Allocator&);
    ~unordered_map();
    unordered_map& operator=(const unordered_map&);
    allocator_type get_allocator() const;
```

```
// size and capacity
bool empty() const;
size_type size() const;
size_type max_size() const;
// iterators
iterator
               begin();
const_iterator begin() const;
          end();
iterator
const_iterator end() const;
const_iterator cbegin() const;
const_iterator cend() const;
// modifiers
template <class... Args> pair<iterator, bool> emplace(Args&&... args);
template <class... Args> iterator emplace(const_iterator position, Args&&... args);
std::pair<iterator, bool> insert(const value_type& obj);
iterator
               insert(const_iterator hint, const value_type& obj);
template <class InputIterator> void insert(InputIterator first, InputIterator last);
iterator erase(const_iterator position);
size_type erase(const key_type& k);
iterator erase(const_iterator first, const_iterator last);
void clear();
void swap(unordered_map&);
// observers
hasher hash_function() const;
key_equal key_eq() const;
// lookup
iterator
               find(const key_type& k);
const_iterator find(const key_type& k) const;
size_type count(const key_type& k) const;
std::pair<iterator, iterator>
                                           equal_range(const key_type& k);
std::pair<const_iterator, const_iterator> equal_range(const key_type& k) const;
mapped_type& operator[](const key_type& k);
// bucket interface
size_type bucket_count() const;
size_type max_bucket_count() const;
size_type bucket_size(size_type n);
size_type bucket(const key_type& k) const;
local_iterator begin(size_type n) const;
const_local_iterator begin(size_type n) const;
local_iterator end(size_type n);
const_local_iterator end(size_type n) const;
```

```
// hash policy
   float load_factor() const;
   float max_load_factor() const;
   void max_load_factor(float z);
   void rehash(size_type n);
 };
 template <class Key, class T, class Hash, class Pred, class Alloc>
   void swap(unordered_map<Key, T, Hash, Pred, Alloc>& x,
              unordered_map<Key, T, Hash, Pred, Alloc>& y);
 template <class Key, class T, class Hash, class Pred, class Alloc>
    struct constructible_with_allocator_suffix<
      unordered_map<Key, T, Hash, Pred, Compare, Alloc> >
        : true_type { };
}
```

23.4.1.1 unordered_map constructors

[unord.map.cnstr]

```
explicit unordered_map(size_type n = implementation-defined,
                       const hasher& hf = hasher(),
                       const key_equal& eql = key_equal(),
                       const allocator_type& a = allocator_type());
```

Effects: Constructs an empty unordered_map using the specified hash function, key equality function, and allocator, and using at least n buckets. If n is not provided, the number of buckets is implementation defined. max_load_factor() returns 1.0.

Complexity: Constant. 2

```
template <class InputIterator>
  unordered_map(InputIterator f, InputIterator 1,
                size_type n = implementation-defined,
                const hasher& hf = hasher(),
                const key_equal& eql = key_equal(),
                const allocator_type& a = allocator_type());
```

Effects: Constructs an empty unordered_map using the specified hash function, key equality function, and allo-3 cator, and using at least n buckets. (If n is not provided, the number of buckets is implementation defined.) Then inserts elements from the range [f, l). max_load_factor() returns 1.0.

Complexity: Average case linear, worst case quadratic. 4

23.4.1.2 unordered_map element access

[unord.map.elem]

```
mapped_type& operator[](const key_type& k);
```

1 Effects: If the unordered_map does not already contain an element whose key is equivalent to k, inserts the value std::pair<const key_type, mapped_type>(k, mapped_type()).

2 Returns: A reference to x. second, where x is the (unique) element whose key is equivalent to k.

23.4.1.3 unordered_map swap

[unord.map.swap]

23.4.2 Class template unordered_multimap

[unord.multimap]

- An unordered_multimap is an unordered associative container that supports equivalent keys (an unordered_multimap may contain multiple copies of each key value) and that associates values of another type mapped_type with the keys.
- An unordered_multimap satisfies all of the requirements of a container, and of an unordered associative container, and of an allocator-aware container (Table 91). It provides the operations described in the preceding requirements table for equivalent keys; that is, an unordered_multimap supports the a_eq operations in that table, not the a_uniq operations. For an unordered_multimap<Key, T> the key type is Key, the mapped type is T, and the value type is std::pair<const Key, T>.
- This section only describes operations on unordered_multimap that are not described in one of the requirement tables, or for which there is additional semantic information.

```
namespace std {
 template <class Key,
            class T,
            class Hash = hash<Key>,
            class Pred = std::equal_to<Key>,
            class Alloc = std::allocator<std::pair<const Key, T> > >
  class unordered_multimap
  public:
    // types
    typedef Key
                                                       key_type;
    typedef std::pair<const Key, T>
                                                       value_type;
    typedef T
                                                       mapped_type;
    typedef Hash
                                                       hasher;
    typedef Pred
                                                       key_equal;
    typedef Alloc
                                                       allocator_type;
    typedef typename allocator_type::pointer
                                                       pointer;
    typedef typename allocator_type::const_pointer const_pointer;
    typedef typename allocator_type::reference
                                                       reference;
    typedef typename allocator_type::const_reference const_reference;
    {\tt typedef} \ \textit{implementation-defined}
                                                       size_type;
    typedef implementation-defined
                                                       difference_type;
    typedef implementation-defined
                                                       iterator;
    typedef implementation-defined
                                                       const_iterator;
    typedef implementation-defined
                                                       local_iterator;
    typedef implementation-defined
                                                       const_local_iterator;
```

```
// construct/destroy/copy
explicit unordered_multimap(size_type n = implementation-defined,
                            const hasher& hf = hasher(),
                            const key_equal& eql = key_equal(),
                            const allocator_type& a = allocator_type());
template <class InputIterator>
  unordered_multimap(InputIterator f, InputIterator 1,
                     size_type n = implementation-defined,
                     const hasher& hf = hasher(),
                     const key_equal& eql = key_equal(),
                     const allocator_type& a = allocator_type());
unordered_multimap(const unordered_multimap&);
unordered_multimap(const Allocator&);
unordered_multimap(const unordered_multimap&, const Allocator&);
unordered_multimap(unordered_multimap&&, const Allocator&);
~unordered_multimap();
unordered_multimap& operator=(const unordered_multimap&);
allocator_type get_allocator() const;
// size and capacity
bool empty() const;
size_type size() const;
size_type max_size() const;
// iterators
iterator
          begin();
const_iterator begin() const;
iterator end();
const_iterator end() const;
const_iterator cbegin() const;
const_iterator cend() const;
// modifiers
template <class... Args> iterator emplace(Args&&... args);
template <class... Args> iterator emplace(const_iterator position, Args&&... args);
iterator insert(const value_type& obj);
iterator insert(const_iterator hint, const value_type& obj);
template <class InputIterator> void insert(InputIterator first, InputIterator last);
iterator erase(const_iterator position);
size_type erase(const key_type& k);
iterator erase(const_iterator first, const_iterator last);
void clear();
void swap(unordered_multimap&);
// observers
hasher hash_function() const;
key_equal key_eq() const;
```

2

```
// lookup
      iterator
                     find(const key_type& k);
      const_iterator find(const key_type& k) const;
      size_type count(const key_type& k) const;
                                                 equal_range(const key_type& k);
      std::pair<iterator, iterator>
      std::pair<const_iterator, const_iterator> equal_range(const key_type& k) const;
      // bucket interface
      size_type bucket_count() const;
      size_type max_bucket_count() const;
      size_type bucket_size(size_type n);
      size_type bucket(const key_type& k) const;
      local_iterator begin(size_type n) const;
      const_local_iterator begin(size_type n) const;
      local_iterator end(size_type n);
      const_local_iterator end(size_type n) const;
      // hash policy
      float load_factor() const;
      float max_load_factor() const;
      void max_load_factor(float z);
      void rehash(size_type n);
    };
    template <class Key, class T, class Hash, class Pred, class Alloc>
      void swap(unordered_multimap<Key, T, Hash, Pred, Alloc>& x,
                unordered_multimap<Key, T, Hash, Pred, Alloc>& y);
    template <class Key, class T, class Hash, class Pred, class Alloc>
      struct constructible_with_allocator_suffix<
        unordered_multimap<Key, T, Hash, Pred, Alloc> >
          : true_type { };
 }
23.4.2.1 unordered_multimap constructors
                                                                                   [unord.multimap.cnstr]
explicit unordered_multimap(size_type n = implementation-defined,
                             const hasher& hf = hasher(),
                             const key_equal& eql = key_equal(),
                             const allocator_type& a = allocator_type());
     Effects: Constructs an empty unordered_multimap using the specified hash function, key equality function, and
     allocator, and using at least n buckets. If n is not provided, the number of buckets is implementation defined.
     max_load_factor() returns 1.0.
     Complexity: Constant.
template <class InputIterator>
  unordered_multimap(InputIterator f, InputIterator 1,
                     size_type n = implementation-defined,
```

```
const hasher& hf = hasher(),
const key_equal& eql = key_equal(),
const allocator_type& a = allocator_type());
```

- 23 Effects: Constructs an empty unordered_multimap using the specified hash function, key equality function, and allocator, and using at least n buckets. (If n is not provided, the number of buckets is implementation defined.) Then inserts elements from the range [f, l). max_load_factor() returns 1.0.
- 4 *Complexity:* Average case linear, worst case quadratic.

23.4.2.2 unordered_multimap swap

[unord.multimap.swap]

23.4.3 Class template unordered_set

[unord.set]

- 1 An unordered_set is an unordered associative container that supports unique keys (an unordered_set contains at most one of each key value) and in which the elements' keys are the elements themselves.
- An unordered_set satisfies all of the requirements of a container, and of an unordered associative container, and of an allocator-aware container (Table 91). It provides the operations described in the preceding requirements table for unique keys; that is, an unordered_set supports the a_uniq operations in that table, not the a_eq operations. For an unordered_set<Value> the key type and the value type are both Value. The iterator and const_iterator types are both const iterator types. It is unspecified whether they are the same type.
- This section only describes operations on unordered_set that are not described in one of the requirement tables, or for which there is additional semantic information.

```
namespace std {
 template <class Value,
            class Hash = hash<Value>,
            class Pred = std::equal_to<Value>,
            class Alloc = std::allocator<Value> >
 class unordered_set
 public:
   // types
   typedef Value
                                                      key_type;
    typedef Value
                                                      value_type;
    typedef Hash
                                                      hasher;
    typedef Pred
                                                      key_equal;
    typedef Alloc
                                                      allocator_type;
    typedef typename allocator_type::pointer
                                                      pointer;
                                                      const_pointer;
    typedef typename allocator_type::const_pointer
    typedef typename allocator_type::reference
                                                      reference;
    typedef typename allocator_type::const_reference const_reference;
```

```
typedef implementation-defined
                                                  size_type;
typedef implementation-defined
                                                  difference_type;
typedef implementation-defined
                                                  iterator;
typedef implementation-defined
                                                  const_iterator;
typedef implementation-defined
                                                  local_iterator;
typedef implementation-defined
                                                 const_local_iterator;
// construct/destroy/copy
explicit unordered_set(size_type n = implementation-defined,
                       const hasher& hf = hasher(),
                       const key_equal& eql = key_equal(),
                       const allocator_type& a = allocator_type());
template <class InputIterator>
 unordered_set(InputIterator f, InputIterator 1,
                size_type n = implementation-defined,
                const hasher& hf = hasher(),
                const key_equal& eql = key_equal(),
                const allocator_type& a = allocator_type());
unordered_set(const unordered_set&);
unordered_set(const Allocator&);
unordered_set(const unordered_set&, const Allocator&);
unordered_set(unordered_set&&, const Allocator&);
~unordered_set();
unordered_set& operator=(const unordered_set&);
allocator_type get_allocator() const;
// size and capacity
bool empty() const;
size_type size() const;
size_type max_size() const;
// iterators
iterator
             begin();
const_iterator begin() const;
iterator
          end();
const_iterator end() const;
const_iterator cbegin() const;
const_iterator cend() const;
// modifiers
template <class... Args> pair<iterator, bool> emplace(Args&&... args);
template <class... Args> iterator emplace(const_iterator position, Args&&... args);
std::pair<iterator, bool> insert(const value_type& obj);
iterator insert(const_iterator hint, const value_type& obj);
template <class InputIterator> void insert(InputIterator first, InputIterator last);
iterator erase(const_iterator position);
size_type erase(const key_type& k);
iterator erase(const_iterator first, const_iterator last);
```

void clear();

```
void swap(unordered_set&);
      // observers
      hasher hash_function() const;
      key_equal key_eq() const;
      // lookup
                     find(const key_type& k);
      iterator
      const_iterator find(const key_type& k) const;
      size_type count(const key_type& k) const;
      std::pair<iterator, iterator>
                                                 equal_range(const key_type& k);
      std::pair<const_iterator, const_iterator> equal_range(const key_type& k) const;
      // bucket interface
      size_type bucket_count() const;
      size_type max_bucket_count() const;
      size_type bucket_size(size_type n) const;
      size_type bucket(const key_type& k) const;
      local_iterator begin(size_type n);
      const_local_iterator begin(size_type n) const;
      local_iterator end(size_type n);
      const_local_iterator end(size_type n) const;
      // hash policy
      float load_factor() const;
      float max_load_factor() const;
      void max_load_factor(float z);
      void rehash(size_type n);
    };
    template <class Value, class Hash, class Pred, class Alloc>
      void swap(unordered_set<Value, Hash, Pred, Alloc>& x,
                unordered_set<Value, Hash, Pred, Alloc>& y);
   template <class Value, class Hash, class Pred, class Alloc>
      struct constructible_with_allocator_suffix<
        map<Value, Hash, Pred, Alloc> >
          : true_type { };
  }
23.4.3.1 unordered_set constructors
                                                                                        [unord.set.cnstr]
explicit unordered_set(size_type n = implementation-defined,
                       const hasher& hf = hasher(),
                       const key_equal& eql = key_equal(),
                       const allocator_type& a = allocator_type());
```

- 1 Effects: Constructs an empty unordered_set using the specified hash function, key equality function, and allocator, and using at least n buckets. If n is not provided, the number of buckets is implementation defined. max_load_factor() returns 1.0.
- 2 *Complexity:* Constant.

- 23 Effects: Constructs an empty unordered_set using the specified hash function, key equality function, and allocator, and using at least n buckets. (If n is not provided, the number of buckets is implementation defined.) Then inserts elements from the range [f, l). max_load_factor() returns 1.0.
- 4 *Complexity:* Average case linear, worst case quadratic.

23.4.3.2 unordered_set swap

[unord.set.swap]

23.4.4 Class template unordered_multiset

[unord.multiset]

- An unordered_multiset is an unordered associative container that supports equivalent keys (an unordered_multiset may contain multiple copies of the same key value) and in which each element's key is the element itself.
- An unordered_multiset satisfies all of the requirements of a container, and of an unordered associative container, and of an allocator-aware container (Table 91). It provides the operations described in the preceding requirements table for equivalent keys; that is, an unordered_multiset supports the a_eq operations in that table, not the a_uniq operations. For an unordered_multiset<Value> the key type and the value type are both Value. The iterator and const_iterator types are both const iterator types. It is unspecified whether they are the same type.
- 3 This section only describes operations on unordered_multiset that are not described in one of the requirement tables, or for which there is additional semantic information.

```
typedef Value
                                                  key_type;
typedef Value
                                                  value_type;
typedef Hash
                                                  hasher;
typedef Pred
                                                  key_equal;
typedef Alloc
                                                  allocator_type;
typedef typename allocator_type::pointer
                                                  pointer;
typedef typename allocator_type::const_pointer const_pointer;
typedef typename allocator_type::reference
                                                  reference;
typedef typename allocator_type::const_reference const_reference;
typedef implementation-defined
                                                  size_type;
                                                  difference_type;
\verb"typedef" implementation-defined"
typedef implementation-defined
                                                  iterator;
typedef implementation-defined
                                                  const_iterator;
typedef implementation-defined
                                                  local_iterator;
typedef implementation-defined
                                                  const_local_iterator;
// construct/destroy/copy
explicit unordered_multiset(size_type n = implementation-defined,
                            const hasher& hf = hasher(),
                            const key_equal& eql = key_equal(),
                            const allocator_type& a = allocator_type());
template <class InputIterator>
  unordered_multiset(InputIterator f, InputIterator 1,
                     size_type n = implementation-defined,
                     const hasher& hf = hasher(),
                     const key_equal& eql = key_equal(),
                     const allocator_type& a = allocator_type());
unordered_multiset(const unordered_multiset&);
unordered_multiset(const Allocator&);
unordered_multiset(const unordered_multiset&, const Allocator&);
unordered_multiset(unordered_multiset&&, const Allocator&);
~unordered_multiset();
unordered_multiset& operator=(const unordered_multiset&);
allocator_type get_allocator() const;
// size and capacity
bool empty() const;
size_type size() const;
size_type max_size() const;
// iterators
iterator
              begin();
const_iterator begin() const;
iterator end();
const_iterator end() const;
const_iterator cbegin() const;
const_iterator cend() const;
// modifiers
```

}

```
template <class... Args> iterator emplace(Args&&... args);
  template <class... Args> iterator emplace(const_iterator position, Args&&... args);
  iterator insert(const value_type& obj);
  iterator insert(const_iterator hint, const value_type& obj);
  template <class InputIterator> void insert(InputIterator first, InputIterator last);
 iterator erase(const_iterator position);
  size_type erase(const key_type& k);
  iterator erase(const_iterator first, const_iterator last);
  void clear();
 void swap(unordered_multiset&);
  // observers
 hasher hash_function() const;
 key_equal key_eq() const;
  // lookup
 iterator
                 find(const key_type& k);
 const_iterator find(const key_type& k) const;
  size_type count(const key_type& k) const;
  std::pair<iterator, iterator>
                                            equal_range(const key_type& k);
  std::pair<const_iterator, const_iterator> equal_range(const key_type& k) const;
  // bucket interface
  size_type bucket_count() const;
  size_type max_bucket_count() const;
 size_type bucket_size(size_type n);
  size_type bucket(const key_type& k) const;
 local_iterator begin(size_type n) const;
  const_local_iterator begin(size_type n) const;
 local_iterator end(size_type n);
  const_local_iterator end(size_type n) const;
 // hash policy
 float load_factor() const;
 float max_load_factor() const;
 void max_load_factor(float z);
 void rehash(size_type n);
};
template <class Value, class Hash, class Pred, class Alloc>
 void swap(unordered_multiset<Value, Hash, Pred, Alloc>& x,
            unordered_multiset<Value, Hash, Pred, Alloc>& y);
template <class Value, class Hash, class Pred, class Alloc>
 struct constructible_with_allocator_suffix<
   unordered_multiset<Value, Hash, Pred, Alloc> >
      : true_type { };
```

23.4.4.1 unordered_multiset constructors

[unord.multiset.cnstr]

Effects: Constructs an empty unordered_multiset using the specified hash function, key equality function, and allocator, and using at least n buckets. If n is not provided, the number of buckets is implementation defined. max_load_factor() returns 1.0.

2 *Complexity:* Constant.

- 23 Effects: Constructs an empty unordered_multiset using the specified hash function, key equality function, and allocator, and using at least n buckets. (If n is not provided, the number of buckets is implementation defined.) Then inserts elements from the range [f, l). max_load_factor() returns 1.0.
- 4 *Complexity:* Average case linear, worst case quadratic.

23.4.4.2 unordered_multiset swap

1

[unord.multiset.swap]

Chapter 24 Iterators library

[iterators]

- This clause describes components that C++ programs may use to perform iterations over containers (clause 23), streams (27.6), and stream buffers (27.5).
- 2 The following subclauses describe iterator requirements, and components for iterator primitives, predefined iterators, and stream iterators, as summarized in Table 97.

Table 97: Iterators library summary

Subclause	Header(s)
24.1 Requirements	
24.3 Iterator primitives	<iterator></iterator>
24.4 Predefined iterators	
24.5 Stream iterators	

24.1 Iterator requirements

[iterator.requirements]

- Iterators are a generalization of pointers that allow a C++ program to work with different data structures (containers) in a uniform manner. To be able to construct template algorithms that work correctly and efficiently on different types of data structures, the library formalizes not just the interfaces but also the semantics and complexity assumptions of iterators. All input iterators i support the expression *i, resulting in a value of some class, enumeration, or built-in type T, called the *value type* of the iterator. All output iterators support the expression *i = o where o is a value of some type that is in the set of types that are *writable* to the particular iterator type of i. All iterators i for which the expression (*i).m is well-defined, support the expression i->m with the same semantics as (*i).m. For every iterator type X for which equality is defined, there is a corresponding signed integral type called the *difference type* of the iterator.
- 2 Since iterators are an abstraction of pointers, their semantics is a generalization of most of the semantics of pointers in C++. This ensures that every function template that takes iterators works as well with regular pointers. This International Standard defines five categories of iterators, according to the operations defined on them: *input iterators*, *output iterators*, *forward iterators*, *bidirectional iterators* and *random access iterators*, as shown in Table 98.

Table 98: Relations among iterator categories

Random Access	$\rightarrow \textbf{Bidirectional}$	$\rightarrow Forward$	ightarrow Input
			\rightarrow Output

Forward iterators satisfy all the requirements of the input and output iterators and can be used whenever either kind is specified; Bidirectional iterators also satisfy all the requirements of the forward iterators and can be used whenever a

forward iterator is specified; Random access iterators also satisfy all the requirements of bidirectional iterators and can be used whenever a bidirectional iterator is specified.

- Besides its category, a forward, bidirectional, or random access iterator can also be *mutable* or *constant* depending on whether the result of the expression *i behaves as a reference or as a reference to a constant. Constant iterators do not satisfy the requirements for output iterators, and the result of the expression *i (for constant iterator i) cannot be used in an expression where an Ivalue is required.
- Just as a regular pointer to an array guarantees that there is a pointer value pointing past the last element of the array, so for any iterator type there is an iterator value that points past the last element of a corresponding container. These values are called *past-the-end* values. Values of an iterator i for which the expression *i sdefined are called *dereferenceable*. The library never assumes that past-the-end values are dereferenceable. Iterators can also have singular values that are not associated with any container. [Example: After the declaration of an uninitialized pointer x (as with int* x;), x must always be assumed to have a singular value of a pointer. —end example] Results of most expressions are undefined for singular values; the only exceptions are destroying an iterator that holds a singular value and the assignment of a non-singular value to an iterator that holds a singular value. In this case the singular value is overwritten the same way as any other value. Dereferenceable values are always non-singular.
- An iterator j is called *reachable* from an iterator i if and only if there is a finite sequence of applications of the expression ++i that makes i == j. If j is reachable from i, they refer to the same container.
- Most of the library's algorithmic templates that operate on data structures have interfaces that use ranges. A *range* is a pair of iterators that designate the beginning and end of the computation. A range [i,i) is an empty range; in general, a range [i,j) refers to the elements in the data structure starting with the one pointed to by i and up to but not including the one pointed to by j. Range [i,j) is valid if and only if j is reachable from i. The result of the application of functions in the library to invalid ranges is undefined.
- 8 All the categories of iterators require only those functions that are realizable for a given category in constant time (amortized). Therefore, requirement tables for the iterators do not have a complexity column.
- 9 Destruction of an iterator may invalidate pointers and references previously obtained from that iterator.
- 10 An *invalid* iterator is an iterator that may be singular. 263)
- In the following sections, a and b denote values of type X or const X, n denotes a value of the difference type Distance, u, tmp, and m denote identifiers, r denotes a value of X&, t denotes a value of value type T, o denotes a value of some type that is writable to the output iterator.

24.1.1 Input iterators [input.iterators]

- A class or a built-in type X satisfies the requirements of an input iterator for the value type T if the following expressions are valid, as shown in Table 99.
- In Table 99, the term *the domain of* == is used in the ordinary mathematical sense to denote the set of values over which == is (required to be) defined. This set can change over time. Each algorithm places additional requirements on the domain of == for the iterator values it uses. These requirements can be inferred from the uses that algorithm makes of == and !=. [Example: the call find(a,b,x) is defined only if the value of a has the property p defined as follows: b has property p and a value i has property p if (*i!=x and ++i has property p). end example]

²⁶³⁾This definition applies to pointers, since pointers are iterators. The effect of dereferencing an iterator that has been invalidated is undefined.

operation	type	semantics, pre/post-conditions
X u(a);	Х	post: u is a copy of a
		A destructor is assumed to be present and
		accessible.
u = a;	X&	result: u
		post: u is a copy of a
a == b	convertible to bool	== is an equivalence relation over its domain.
a != b	convertible to bool	bool(a == b) != bool(a != b) over the
		domain of ==
*a	convertible to T	pre: a is dereferenceable.
		If $a == b$ and (a,b) is in the domain of $==$ then
		*a is equivalent to *b.
a->m		pre: (*a).m is well-defined.
		Equivalent to (*a).m.
++r	X&	pre: r is dereferenceable.
		post: r is dereferenceable or r is past-the-end.
		post: any copies of the previous value of r are no
		longer required either to be dereferenceable or to
		be in the domain of ==.
(void)r++		equivalent to (void)++r
*r++	convertible to T	{ T tmp = *r; ++r; return tmp; }

Table 99: Input iterator requirements

[Note: For input iterators, a == b does not imply ++a == ++b. (Equality does not guarantee the substitution property or referential transparency.) Algorithms on input iterators should never attempt to pass through the same iterator twice. They should be *single pass* algorithms. Value type T is not required to be an Assignable type (23.1). These algorithms can be used with istreams as the source of the input data through the istream_iterator class. —end note]

24.1.2 Output iterators

[output.iterators]

A class or a built-in type X satisfies the requirements of an output iterator if X is a CopyConstructible (34) and Assignable type (23.1) and also the following expressions are valid, as shown in Table 100.

Table 100: Output iterator requirements

expression	return type	operational	assertion/note
		semantics	pre/post-condition
X(a)			a = t is equivalent to $X(a) =$
			t.
			note: a destructor is assumed.
X u(a);			
X u = a;			
*r = 0	result is not used		
++r	X&		&r == &++r.

expression	return type	operational semantics	assertion/note pre/post-condition
r++	convertible to	{ X tmp = r;	
	const X&	++r;	
		<pre>return tmp; }</pre>	
*r++ = 0	result is not used		

2 [Note: The only valid use of an operator* is on the left side of the assignment statement. Assignment through the same value of the iterator happens only once. Algorithms on output iterators should never attempt to pass through the same iterator twice. They should be single pass algorithms. Equality and inequality might not be defined. Algorithms that take output iterators can be used with ostreams as the destination for placing data through the ostream_iterator class as well as with insert iterators and insert pointers. — end note]

24.1.3 Forward iterators

[forward.iterators]

A class or a built-in type X satisfies the requirements of a forward iterator if the following expressions are valid, as shown in Table 101.

Table 101: Forward iterator requirements

expression	return type	operational	assertion/note
		semantics	pre/post-condition
X u;			note: u might have a singular
			value.
			note: a destructor is assumed.
X()			note: X() might be singular.
X(a)			a == X(a)
X u(a);		X u; u = a;	post: u == a.
X u = a;			
a == b	convertible to		== is an equivalence relation.
	bool		
a != b	convertible to	!(a == b)	
	bool		
r = a	X&		post: r == a
*a	T& if X is		pre: a is dereferenceable.
	mutable,		a == b implies *a == *b.
	otherwise const		If X is mutable, $*a = t$ is valid.
	T&		
a->m	U& if X is	(*a).m	pre: (*a).m is well-defined.
	mutable,		
	otherwise const		
	U&		

expression	return type	operational semantics	assertion/note pre/post-condition
++r	X&		pre: r is dereferenceable.
			post: r is dereferenceable or r
			is past-the-end.
			r == s and r is
			dereferenceable implies ++r
			== ++s.
			&r == &++r.
r++	convertible to	{ X tmp = r;	
	const X&	++r;	
		return tmp; }	
*r++	T& if X is		
	mutable,		
	otherwise const		
	T&		

- If a and b are equal, then either a and b are both dereferenceable or else neither is dereferenceable.
- If a and b are both dereferenceable, then a == b if and only if *a and *b are the same object.
- [Note: The condition that a == b implies ++a == ++b (which is not true for input and output iterators) and the removal of the restrictions on the number of the assignments through the iterator (which applies to output iterators) allows the use of multi-pass one-directional algorithms with forward iterators. end note]

24.1.4 Bidirectional iterators

[bidirectional.iterators]

A class or a built-in type X satisfies the requirements of a bidirectional iterator if, in addition to satisfying the requirements for forward iterators, the following expressions are valid as shown in Table 102.

Table 102: Bidirectional iterator requirements (in addition to forward iterator)

expression	return type	operational semantics	assertion/note pre/post-condition
r	X&		pre: there exists s such that r == ++s. post: r is dereferenceable(++r) == rr ==s implies r == s. &r == &r.
*r	convertible to const X&	{ X tmp = r; r; return tmp; }	

2 [Note: Bidirectional iterators allow algorithms to move iterators backward as well as forward. —end note]

24.1.5 Random access iterators

[random.access.iterators]

1 A class or a built-in type X satisfies the requirements of a random access iterator if, in addition to satisfying the requirements for bidirectional iterators, the following expressions are valid as shown in Table 103.

Table 103: Random access iterator requirements (in addition to bidirectional iterator)

expression	return type	operational semantics	assertion/note pre/post-condition
r += n	X&	{ Distance m = n;	propost condition
1 +- 11	Λα	if $(m \ge 0)$	
		while (m)	
		++r;	
		else	
		while (m++)	
		r;	
		return r; }	
a + n	Х	{ X tmp = a;	a + n == n + a.
n + a		return tmp += n; }	
r -= n	X&	return r += -n;	
a - n	Х	{ X tmp = a;	
		return tmp -= n; }	
b - a	Distance	(a < b) ? distance(a,b) :	pre: there exists a value n of
		-distance(b,a)	Distance such that $a + n ==$
			b.
			b == a + (b - a).
a[n]	convertible to	*(a + n)	
	const T &		
a < b	convertible to	b - a > 0	< is a total ordering relation
	bool		C
a > b	convertible to	b < a	> is a total ordering relation
	bool		opposite to <.
a >= b	convertible to	!(a < b)	**
	bool		
a <= b	convertible to	!(a > b)	
	bool		

24.2 Header <iterator> synopsis

[iterator.synopsis]

```
namespace std {
  // 24.3, primitives:
  template<class Iterator> struct iterator_traits;
  template<class T> struct iterator_traits<T*>;
```

```
template<class Category, class T, class Distance = ptrdiff_t,</pre>
     class Pointer = T*, class Reference = T&> struct iterator;
struct input_iterator_tag { };
struct output_iterator_tag { };
struct forward_iterator_tag: public input_iterator_tag { };
struct bidirectional_iterator_tag: public forward_iterator_tag { };
struct random_access_iterator_tag: public bidirectional_iterator_tag { };
// 24.3.4, iterator operations:
template <class InputIterator, class Distance>
  void advance(InputIterator& i, Distance n);
template <class InputIterator>
  typename iterator_traits<InputIterator>::difference_type
  distance(InputIterator first, InputIterator last);
template <class InputIterator>
  InputIterator next(InputIterator x,
    typename std::iterator_traits<InputIterator>::difference_type n = 1);
template <class BidirectionalIterator>
  BidirectionalIterator prev(BidirectionalIterator x,
    typename std::iterator_traits<BidirectionalIterator>::difference_type n = 1);
// 24.4, predefined iterators:
template <class Iterator> class reverse_iterator;
template <class Iterator>
  bool operator==(
    const reverse_iterator<Iterator>& x,
    const reverse_iterator<Iterator>& y);
template <class Iterator>
  bool operator<(</pre>
    const reverse_iterator<Iterator>& x,
    const reverse_iterator<Iterator>& y);
template <class Iterator>
  bool operator!=(
    const reverse_iterator<Iterator>& x,
    const reverse_iterator<Iterator>& y);
template <class Iterator>
  bool operator>(
    const reverse_iterator<Iterator>& x,
    const reverse_iterator<Iterator>& y);
template <class Iterator>
  bool operator>=(
    const reverse_iterator<Iterator>& x,
    const reverse_iterator<Iterator>& y);
template <class Iterator>
  bool operator<=(</pre>
    const reverse_iterator<Iterator>& x,
    const reverse_iterator<Iterator>& y);
```

```
template <class Iterator>
  typename reverse_iterator<Iterator>::difference_type operator-(
    const reverse_iterator<Iterator>& x,
    const reverse_iterator<Iterator>& y);
template <class Iterator>
  reverse_iterator<Iterator>
    operator+(
  typename reverse_iterator<Iterator>::difference_type n,
  const reverse_iterator<Iterator>& x);
template <class Container> class back_insert_iterator;
template <class Container>
  back_insert_iterator<Container> back_inserter(Container& x);
template <class Container> class front_insert_iterator;
template <class Container>
  front_insert_iterator<Container> front_inserter(Container& x);
template <class Container> class insert_iterator;
template <class Container, class Iterator>
  insert_iterator<Container> inserter(Container& x, Iterator typename Container::iterator i);
template <class Iterator> class move_iterator;
template <class Iterator1, class Iterator2>
  bool operator==(
    const move_iterator<Iterator1>& x, const move_iterator<Iterator2>& y);
template <class Iterator1, class Iterator2>
  bool operator!=(
    const move_iterator<Iterator1>& x, const move_iterator<Iterator2>& y);
template <class Iterator1, class Iterator2>
  bool operator<(
    const move_iterator<Iterator1>& x, const move_iterator<Iterator2>& y);
template <class Iterator1, class Iterator2>
  bool operator<=(</pre>
    const move_iterator<Iterator1>& x, const move_iterator<Iterator2>& y);
template <class Iterator1, class Iterator2>
  bool operator>(
    const move_iterator<Iterator1>& x, const move_iterator<Iterator2>& y);
template <class Iterator1, class Iterator2>
  bool operator>=(
    const move_iterator<Iterator1>& x, const move_iterator<Iterator2>& y);
template <class Iterator1, class Iterator2>
  typename move_iterator<Iterator>::difference_type operator-(
    const move_iterator<Iterator1>& x, const move_iterator<Iterator2>& y);
template <class Iterator>
  move_iterator<Iterator> operator+(
    typename move_iterator<Iterator>::difference_type n, const move_iterator<Iterator>& x);
template <class Iterator>
  move_iterator<Iterator> make_move_iterator(const Iterator& i);
```

```
// 24.5, stream iterators:
template <class T, class charT = char, class traits = char_traits<charT>,
    class Distance = ptrdiff_t>
class istream_iterator;
template <class T, class charT, class traits, class Distance>
  bool operator==(const istream_iterator<T,charT,traits,Distance>& x,
          const istream_iterator<T,charT,traits,Distance>& y);
template <class T, class charT, class traits, class Distance>
  bool operator!=(const istream_iterator<T,charT,traits,Distance>& x,
          const istream_iterator<T,charT,traits,Distance>& y);
template <class T, class charT = char, class traits = char_traits<charT> >
    class ostream_iterator;
template<class charT, class traits = char_traits<charT> >
  class istreambuf_iterator;
template <class charT, class traits>
  bool operator==(const istreambuf_iterator<charT,traits>& a,
          const istreambuf_iterator<charT,traits>& b);
template <class charT, class traits>
  bool operator!=(const istreambuf_iterator<charT,traits>& a,
          const istreambuf_iterator<charT,traits>& b);
template <class charT, class traits = char_traits<charT> >
  class ostreambuf_iterator;
```

24.3 Iterator primitives

}

[iterator.primitives]

1 To simplify the task of defining iterators, the library provides several classes and functions:

24.3.1 Iterator traits [iterator.traits]

To implement algorithms only in terms of iterators, it is often necessary to determine the value and difference types that correspond to a particular iterator type. Accordingly, it is required that if Iterator is the type of an iterator, the types

```
iterator_traits<Iterator>::difference_type
iterator_traits<Iterator>::value_type
iterator_traits<Iterator>::iterator_category
```

be defined as the iterator's difference type, value type and iterator category, respectively. In addition, the types

```
iterator_traits<Iterator>::reference
iterator_traits<Iterator>::pointer
```

shall be defined as the iterator's reference and pointer types, that is, for an iterator object a, the same type as the type of *a and a->, respectively. In the case of an output iterator, the types

```
iterator_traits<Iterator>::difference_type
iterator_traits<Iterator>::value_type
```

```
iterator_traits<Iterator>::reference
     iterator_traits<Iterator>::pointer
   may be defined as void.
2 The template iterator_traits<Iterator> is defined as
     namespace std {
       template<class Iterator> struct iterator_traits {
         typedef typename Iterator::difference_type difference_type;
         typedef typename Iterator::value_type value_type;
         typedef typename Iterator::pointer pointer;
         typedef typename Iterator::reference reference;
         typedef typename Iterator::iterator_category iterator_category;
       };
     }
3 It is specialized for pointers as
     namespace std {
       template<class T> struct iterator_traits<T*> {
         typedef ptrdiff_t difference_type;
         typedef T value_type;
         typedef T* pointer;
         typedef T& reference;
         typedef random_access_iterator_tag iterator_category;
   and for pointers to const as
     namespace std {
       template<class T> struct iterator_traits<const T*> {
         typedef ptrdiff_t difference_type;
         typedef T value_type;
         typedef const T* pointer;
         typedef const T& reference;
         typedef random_access_iterator_tag iterator_category;
       };
4 [Note: If there is an additional pointer type _ far such that the difference of two _ far is of type long, an imple-
   mentation may define
       template<class T> struct iterator_traits<T __far*> {
         typedef long difference_type;
         typedef T value_type;
         typedef T __far* pointer;
         typedef T __far& reference;
         typedef random_access_iterator_tag iterator_category;
```

```
— end note]
```

5 [Example: To implement a generic reverse function, a C++ program can do the following:

```
template <class BidirectionalIterator>
void reverse(BidirectionalIterator first, BidirectionalIterator last) {
   typename iterator_traits<BidirectionalIterator>::difference_type n =
        distance(first, last);
   --n;
   while(n > 0) {
        typename iterator_traits<BidirectionalIterator>::value_type
        tmp = *first;
        *first++ = *--last;
        *last = tmp;
        n -= 2;
   }
}
```

— end example]

24.3.2 Basic iterator

[iterator.basic]

The iterator template may be used as a base class to ease the definition of required types for new iterators.

24.3.3 Standard iterator tags

[std.iterator.tags]

It is often desirable for a function template specialization to find out what is the most specific category of its iterator argument, so that the function can select the most efficient algorithm at compile time. To facilitate this, the library introduces *category tag* classes which are used as compile time tags for algorithm selection. They are: input_iterator_tag, output_iterator_tag, forward_iterator_tag, bidirectional_iterator_tag and random_access_iterator_tag. For every iterator of type Iterator, iterator_traits<Iterator>::iterator_category shall be defined to be the most specific category tag that describes the iterator's behavior.

```
namespace std {
   struct input_iterator_tag { };
   struct output_iterator_tag { };
   struct forward_iterator_tag: public input_iterator_tag { };
   struct bidirectional_iterator_tag: public forward_iterator_tag { };
   struct random_access_iterator_tag: public bidirectional_iterator_tag { };
}
```

2 [Example: For a program-defined iterator BinaryTreeIterator, it could be included into the bidirectional iterator category by specializing the iterator_traits template:

```
template<class T> struct iterator_traits<BinaryTreeIterator<T> > {
   typedef std::ptrdiff_t difference_type;
   typedef T value_type;
   typedef T* pointer;
   typedef T& reference;
   typedef bidirectional_iterator_tag iterator_category;
};
```

Typically, however, it would be easier to derive BinaryTreeIterator<T> from iterator
bidirectional_iterator_tag,T,ptrdiff_t,T*,T&>. — end example]

3 [*Example*: If evolve() is well defined for bidirectional iterators, but can be implemented more efficiently for random access iterators, then the implementation is as follows:

```
template <class BidirectionalIterator>
inline void
evolve(BidirectionalIterator first, BidirectionalIterator last) {
   evolve(first, last,
        typename iterator_traits<BidirectionalIterator>::iterator_category());
}

template <class BidirectionalIterator>
void evolve(BidirectionalIterator first, BidirectionalIterator last,
        bidirectional_iterator_tag) {
        // more generic, but less efficient algorithm
}

template <class RandomAccessIterator>
void evolve(RandomAccessIterator first, RandomAccessIterator last,
        random_access_iterator_tag) {
        // more efficient, but less generic algorithm
}
```

— end example]

4 [Example: If a C++ program wants to define a bidirectional iterator for some data structure containing double and such that it works on a large memory model of the implementation, it can do so with:

```
class MyIterator :
  public iterator<bidirectional_iterator_tag, double, long, T*, T&> {
    // code implementing ++, etc.
};
```

5 Then there is no need to specialize the iterator_traits template. — end example]

24.3.4 Iterator operations

[iterator.operations]

Since only random access iterators provide + and - operators, the library provides two function templates advance and distance. These function templates use + and - for random access iterators (and are, therefore, constant time for

795 Iterators library

them); for input, forward and bidirectional iterators they use ++ to provide linear time implementations.

```
template <class InputIterator, class Distance>
     void advance(InputIterator& i, Distance n);
2
        Requires: n shall be negative only for bidirectional and random access iterators.
3
        Effects: Increments (or decrements for negative n) iterator reference i by n.
     template<class InputIterator>
         typename iterator_traits<InputIterator>::difference_type
            distance(InputIterator first, InputIterator last);
        Effects: Returns the number of increments or decrements needed to get from first to last.
4
        Requires: last shall be reachable from first.
5
   template <class InputIterator>
     InputIterator next(InputIterator x,
       typename std::iterator_traits<InputIterator>::difference_type n = 1);
        Effects: Equivalent to advance(x, n); return x;
6
   template <class BidirectionalIterator>
     BidirectionalIterator prev(BidirectionalIterator x,
       typename std::iterator_traits<BidirectionalIterator>::difference_type n = 1);
7
        Effects: Equivalent to advance(x, -n); return x;
```

24.4 Predefined iterators [predef.iterators]

24.4.1 Reverse iterators

[reverse.iterators]

- Bidirectional and random access iterators have corresponding reverse iterator adaptors that iterate through the data structure in the opposite direction. They have the same signatures as the corresponding iterators. The fundamental relation between a reverse iterator and its corresponding iterator i is established by the identity: &*(reverse_iterator(i)) == &*(i 1).
- This mapping is dictated by the fact that while there is always a pointer past the end of an array, there might not be a valid pointer before the beginning of an array.

24.4.1.1 Class template reverse_iterator

[reverse.iterator]

```
namespace std {
  template <class Iterator>
  class reverse_iterator : public
    iterator<typename iterator_traits<Iterator>::iterator_category,
    typename iterator_traits<Iterator>::value_type,
    typename iterator_traits<Iterator>::difference_type,
    typename iterator_traits<Iterator>::pointer,
    typename iterator_traits<Iterator>::reference> {
  protected:
    Iterator current;
```

24.4 Predefined iterators Iterators Terrators 196

```
public:
  typedef Iterator
  iterator_type;
  typedef typename iterator_traits<Iterator>::difference_type
  difference_type;
  typedef typename iterator_traits<Iterator>::reference
  reference;
  typedef typename iterator_traits<Iterator>::pointer
  pointer;
  reverse_iterator();
  explicit reverse_iterator(Iterator x);
  template <class U> reverse_iterator(const reverse_iterator<U>& u);
  template <class U> reverse_iterator operator=(const reverse_iterator<U>& u);
  Iterator base() const;
                              // explicit
  reference operator*() const;
  pointer operator->() const;
  reverse_iterator& operator++();
  reverse_iterator operator++(int);
  reverse_iterator& operator--();
  reverse_iterator operator--(int);
 reverse_iterator operator+ (difference_type n) const;
 reverse_iterator& operator+=(difference_type n);
  reverse_iterator operator- (difference_type n) const;
  reverse_iterator& operator==(difference_type n);
  unspecified operator[](difference_type n) const;
};
template <class Iterator1, class Iterator2>
  bool operator==(
    const reverse_iterator<br/><Iterator1>& x,
    const reverse_iterator<Iterator2>& y);
template <class Iterator1, class Iterator2>
  bool operator<(</pre>
    const reverse_iterator<Iterator1>& x,
    const reverse_iterator<Iterator2>& y);
template <class Iterator1, class Iterator2>
 bool operator!=(
    const reverse_iterator<Iterator1>& x,
    const reverse_iterator<Iterator2>& y);
template <class Iterator1, class Iterator2>
 bool operator>(
    const reverse_iterator<Iterator1>& x,
    const reverse_iterator<Iterator2>& y);
template <class Iterator1, class Iterator2>
  bool operator>=(
    const reverse_iterator<Iterator1>& x,
```

2

3

2

const reverse_iterator<Iterator2>& y);

```
template <class Iterator1, class Iterator2>
         bool operator<=(</pre>
           const reverse_iterator<Iterator1>& x,
           const reverse_iterator<Iterator2>& y);
       template <class Iterator1, class Iterator2>
         typename reverse_iterator<Iterator>::difference_type operator-(
           const reverse_iterator<Iterator1>& x,
           const reverse_iterator<Iterator2>& y);
       template <class Iterator>
         reverse_iterator<Iterator> operator+(
           typename reverse_iterator<Iterator>::difference_type n,
            const reverse_iterator<Iterator>& x);
     }
                                                                                       [reverse.iter.requirements]
   24.4.1.2 reverse_iterator requirements
  The template parameter Iterator shall meet all the requirements of a Bidirectional Iterator (24.1.4).
2 Additionally, Iterator shall meet the requirements of a Random Access Iterator (24.1.5) if any of the members
   operator + (24.4.1.3.8), operator - (24.4.1.3.10), operator + (24.4.1.3.9), operator - (24.4.1.3.11), operator []
   (24.4.1.3.12), or the global operators operator (24.4.1.3.14), operator (24.4.1.3.16), operator (24.4.1.3.18),
   operator>= (24.4.1.3.17), operator- (24.4.1.3.19) or operator+ (24.4.1.3.20). is referenced in a way that requires
   instantiation (14.7.1).
   24.4.1.3 reverse_iterator operations
                                                                                                [reverse.iter.ops]
   24.4.1.3.1 reverse_iterator constructor
                                                                                               [reverse.iter.cons]
   reverse_iterator();
         Effects: Default initializes current. Iterator operations applied to the resulting iterator have defined behavior if
         and only if the corresponding operations are defined on a default constructed iterator of type Iterator.
   explicit reverse_iterator(Iterator x);
         Effects: Initializes current with x.
   template <class U> reverse_iterator(const reverse_iterator<U> &u);
         Effects: Initializes current with u.current.
   24.4.1.3.2 reverse_iterator::operator=
                                                                                                [reverse.iter.op=]
   template <class U>
   reverse_iterator&
     operator=(const reverse_iterator<U>& u);
         Effects: Assigns u.base() to current.
         Returns: *this.
```

```
24.4 Predefined iterators

Iterators library 798

24.4.1.3.3 Conversion [reverse.iter.conv]
```

```
// explicit
   Iterator base() const;
         Returns: current.
   24.4.1.3.4 operator*
                                                                                              [reverse.iter.op.star]
   reference operator*() const;
         Effects:
1
           this->tmp = current;
           --this->tmp;
           return *this->tmp;
         [ Note: This operation must use an auxiliary member variable, rather than a temporary variable, to avoid returning
2
         a reference that persists beyond the lifetime of its associated iterator. (See 24.1.) The name of this member
         variable is shown for exposition only. — end note ]
   24.4.1.3.5 operator->
                                                                                                [reverse.iter.opref]
   pointer operator->() const;
1
         Returns:
           &(operator*());
   24.4.1.3.6 operator++
                                                                                                [reverse.iter.op++]
   reverse_iterator& operator++();
1
         Effects: --current;
2
         Returns: *this.
   reverse_iterator operator++(int);
3
         Effects:
           reverse_iterator tmp = *this;
           --current;
           return tmp;
                                                                                                 [reverse.iter.op--]
   24.4.1.3.7 operator--
   reverse_iterator& operator--();
```

```
1
        Effects: ++current
        Returns: *this.
2
   reverse_iterator operator--(int);
3
        Effects:
          reverse_iterator tmp = *this;
          ++current;
          return tmp;
                                                                                            [reverse.iter.op+]
   24.4.1.3.8 operator+
   reverse_iterator
   operator+(typename reverse_iterator<Iterator>::difference_type n) const;
        Returns: reverse_iterator(current-n).
   24.4.1.3.9 operator+=
                                                                                          [reverse.iter.op+=]
   reverse_iterator&
   operator+=(typename reverse_iterator<Iterator>::difference_type n);
1
        Effects: current -= n;
        Returns: *this.
   24.4.1.3.10 operator-
                                                                                            [reverse.iter.op-]
   reverse_iterator
   operator-(typename reverse_iterator<Iterator>::difference_type n) const;
        Returns: reverse_iterator(current+n).
   24.4.1.3.11 operator-=
                                                                                           [reverse.iter.op-=]
   reverse_iterator&
   operator-=(typename reverse_iterator<Iterator>::difference_type n);
        Effects: current += n;
        Returns: *this.
2
   24.4.1.3.12 operator[]
                                                                                       [reverse.iter.opindex]
   unspecified operator[](
       typename reverse_iterator<Iterator>::difference_type n) const;
```

```
24.4 Predefined iterators
```

Returns: current[-n-1]. **24.4.1.3.13** operator== [reverse.iter.op==] template <class Iterator1, class Iterator2> bool operator==(const reverse_iterator<Iterator1>& x, const reverse_iterator<Iterator2>& y); Returns: x.current == y.current. 24.4.1.3.14 operator< [reverse.iter.op<] template <class Iterator1, class Iterator2> bool operator<(const reverse_iterator<Iterator1>& x, const reverse_iterator<Iterator2>& y); Returns: x.current > y.current. **24.4.1.3.15** operator!= [reverse.iter.op!=] template <class Iterator1, class Iterator2> bool operator!=(const reverse_iterator<Iterator1>& x, const reverse_iterator<Iterator2>& y); Returns: x.current != y.current. 1 **24.4.1.3.16** operator> [reverse.iter.op>] template <class Iterator1, class Iterator2> bool operator>(const reverse_iterator<Iterator1>& x, const reverse_iterator<Iterator2>& y); Returns: x.current < y.current. [reverse.iter.op>=] **24.4.1.3.17** operator>= template <class Iterator1, class Iterator2> bool operator>=(const reverse_iterator<Iterator1>& x, const reverse_iterator<Iterator2>& y); Returns: x.current <= y.current.</pre> 1

Iterators library 800

1

```
24.4.1.3.18 operator<=
                                                                                      [reverse.iter.op<=]
template <class Iterator1, class Iterator2>
 bool operator<=(</pre>
    const reverse_iterator<Iterator1>& x,
    const reverse_iterator<Iterator2>& y);
     Returns: x.current >= y.current.
24.4.1.3.19 operator-
                                                                                      [reverse.iter.opdiff]
template <class Iterator1, class Iterator2>
  typename reverse_iterator<Iterator>::difference_type operator-(
    const reverse_iterator<Iterator1>& x,
    const reverse_iterator<Iterator2>& y);
     Returns: y.current - x.current.
                                                                                     [reverse.iter.opsum]
24.4.1.3.20 operator+
template <class Iterator>
  reverse_iterator<Iterator> operator+(
   typename reverse_iterator<Iterator>::difference_type n,
    const reverse_iterator<Iterator>& x);
     Returns: reverse_iterator<Iterator> (x.current - n).
```

24.4.2 Insert iterators [insert.iterators]

To make it possible to deal with insertion in the same way as writing into an array, a special kind of iterator adaptors, called *insert iterators*, are provided in the library. With regular iterator classes,

```
while (first != last) *result++ = *first++;
```

causes a range [first,last) to be copied into a range starting with result. The same code with result being an insert iterator will insert corresponding elements into the container. This device allows all of the copying algorithms in the library to work in the *insert mode* instead of the *regular overwrite* mode.

An insert iterator is constructed from a container and possibly one of its iterators pointing to where insertion takes place if it is neither at the beginning nor at the end of the container. Insert iterators satisfy the requirements of output iterators. operator* returns the insert iterator itself. The assignment operator=(const T& x) is defined on insert iterators to allow writing into them, it inserts x right before where the insert iterator is pointing. In other words, an insert iterator is like a cursor pointing into the container where the insertion takes place. back_insert_iterator inserts elements at the end of a container, front_insert_iterator inserts elements at the beginning of a container, and insert_iterator inserts elements where the iterator points to in a container. back_inserter, front_inserter, and inserter are three functions making the insert iterators out of a container.

24.4.2.1 Class template back_insert_iterator

[back.insert.iterator]

namespace std {

```
template <class Container>
       class back_insert_iterator :
         public iterator<output_iterator_tag,void,void,void,void> {
       protected:
         Container* container;
       public:
         typedef Container container_type;
         explicit back_insert_iterator(Container& x);
         back_insert_iterator<Container>&
           operator=(typename Container::const_reference value);
         back_insert_iterator<Container>&
           operator=(typename Container::value_type&& value);
         back_insert_iterator<Container>& operator*();
         back_insert_iterator<Container>& operator++();
         back_insert_iterator<Container> operator++(int);
       };
       template <class Container>
         back_insert_iterator<Container> back_inserter(Container& x);
   24.4.2.2 back_insert_iterator operations
                                                                                       [back.insert.iter.ops]
                                                                                      [back.insert.iter.cons]
   24.4.2.2.1 back_insert_iterator constructor
   explicit back_insert_iterator(Container& x);
        Effects: Initializes container with &x.
   24.4.2.2.2 back_insert_iterator::operator=
                                                                                       [back.insert.iter.op=]
   back_insert_iterator<Container>&
     operator=(typename Container::const_reference value);
        Effects: container->push_back(value);
1
        Returns: *this.
2.
   back_insert_iterator<Container>&
     operator=(typename Container::value_type&& value);
        Effects: container->push_back(std::move(value));
        Returns: *this.
   24.4.2.2.3 back_insert_iterator::operator*
                                                                                       [back.insert.iter.op*]
```

```
back_insert_iterator<Container>& operator*();
     Returns: *this.
                                                                                  [back.insert.iter.op++]
24.4.2.2.4 back_insert_iterator::operator++
back_insert_iterator<Container>& operator++();
back_insert_iterator<Container> operator++(int);
     Returns: *this.
24.4.2.2.5
                                                                                         [back.inserter]
          back_inserter
template <class Container>
 back_insert_iterator<Container> back_inserter(Container& x);
     Returns: back_insert_iterator<Container>(x).
24.4.2.3 Class template front_insert_iterator
                                                                                   [front.insert.iterator]
 namespace std {
    template <class Container>
   class front_insert_iterator :
      public iterator<output_iterator_tag,void,void,void,void> {
    protected:
      Container* container;
    public:
      typedef Container container_type;
      explicit front_insert_iterator(Container& x);
      front_insert_iterator<Container>&
        operator=(typename Container::const_reference value);
      front_insert_iterator<Container>&
        operator=(typename Container::value_type&& value);
      front_insert_iterator<Container>& operator*();
      front_insert_iterator<Container>& operator++();
      front_insert_iterator<Container> operator++(int);
    };
    template <class Container>
      front_insert_iterator<Container> front_inserter(Container& x);
                                                                                    [front.insert.iter.ops]
24.4.2.4 front_insert_iterator operations
24.4.2.4.1 front_insert_iterator constructor
                                                                                   [front.insert.iter.cons]
explicit front_insert_iterator(Container& x);
```

Effects: Initializes container with &x. 24.4.2.4.2 front_insert_iterator::operator= [front.insert.iter.op=] front_insert_iterator<Container>& operator=(typename Container::const_reference value); Effects: container->push_front(value); 2 Returns: *this. front_insert_iterator<Container>& operator=(typename Container::value_type&& value); Effects: container->push_front(std::move(value)); 3 4 Returns: *this. [front.insert.iter.op*] 24.4.2.4.3 front_insert_iterator::operator* front_insert_iterator<Container>& operator*(); Returns: *this. 24.4.2.4.4 front_insert_iterator::operator++ [front.insert.iter.op++] front_insert_iterator<Container>& operator++(); front_insert_iterator<Container> operator++(int); Returns: *this. 24.4.2.4.5 front_inserter [front.inserter] template <class Container> front_insert_iterator<Container> front_inserter(Container& x); Returns: front_insert_iterator<Container>(x). **24.4.2.5** Class template insert_iterator [insert.iterator] namespace std { template <class Container> class insert_iterator : public iterator<output_iterator_tag,void,void,void,void> { protected: Container* container;

typename Container::iterator iter;

```
public:
         typedef Container container_type;
         insert_iterator(Container& x, typename Container::iterator i);
         insert_iterator<Container>&
           operator=(typename Container::const_reference value);
         insert_iterator<Container>&
           operator=(typename Container::value_type&& value);
         insert_iterator<Container>& operator*();
         insert_iterator<Container>& operator++();
         insert_iterator<Container>& operator++(int);
       };
       template <class Container, class Iterator>
         insert_iterator<Container> inserter(Container& x, Iterator typename Container::iterator i);
                                                                                             [insert.iter.ops]
   24.4.2.6 insert_iterator operations
   24.4.2.6.1 insert_iterator constructor
                                                                                            [insert.iter.cons]
   insert_iterator(Container& x, typename Container::iterator i);
1
        Effects: Initializes container with &x and iter with i.
   24.4.2.6.2 insert_iterator::operator=
                                                                                            [insert.iter.op=]
   insert_iterator<Container>&
     operator=(typename Container::const_reference value);
1
          iter = container->insert(iter, value);
          ++iter;
        Returns: *this.
   insert_iterator<Container>&
     operator=(typename Container::value_type&& value);
        Effects:
3
          iter = container->insert(iter, std::move(value));
          ++iter;
        Returns: *this.
                                                                                             [insert.iter.op*]
   24.4.2.6.3 insert_iterator::operator*
   insert_iterator<Container>& operator*();
```

```
Returns: *this.
   24.4.2.6.4 insert_iterator::operator++
                                                                                              [insert.iter.op++]
   insert_iterator<Container>& operator++();
   insert_iterator<Container>& operator++(int);
        Returns: *this.
   24.4.2.6.5 inserter
                                                                                                      [inserter]
   template <class Container, class Inserter>
     insert_iterator<Container> inserter(Container& x, Inserter typename Container::iterator i);
        Returns: insert_iterator<Container>(x, typename Container::iterator(i) i).
   24.4.3 Move iterators
                                                                                               [move.iterators]
1 Class template move_iterator is an iterator adaptor with the same behavior as the underlying iterator except that its
   dereference operator implicitly converts the value returned by the underlying iterator's dereference operator to an rvalue
   reference. Some generic algorithms can be called with move iterators to replace copying with moving.
2 [Example:
     set<string> s;
     // populate the set s
     vector<string> v1(s.begin(), s.end());
                                                        // copies strings into v1
     vector<string> v2(make_move_iterator(s.begin()),
                        make_move_iterator(s.end())); // moves strings into v2
   — end example ]
   24.4.3.1 Class template move_iterator
                                                                                                [move.iterator]
     namespace std {
       template <class Iterator>
       class move_iterator {
       public:
         typedef Iterator
                                                                           iterator_type;
         typedef typename iterator_traits<Iterator>::difference_type
                                                                           difference_type;
         typedef typename iterator_traits<Iterator>:::pointer Iterator
                                                                                     pointer;
         typedef typename iterator_traits<Iterator>::value_type
                                                                           value_type;
         typedef typename iterator_traits<Iterator>::iterator_category iterator_category;
         typedef value_type&&
                                                                           reference;
```

move_iterator();

explicit move_iterator(Iterator i);

template <class U> move_iterator(const move_iterator<U>& u);

template <class U> move_iterator& operator=(const move_iterator<U>& u);

807 Iterators library 24.4 Predefined iterators

```
iterator_type base() const;
  reference operator*() const;
  pointer operator->() const;
  move_iterator& operator++();
 move_iterator operator++(int);
 move_iterator& operator--();
  move_iterator operator--(int);
 move_iterator operator+(difference_type n) const;
 move_iterator& operator+=(difference_type n);
 move_iterator operator-(difference_type n) const;
  move_iterator& operator==(difference_type n);
  reference operator[](difference_type n) const;
private:
  Iterator current;  // exposition only
};
template <class Iterator1, class Iterator2>
  bool operator==(
    const move_iterator<!terator1>& x, const move_iterator<!terator2>& y);
template <class Iterator1, class Iterator2>
  bool operator!=(
    const move_iterator<Iterator1>& x, const move_iterator<Iterator2>& y);
template <class Iterator1, class Iterator2>
  bool operator<(
    const move_iterator<Iterator1>& x, const move_iterator<Iterator2>& y);
template <class Iterator1, class Iterator2>
  bool operator<=(</pre>
    const move_iterator<Iterator1>& x, const move_iterator<Iterator2>& y);
template <class Iterator1, class Iterator2>
  bool operator>(
    const move_iterator<Iterator1>& x, const move_iterator<Iterator2>& y);
template <class Iterator1, class Iterator2>
  bool operator>=(
    const move_iterator<Iterator1>& x, const move_iterator<Iterator2>& y);
template <class Iterator1, class Iterator2>
  typename move_iterator<Iterator>::difference_type operator-(
    const move_iterator<Iterator1>& x, const move_iterator<Iterator2>& y);
template <class Iterator>
 move_iterator<Iterator> operator+(
    typename move_iterator<Iterator>::difference_type n, const move_iterator<Iterator>& x);
template <class Iterator>
 move_iterator<Iterator> make_move_iterator(const Iterator& i);
```

}

24.4.3.2 move_iterator requirements

Returns: current.

[move.iter.requirements]

The template parameter Iterator shall meet the requirements for an Input Iterator (24.1.1). Additionally, if any of the bidirectional or random access traversal functions are instantiated, the template parameter shall meet the requirements for a Bidirectional Iterator (24.1.4) or a Random Access Iterator (24.1.5), respectively.

```
24.4.3.3 move_iterator operations
                                                                                                 [move.iter.ops]
                                                                                            [move.iter.op.const]
   24.4.3.3.1 move_iterator constructors
   move_iterator();
        Effects: Constructs a move_iterator, default initializing current.
   explicit move_iterator(Iterator i);
2
        Effects: Constructs a move_iterator, intializing current with i.
   template <class U> move_iterator(const move_iterator<U>& u);
        Effects: Constructs a move_iterator, initializing current with u.base().
3
4
        Requires: U shall be convertible to Iterator.
   24.4.3.3.2 move_iterator::operator=
                                                                                                [move.iter.op=]
   template <class U> move_iterator& operator=(const move_iterator<U>& u);
        Effects: Assigns u.base() to current.
1
2
        Requires: U shall be convertible to Iterator.
   24.4.3.3.3 move_iterator conversion
                                                                                            [move.iter.op.conv]
   Iterator base() const;
        Returns: current.
   24.4.3.3.4 move_iterator::operator*
                                                                                             [move.iter.op.star]
   reference operator*() const;
        Returns: *current, implicitly converted to an rvalue reference.
   24.4.3.3.5 move_iterator::operator->
                                                                                              [move.iter.op.ref]
   pointer operator->() const;
```

```
24.4.3.3.6 move_iterator::operator++
                                                                                          [move.iter.op.incr]
   move_iterator& operator++();
        Effects: ++current.
1
        Returns: *this.
2
   move_iterator& operator++(int);
        Effects:
3
          move_iterator tmp = *this;
          ++current;
          return tmp;
   24.4.3.3.7 move_iterator::operator--
                                                                                         [move.iter.op.decr]
   move_iterator& operator--();
        Effects: --current.
1
        Returns: *this.
2
   move_iterator& operator--(int);
        Effects:
3
          move_iterator tmp = *this;
          --current;
          return tmp;
   24.4.3.3.8 move_iterator::operator+
                                                                                            [move.iter.op.+]
   move_iterator operator+(difference_type n) const;
        Returns: move_iterator(current + n).
                                                                                           [move.iter.op.+=]
   24.4.3.3.9 move_iterator::operator+=
   move_iterator& operator+=(difference_type n);
        Effects: current += n.
1
        Returns: *this.
                                                                                             [move.iter.op.-]
   24.4.3.3.10 move_iterator::operator-
   move_iterator operator-(difference_type n) const;
        Returns: move_iterator(current - n).
```

```
24.4.3.3.11 move_iterator::operator-=
                                                                                           [move.iter.op.-=]
   move_iterator& operator==(difference_type n);
        Effects: current -= n.
1
        Returns: *this.
2
   24.4.3.3.12 move_iterator::operator[]
                                                                                        [move.iter.op.index]
   reference operator[](difference_type n) const;
        Returns: current [n], implicitly converted to an rvalue reference.
1
   24.4.3.3.13 move_iterator comparisons
                                                                                        [move.iter.op.comp]
   template <class Iterator1, class Iterator2>
   bool operator==(const move_iterator<Iterator1>& x, const move_iterator<Itrator2>& y);
        Returns: x.base() == y.base().
   template <class Iterator1, class Iterator2>
   bool operator!=(const move_iterator<Iterator1>& x, const move_iterator<Itrator2>& y);
        Returns: !(x == y).
2
   template <class Iterator1, class Iterator2>
   bool operator<(const move_iterator<Iterator1>& x, const move_iterator<Itrator2>& y);
        Returns: x.base() < y.base().</pre>
3
   template <class Iterator1, class Iterator2>
   bool operator<=(const move_iterator<Iterator1>& x, const move_iterator<Itrator2>& y);
        Returns: !(y < x).
   template <class Iterator1, class Iterator2>
   bool operator>(const move_iterator<Iterator1>& x, const move_iterator<Itrator2>& y);
        Returns: y < x.
   template <class Iterator1, class Iterator2>
   bool operator>=(const move_iterator<Iterator1>& x, const move_iterator<Itrator2>& y);
6
        Returns: !(x < y).
   24.4.3.3.14 move_iterator non-member functions
                                                                                     [move.iter.nonmember]
   template <class Iterator1, class Iterator2>
     typename move_iterator<Iterator>::difference_type operator-(
       const move_iterator<Iterator1>& x, const move_iterator<Iterator2>& y);
```

811 Iterators library 24.5 Stream iterators

```
1     Returns: x.base() - y.base().
     template <class Iterator>
        move_iterator<Iterator> operator+(
            typename move_iterator<Iterator>::difference_type n, const move_iterator<Iterator>& x);
2     Returns: x + n.
     template <class Iterator>
        move_iterator<Iterator> make_move_iterator(const Iterator& i);
3     Returns: move_iterator<Iterator>(i).
```

24.5 Stream iterators [stream.iterators]

To make it possible for algorithmic templates to work directly with input/output streams, appropriate iterator-like class templates are provided.

[Example:

```
partial_sum_copy(istream_iterator<double, char>(cin),
  istream_iterator<double, char>(),
  ostream_iterator<double, char>(cout, "\n"));
```

reads a file containing floating point numbers from cin, and prints the partial sums onto cout. —end example]

24.5.1 Class template istream_iterator

[istream.iterator]

- istream_iterator reads (using operator>>) successive elements from the input stream for which it was constructed. After it is constructed, and every time ++ is used, the iterator reads and stores a value of T. If the end of stream is reached (operator void*() on the stream returns false), the iterator becomes equal to the end-of-stream iterator value. The constructor with no arguments istream_iterator() always constructs an end of stream input iterator object, which is the only legitimate iterator to be used for the end condition. The result of operator* on an end of stream is not defined. For any other iterator value a const T& is returned. The result of operator-> on an end of stream is not defined. For any other iterator value a const T* is returned. It is impossible to store things into istream iterators. The main peculiarity of the istream iterators is the fact that ++ operators are not equality preserving, that is, i == j does not guarantee at all that ++i == ++j. Every time ++ is used a new value is read.
- The practical consequence of this fact is that istream iterators can be used only for one-pass algorithms, which actually makes perfect sense, since for multi-pass algorithms it is always more appropriate to use in-memory data structures.
- Two end-of-stream iterators are always equal. An end-of-stream iterator is not equal to a non-end-of-stream iterator. Two non-end-of-stream iterators are equal when they are constructed from the same stream.

```
namespace std {
  template <class T, class charT = char, class traits = char_traits<charT>,
       class Distance = ptrdiff_t>
  class istream_iterator:
    public iterator<input_iterator_tag, T, Distance, const T*, const T&> {
    public:
       typedef charT char_type;
       typedef traits traits_type;
```

24.5 Stream iterators Iterators 812

typedef basic_istream<charT,traits> istream_type;

```
istream_iterator();
         istream_iterator(istream_type& s);
         istream_iterator(const istream_iterator<T,charT,traits,Distance>& x);
        ~istream_iterator();
         const T& operator*() const;
         const T* operator->() const;
         istream_iterator<T,charT,traits,Distance>& operator++();
         istream_iterator<T,charT,traits,Distance> operator++(int);
       private:
         // basic_istream<charT,traits>* in_stream;
                                                                                                  exposition only
         // T value;
                                                                                                   exposition only
       };
       template <class T, class charT, class traits, class Distance>
         bool operator == (const istream_iterator < T, charT, traits, Distance > & x,
                  const istream_iterator<T,charT,traits,Distance>& y);
       template <class T, class charT, class traits, class Distance>
         bool operator!=(const istream_iterator<T,charT,traits,Distance>& x,
                  const istream_iterator<T,charT,traits,Distance>& y);
     }
   24.5.1.1 istream_iterator constructors and destructor
                                                                                          [istream.iterator.cons]
   istream_iterator();
        Effects: Constructs the end-of-stream iterator.
   istream_iterator(istream_type& s);
        Effects: Initializes in_stream with s. value may be initialized during construction or the first time it is referenced.
2
   istream_iterator(const istream_iterator<T,charT,traits,Distance>& x);
        Effects: Constructs a copy of x.
3
   ~istream_iterator();
        Effects: The iterator is destroyed.
   24.5.1.2 istream_iterator operations
                                                                                           [istream.iterator.ops]
   const T& operator*() const;
        Returns: value.
   const T* operator->() const;
        Returns: &(operator*()).
2
   istream_iterator<T,charT,traits,Distance>& operator++();
```

Draft

813 Iterators library

```
Effects: *in_stream >> value .
3
        Returns: *this.
   istream_iterator<T,charT,traits,Distance> operator++(int);
5
          istream_iterator<T,charT,traits,Distance> tmp = *this;
          *in_stream >> value;
          return (tmp);
   template <class T, class charT, class traits, class Distance>
     bool operator==(const istream_iterator<T,charT,traits,Distance> &x,
                     const istream_iterator<T,charT,traits,Distance> &y);
        Returns: (x.in\_stream == y.in\_stream).
   template <class T, class charT, class traits, class Distance>
     bool operator!=(const istream_iterator<T,charT,traits,Distance> &x,
                     const istream_iterator<T,charT,traits,Distance> &y);
        Returns: !(x == y)
7
```

24.5.2 Class template ostream_iterator

[ostream.iterator]

ostream_iterator writes (using operator<<) successive elements onto the output stream from which it was constructed. If it was constructed with char* as a constructor argument, this string, called a *delimiter string*, is written to the stream after every T is written. It is not possible to get a value out of the output iterator. Its only use is as an output iterator in situations like

```
while (first != last)
       *result++ = *first++;
2 ostream_iterator is defined as:
     namespace std {
       template <class T, class charT = char, class traits = char_traits<charT> >
       class ostream_iterator:
         public iterator<output_iterator_tag, void, void, void> {
      public:
         typedef charT char_type;
         typedef traits traits_type;
         typedef basic_ostream<charT,traits> ostream_type;
         ostream_iterator(ostream_type& s);
         ostream_iterator(ostream_type& s, const charT* delimiter);
         ostream_iterator(const ostream_iterator<T,charT,traits>& x);
        ~ostream_iterator();
         ostream_iterator<T,charT,traits>& operator=(const T& value);
         ostream_iterator<T,charT,traits>& operator*();
         ostream_iterator<T,charT,traits>& operator++();
```

24.5 Stream iterators Iterators 814

```
ostream_iterator<T,charT,traits>& operator++(int);
         // basic_ostream<charT,traits>* out_stream;
                                                                                                   exposition only
         // const charT* delim;
                                                                                                   exposition only
       };
     }
   24.5.2.1 ostream_iterator constructors and destructor
                                                                                      [ostream.iterator.cons.des]
   ostream_iterator(ostream_type& s);
         Effects: Initializes out_stream with s and delim with null.
1
   ostream_iterator(ostream_type& s, const charT* delimiter);
         Effects: Initializes out_stream with s and delim with delimiter.
2
   ostream_iterator(const ostream_iterator& x);
         Effects: Constructs a copy of x.
3
   ~ostream_iterator();
         Effects: The iterator is destroyed.
                                                                                           [ostream.iterator.ops]
   24.5.2.2 ostream_iterator operations
   ostream_iterator& operator=(const T& value);
         Effects:
           *out_stream << value;
           if(delim != 0)
             *out_stream << delim;
           return (*this);
   ostream_iterator& operator*();
2
         Returns: *this.
   ostream_iterator& operator++();
   ostream_iterator& operator++(int);
3
         Returns: *this.
   24.5.3 Class template istreambuf_iterator
                                                                                            [istreambuf.iterator]
     namespace std {
       template<class charT, class traits = char_traits<charT> >
       class istreambuf_iterator
           : public iterator<input_iterator_tag, charT,
                              typename traits::off_type, charT*, charT> {
```

Draft

815 Iterators library 24.5 Stream iterators

```
public:
    typedef charT
                                           char_type;
    typedef traits
                                           traits_type;
    typedef typename traits::int_type
                                          int_type;
    typedef basic_streambuf<charT,traits> streambuf_type;
    typedef basic_istream<charT,traits> istream_type;
    class proxy;
                                                                                   // exposition only
    public:
      istreambuf_iterator() throw();
      istreambuf_iterator(istream_type& s) throw();
      istreambuf_iterator(streambuf_type* s) throw();
      istreambuf_iterator(const proxy& p) throw();
      charT operator*() const;
      istreambuf_iterator<charT,traits>& operator++();
      proxy operator++(int);
      bool equal(istreambuf_iterator& b) const;
    private:
                                                                                   // exposition only
      streambuf_type* sbuf_;
  };
  template <class charT, class traits>
    bool operator == (const istreambuf_iterator < charT, traits > & a,
            const istreambuf_iterator<charT,traits>& b);
  template <class charT, class traits>
    bool operator!=(const istreambuf_iterator<charT,traits>& a,
            const istreambuf_iterator<charT,traits>& b);
}
```

- The class template <code>istreambuf_iterator</code> reads successive *characters* from the streambuf for which it was constructed. operator* provides access to the current input character, if any. Each time operator++ is evaluated, the iterator advances to the next input character. If the end of stream is reached (streambuf_type::sgetc() returns traits::eof()), the iterator becomes equal to the *end of stream* iterator value. The default constructor <code>istreambuf_-iterator()</code> and the constructor <code>istreambuf_iterator()</code> both construct an end of stream iterator object suitable for use as an end-of-range.
- 2 The result of operator*() on an end of stream is undefined. For any other iterator value a char_type value is returned. It is impossible to assign a character via an input iterator.
- Note that in the input iterators, ++ operators are not *equality preserving*, that is, i == j does not guarantee at all that ++i == ++j. Every time ++ is evaluated a new value is used.
- 4 The practical consequence of this fact is that an <code>istreambuf_iterator</code> object can be used only for *one-pass algo-rithms*. Two end of stream iterators are always equal. An end of stream iterator is not equal to a non-end of stream iterator.

```
24.5.3.1 Class template istreambuf_iterator::proxy
```

[istreambuf.iterator::proxy]

```
namespace std {
  template <class charT, class traits = char_traits<charT> >
```

24.5 Stream iterators Iterators 816

class istreambuf_iterator<charT, traits>::proxy {

charT keep_;

```
basic_streambuf<charT,traits>* sbuf_;
         proxy(charT c,
           basic_streambuf<charT,traits>* sbuf);
           : keep_(c), sbuf_(sbuf) { }
       public:
         charT operator*() { return keep_; }
       };
     }
  Class istreambuf_iterator<charT,traits>::proxy is for exposition only. An implementation is permitted to
   provide equivalent functionality without providing a class with this name. Class istreambuf_iterator<charT,
   traits>::proxy provides a temporary placeholder as the return value of the post-increment operator (operator++).
   It keeps the character pointed to by the previous value of the iterator for some possible future access to get the character.
   24.5.3.2 istreambuf_iterator constructors
                                                                                      [istreambuf.iterator.cons]
   istreambuf_iterator() throw();
        Effects: Constructs the end-of-stream iterator.
1
   istreambuf_iterator(basic_istream<charT,traits>& s) throw();
   istreambuf_iterator(basic_streambuf<charT,traits>* s) throw();
        \it Effects: Constructs an istreambuf_iterator<> that uses the basic_streambuf<> object *(s.rdbuf()), or
2
        *s, respectively. Constructs an end-of-stream iterator if s.rdbuf() is null.
   istreambuf_iterator(const proxy& p) throw();
        Effects: Constructs a istreambuf_iterator<> that uses the basic_streambuf<> object pointed to by the
3
        proxy object's constructor argument p.
                                                                                      [istreambuf.iterator::op*]
   24.5.3.3 istreambuf_iterator::operator*
   charT operator*() const
        Returns: The character obtained via the streambuf member sbuf_->sgetc().
                                                                                    [istreambuf.iterator::op++]
   24.5.3.4 istreambuf_iterator::operator++
   istreambuf_iterator<charT,traits>&
       istreambuf_iterator<charT,traits>::operator++();
        Effects: sbuf_->sbumpc().
1
2
        Returns: *this.
   proxy istreambuf_iterator<charT,traits>::operator++(int);
        Returns: proxy(sbuf_->sbumpc(), sbuf_-).
3
                                                      Draft
```

817 Iterators library 24.5 Stream iterators

1

1

```
24.5.3.5 istreambuf_iterator::equal
                                                                               [istreambuf.iterator::equal]
bool equal(istreambuf_iterator<charT,traits>& b) const;
     Returns: true if and only if both iterators are at end-of-stream, or neither is at end-of-stream, regardless of what
     streambuf object they use.
24.5.3.6 operator==
                                                                               [istreambuf.iterator::op==]
template <class charT, class traits>
 bool operator==(const istreambuf_iterator<charT,traits>& a,
                  const istreambuf_iterator<charT,traits>& b);
     Returns: a.equal(b).
24.5.3.7 operator!=
                                                                                [istreambuf.iterator::op!=]
template <class charT, class traits>
 bool operator!=(const istreambuf_iterator<charT,traits>& a,
                  const istreambuf_iterator<charT,traits>& b);
     Returns: !a.equal(b).
24.5.4 Class template ostreambuf_iterator
                                                                                     [ostreambuf.iterator]
 namespace std {
    template <class charT, class traits = char_traits<charT> >
    class ostreambuf_iterator :
      public iterator<output_iterator_tag, void, void, void, void> {
    public:
      typedef charT
                                             char_type;
      typedef traits
                                             traits_type;
      typedef basic_streambuf<charT,traits> streambuf_type;
      typedef basic_ostream<charT,traits>
                                            ostream_type;
    public:
      ostreambuf_iterator(ostream_type& s) throw();
      ostreambuf_iterator(streambuf_type* s) throw();
      ostreambuf_iterator& operator=(charT c);
      ostreambuf_iterator& operator*();
      ostreambuf_iterator& operator++();
      ostreambuf_iterator& operator++(int);
      bool failed() const throw();
    private:
      // streambuf_type* sbuf_;
                                                                                             exposition only
    };
 }
```

24.5 Stream iterators Iterators 818

The class template ostreambuf_iterator writes successive *characters* onto the output stream from which it was constructed. It is not possible to get a character value out of the output iterator.

```
24.5.4.1 ostreambuf_iterator constructors
                                                                                          [ostreambuf.iter.cons]
   ostreambuf_iterator(ostream_type& s) throw();
         Requires: s.rdbuf() shall not null pointer.
1
         Effects: :sbuf_(s.rdbuf()) {}.
2
   ostreambuf_iterator(streambuf_type* s) throw();
         Requires: s shall not be a null pointer.
3
         Effects: sbuf_{-}(s) {}.
4
   24.5.4.2 ostreambuf_iterator operations
                                                                                           [ostreambuf.iter.ops]
   ostreambuf_iterator<charT,traits>&
     operator=(charT c);
1
         Effects: If failed() yields false, calls sbuf_->sputc(c); otherwise has no effect.
2
         Returns: *this.
   ostreambuf_iterator<charT,traits>& operator*();
3
         Returns: *this.
   ostreambuf_iterator<charT,traits>& operator++();
   ostreambuf_iterator<charT,traits>& operator++(int);
         Returns: *this.
   bool failed() const throw();
         Returns: true if in any prior use of member operator=, the call to sbuf_->sputc() returned traits::eof();
         or false otherwise.
```

Chapter 25 Algorithms library

[algorithms]

- This clause describes components that C++ programs may use to perform algorithmic operations on containers (clause 23) and other sequences.
- 2 The following subclauses describe components for non-modifying sequence operation, modifying sequence operations, sorting and related operations, and algorithms from the ISO C library, as summarized in Table 104.

Table 104: Algorithms library summary

Subclause	Header(s)
25.1 Non-modifying sequence operations	
25.2 Mutating sequence operations	<algorithm></algorithm>
25.3 Sorting and related operations	
25.4 C library algorithms	<cstdlib></cstdlib>

Header <algorithm> synopsis

```
namespace std {
  /\!/\ 25.1, non-modifying sequence operations:
  template < class InputIterator, class Function >
    Function for_each(InputIterator first, InputIterator last, Function f);
  template<class InputIterator, class T>
    InputIterator find(InputIterator first, InputIterator last,
                        const T& value);
  template < class InputIterator, class Predicate >
    InputIterator find_if(InputIterator first, InputIterator last,
                           Predicate pred);
  template < class Forward Iterator 1, class Forward Iterator 2>
    ForwardIterator1
      find_end(ForwardIterator1 first1, ForwardIterator1 last1,
               ForwardIterator2 first2, ForwardIterator2 last2);
  template < class Forward Iterator 1, class Forward Iterator 2,
     class BinaryPredicate>
    ForwardIterator1
      find_end(ForwardIterator1 first1, ForwardIterator1 last1,
               ForwardIterator2 first2, ForwardIterator2 last2,
               BinaryPredicate pred);
  template<class InputIterator, class ForwardIterator>
    InputIterator
```

```
find_first_of(InputIterator first1, InputIterator last1,
                  ForwardIterator first2, ForwardIterator last2);
template < class InputIterator, class ForwardIterator,
   class BinaryPredicate>
  InputIterator
    find_first_of(InputIterator first1, InputIterator last1,
                  ForwardIterator first2, ForwardIterator last2,
                  BinaryPredicate pred);
template < class ForwardIterator >
  ForwardIterator adjacent_find(ForwardIterator first,
                                ForwardIterator last);
template<class ForwardIterator, class BinaryPredicate>
  ForwardIterator adjacent_find(ForwardIterator first,
                                ForwardIterator last,
                                BinaryPredicate pred);
template<class InputIterator, class T>
  typename iterator_traits<InputIterator>::difference_type
    count(InputIterator first, InputIterator last, const T& value);
template < class InputIterator, class Predicate >
  typename iterator_traits<InputIterator>::difference_type
    count_if(InputIterator first, InputIterator last, Predicate pred);
template<class InputIterator1, class InputIterator2>
  pair<InputIterator1, InputIterator2>
    mismatch(InputIterator1 first1, InputIterator1 last1,
             InputIterator2 first2);
template
 <class InputIterator1, class InputIterator2, class BinaryPredicate>
  pair<InputIterator1, InputIterator2>
    mismatch(InputIterator1 first1, InputIterator1 last1,
             InputIterator2 first2, BinaryPredicate pred);
template < class InputIterator1, class InputIterator2>
  bool equal(InputIterator1 first1, InputIterator1 last1,
             InputIterator2 first2);
template
 <class InputIterator1, class InputIterator2, class BinaryPredicate>
  bool equal(InputIterator1 first1, InputIterator1 last1,
             InputIterator2 first2, BinaryPredicate pred);
template<class ForwardIterator1, class ForwardIterator2>
  ForwardIterator1 search(
    ForwardIterator1 first1, ForwardIterator1 last1,
    ForwardIterator2 first2, ForwardIterator2 last2);
template<class ForwardIterator1, class ForwardIterator2,</pre>
   class BinaryPredicate>
  ForwardIterator1 search(
    ForwardIterator1 first1, ForwardIterator1 last1,
```

```
ForwardIterator2 first2, ForwardIterator2 last2,
    BinaryPredicate pred);
template < class Forward Iterator, class Size, class T>
  ForwardIterator search_n(ForwardIterator first, ForwardIterator last,
                           Size count, const T& value);
template
 <class ForwardIterator, class Size, class T, class BinaryPredicate>
  ForwardIterator1 search_n(ForwardIterator first, ForwardIterator last,
                             Size count, const T& value,
                             BinaryPredicate pred);
// 25.2, modifying sequence operations:
// 25.2.1, copy:
template < class InputIterator, class OutputIterator>
  OutputIterator copy(InputIterator first, InputIterator last,
                      OutputIterator result);
template<class BidirectionalIterator1, class BidirectionalIterator2>
  BidirectionalIterator2 copy_backward(
    BidirectionalIterator1 first, BidirectionalIterator1 last,
    BidirectionalIterator2 result);
// 25.2.2, move:
template < class InputIterator, class OutputIterator>
  OutputIterator move(InputIterator first, InputIterator last,
                      OutputIterator result);
template < class BidirectionalIterator1, class BidirectionalIterator2>
  BidirectionalIterator move_backward(
    BidirectionalIterator1 first, BidirectionalIterator1 last,
    BidirectionalIterator2 result);
// 25.2.3, swap:
template<class T> void swap(T& a, T& b);
template < class ForwardIterator1, class ForwardIterator2>
  ForwardIterator2 swap_ranges(ForwardIterator1 first1,
  ForwardIterator1 last1, ForwardIterator2 first2);
template < class ForwardIterator1, class ForwardIterator2>
  void iter_swap(ForwardIterator1 a, ForwardIterator2 b);
template<class InputIterator, class OutputIterator, class UnaryOperation>
  OutputIterator transform(InputIterator first, InputIterator last,
                            OutputIterator result, UnaryOperation op);
template < class InputIterator1, class InputIterator2, class OutputIterator,
   class BinaryOperation>
  OutputIterator transform(InputIterator1 first1, InputIterator1 last1,
                            InputIterator2 first2, OutputIterator result,
                           BinaryOperation binary_op);
template<class ForwardIterator, class T>
  void replace(ForwardIterator first, ForwardIterator last,
               const T& old_value, const T& new_value);
```

```
template<class ForwardIterator, class Predicate, class T>
  void replace_if(ForwardIterator first, ForwardIterator last,
                  Predicate pred, const T& new_value);
template<class InputIterator, class OutputIterator, class T>
  OutputIterator replace_copy(InputIterator first, InputIterator last,
                              OutputIterator result,
                              const T& old_value, const T& new_value);
template<class InputIterator, class OutputIterator, class Predicate, class T>
  OutputIterator replace_copy_if(InputIterator first, InputIterator last,
                                 OutputIterator result,
                                 Predicate pred, const T& new_value);
template<class ForwardIterator, class T>
  void fill(ForwardIterator first, ForwardIterator last, const T& value);
template < class OutputIterator, class Size, class T>
  void fill_n(OutputIterator first, Size n, const T& value);
template < class Forward Iterator, class Generator >
  void generate(ForwardIterator first, ForwardIterator last,
                Generator gen);
template<class OutputIterator, class Size, class Generator>
  void generate_n(OutputIterator first, Size n, Generator gen);
template < class Forward Iterator, class T>
  ForwardIterator remove(ForwardIterator first, ForwardIterator last,
                         const T& value);
template < class ForwardIterator, class Predicate >
  ForwardIterator remove_if(ForwardIterator first, ForwardIterator last,
                            Predicate pred);
template < class InputIterator, class OutputIterator, class T>
  OutputIterator remove_copy(InputIterator first, InputIterator last,
                             OutputIterator result, const T& value);
template < class InputIterator, class OutputIterator, class Predicate>
  OutputIterator remove_copy_if(InputIterator first, InputIterator last,
                                 OutputIterator result, Predicate pred);
template < class ForwardIterator>
  ForwardIterator unique(ForwardIterator first, ForwardIterator last);
template < class Forward Iterator, class Binary Predicate >
  ForwardIterator unique(ForwardIterator first, ForwardIterator last,
                         BinaryPredicate pred);
template < class InputIterator, class OutputIterator>
  OutputIterator unique_copy(InputIterator first, InputIterator last,
                             OutputIterator result);
template < class InputIterator, class OutputIterator, class BinaryPredicate >
  OutputIterator unique_copy(InputIterator first, InputIterator last,
                             OutputIterator result, BinaryPredicate pred);
template < class BidirectionalIterator>
  void reverse(BidirectionalIterator first, BidirectionalIterator last);
```

```
template<class BidirectionalIterator, class OutputIterator>
  OutputIterator reverse_copy(BidirectionalIterator first,
                               BidirectionalIterator last,
                               OutputIterator result);
template<class ForwardIterator>
  ForwardIterator rotate(ForwardIterator first, ForwardIterator middle,
                          ForwardIterator last);
template < class ForwardIterator, class OutputIterator >
  OutputIterator rotate_copy(
    ForwardIterator first, ForwardIterator middle,
    ForwardIterator last, OutputIterator result);
template<class RandomAccessIterator>
  void random_shuffle(RandomAccessIterator first,
                       RandomAccessIterator last);
template<class RandomAccessIterator, class RandomNumberGenerator>
  void random_shuffle(RandomAccessIterator first,
                       RandomAccessIterator last,
                       RandomNumberGenerator&& rand);
template<class RandomAccessIterator, class UniformRandomNumberGenerator>
  void random_shuffle(RandomAccessIterator first,
                       RandomAccessIterator last,
                       UniformRandomNumberGenerator& rand);
// 25.2.13, partitions:
template < class BidirectionalIterator, class Predicate >
  BidirectionalIterator partition(BidirectionalIterator first,
                                   BidirectionalIterator last,
                                   Predicate pred);
template < class BidirectionalIterator, class Predicate >
  BidirectionalIterator stable_partition(BidirectionalIterator first,
                                          BidirectionalIterator last,
                                          Predicate pred);
// 25.3, sorting and related operations:
// 25.3.1, sorting:
template < class Random Access Iterator >
  void sort(RandomAccessIterator first, RandomAccessIterator last);
template < class Random Access Iterator, class Compare >
  void sort(RandomAccessIterator first, RandomAccessIterator last,
            Compare comp);
template < class Random Access Iterator >
  void stable_sort(RandomAccessIterator first, RandomAccessIterator last);
template < class Random Access Iterator, class Compare >
  void stable_sort(RandomAccessIterator first, RandomAccessIterator last,
                    Compare comp);
template < class Random Access Iterator >
```

```
void partial_sort(RandomAccessIterator first,
                    RandomAccessIterator middle,
                    RandomAccessIterator last);
template<class RandomAccessIterator, class Compare>
  void partial_sort(RandomAccessIterator first,
                    RandomAccessIterator middle,
                    RandomAccessIterator last, Compare comp);
template < class InputIterator, class RandomAccessIterator>
  RandomAccessIterator partial_sort_copy(
    InputIterator first, InputIterator last,
    RandomAccessIterator result_first,
    RandomAccessIterator result_last);
template<class InputIterator, class RandomAccessIterator, class Compare>
  RandomAccessIterator partial_sort_copy(
    InputIterator first, InputIterator last,
    RandomAccessIterator result_first,
    RandomAccessIterator result_last,
    Compare comp);
template<class ForwardIterator>
  bool is_sorted(ForwardIterator first, ForwardIterator last);
template < class Forward Iterator, class Compare >
  bool is_sorted(ForwardIterator first, ForwardIterator last,
                 Compare comp);
template < class ForwardIterator>
  ForwardIterator is_sorted_until(ForwardIterator first, ForwardIterator last);
template<class ForwardIterator, class Compare>
  ForwardIterator is_sorted_until(ForwardIterator first, ForwardIterator last,
                                   Compare comp);
template < class Random Access Iterator >
  void nth_element(RandomAccessIterator first, RandomAccessIterator nth,
                   RandomAccessIterator last);
template<class RandomAccessIterator, class Compare>
  void nth_element(RandomAccessIterator first, RandomAccessIterator nth,
                   RandomAccessIterator last, Compare comp);
// 25.3.3, binary search:
template<class ForwardIterator, class T>
  ForwardIterator lower_bound(ForwardIterator first, ForwardIterator last,
                              const T& value);
template < class ForwardIterator, class T, class Compare >
  ForwardIterator lower_bound(ForwardIterator first, ForwardIterator last,
                               const T& value, Compare comp);
template<class ForwardIterator, class T>
  ForwardIterator upper_bound(ForwardIterator first, ForwardIterator last,
                              const T& value);
template < class ForwardIterator, class T, class Compare >
  ForwardIterator upper_bound(ForwardIterator first, ForwardIterator last,
                              const T& value, Compare comp);
```

```
template<class ForwardIterator, class T>
  pair<ForwardIterator, ForwardIterator>
    equal_range(ForwardIterator first, ForwardIterator last,
                const T& value);
template<class ForwardIterator, class T, class Compare>
  pair<ForwardIterator, ForwardIterator>
    equal_range(ForwardIterator first, ForwardIterator last,
                const T& value, Compare comp);
template<class ForwardIterator, class T>
  bool binary_search(ForwardIterator first, ForwardIterator last,
                     const T& value);
template<class ForwardIterator, class T, class Compare>
  bool binary_search(ForwardIterator first, ForwardIterator last,
                     const T& value, Compare comp);
// 25.3.4, merge:
template<class InputIterator1, class InputIterator2, class OutputIterator>
  OutputIterator merge(InputIterator1 first1, InputIterator1 last1,
                       InputIterator2 first2, InputIterator2 last2,
                       OutputIterator result);
template < class InputIterator1, class InputIterator2, class OutputIterator,
   class Compare>
  OutputIterator merge(InputIterator1 first1, InputIterator1 last1,
                       InputIterator2 first2, InputIterator2 last2,
                       OutputIterator result, Compare comp);
template < class BidirectionalIterator>
  void inplace_merge(BidirectionalIterator first,
                     BidirectionalIterator middle,
                     BidirectionalIterator last);
template < class BidirectionalIterator, class Compare >
  void inplace_merge(BidirectionalIterator first,
                     BidirectionalIterator middle,
                     BidirectionalIterator last, Compare comp);
// 25.3.5, set operations:
template<class InputIterator1, class InputIterator2>
  bool includes(InputIterator1 first1, InputIterator1 last1,
                InputIterator2 first2, InputIterator2 last2);
template < class InputIterator1, class InputIterator2, class Compare >
  bool includes(
    InputIterator1 first1, InputIterator1 last1,
    InputIterator2 first2, InputIterator2 last2, Compare comp);
template < class InputIterator1, class InputIterator2, class OutputIterator>
  OutputIterator set_union(InputIterator1 first1, InputIterator1 last1,
                           InputIterator2 first2, InputIterator2 last2,
                           OutputIterator result);
```

```
template < class InputIterator1, class InputIterator2, class OutputIterator,
   class Compare>
  OutputIterator set_union(InputIterator1 first1, InputIterator1 last1,
                            InputIterator2 first2, InputIterator2 last2,
                           OutputIterator result, Compare comp);
template<class InputIterator1, class InputIterator2, class OutputIterator>
  OutputIterator set_intersection(
    InputIterator1 first1, InputIterator1 last1,
    InputIterator2 first2, InputIterator2 last2,
    OutputIterator result);
template<class InputIterator1, class InputIterator2, class OutputIterator,
   class Compare>
  OutputIterator set_intersection(
    InputIterator1 first1, InputIterator1 last1,
    InputIterator2 first2, InputIterator2 last2,
    OutputIterator result, Compare comp);
template<class InputIterator1, class InputIterator2, class OutputIterator>
  OutputIterator set_difference(
    InputIterator1 first1, InputIterator1 last1,
    InputIterator2 first2, InputIterator2 last2,
    OutputIterator result);
template < class InputIterator1, class InputIterator2, class OutputIterator,
   class Compare>
  OutputIterator set_difference(
    InputIterator1 first1, InputIterator1 last1,
    InputIterator2 first2, InputIterator2 last2,
    OutputIterator result, Compare comp);
template<class InputIterator1, class InputIterator2, class OutputIterator>
  OutputIteratorset_symmetric_difference(
    InputIterator1 first1, InputIterator1 last1,
    InputIterator2 first2, InputIterator2 last2,
    OutputIterator result);
template<class InputIterator1, class InputIterator2, class OutputIterator,
    class Compare>
  OutputIterator set_symmetric_difference(
    InputIterator1 first1, InputIterator1 last1,
    InputIterator2 first2, InputIterator2 last2,
    OutputIterator result, Compare comp);
// 25.3.6, heap operations:
template < class Random Access Iterator >
  void push_heap(RandomAccessIterator first, RandomAccessIterator last);
template < class Random Access Iterator, class Compare >
  void push_heap(RandomAccessIterator first, RandomAccessIterator last,
                 Compare comp);
template < class Random Access Iterator >
```

```
void pop_heap(RandomAccessIterator first, RandomAccessIterator last);
template < class Random AccessIterator, class Compare >
  void pop_heap(RandomAccessIterator first, RandomAccessIterator last,
                Compare comp);
template<class RandomAccessIterator>
  void make_heap(RandomAccessIterator first, RandomAccessIterator last);
template < class Random AccessIterator, class Compare >
  void make_heap(RandomAccessIterator first, RandomAccessIterator last,
                 Compare comp);
template<class RandomAccessIterator>
  void sort_heap(RandomAccessIterator first, RandomAccessIterator last);
template < class Random AccessIterator, class Compare >
  void sort_heap(RandomAccessIterator first, RandomAccessIterator last,
                 Compare comp);
template < class Random Access Iterator >
  bool is_heap(RandomAccessIterator first, RandomAccessiterator last);
template < class Random Access Iterator, class Compare >
  bool is_heap(RandomAccessIterator first, RandomAccessiterator last, Compare comp);
template < class Random AccessIterator >
  RandomAccessIterator is_heap_until(RandomAccessIterator first, RandomAccessiterator last);
template < class Random Access Iterator, class Compare >
  RandomAccessIterator is_heap_until(RandomAccessIterator first, RandomAccessiterator last,
                                      Compare comp);
// 25.3.7, minimum and maximum:
template<class T> const T& min(const T& a, const T& b);
template < class T > const T& min(const T& a, const T& b, const T& c);
template<class T, class... Args>
  const T& min(const T& a, const Args&... args);
template < class T, class Compare >
  const T& min(const T& a, const T& b, Compare comp);
template < class T, class U, class... Args>
  const T& min(const T& a, const U& b, const Args&... args);
template<class T> const T& max(const T& a, const T& b);
template<class T> const T& max(const T& a, const T& b, const T& c);
template < class T, class... Args>
  const T& max(const T& a, const Args&... args);
template < class T, class Compare >
  const T& max(const T& a, const T& b, Compare comp);
template<class T, class U, class... Args>
  const T& max(const T& a, const U& b, const Args&... args);
template<class T> pair<const T&, const T&> minmax(const T& a, const T& b);
template<class T> pair<const T&, const T&> minmax(const T& a, const T& b, const T& c);
template < class T, class... Args>
  pair<const T&, const T&> minmax(const T& a, const Args&... args);
```

```
template < class T, class Compare >
  pair<const T&, const T&> minmax(const T& a, const T& b, Compare comp);
template<class T, class U, class... Args>
  pair<const T&, const T&> minmax(const T& a, const U& b, const Args&... args);
template < class ForwardIterator>
  ForwardIterator min_element(ForwardIterator first, ForwardIterator last);
template < class Forward Iterator, class Compare >
  ForwardIterator min_element(ForwardIterator first, ForwardIterator last,
                               Compare comp);
template < class ForwardIterator>
  ForwardIterator max_element(ForwardIterator first, ForwardIterator last);
template < class Forward Iterator, class Compare >
  ForwardIterator max_element(ForwardIterator first, ForwardIterator last,
                               Compare comp);
template<class ForwardIterator>
  pair<ForwardIterator, ForwardIterator>
    minmax_element(ForwardIterator first, ForwardIterator last);
template < class Forward Iterator, class Compare >
  pair<ForwardIterator, ForwardIterator>
    minmax_element(ForwardIterator first, ForwardIterator last, Compare comp);
template < class InputIterator1, class InputIterator2>
  bool lexicographical_compare(
    InputIterator1 first1, InputIterator1 last1,
    InputIterator2 first2, InputIterator2 last2);
template < class InputIterator1, class InputIterator2, class Compare >
  bool lexicographical_compare(
    InputIterator1 first1, InputIterator1 last1,
    InputIterator2 first2, InputIterator2 last2,
    Compare comp);
// 25.3.9, permutations:
template < class BidirectionalIterator>
  bool next_permutation(BidirectionalIterator first,
                        BidirectionalIterator last);
template < class BidirectionalIterator, class Compare >
  bool next_permutation(BidirectionalIterator first,
                        BidirectionalIterator last, Compare comp);
template < class BidirectionalIterator>
  bool prev_permutation(BidirectionalIterator first,
                        BidirectionalIterator last);
template < class BidirectionalIterator, class Compare >
  bool prev_permutation(BidirectionalIterator first,
                        BidirectionalIterator last, Compare comp);
```

3 All of the algorithms are separated from the particular implementations of data structures and are parameterized by iterator types. Because of this, they can work with program-defined data structures, as long as these data structures have

}

iterator types satisfying the assumptions on the algorithms.

- Throughout this clause, the names of template parameters are used to express type requirements. If an algorithm's template parameter is InputIterator, InputIterator1, or InputIterator2, the actual template argument shall satisfy the requirements of an input iterator (24.1.1). If an algorithm's template parameter is OutputIterator, OutputIterator1, or OutputIterator2, the actual template argument shall satisfy the requirements of an output iterator (24.1.2). If an algorithm's template parameter is ForwardIterator, ForwardIterator1, or ForwardIterator2, the actual template argument shall satisfy the requirements of a forward iterator (24.1.3). If an algorithm's template parameter is BidirectionalIterator, BidirectionalIterator1, or BidirectionalIterator2, the actual template argument shall satisfy the requirements of a bidirectional iterator (24.1.4). If an algorithm's template parameter is RandomAccessIterator, RandomAccessIterator1, or RandomAccessIterator2, the actual template argument shall satisfy the requirements of a random-access iterator (24.1.5).
- If an algorithm's **Effects** section says that a value pointed to by any iterator passed as an argument is modified, then that algorithm has an additional type requirement: The type of that argument shall satisfy the requirements of a mutable iterator (24.1). [*Note:* this requirement does not affect arguments that are declared as OutputIterator, OutputIterator1, or OutputIterator2, because output iterators must always be mutable. *end note*]
- Both in-place and copying versions are provided for certain algorithms.²⁶⁴⁾ When such a version is provided for *algorithm* it is called *algorithm_copy*. Algorithms that take predicates end with the suffix _if (which follows the suffix _copy).
- The Predicate parameter is used whenever an algorithm expects a function object that when applied to the result of dereferencing the corresponding iterator returns a value testable as true. In other words, if an algorithm takes Predicate pred as its argument and first as its iterator argument, it should work correctly in the construct if (pred(*first)){...}. The function object pred shall not apply any non-constant function through the dereferenced iterator. This function object may be a pointer to function, or an object of a type with an appropriate function call operator.
- The BinaryPredicate parameter is used whenever an algorithm expects a function object that when applied to the result of dereferencing two corresponding iterators or to dereferencing an iterator and type T when T is part of the signature returns a value testable as true. In other words, if an algorithm takes BinaryPredicate binary_pred as its argument and first1 and first2 as its iterator arguments, it should work correctly in the construct if (binary_pred(*first1, *first2)){...}. BinaryPredicate always takes the first iterator type as its first argument, that is, in those cases when T value is part of the signature, it should work correctly in the context of if (binary_pred(*first1, value)){...}. binary_pred shall not apply any non-constant function through the dereferenced iterators.
- [Note: Unless otherwise specified, algorithms that take function objects as arguments are permitted to copy those function objects freely. Programmers for whom object identity is important should consider using a wrapper class that points to a noncopied implementation object such as reference_wrapper<T> (20.5.5), or some equivalent solution. end note]
- When the description of an algorithm gives an expression such as *first == value for a condition, the expression shall evaluate to either true or false in boolean contexts.

²⁶⁴⁾ The decision whether to include a copying version was usually based on complexity considerations. When the cost of doing the operation dominates the cost of copy, the copying version is not included. For example, sort_copy is not included because the cost of sorting is much more significant, and users might as well do copy followed by sort.

11 In the description of the algorithms operators + and - are used for some of the iterator categories for which they do not have to be defined. In these cases the semantics of a+n is the same as that of

```
X \text{ tmp} = a;
  advance(tmp, n);
  return tmp;
and that of b-a is the same as of
  return distance(a, b):
```

25.1 Non-modifying sequence operations

[alg.nonmodifying]

25.1.1 For each [alg.foreach]

```
template < class InputIterator, class Function>
 Function for_each(InputIterator first, InputIterator last, Function f);
```

- Effects: Applies f to the result of dereferencing every iterator in the range [first,last), starting from first 1 and proceeding to last - 1. [Note: If the type of first satisfies the requirements of a mutable iterator, f may apply nonconstant functions through the dereferenced iterator. — end note]
- Returns: f. 2
- 3 Complexity: Applies f exactly last - first times.
- 4 *Remarks:* If f returns a result, the result is ignored.

25.1.2 Find [alg.find]

```
template<class InputIterator, class T>
  InputIterator find(InputIterator first, InputIterator last,
                     const T& value);
template < class InputIterator, class Predicate >
  InputIterator find_if(InputIterator first, InputIterator last,
                        Predicate pred);
```

- Returns: The first iterator i in the range [first,last) for which the following corresponding conditions hold: 1 *i == value, pred(*i) != false. Returns last if no such iterator is found.
- Complexity: At most last first applications of the corresponding predicate. 2

25.1.3 Find End [alg.find.end]

```
template<class ForwardIterator1, class ForwardIterator2>
 ForwardIterator1
    find_end(ForwardIterator1 first1, ForwardIterator1 last1,
             ForwardIterator2 first2, ForwardIterator2 last2);
```

3

1

2

3

1

iterator is found.

```
template < class Forward Iterator 1, class Forward Iterator 2,
         class BinaryPredicate>
  ForwardIterator1
    find_end(ForwardIterator1 first1, ForwardIterator1 last1,
             ForwardIterator2 first2, ForwardIterator2 last2,
             BinaryPredicate pred);
     Effects: Finds a subsequence of equal values in a sequence.
     Returns: The last iterator i in the range [first1,last1 - (last2 - first2)) such that for any non-negative
     integer n < (last2 - first2), the following corresponding conditions hold: *(i + n) == *(first2 + n)
     n), pred(*(i + n), *(first2 + n)) != false. Returns last1 if no such iterator is found.
     Complexity: At most (last2 - first2) * (last1 - first1 - (last2 - first2) + 1) applications of
     the corresponding predicate.
25.1.4 Find First
                                                                                           [alg.find.first.of]
template<class InputIterator, class ForwardIterator>
  InputIterator
    find_first_of(InputIterator first1, InputIterator last1,
                  ForwardIterator first2, ForwardIterator last2);
template<class InputIterator, class ForwardIterator,
          class BinaryPredicate>
  InputIterator
    find_first_of(InputIterator first1, InputIterator last1,
                   ForwardIterator first2, ForwardIterator last2,
                  BinaryPredicate pred);
     Effects: Finds an element that matches one of a set of values.
     Returns: The first iterator i in the range [first1,last1) such that for some iterator j in the range [first2,
     last2) the following conditions hold: *i == *j, pred(*i,*j) != false. Returns last1 if no such iterator
     Complexity: At most (last1-first1) * (last2-first2) applications of the corresponding predicate.
25.1.5 Adjacent find
                                                                                         [alg.adjacent.find]
template<class ForwardIterator>
  ForwardIterator adjacent_find(ForwardIterator first, ForwardIterator last);
template<class ForwardIterator, class BinaryPredicate>
  ForwardIterator adjacent_find(ForwardIterator first, ForwardIterator last,
                               BinaryPredicate pred);
```

Returns: The first iterator i such that both i and i + 1 are in the range [first,last) for which the following

corresponding conditions hold: *i == *(i + 1), pred(*i, *(i + 1)) != false. Returns last if no such

Complexity: For a nonempty range, exactly min((i - first) + 1, (last - first) - 1) applications of 2 the corresponding predicate, where i is adjacent_find's return value.

```
25.1.6 Count
                                                                                                   [alg.count]
   template<class InputIterator, class T>
       typename iterator_traits<InputIterator>::difference_type
          count(InputIterator first, InputIterator last, const T& value);
   template < class InputIterator, class Predicate >
       typename iterator_traits<InputIterator>::difference_type
         count_if(InputIterator first, InputIterator last, Predicate pred);
        Effects: Returns the number of iterators i in the range [first,last) for which the following corresponding
        conditions hold: *i == value, pred(*i) != false.
        Complexity: Exactly last - first applications of the corresponding predicate.
   25.1.7 Mismatch
                                                                                                  [mismatch]
   template < class InputIterator1, class InputIterator2>
     pair<InputIterator1, InputIterator2>
         mismatch(InputIterator1 first1, InputIterator1 last1,
                  InputIterator2 first2);
   template < class InputIterator1, class InputIterator2,
             class BinaryPredicate>
     pair<InputIterator1, InputIterator2>
         mismatch(InputIterator1 first1, InputIterator1 last1,
                   InputIterator2 first2, BinaryPredicate pred);
        Returns: A pair of iterators i and j such that j == first2 + (i - first1) and i is the first iterator in the
        range [first1,last1) for which the following corresponding conditions hold:
          !(*i == *(first2 + (i - first1)))
          pred(*i, *(first2 + (i - first1))) == false
        Returns the pair last1 and first2 + (last1 - first1) if such an iterator i is not found.
2
        Complexity: At most last1 - first1 applications of the corresponding predicate.
   25.1.8 Equal
                                                                                                   [alg.equal]
   template<class InputIterator1, class InputIterator2>
     bool equal(InputIterator1 first1, InputIterator1 last1,
                InputIterator2 first2);
```

template < class InputIterator1, class InputIterator2,

class BinaryPredicate>

or 0 otherwise.

1

bool equal(InputIterator1 first1, InputIterator1 last1,

InputIterator2 first2, BinaryPredicate pred);

```
hold: *i == *(first2 + (i - first1)), pred(*i, *(first2 + (i - first1))) != false. Other-
        wise, returns false.
2
        Complexity: At most last1 - first1 applications of the corresponding predicate.
   25.1.9 Search
                                                                                                    [alg.search]
   template<class ForwardIterator1, class ForwardIterator2>
       search(ForwardIterator1 first1, ForwardIterator1 last1,
              ForwardIterator2 first2, ForwardIterator2 last2);
   template < class Forward Iterator 1, class Forward Iterator 2,
            class BinaryPredicate>
     ForwardIterator1
       search(ForwardIterator1 first1, ForwardIterator1 last1,
               ForwardIterator2 first2, ForwardIterator2 last2,
              BinaryPredicate pred);
        Effects: Finds a subsequence of equal values in a sequence.
1
2
        Returns: The first iterator i in the range [first1,last1 - (last2-first2)) such that for any non-negative
        integer n less than last2 - first2 the following corresponding conditions hold: *(i + n) == *(first2 + n)
        n), pred(*(i + n), *(first2 + n)) != false. Returns last1 if no such iterator is found.
        Complexity: At most (last1 - first1) * (last2 - first2) applications of the corresponding predicate.
3
   template<class ForwardIterator, class Size, class T>
     {\tt ForwardIterator}
       search_n(ForwardIterator first, ForwardIterator last, Size count,
              const T& value);
   template < class Forward Iterator, class Size, class T,
            class BinaryPredicate>
     ForwardIterator
       search_n(ForwardIterator first, ForwardIterator last, Size count,
               const T& value, BinaryPredicate pred);
        Requires: The type Size shall be convertible to integral type (4.7, 12.3).
4
        Effects: Finds a subsequence of equal values in a sequence.
5
        Returns: The first iterator i in the range [first,last-count) such that for any non-negative integer n less
        than count the following corresponding conditions hold: *(i + n) == value, pred(*(i + n), value) !=
        false. Returns last if no such iterator is found.
        Complexity: At most (last - first) * count applications of the corresponding predicate if count is positive,
7
```

Returns: true if for every iterator i in the range [first1,last1) the following corresponding conditions

[alg.copy]

25.2 Mutating sequence operations

25.2.1 Copy

7

8

[alg.modifying.operations]

```
template<class InputIterator, class OutputIterator>
     OutputIterator copy(InputIterator first, InputIterator last,
                          OutputIterator result);
        Effects: Copies elements in the range [first,last) into the range [result,result + (last - first))
1
        starting from first and proceeding to last. For each non-negative integer n < (last-first), performs
        *(result + n) = *(first + n).
        Returns: result + (last - first).
2
        Requires: result shall not be in the range [first,last).
3
        Complexity: Exactly last - first assignments.
4
   template < class BidirectionalIterator1, class BidirectionalIterator2>
     BidirectionalIterator2
       copy_backward(BidirectionalIterator1 first,
                      BidirectionalIterator1 last,
                      BidirectionalIterator2 result);
5
        Effects: Copies elements in the range [first,last) into the range [result - (last-first),result) start-
        ing from last - 1 and proceeding to first.<sup>265)</sup> For each positive integer n <= (last - first), performs
        *(result - n) = *(last - n).
        Requires: result shall not be in the range [first,last).
6
```

25.2.2 Move [alg.move]

```
template<class InputIterator, class OutputIterator>
  OutputIterator move(InputIterator first, InputIterator last,
                      OutputIterator result);
```

- Effects: Moves elements in the range [first,last) into the range [result,result + (last first) 1) starting from first and proceeding to last. For each non-negative integer n < (last-first), performs *(result + n) = std::move(*(first + n)).
- Returns: result + (last first). 2

Returns: result - (last - first).

Complexity: Exactly last - first assignments.

- 3 *Requires:* result shall not be in the range [first,last).
- 4 *Complexity:* Exactly last – first move assignments.

 $^{^{265)}}$ copy_backward should be used instead of copy when last is in the range [result - (last - first),result).

```
template<class BidirectionalIterator1, class BidirectionalIterator2>
     BidirectionalIterator2
       move_backward(BidirectionalIterator1 first,
                      BidirectionalIterator1 last,
                      BidirectionalIterator2 result);
        Effects: Moves elements in the range [first,last) into the range [result - (last-first),result) start-
5
        ing from last - 1 and proceeding to first. 266) For each positive integer n <= (last - first), performs
        *(result - n) = std::move(*(last - n)).
        Requires: result shall not be in the range [first,last).
6
7
        Returns: result - (last - first).
        Complexity: Exactly last - first assignments.
8
   25.2.3 Swap
                                                                                                    [alg.swap]
   template<class T> void swap(T& a, T& b);
        Requires: Type T shall be MoveConstructible (33) and MoveAssignable (35).
1
        Effects: Exchanges values stored in two locations.
2.
   template<class ForwardIterator1, class ForwardIterator2>
     ForwardIterator2
       swap_ranges(ForwardIterator1 first1, ForwardIterator1 last1,
                   ForwardIterator2 first2);
3
        Effects: For each non-negative integer n < (last1 - first1) performs: swap(*(first1 + n), *(first2
        + n)).
        Requires: The two ranges [first1,last1) and [first2,first2 + (last1 - first1)) shall not overlap.
4
        The type of *first1 shall be the same as the type of *first2 and that type shall satisfy the Swappable require-
        ments (37).
        Returns: first2 + (last1 - first1).
5
6
        Complexity: Exactly last1 - first1 swaps.
   template<class ForwardIterator1, class ForwardIterator2>
     void iter_swap(ForwardIterator1 a, ForwardIterator2 b);
7
        Effects: swap(*a, *b).
        Requires: The type of *a shall be the same as the type of *b and that type shall satisfy the Swappable requirements
8
        (37).
```

25.2.4 Transform [alg.transform]

 $^{^{266)}}$ move_backward should be used instead of move when last is in the range [result - (last - first),result).

4

5

2

3

```
template<class InputIterator, class OutputIterator,</pre>
         class UnaryOperation>
  OutputIterator
    transform(InputIterator first, InputIterator last,
              OutputIterator result, UnaryOperation op);
template < class InputIterator1, class InputIterator2,
         class OutputIterator, class BinaryOperation>
  OutputIterator
    transform(InputIterator1 first1, InputIterator1 last1,
              InputIterator2 first2, OutputIterator result,
              BinaryOperation binary_op);
     Effects: Assigns through every iterator i in the range [result, result + (last1 - first1)) a new cor-
     responding value equal to op(*(first1 + (i - result)) or binary_op(*(first1 + (i - result)),
     *(first2 + (i - result))).
     Requires: op and binary_op shall not invalidate iterators or subranges, or modify elements in the ranges [
     first1, last1], [first2, first2 + (last1 - first1)], and [result, result + (last1 - first1)
     Returns: result + (last1 - first1).
     Complexity: Exactly last1 - first1 applications of op or binary_op.
     Remarks: result may be equal to first in case of unary transform, or to first1 or first2 in case of binary
     transform.
```

25.2.5 Replace [alg.replace]

```
template<class ForwardIterator, class T>
  void replace(ForwardIterator first, ForwardIterator last,
                const T& old_value, const T& new_value);
template<class ForwardIterator, class Predicate, class T>
  void replace_if(ForwardIterator first, ForwardIterator last,
                   Predicate pred, const T& new_value);
     Requires: The expression *first = new_value shall be valid.
     Effects: Substitutes elements referred by the iterator i in the range [first,last) with new_value, when the
     following corresponding conditions hold: *i == old_value, pred(*i) != false.
     Complexity: Exactly last - first applications of the corresponding predicate.
template<class InputIterator, class OutputIterator, class T>
  OutputIterator
    replace_copy(InputIterator first, InputIterator last,
                  OutputIterator result,
                  const T& old_value, const T& new_value);
<sup>267)</sup>The use of fully closed ranges is intentional.
```

5

6

7

25.2.6 Fill [alg.fill]

```
template<class ForwardIterator, class T>
  void fill(ForwardIterator first, ForwardIterator last, const T& value);
template<class OutputIterator, class Size, class T>
  void fill_n(OutputIterator first, Size n, const T& value);
```

- Requires: The expression value shall be writable to the output iterator. The type Size shall be convertible to an integral type (4.7, 12.3).
- Effects: The first algorithm assigns value through all the iterators in the range [first,last). The second algorithm assigns value through all the iterators in the range [first,first + n) if n is positive, otherwise it does nothing.
- 3 *Complexity:* Exactly last first, n, or 0 assignments, respectively.

25.2.7 Generate [alg.generate]

- Effects: The first algorithm invokes the function object gen and assigns the return value of gen through all the iterators in the range [first,last). The second algorithm invokes the function object gen and assigns the return value of gen through all the iterators in the range [first,first + n) if n is positive, otherwise it does nothing.
- 2 Requires: gen takes no arguments, Size shall be convertible to an integral type (4.7, 12.3).

3 Complexity: Exactly last - first, n, or 0 invocations of gen and assignments, respectively.

```
25.2.8 Remove
                                                                                                    [alg.remove]
   template < class ForwardIterator, class T>
     ForwardIterator remove(ForwardIterator first, ForwardIterator last,
                              const T& value);
   template < class ForwardIterator, class Predicate >
     ForwardIterator remove_if(ForwardIterator first, ForwardIterator last,
                                 Predicate pred);
         Requires: The type of *first shall satisfy the MoveAssignable requirements (Table 35).
1
         Effects: Eliminates all the elements referred to by iterator i in the range [first,last) for which the following
2
         corresponding conditions hold: *i == value, pred(*i) != false.
         Returns: The end of the resulting range.
3
         Remarks: Stable.
4
5
         Complexity: Exactly last - first applications of the corresponding predicate.
   template<class InputIterator, class OutputIterator, class T>
     OutputIterator
        remove_copy(InputIterator first, InputIterator last,
                     OutputIterator result, const T& value);
   template < class InputIterator, class OutputIterator, class Predicate >
       remove_copy_if(InputIterator first, InputIterator last,
                        OutputIterator result, Predicate pred);
         Requires: Type T is EqualityComparable (31). The ranges [first,last) and [result,result + (last -
6
         first)) shall not overlap.
         Effects: Copies all the elements referred to by the iterator i in the range [first,last) for which the following
7
         corresponding conditions do not hold: *i == value, pred(*i) != false.
         Returns: The end of the resulting range.
8
         Complexity: Exactly last - first applications of the corresponding predicate.
9
10
         Remarks: Stable.
   25.2.9 Unique
                                                                                                    [alg.unique]
   template<class ForwardIterator>
     ForwardIterator unique(ForwardIterator first, ForwardIterator last);
   template<class ForwardIterator, class BinaryPredicate>
```

```
ForwardIterator unique(ForwardIterator first, ForwardIterator last, BinaryPredicate pred);
```

- Effects: For a nonempty range, eliminates all but the first element from every consecutive group of equivalent elements referred to by the iterator i in the range [first + 1,last) for which the following conditions hold: *(i 1) == *i or pred(*(i 1), *i) != false.
- 2 Requires: The comparison function shall be an equivalence relation. The type of *first shall satisfy the MoveAssignable requirements (Table 35).
- 3 *Returns:* The end of the resulting range.
- 4 *Complexity:* For nonempty ranges, exactly (last first) 1 applications of the corresponding predicate.

template < class BidirectionalIterator, class OutputIterator>

- Requires: The ranges [first,last) and [result,result+(last-first)) shall not overlap. The expression *result = *first shall be valid. If neither InputIterator nor OutputIterator meets the requirements of forward iterator then the value type of InputIterator shall be CopyConstructible (34) and CopyAssignable (table 36). Otherwise CopyConstructible is not required.
- Effects: Copies only the first element from every consecutive group of equal elements referred to by the iterator i in the range [first,last) for which the following corresponding conditions hold: *i == *(i 1) or pred(*i, *(i 1)) != false.
- 7 Returns: The end of the resulting range.

OutputIterator

8 *Complexity:* For nonempty ranges, exactly last - first - 1 applications of the corresponding predicate.

25.2.10 Reverse [alg.reverse]

```
template<class BidirectionalIterator>
    void reverse(BidirectionalIterator first, BidirectionalIterator last);

Effects: For each non-negative integer i <= (last - first)/2, applies iter_swap to all pairs of iterators first + i, (last - i) - 1.

Requires: The type of *first shall satisfy the Swappable requirements (37).

Complexity: Exactly (last - first)/2 swaps.</pre>
```

```
reverse_copy(BidirectionalIterator first,
                    BidirectionalIterator last, OutputIterator result);
        Effects: Copies the range [first,last) to the range [result,result+(last-first)) such that for any non-
4
        negative integer i < (last - first) the following assignment takes place: *(result + (last - first)
        - i) = *(first + i).
5
        Requires: The ranges [first,last) and [result,result+(last-first)) shall not overlap.
        Returns: result + (last - first).
6
7
        Complexity: Exactly last - first assignments.
   25.2.11 Rotate
                                                                                                  [alg.rotate]
   template<class ForwardIterator>
     ForwardIterator rotate(ForwardIterator first, ForwardIterator middle,
                 ForwardIterator last);
        Effects: For each non-negative integer i < (last - first), places the element from the position first + i
        into position first + (i + (last - middle)) % (last - first).
2
        Returns: first + (last - middle).
3
        Remarks: This is a left rotate.
        Requires: [first,middle) and [middle,last) shall be valid ranges. The type of *first shall satisfy the
4
        Swappable requirements (37), the MoveConstructible requirements (Table 33), and the MoveAssignable re-
        quirements (Table 35).
5
        Complexity: At most last - first swaps.
   template < class ForwardIterator, class OutputIterator >
     OutputIterator
       rotate_copy(ForwardIterator first, ForwardIterator middle,
                   ForwardIterator last, OutputIterator result);
6
        Effects: Copies the range [first,last) to the range [result,result + (last - first)) such that for each
        non-negative integer i < (last - first) the following assignment takes place: *(result + i) = *(first
        + (i + (middle - first)) % (last - first)).
        Returns: result + (last - first).
7
        Requires: The ranges [first,last) and [result,result + (last - first)) shall not overlap.
8
9
        Complexity: Exactly last - first assignments.
   25.2.12 Random shuffle
                                                                                         [alg.random.shuffle]
   template<class RandomAccessIterator>
     void random_shuffle(RandomAccessIterator first,
                         RandomAccessIterator last);
```

- Effects: Permutes the elements in the range [first,last) such that each possible permutation of those elements has equal probability of appearance.
- Requires: The type of *first shall satisfy the Swappable requirements (Table 37). The random number generating function object rand shall have a return type that is convertible to iterator_traits<RandomAccessIterator>::different type, and the call rand(n) shall return a randomly chosen value in the interval [0,n), for n > 0 of type iterator_traits<RandomAccessIterator>::difference_type. The function object g shall meet the requirements of uniform random number generator (26.4.1.2).
- 3 Complexity: Exactly (last first) 1 swaps.
- 4 *Remarks:* To the extent that the implementation of these functions makes use of random numbers, the implementation shall use the following sources of randomness:

The underlying source of random numbers for the first form of the function is implementation-defined. An implementation may use the rand function from the standard C library.

In the second form of the function, the function object rand shall serve as the implementation's source of randomness.

In the third form of the function, the object g shall serve as the implementation's source of randomness.

25.2.13 Partitions [alg.partitions]

- Effects: Places all the elements in the range [first,last) that satisfy pred before all the elements that do not satisfy it.
- 2 Returns: An iterator i such that for any iterator j in the range [first,i) pred(*j) != false, and for any iterator k in the range [i,last), pred(*k) == false.
- 3 Requires: The type of *first shall satisfy the Swappable requirements (37).
- 4 *Complexity:* At most (last first)/2 swaps. Exactly last first applications of the predicate are done.

template<class BidirectionalIterator, class Predicate>
BidirectionalIterator

```
stable_partition(BidirectionalIterator first,
                 BidirectionalIterator last, Predicate pred);
```

- Effects: Places all the elements in the range [first,last) that satisfy pred before all the elements that do not 5 satisfy it.
- Returns: An iterator i such that for any iterator j in the range [first,i), pred(*j) != false, and for any 6 iterator k in the range [i,last), pred(*k) == false. The relative order of the elements in both groups is preserved.
- Requires: The type of *first shall satisfy the Swappable requirements (37), the MoveConstructible require-7 ments (Table 33), and the the MoveAssignable requirements (Table 35).
- 8 Complexity: At most (last - first) * log(last - first) swaps, but only linear number of swaps if there is enough extra memory. Exactly last - first applications of the predicate.

25.3 Sorting and related operations

[alg.sorting]

- 1 All the operations in 25.3 have two versions: one that takes a function object of type Compare and one that uses an operator<.
- 2 Compare is used as a function object which returns true if the first argument is less than the second, and false otherwise. Compare comp is used throughout for algorithms assuming an ordering relation. It is assumed that comp will not apply any non-constant function through the dereferenced iterator.
- For all algorithms that take Compare, there is a version that uses operator< instead. That is, comp(*i, *j) != false defaults to *i < *j != false. For algorithms other than those described in 25.3.3 to work correctly, comp has to induce a strict weak ordering on the values.
- The term *strict* refers to the requirement of an irreflexive relation (!comp(x, x) for all x), and the term *weak* to requirements that are not as strong as those for a total ordering, but stronger than those for a partial ordering. If we define equiv(a, b) as !comp(a, b) && !comp(b, a), then the requirements are that comp and equiv both be transitive relations:
 - comp(a, b) && comp(b, c) implies comp(a, c)
 - equiv(a, b) && equiv(b, c) implies equiv(a, c) [Note: Under these conditions, it can be shown that
 - equiv is an equivalence relation
 - comp induces a well-defined relation on the equivalence classes determined by equiv
 - The induced relation is a strict total ordering. end note]
- 5 A sequence is sorted with respect to a comparator comp if for any iterator i pointing to the sequence and any nonnegative integer n such that i + n is a valid iterator pointing to an element of the sequence, comp(*(i + n), *i) == false.
- 6 A sequence [start,finish) is partitioned with respect to an expression f(e) if there exists an integer n such that for all 0 <= i < distance(start, finish), f(*(start + i)) is true if and only if i < n.
- 7 In the descriptions of the functions that deal with ordering relationships we frequently use a notion of equivalence to describe concepts such as stability. The equivalence to which we refer is not necessarily an operator==, but an

3

1

2

3

4

equivalence relation induced by the strict weak ordering. That is, two elements a and b are considered equivalent if and only if ! (a < b) & (b < a).

```
25.3.1 Sorting
                                                                                                    [alg.sort]
25.3.1.1 sort
                                                                                                        [sort]
template<class RandomAccessIterator>
  void sort(RandomAccessIterator first, RandomAccessIterator last);
template < class Random AccessIterator, class Compare >
  void sort(RandomAccessIterator first, RandomAccessIterator last,
             Compare comp);
     Effects: Sorts the elements in the range [first,last).
     Requires: The type of *first shall satisfy the Swappable requirements (37), the MoveConstructible require-
     ments (Table 33), and the the MoveAssignable requirements (Table 35).
     Complexity: Approximately N \log(N) (where N == last - first) comparisons on the average. <sup>268)</sup>
                                                                                                 [stable.sort]
25.3.1.2 stable_sort
template<class RandomAccessIterator>
  void stable_sort(RandomAccessIterator first, RandomAccessIterator last);
template<class RandomAccessIterator, class Compare>
  void stable_sort(RandomAccessIterator first, RandomAccessIterator last,
                    Compare comp);
     Effects: Sorts the elements in the range [first,last).
     Requires: The type of *first shall satisfy the Swappable requirements (37), the MoveConstructible require-
     ments (Table 33), and the the MoveAssignable requirements (Table 35).
     Complexity: It does at most N\log^2(N) (where N == last - first) comparisons; if enough extra memory is
     available, it is N \log(N).
     Remarks: Stable.
25.3.1.3 partial_sort
                                                                                                 [partial.sort]
template < class Random AccessIterator >
  void partial_sort(RandomAccessIterator first,
                     RandomAccessIterator middle,
                     RandomAccessIterator last);
template < class Random AccessIterator, class Compare >
```

²⁶⁸⁾ If the worst case behavior is important stable_sort() (25.3.1.2) or partial_sort() (25.3.1.3) should be used.

3

1

2

3

4

```
void partial_sort(RandomAccessIterator first,
                    RandomAccessIterator middle,
                    RandomAccessIterator last,
                    Compare comp);
     Effects: Places the first middle - first sorted elements from the range [first,last) into the range [first,
     middle). The rest of the elements in the range [middle,last) are placed in an unspecified order.
     Requires: The type of *first shall satisfy the Swappable requirements (37), the MoveConstructible require-
     ments (Table 33), and the the MoveAssignable requirements (Table 35).
     Complexity: It takes approximately (last - first) * log(middle - first) comparisons.
25.3.1.4 partial_sort_copy
                                                                                        [partial.sort.copy]
template < class InputIterator, class RandomAccessIterator>
  {\tt RandomAccessIterator}
    partial_sort_copy(InputIterator first, InputIterator last,
                      RandomAccessIterator result_first,
                      RandomAccessIterator result_last);
template < class InputIterator, class RandomAccessIterator,
         class Compare>
  RandomAccessIterator
    partial_sort_copy(InputIterator first, InputIterator last,
                      RandomAccessIterator result_first,
                       RandomAccessIterator result_last,
                       Compare comp);
     Effects: Places the first min(last - first, result_last - result_first) sorted elements into the range
     [result_first,result_first + min(last - first, result_last - result_first)).
     Returns: The smaller of: result_last or result_first + (last - first).
     Requires: The type of *result_first shall satisfy the Swappable requirements (37), the MoveConstructible
     requirements (Table 33), and the MoveAssignable requirements (Table 35).
     Complexity: Approximately (last - first) * log(min(last - first, result_last - result_first))
     comparisons.
25.3.1.5 is_sorted
                                                                                                [is.sorted]
template<class ForwardIterator>
  bool is_sorted(ForwardIterator first, ForwardIterator last);
     Returns: is_sorted_until(first, last) == last
template < class ForwardIterator, class Compare >
  bool is_sorted(ForwardIterator first, ForwardIterator last,
    Compare comp);
```

25.3.2 Nth element [alg.nth.element]

- After nth_element the element in the position pointed to by nth is the element that would be in that position if the whole range were sorted. Also for any iterator i in the range [first,nth) and any iterator j in the range [nth,last) it holds that: !(*i > *j) or comp(*j, *i) == false.
- 2 Requires: The type of *first shall satisfy the Swappable requirements (37), the MoveConstructible requirements (Table 33), and the the MoveAssignable requirements (Table 35).
- 3 *Complexity:* Linear on average.

25.3.3 Binary search [alg.binary.search]

All of the algorithms in this section are versions of binary search and assume that the sequence being searched is partitioned with respect to an expression formed by binding the search key to an argument of the implied or explicit comparison function. They work on non-random access iterators minimizing the number of comparisons, which will be logarithmic for all types of iterators. They are especially appropriate for random access iterators, because these algorithms do a logarithmic number of steps through the data structure. For non-random access iterators they execute a linear number of steps.

25.3.3.1 lower_bound [lower.bound]

3

1

2

3

```
lower_bound(ForwardIterator first, ForwardIterator last,
                 const T& value, Compare comp);
     Requires: The elements e of [first,last) shall be partitioned with respect to the expression e < value or
     comp(e, value).
     Returns: The furthermost iterator i in the range [first,last] such that for any iterator j in the range [first,
     i) the following corresponding conditions hold: *j < value or comp(*j, value) != false.
     Complexity: At most \log_2(last - first) + \mathcal{O}(1) comparisons.
25.3.3.2 upper_bound
                                                                                               [upper.bound]
template<class ForwardIterator, class T>
  ForwardIterator
    upper_bound(ForwardIterator first, ForwardIterator last,
                 const T& value);
template<class ForwardIterator, class T, class Compare>
  ForwardIterator
    upper_bound(ForwardIterator first, ForwardIterator last,
                 const T& value, Compare comp);
     Requires: The elements e of [first,last) shall be partitioned with respect to the expression ! (value < e) or
      !comp(value, e).
     Returns: The furthermost iterator i in the range [first,last] such that for any iterator j in the range [first,
     i) the following corresponding conditions hold: !(value < *j) or comp(value, *j) == false.
     Complexity: At most \log_2(last - first) + \mathcal{O}(1) comparisons.
25.3.3.3 equal_range
                                                                                                [equal.range]
template<class ForwardIterator, class T>
  pair<ForwardIterator, ForwardIterator>
    equal_range(ForwardIterator first,
                 ForwardIterator last, const T& value);
```

Requires: The elements e of [first,last) shall be partitioned with respect to the expressions e < value and 1 !(value < e) or comp(e, value) and !comp(value, e). Also, for all elements e of [first, last), e < value shall imply !(value < e) or comp(e, value) shall imply !comp(value, e).</pre>

template<class ForwardIterator, class T, class Compare>

ForwardIterator last, const T& value,

pair<ForwardIterator, ForwardIterator> equal_range(ForwardIterator first,

Compare comp);

Returns: 2

3

1

```
make_pair(lower_bound(first, last, value),
                 upper_bound(first, last, value))
     or
       make_pair(lower_bound(first, last, value, comp),
                  upper_bound(first, last, value, comp))
     Complexity: At most 2*\log_2(last - first) + \mathcal{O}(1) comparisons.
                                                                                           [binary.search]
25.3.3.4 binary_search
template<class ForwardIterator, class T>
 bool binary_search(ForwardIterator first, ForwardIterator last,
                     const T& value);
template<class ForwardIterator, class T, class Compare>
  bool binary_search(ForwardIterator first, ForwardIterator last,
                     const T& value, Compare comp);
     Requires: The elements e of [first,last) are partitioned with respect to the expressions e < value and
     !(value < e) or comp(e, value) and !comp(value, e). Also, for all elements e of [first, last), e
     < value implies !(value < e) or comp(e, value) implies !comp(value, e).</pre>
     Returns: true if there is an iterator i in the range [first,last) that satisfies the corresponding conditions:
     !(*i < value) && !(value < *i) or comp(*i, value) == false && comp(value, *i) == false.
     Complexity: At most log(last - first) + 2 comparisons.
25.3.4 Merge
                                                                                              [alg.merge]
template<class InputIterator1, class InputIterator2,</pre>
         class OutputIterator>
  OutputIterator
    merge(InputIterator1 first1, InputIterator1 last1,
          InputIterator2 first2, InputIterator2 last2,
          OutputIterator result);
template < class InputIterator1, class InputIterator2,
         class OutputIterator, class Compare>
  OutputIterator
    merge(InputIterator1 first1, InputIterator1 last1,
          InputIterator2 first2, InputIterator2 last2,
          OutputIterator result, Compare comp);
     Effects: Merges two sorted ranges [first1,last1) and [first2,last2) into the range [result,result +
```

(last1 - first1) + (last2 - first2)).

- The resulting range shall not overlap with either of the original ranges. The list will be sorted in non-decreasing order according to the ordering defined by comp; that is, for every iterator i in [first,last) other than first, the condition *i < *(i 1) or comp(*i, *(i 1)) will be false.
- 3 Returns: result + (last1 first1) + (last2 first2).
- 4 Complexity: At most (last1 first1) + (last2 first2) 1 comparisons.
- 5 Remarks: Stable.

- 6 Effects: Merges two sorted consecutive ranges [first,middle) and [middle,last), putting the result of the merge into the range [first,last). The resulting range will be in non-decreasing order; that is, for every iterator i in [first,last) other than first, the condition *i < *(i 1) or, respectively, comp(*i, *(i 1)) will be false.
- 7 Requires: The type of *first shall satisfy the Swappable requirements (37), the MoveConstructible requirements (Table 33), and the the MoveAssignable requirements (Table 35).
- 8 *Complexity:* When enough additional memory is available, (last first) 1 comparisons. If no additional memory is available, an algorithm with complexity $N \log(N)$ (where N is equal to last first) may be used.
- 9 Remarks: Stable.

25.3.5 Set operations on sorted structures

[alg.set.operations]

This section defines all the basic set operations on sorted structures. They also work with multisets (23.3.4) containing multiple copies of equivalent elements. The semantics of the set operations are generalized to multisets in a standard way by defining set_union() to contain the maximum number of occurrences of every element, set_intersection() to contain the minimum, and so on.

25.3.5.1 includes [includes]

- 1 Returns: true if every element in the range [first2,last2) is contained in the range [first1,last1). Returns false otherwise.
- 2 Complexity: At most 2 * ((last1 first1) + (last2 first2)) 1 comparisons.

25.3.5.2 set_union [set.union]

- *Effects:* Constructs a sorted union of the elements from the two ranges; that is, the set of elements that are present in one or both of the ranges.
- 2 Requires: The resulting range shall not overlap with either of the original ranges.
- 3 *Returns:* The end of the constructed range.
- 4 Complexity: At most 2 * ((last1 first1) + (last2 first2)) 1 comparisons.
- *Remarks:* If [first1,last1) contains m elements that are equivalent to each other and [first2,last2) contains n elements that are equivalent to them, then all m elements from the first range shall be copied to the output range, in order, and then $\max(n-m,0)$ elements from the second range shall be copied to the output range, in order.

25.3.5.3 set_intersection

[set.intersection]

- Effects: Constructs a sorted intersection of the elements from the two ranges; that is, the set of elements that are 1 present in both of the ranges.
- *Requires:* The resulting range shall not overlap with either of the original ranges. 2
- Returns: The end of the constructed range. 3
- Complexity: At most 2 * ((last1 first1) + (last2 first2)) 1 comparisons. 4
- Remarks: If [first1,last1) contains m elements that are equivalent to each other and [first2,last2) con-5 tains n elements that are equivalent to them, the first $\min(m,n)$ elements shall be copied from the first range to the output range, in order.

25.3.5.4 set_difference

[set.difference]

```
template < class InputIterator1, class InputIterator2,
         class OutputIterator>
  OutputIterator
    set_difference(InputIterator1 first1, InputIterator1 last1,
                   InputIterator2 first2, InputIterator2 last2,
                   OutputIterator result);
template < class InputIterator1, class InputIterator2,
         class OutputIterator, class Compare>
  OutputIterator
    set_difference(InputIterator1 first1, InputIterator1 last1,
                   InputIterator2 first2, InputIterator2 last2,
                   OutputIterator result, Compare comp);
```

- Effects: Copies the elements of the range [first1,last1) which are not present in the range [first2,last2) 1 to the range beginning at result. The elements in the constructed range are sorted.
- *Requires:* The resulting range shall not overlap with either of the original ranges. 2
- 3 Returns: The end of the constructed range.
- Complexity: At most 2 * ((last1 first1) + (last2 first2)) 1 comparisons. 4
- Remarks: If [first1,last1) contains m elements that are equivalent to each other and [first2,last2) con-5 tains n elements that are equivalent to them, the last $\max(m-n,0)$ elements from [first1,last1) shall be copied to the output range.

25.3.5.5 set_symmetric_difference

[set.symmetric.difference]

```
template < class InputIterator1, class InputIterator2,
         class OutputIterator>
  OutputIterator
    set_symmetric_difference(InputIterator1 first1, InputIterator1 last1,
                             InputIterator2 first2, InputIterator2 last2,
                             OutputIterator result);
```

- Effects: Copies the elements of the range [first1,last1) which are not present in the range [first2,last2), and the elements of the range [first2,last2) which are not present in the range [first1,last1) to the range beginning at result. The elements in the constructed range are sorted.
- 2 Requires: The resulting range shall not overlap with either of the original ranges.
- 3 *Returns:* The end of the constructed range.
- 4 Complexity: At most 2 * ((last1 first1) + (last2 first2)) 1 comparisons.
- *Remarks:* If [first1,last1) contains m elements that are equivalent to each other and [first2,last2) contains n elements that are equivalent to them, then |m-n| of those elements shall be copied to the output range: the last m-n of these elements from [first1,last1) if m>n, and the last n-m of these elements from [first2,last2) if m< n.

25.3.6 Heap operations

[alg.heap.operations]

- 1 A *heap* is a particular organization of elements in a range between two random access iterators [a,b). Its two key properties are:
 - (1) There is no element greater than *a in the range and
 - (2) *a may be removed by pop_heap(), or a new element added by push_heap(), in $\mathcal{O}(\log(N))$ time.
- 2 These properties make heaps useful as priority queues.
- 3 make_heap() converts a range into a heap and sort_heap() turns a heap into a sorted sequence.

```
25.3.6.1 push_heap [push.heap]
```

- 1 Effects: Places the value in the location last 1 into the resulting heap [first,last).
- 2 Requires: The range [first,last 1) shall be a valid heap. The type of *first shall satisfy the MoveConstructible requirements (Table 33) and the the MoveAssignable requirements (Table 35).
- 3 Complexity: At most log(last first) comparisons.

1

2

3

1

2

3

1

2

3

```
25.3.6.2 pop_heap
                                                                                                 [pop.heap]
template<class RandomAccessIterator>
  void pop_heap(RandomAccessIterator first, RandomAccessIterator last);
template < class Random Access Iterator, class Compare >
  void pop_heap(RandomAccessIterator first, RandomAccessIterator last,
                Compare comp);
     Effects: Swaps the value in the location first with the value in the location last - 1 and makes [first,last
     - 1) into a heap.
     Requires: The range [first,last) shall be a valid heap. The type of *first shall satisfy the Swappable
     requirements (37), the MoveConstructible requirements (Table 33), and the the MoveAssignable requirements
     (Table 35).
     Complexity: At most 2 * log(last - first) comparisons.
25.3.6.3 make_heap
                                                                                               [make.heap]
template<class RandomAccessIterator>
  void make_heap(RandomAccessIterator first, RandomAccessIterator last);
template<class RandomAccessIterator, class Compare>
  void make_heap(RandomAccessIterator first, RandomAccessIterator last,
                 Compare comp);
     Effects: Constructs a heap out of the range [first,last).
     Requires: The type of *first shall satisfy the MoveConstructible requirements (Table 33) and the the MoveAssignable
     requirements (Table 35).
     Complexity: At most 3 * (last - first) comparisons.
                                                                                                [sort.heap]
25.3.6.4 sort_heap
template<class RandomAccessIterator>
  void sort_heap(RandomAccessIterator first, RandomAccessIterator last);
template < class Random AccessIterator, class Compare >
  void sort_heap(RandomAccessIterator first, RandomAccessIterator last,
                 Compare comp);
     Effects: Sorts elements in the heap [first,last).
     Requires: The range [first,last) shall be a valid heap. The type of *first shall satisfy the Swappable
     requirements (37), the MoveConstructible requirements (Table 33), and the the MoveAssignable requirements
     (Table 35).
     Complexity: At most N \log(N) comparisons (where N == last - first).
```

```
25.3.6.5 is_heap
                                                                                                      [is.heap]
     template<class RandomAccessIterator>
       bool is_heap(RandomAccessIterator first, RandomAccessiterator last);
        Returns: is_heap_until(first, last) == last
1
     template < class Random Access Iterator, class Compare >
       bool is_heap(RandomAccessIterator first, RandomAccessiterator last, Compare comp);
2
        Returns: is_heap_until(first, last, comp) == last
     template<class RandomAccessIterator>
       RandomAccessIterator is_heap_until(RandomAccessIterator first, RandomAccessiterator last);
     template < class Random AccessIterator, class Compare >
       RandomAccessIterator is_heap_until(RandomAccessIterator first, RandomAccessiterator last,
         Compare comp);
3
        Returns: If distance(first, last) < 2, returns last. Otherwise, returns the last iterator i in [first, last
        ] for which the range [first,i) is a heap.
        Complexity: Linear.
4
   25.3.7 Minimum and maximum
                                                                                                 [alg.min.max]
   template<class T> const T% min(const T% a, const T% b);
   template < class T, class Compare >
     const T& min(const T& a, const T& b, Compare comp);
        Requires: Type T is LessThanComparable (32).
1
2
        Returns: The smaller value.
        Remarks: Returns the first argument when the arguments are equivalent.
3
   template<class T> const T% min(const T% a, const T% b, const T% c);
   template<class T, class... Args>
     const T& min(const T& a, const Args&... args);
        Requires: T is LessThanComparable, and all types forming Args... are the same as T.
4
5
        Returns: The smallest value in the set of all the arguments.
        Remarks: Returns the leftmost argument when several arguments are equivalent to the smallest. Returns a if
6
        sizeof...(Args) is 0.
   template<class T, class U, class... Args>
     const T& min(const T& a, const U& b, const Args&... args);
        Requires: The types of all the arguments except the last one are the same as T. The last argument is a binary
7
        predicate over T.
```

template<class T, class... Args>

```
Returns: The first element in a partial ordering of all the arguments except the last one, where the ordering is
8
          defined by the predicate.
          Remarks: Returns the leftmost argument when several arguments are equivalent to the first element in the ordering.
9
          Returns a if sizeof...(Args) is 0.
    template<class T> const T% max(const T% a, const T% b);
    template < class T, class Compare >
      const T& max(const T& a, const T& b, Compare comp);
          Requires: Type T is LessThanComparable (32).
10
          Returns: The larger value.
11
12
          Remarks: Returns the first argument when the arguments are equivalent.
    template < class T > const T& max(const T& a, const T& b, const T& c);
    template<class T, class... Args>
      const T& max(const T& a, const Args&... args);
13
          Requires: T is LessThanComparable, and all types forming Args... are the same as T.
          Returns: The largest value in the set of all the arguments.
14
          Remarks: Returns the leftmost argument when several arguments are equivalent to the largest. Returns a if
15
          sizeof...(Args) is 0.
    template<class T, class U, class... Args>
      const T& max(const T& a, const U& b, const Args&... args);
16
          Requires: The types of all the arguments except the last one are the same as T. The last argument is a binary
          predicate over T.
17
          Returns: The last element in a partial ordering of all the arguments except the last one, where the ordering is
          defined by the predicate.
          Remarks: Returns the leftmost argument when several arguments are equivalent to the first element in the ordering.
18
          Returns a if sizeof...(Args) is 0.
    template < class T > pair < const T&, const T& > minmax(const T& a, const T& b);
    template < class T, class Compare >
      pair<const T&, const T&> minmax(const T& a, const T& b, Compare comp);
19
          Requires: Type T shall be LessThanComparable (32).
          Returns: pair < const T&, const T&>(b, a) if b is smaller than a, and pair < const T&, const T&>(a,
20
          b) otherwise.
          Remarks: Returns pair < const T&, const T&> (a, b) when the arguments are equivalent.
21
22
          Complexity: Exactly one comparison.
```

template<class T> pair<const T&, const T&> minmax(const T& a, const T& b, const T& c);

pair<const T&, const T&> minmax(const T& a, const Args&... args);

- 23 Requires: T is LessThanComparable, and all types forming Args... are the same as T.
- 24 Returns: pair<const T&, const T&>(x, y) where x is the first element and y is the last element in a partial ordering of all the arguments.
- Remarks: x is the leftmost argument when several arguments are equivalent to the smallest. y is the rightmost argument when several arguments are equivalent to the largest. Returns pair<const T&, const T&>(a, a) if sizeof...(Args) is 0.
- 26 Complexity: At most (3/2) sizeof...(Args) applications of the corresponding predicate.

```
template<class T, class U, class... Args>
   pair<const T&, const T&> minmax(const T& a, const U& b, const Args&... args);
```

- 27 <u>Requires:</u> The types of all the arguments except the last one are the same as T. The last argument is a binary predicate over T.
- Returns: pair < const T&, const T&>(x, y) where x is the first element and y is the last element in a partial ordering of all the arguments except the last one, where the ordering is defined by the predicate.
- 29 Remarks: x is the leftmost argument when several arguments would order equivalent as first in the ordering. y is the rightmost argument when several arguments would order equivalent as last in the ordering. Returns pair<const T&, const T&>(a, a) if sizeof...(Args) is 0.
- 30 Complexity: At most (3/2) sizeof...(Args) applications of the corresponding predicate.

```
template<class ForwardIterator>
```

ForwardIterator min_element(ForwardIterator first, ForwardIterator last);

template<class ForwardIterator, class Compare>

ForwardIterator min_element(ForwardIterator first, ForwardIterator last, Compare comp);

- Returns: The first iterator i in the range [first,last) such that for any iterator j in the range [first,last) the following corresponding conditions hold: !(*j < *i) or comp(*j, *i) == false. Returns last if first == last.
- 32 *Complexity:* Exactly max((last first) 1, 0) applications of the corresponding comparisons.

template<class ForwardIterator>

ForwardIterator max_element(ForwardIterator first, ForwardIterator last); template<class ForwardIterator, class Compare>

- Returns: The first iterator i in the range [first,last) such that for any iterator j in the range [first,last) the following corresponding conditions hold: !(*i < *j) or comp(*i, *j) == false. Returns last if first == last.
- 34 *Complexity:* Exactly max((last first) 1, 0) applications of the corresponding comparisons.

template<class ForwardIterator>
pair<ForwardIterator, ForwardIterator>

```
minmax_element(ForwardIterator first, ForwardIterator last);
template < class Forward Iterator, class Compare >
 pair<ForwardIterator, ForwardIterator>
    minmax_element(ForwardIterator first, ForwardIterator last, Compare comp);
     Returns: make_pair(m, M), where m is min_element(first, last) or min_element(first, last, comp)
     and Mismax_element(first, last) or max_element(first, last, comp).
     Complexity: At most max(2 * (last - first) - 2, 0) applications of the corresponding comparisons.
```

25.3.8 Lexicographical comparison

35

36

1

[alg.lex.comparison]

```
template<class InputIterator1, class InputIterator2>
 bool
    lexicographical_compare(InputIterator1 first1, InputIterator1 last1,
                            InputIterator2 first2, InputIterator2 last2);
template < class InputIterator1, class InputIterator2, class Compare >
  bool
    lexicographical_compare(InputIterator1 first1, InputIterator1 last1,
                            InputIterator2 first2, InputIterator2 last2,
                            Compare comp);
```

Returns: true if the sequence of elements defined by the range [first1,last1) is lexicographically less than the sequence of elements defined by the range [first2,last2).

Returns false otherwise.

- 2 Complexity: At most 2*min((last1 - first1), (last2 - first2)) applications of the corresponding comparison.
- Remarks: If two sequences have the same number of elements and their corresponding elements are equivalent, 3 then neither sequence is lexicographically less than the other. If one sequence is a prefix of the other, then the shorter sequence is lexicographically less than the longer sequence. Otherwise, the lexicographical comparison of the sequences yields the same result as the comparison of the first corresponding pair of elements that are not equivalent.

```
for ( ; first1 != last1 && first2 != last2 ; ++first1, ++first2) {
  if (*first1 < *first2) return true;</pre>
  if (*first2 < *first1) return false;</pre>
return first1 == last1 && first2 != last2;
```

25.3.9 Permutation generators

[alg.permutation.generators]

```
template<class BidirectionalIterator>
 bool next_permutation(BidirectionalIterator first,
                        BidirectionalIterator last);
```

1

Effects: Takes a sequence defined by the range [first,last) and transforms it into the next permutation. The next permutation is found by assuming that the set of all permutations is lexicographically sorted with respect to operator< or comp. If such a permutation exists, it returns true. Otherwise, it transforms the sequence into the smallest permutation, that is, the ascendingly sorted one, and returns false.

- 2 *Requires*: The type of *first shall satisfy the Swappable requirements (37).
- 3 Complexity: At most (last first)/2 swaps.

- 4 *Effects:* Takes a sequence defined by the range [first,last) and transforms it into the previous permutation. The previous permutation is found by assuming that the set of all permutations is lexicographically sorted with respect to operator< or comp.
- *Returns:* true if such a permutation exists. Otherwise, it transforms the sequence into the largest permutation, that is, the descendingly sorted one, and returns false.
- 6 Requires: The type of *first shall satisfy the Swappable requirements (37).
- 7 Complexity: At most (last first)/2 swaps.

25.4 C library algorithms

[alg.c.library]

Header <cstdlib> (partial, Table 105).

Table 105: Header <cstdlib> synopsis

Type	Name(s)	
Type:	size_t	
Functions :	bsearch	qsort

- The contents are the same as the Standard C library header <stdlib.h> with the following exceptions:
- 3 The function signature:

```
bsearch(const void *, const void *, size_t, size_t,
int (*)(const void *, const void *));
```

is replaced by the two declarations:

```
extern "C" void *bsearch(const void *key, const void *base,
                         size_t nmemb, size_t size,
                         int (*compar)(const void *, const void *));
extern "C++" void *bsearch(const void *key, const void *base,
                           size_t nmemb, size_t size,
                           int (*compar)(const void *, const void *));
```

both of which have the same behavior as the original declaration.

The function signature:

```
qsort(void *, size_t, size_t,
    int (*)(const void *, const void *));
is replaced by the two declarations:
  extern "C" void qsort(void* base, size_t nmemb, size_t size,
                        int (*compar)(const void*, const void*));
 extern "C++" void qsort(void* base, size_t nmemb, size_t size,
                          int (*compar)(const void*, const void*));
```

both of which have the same behavior as the original declaration. The behavior is undefined unless the objects in the array pointed to by base are of trivial type.

[Note: Because the function argument compar() may throw an exception, bsearch() and qsort() are allowed to propagate the exception (17.4.4.8). — end note]

SEE ALSO: ISO C subclause 7.10.5.

Chapter 26 Numerics library

[numerics]

- 1 This clause describes components that C++ programs may use to perform seminumerical operations.
- The following subclauses describe components for complex number types, random number generation, numeric (*n*-at-a-time) arrays, generalized numeric algorithms, and facilities included from the ISO C library, as summarized in Table 106.

Table 106: Numerics library summary

Subclause	Header(s)
26.1 Requirements	
26.3 Complex Numbers	<complex></complex>
26.4 Random number generation	<random></random>
26.5 Numeric arrays	<valarray></valarray>
26.6 Generalized numeric operations	<numeric></numeric>
26.7 C library	<cmath></cmath>
	<ctgmath></ctgmath>
	<tgmath.h></tgmath.h>
	<cstdlib></cstdlib>

26.1 Numeric type requirements

[numeric.requirements]

- The complex and valarray components are parameterized by the type of information they contain and manipulate. A C++ program shall instantiate these components only with a type T that satisfies the following requirements:²⁶⁹
 - T is not an abstract class (it has no pure virtual member functions);
 - T is not a reference type;
 - T is not cv-qualified;
 - If T is a class, it has a public default constructor;
 - If T is a class, it has a public copy constructor with the signature T::T(const T&)
 - If T is a class, it has a public destructor;
 - If T is a class, it has a public assignment operator whose signature is either T& T::operator=(const T&) or T& T::operator=(T)

²⁶⁹⁾ In other words, value types. These include arithmetic types, pointers, the library class complex, and instantiations of valarray for value types.

— If T is a class, its assignment operator, copy and default constructors, and destructor shall correspond to each other in the following sense: Initialization of raw storage using the default constructor, followed by assignment, is semantically equivalent to initialization of raw storage using the copy constructor. Destruction of an object, followed by initialization of its raw storage using the copy constructor, is semantically equivalent to assignment to the original object.

[*Note:* This rule states that there shall not be any subtle differences in the semantics of initialization versus assignment. This gives an implementation considerable flexibility in how arrays are initialized.

[Example: An implementation is allowed to initialize a valarray by allocating storage using the new operator (which implies a call to the default constructor for each element) and then assigning each element its value. Or the implementation can allocate raw storage and use the copy constructor to initialize each element. — end example]

If the distinction between initialization and assignment is important for a class, or if it fails to satisfy any of the other conditions listed above, the programmer should use vector (23.2.6) instead of valarray for that class; — end note

- If T is a class, it does not overload unary operator&.
- 2 If any operation on T throws an exception the effects are undefined.
- In addition, many member and related functions of valarray<T> can be successfully instantiated and will exhibit well-defined behavior if and only if T satisfies additional requirements specified for each such member or related function.
- 4 [Example: It is valid to instantiate valarray<complex>, but operator>() will not be successfully instantiated for valarray<complex> operands, since complex does not have any ordering operators. end example]

26.2 The floating-point environment

[cfenv]

26.2.1 Header <cfenv> synopsis

[cfenv.syn]

```
namespace std {
  // types
 typedef object type fenv_t;
  typedef integer type fexcept_t;
  // functions
  int feclearexcept(int except);
  int fegetexceptflag(fexcept_t *pflag, int except);
 int feraiseexcept(int except);
  int fesetexceptflag(const fexcept_t *pflag, int except);
  int fetestexcept(int except);
  int fegetround(void);
  int fesetround(int mode);
  int fegetenv(fenv_t *penv);
 int feholdexcept(fenv_t *penv);
 int fesetenv(const fenv_t *penv);
  int feupdateenv(const fenv_t *penv);
```

The header also defines the macros:

```
FE_ALL_EXCEPT
FE_DIVBYZERO
FE_INEXACT
FE_INVALID
FE_OVERFLOW
FE_UNDERFLOW
FE_DOWNWARD
FE_TONEAREST
FE_TOWARDZERO
FE_UPWARD
FE_DFL_ENV
```

2 The header defines all functions, types, and macros the same as C99 subclause 7.6.

26.2.2 Header <fenv.h> [fenv]

The header behaves as if it includes the header <cfenv>, and provides sufficient *using* declarations to declare in the global namespace all function and type names declared or defined in the header <cfenv>.

26.3 Complex numbers

[complex.numbers]

- The header <complex> defines a class template, and numerous functions for representing and manipulating complex numbers.
- The effect of instantiating the template complex for any type other than float, double, or long double is unspecified. The specializations complex<float>, complex<double>, and complex<long double> are literal types (3.9).
- 3 If the result of a function is not mathematically defined or not in the range of representable values for its type, the behavior is undefined.

26.3.1 Header <complex> synopsis

[complex.synopsis]

```
namespace std {
  template<class T> class complex;
  template<> class complex<float>;
  template<> class complex<double>;
  template<> class complex<long double>;

// 26.3.6 operators:
  template<class T>
      complex<T> operator+(const complex<T>&, const complex<T>&);
  template<class T> complex<T> operator+(const complex<T>&, const T&);
  template<class T> complex<T> operator+(const T&, const complex<T>&);
  template<class T> complex<T> operator-(const T&, const complex<T>&);
  template<class T> complex<T> operator-(const complex<T>&, const T&);
  template<class T> complex<T> operator-(const complex<T>&, const T&);
  template<class T> complex<T> operator-(const complex<T>&, const T&);
  template<class T> complex<T> operator-(const T&, const complex<T>&);
```

```
template<class T> complex<T> operator*(
  const complex<T>&, const complex<T>&);
template<class T> complex<T> operator*(const complex<T>&, const T&);
template<class T> complex<T> operator*(const T&, const complex<T>&);
template<class T> complex<T> operator/(
  const complex<T>&, const complex<T>&);
template<class T> complex<T> operator/(const complex<T>&, const T&);
template<class T> complex<T> operator/(const T&, const complex<T>&);
template<class T> complex<T> operator+(const complex<T>&);
template<class T> complex<T> operator-(const complex<T>&);
template<class T> bool operator==(
  const complex<T>&, const complex<T>&);
template<class T> bool operator==(const complex<T>&, const T&);
template<class T> bool operator==(const T&, const complex<T>&);
template<class T> bool operator!=(const complex<T>&, const complex<T>&);
template<class T> bool operator!=(const complex<T>&, const T&);
template<class T> bool operator!=(const T&, const complex<T>&);
template < class T, class charT, class traits>
basic_istream<charT, traits>&
operator>>(basic_istream<charT, traits>&, complex<T>&);
template < class T, class charT, class traits>
basic_ostream<charT, traits>&
operator << (basic_ostream < charT, traits>&, const complex < T>&);
// 26.3.7 values:
template<class T> T real(const complex<T>&);
template<class T> T imag(const complex<T>&);
template<class T> T abs(const complex<T>&);
template<class T> T arg(const complex<T>&);
template<class T> T norm(const complex<T>&);
template<class T> complex<T> conj(const complex<T>&);
template<class T> complex<T> fabs(const complex<T>&);
template<class T> complex<T> polar(const T&, const T& = 0);
// 26.3.8 transcendentals:
template<class T> complex<T> acos(const complex<T>&);
template<class T> complex<T> asin(const complex<T>&);
template<class T> complex<T> atan(const complex<T>&);
template<class T> complex<T> acosh(const complex<T>&);
template<class T> complex<T> asinh(const complex<T>&);
```

template<class T> complex<T> atanh(const complex<T>&);

```
template<class T> complex<T> cos (const complex<T>&);
   template<class T> complex<T> cosh (const complex<T>&);
    template<class T> complex<T> exp (const complex<T>&);
    template<class T> complex<T> log (const complex<T>&);
    template<class T> complex<T> log10(const complex<T>&);
    template<class T> complex<T> pow(const complex<T>&, int);
    template<class T> complex<T> pow(const complex<T>&, const T&);
    template<class T> complex<T> pow(const complex<T>&, const complex<T>&);
    template<class T> complex<T> pow(const T&, const complex<T>&);
   template<class T> complex<T> sin (const complex<T>&);
    template<class T> complex<T> sinh (const complex<T>&);
    template<class T> complex<T> sqrt (const complex<T>&);
    template<class T> complex<T> tan (const complex<T>&);
    template<class T> complex<T> tanh (const complex<T>&);
26.3.2 Class template complex
                                                                                             [complex]
 namespace std {
    template<class T>
    class complex {
    public:
     typedef T value_type;
     complex(const T& re = T(), const T& im = T());
     complex(const complex&);
      template<class X> complex(const complex<X>&);
     T real() const;
     T imag() const;
      complex<T>& operator= (const T&);
      complex<T>& operator+=(const T&);
      complex<T>& operator-=(const T&);
      complex<T>& operator*=(const T&);
      complex<T>& operator/=(const T&);
      complex& operator=(const complex&);
      template<class X> complex<T>& operator= (const complex<X>&);
      template<class X> complex<T>& operator+=(const complex<X>&);
      template<class X> complex<T>& operator-=(const complex<X>&);
      template<class X> complex<T>& operator*=(const complex<X>&);
      template<class X> complex<T>& operator/=(const complex<X>&);
    };
```

The class complex describes an object that can store the Cartesian components, real() and imag(), of a complex number.

26.3.3 complex specializations

[complex.special]

```
namespace std {
  template<> class complex<float> {
  public:
    typedef float value_type;
    constexpr complex(float re = 0.0f, float im = 0.0f);
    explicit constexpr complex(const complex<double>&);
    explicit constexpr complex(const complex<long double>&);
    constexpr float real() const;
    constexpr float imag() const;
    complex<float>& operator= (float);
    complex<float>& operator+=(float);
    complex<float>& operator-=(float);
    complex<float>& operator*=(float);
    complex<float>& operator/=(float);
    complex<float>& operator=(const complex<float>&);
    template<class X> complex<float>& operator= (const complex<X>&);
    template<class X> complex<float>& operator+=(const complex<X>&);
    template<class X> complex<float>& operator-=(const complex<X>&);
    template<class X> complex<float>& operator*=(const complex<X>&);
    template<class X> complex<float>& operator/=(const complex<X>&);
 };
 template<> class complex<double> {
    typedef double value_type;
    constexpr complex(double re = 0.0, double im = 0.0);
    constexpr complex(const complex<float>&);
    explicit constexpr complex(const complex<long double>&);
    constexpr double real() const;
    constexpr double imag() const;
    complex<double>& operator= (double);
    complex<double>& operator+=(double);
    complex<double>& operator-=(double);
    complex<double>& operator*=(double);
    complex<double>& operator/=(double);
    complex<double>& operator=(const complex<double>&);
    template<class X> complex<double>& operator= (const complex<X>&);
```

```
template<class X> complex<double>& operator-=(const complex<X>&);
         template<class X> complex<double>& operator*=(const complex<X>&);
         template<class X> complex<double>& operator/=(const complex<X>&);
       };
       template<> class complex<long double> {
       public:
         typedef long double value_type;
         constexpr complex(long double re = 0.0L, long double im = 0.0L);
         constexpr complex(const complex<float>&);
         constexpr complex(const complex<double>&);
         constexpr long double real() const;
         constexpr long double imag() const;
         complex<long double>& operator=(const complex<long double>&);
         complex<long double>& operator= (long double);
         complex<long double>& operator+=(long double);
         complex<long double>& operator-=(long double);
         complex<long double>& operator*=(long double);
         complex<long double>& operator/=(long double);
         template<class X> complex<long double>& operator= (const complex<X>&);
         template<class X> complex<long double>& operator+=(const complex<X>&);
         template<class X> complex<long double>& operator-=(const complex<X>&);
         template<class X> complex<long double>& operator*=(const complex<X>&);
         template<class X> complex<long double>& operator/=(const complex<X>&);
       };
   26.3.4 complex member functions
                                                                                         [complex.members]
   template<class T> complex(const T& re = T(), const T& im = T());
        Effects: Constructs an object of class complex.
1
        Postcondition: real() == re && imag() == im.
2
   26.3.5 complex member operators
                                                                                      [complex.member.ops]
   template <class T> complex<T>& operator+=(const T& rhs);
        Effects: Adds the scalar value rhs to the real part of the complex value *this and stores the result in the real part
        of *this, leaving the imaginary part unchanged.
2
        Returns: *this.
   template <class T> complex<T>& operator-=(const T& rhs);
```

template<class X> complex<double>& operator+=(const complex<X>&);

```
3
         Effects: Subtracts the scalar value rhs from the real part of the complex value *this and stores the result in the
         real part of *this, leaving the imaginary part unchanged.
         Returns: *this.
    template <class T> complex<T>& operator*=(const T& rhs);
5
         Effects: Multiplies the scalar value rhs by the complex value *this and stores the result in *this.
6
         Returns: *this.
    template <class T> complex<T>& operator/=(const T& rhs);
7
         Effects: Divides the scalar value rhs into the complex value *this and stores the result in *this.
         Returns: *this.
8
    template<class T> complex<T>& operator+=(const complex<T>& rhs);
9
         Effects: Adds the complex value rhs to the complex value *this and stores the sum in *this.
10
         Returns: *this.
    template<class T> complex<T>& operator-=(const complex<T>& rhs);
         Effects: Subtracts the complex value rhs from the complex value *this and stores the difference in *this.
11
         Returns: *this.
12
    template<class T> complex<T>& operator*=(const complex<T>& rhs);
13
         Effects: Multiplies the complex value rhs by the complex value *this and stores the product in *this.
         Returns: *this.
    template<class T> complex<T>& operator/=(const complex<T>& rhs);
         Effects: Divides the complex value rhs into the complex value *this and stores the quotient in *this.
14
         Returns: *this.
15
    26.3.6 complex non-member operations
                                                                                                    [complex.ops]
    template<class T> complex<T> operator+(const complex<T>& lhs);
         Remarks: unary operator.
1
         Returns: complex<T>(lhs).
2
      template<class T>
        complex<T> operator+(const complex<T>& lhs, const complex<T>& rhs);
      template<class T> complex<T> operator+(const complex<T>& lhs, const T& rhs);
      template<class T> complex<T> operator+(const T& lhs, const complex<T>& rhs);
3
         Returns: complex<T>(lhs) += rhs.
```

```
template<class T> complex<T> operator-(const complex<T>& lhs);
         Remarks: unary operator.
4
         Returns: complex<T>(-lhs.real(),-lhs.imag()).
5
     complex<T> operator-(const complex<T>& lhs, const complex<T>& rhs);
   template<class T> complex<T> operator-(const complex<T>& lhs, const T& rhs);
   template<class T> complex<T> operator-(const T& lhs, const complex<T>& rhs);
         Returns: complex<T>(lhs) -= rhs.
6
   template<class T>
      complex<T> operator*(const complex<T>& lhs, const complex<T>& rhs);
   template<class T> complex<T> operator*(const complex<T>& lhs, const T& rhs);
   template<class T> complex<T> operator*(const T& lhs, const complex<T>& rhs);
         Returns: complex<T>(lhs) *= rhs.
   template<class T>
      complex<T> operator/(const complex<T>& lhs, const complex<T>& rhs);
   template<class T> complex<T> operator/(const complex<T>& lhs, const T& rhs);
   template<class T> complex<T> operator/(const T& lhs, const complex<T>& rhs);
         Returns: complex<T>(lhs) /= rhs.
8
   template<class T>
     bool operator==(const complex<T>& lhs, const complex<T>& rhs);
   template<class T> bool operator==(const complex<T>& lhs, const T& rhs);
   template<class T> bool operator==(const T& lhs, const complex<T>& rhs);
9
         Returns: lhs.real() == rhs.real() && lhs.imag() == rhs.imag().
         Remarks: The imaginary part is assumed to be T(), or 0.0, for the T arguments.
10
   template<class T>
     bool operator!=(const complex<T>& lhs, const complex<T>& rhs);
   template<class T> bool operator!=(const complex<T>& lhs, const T& rhs);
   template<class T> bool operator!=(const T& lhs, const complex<T>& rhs);
         Returns: rhs.real() != lhs.real() || rhs.imag() != lhs.imag().
11
   template < class T, class charT, class traits>
   basic_istream<charT, traits>&
    operator>>(basic_istream<charT, traits>& is, complex<T>& x);
         Effects: Extracts a complex number x of the form: u, (u), or (u, v), where u is the real part and v is the imaginary
12
         part (27.6.1.2).
         Requires: The input values shall be convertible to T.
13
         If bad input is encountered, calls is .setstate(ios::failbit) (which may throw ios::failure (27.4.4.3).
         Returns: is.
14
```

8

Remarks: This extraction is performed as a series of simpler extractions. Therefore, the skipping of whitespace is specified to be the same for each of the simpler extractions.

```
template<class T, class charT, class traits>
basic_ostream<charT, traits>&
  operator<<(basic_ostream<charT, traits>& o, const complex<T>& x);

Effects: inserts the complex number x onto the stream o as if it were implemented as follows:
    template<class T, class charT, class traits>
    basic_ostream<charT, traits>& o, const complex<T>& x) {
        basic_ostringstream<charT, traits>& o, const complex<T>& x) {
            basic_ostringstream<charT, traits> s;
            s.flags(o.flags());
            s.imbue(o.getloc());
            s.precision(o.precision());
            s << '(' << x.real() << "," << x.imag() << ')';
            return o << s.str();
        }

26.3.7 complex value operations</pre>
```

[complex.value.ops]

```
template<class T> T real(const complex<T>& x);
        Returns: x.real().
1
   template<class T> T imag(const complex<T>& x);
        Returns: x.imag().
2
   template<class T> T abs(const complex<T>& x);
        Returns: the magnitude of x.
3
   template<class T> T arg(const complex<T>& x);
        Returns: the phase angle of x, or atan2(imag(x), real(x)).
4
   template<class T> T norm(const complex<T>& x);
5
        Returns: the squared magnitude of x.
   template<class T> complex<T> conj(const complex<T>& x);
        Returns: the complex conjugate of x.
6
   template<class T> complex<T> fabs(const complex<T>& x);
        Effects: Behaves the same as C99 function cabs, defined in subclause 7.3.8.1.
7
   template<class T> complex<T> polar(const T& rho, const T& theta = 0);
```

Returns: the complex value corresponding to a complex number whose magnitude is rho and whose phase angle is theta.

```
26.3.8 complex transcendentals
```

[complex.transcendentals]

```
template<class T> complex<T> acos(const complex<T>& x);
         Effects: Behaves the same as C99 function cacos, defined in subclause 7.3.5.1.
    template<class T> complex<T> asin(const complex<T>& x);
         Effects: Behaves the same as C99 function casin, defined in subclause 7.3.5.2.
2
    template<class T> complex<T> atan(const complex<T>& x);
3
         Effects: Behaves the same as C99 function catan, defined in subclause 7.3.5.3.
    template<class T> complex<T> acosh(const complex<T>& x);
         Effects: Behaves the same as C99 function cacosh, defined in subclause 7.3.6.1.
4
    template<class T> complex<T> asinh(const complex<T>& x);
5
         Effects: Behaves the same as C99 function casinh, defined in subclause 7.3.6.2.
    template<class T> complex<T> atanh(const complex<T>& x);
6
         Effects: Behaves the same as C99 function catanh, defined in subclause 7.3.6.3.
    template<class T> complex<T> cos(const complex<T>& x);
7
         Returns: the complex cosine of x.
    template<class T> complex<T> cosh(const complex<T>& x);
         Returns: the complex hyperbolic cosine of x.
8
    template<class T> complex<T> exp(const complex<T>& x);
         Returns: the complex base e exponential of x.
9
    template<class T> complex<T> log(const complex<T>& x);
         Remarks: the branch cuts are along the negative real axis.
10
         Returns: the complex natural (base e) logarithm of x, in the range of a strip mathematically unbounded along the
11
         real axis and in the interval [-i times pi,i times pi] along the imaginary axis. When x is a negative real
         number, imag(log(x)) is pi.
    template<class T> complex<T> log10(const complex<T>& x);
         Remarks: the branch cuts are along the negative real axis.
12
         Returns: the complex common (base 10) logarithm of x, defined as log(x)/log(10).
13
    template<class T> complex<T> pow(const complex<T>& x, int y);
    template<class T>
      complex<T> pow(const complex<T>& x, const complex<T>& y);
    template<class T> complex<T> pow (const complex<T>& x, const T& y);
```

26.3 Complex numbers Numerics library 870

```
template<class T> complex<T> pow (const T& x, const complex<T>& y);
          Remarks: the branch cuts are along the negative real axis.
14
          Returns: the complex power of base x raised to the y-th power, defined as \exp(y*\log(x)). The value returned
15
          for pow(0,0) is implementation-defined.
    template<class T> complex<T> sin (const complex<T>& x);
16
          Returns: the complex sine of x.
    template<class T> complex<T> sinh (const complex<T>& x);
17
          Returns: the complex hyperbolic sine of x.
    template<class T> complex<T> sqrt (const complex<T>& x);
          Remarks: the branch cuts are along the negative real axis.
18
          Returns: the complex square root of x, in the range of the right half-plane. If the argument is a negative real
19
          number, the value returned lies on the positive imaginary axis.
    template<class T> complex<T> tan (const complex<T>& x);
          Returns: the complex tangent of x.
20
    template<class T> complex<T> tanh (const complex<T>& x);
          Returns: the complex hyperbolic tangent of x.
21
```

26.3.9 Additional Overloads

[cmplx.over]

1 The following function templates shall have additional overloads:

arg norm conj polar imag real

- 2 The additional overloads shall be sufficient to ensure:
 - 1. If the argument has type long double, then it is effectively cast to complex<long double>.
 - 2. Otherwise, if the argument has type double or an integer type, then it is effectively cast to complex<double>.
 - 3. Otherwise, if the argument has type float, then it is effectively cast to complex<float>.
- 3 Function template pow shall have additional overloads sufficient to ensure, for a call with at least one argument of type complex<T>:
 - 1. If either argument has type complex<long double> or type long double, then both arguments are effectively cast to complex<long double>.
 - 2. Otherwise, if either argument has type complex<double>, double, or an integer type, then both arguments are effectively cast to complex<double>.

3. Otherwise, if either argument has type complex<float> or float, then both arguments are effectively cast to complex<float>.

26.3.10 Header <ccomplex>

[ccmplx]

The header behaves as if it simply includes the header <complex>.

26.3.11 Header <complex.h>

[cmplxh]

The header behaves as if it includes the header <ccomplex>. [Note: <complex.h> does not promote any interface into the global namespace as there is no C interface to promote. —end note]

26.4 Random number generation

[rand]

- This subclause defines a facility for generating (pseudo-)random numbers.
- In addition to a few utilities, four categories of entities are described: uniform random number generators, random number engines, random number engine adaptors, and random number distributions. These categorizations are applicable to types that satisfy the corresponding requirements, to objects instantiated from such types, and to templates producing such types when instantiated. [Note: These entities are specified in such a way as to permit the binding of any uniform random number generator object e as the argument to any random number distribution object d, thus producing a zero-argument function object such as given by bind(d,e). —end note]
- Each of the entities specified via this subclause has an associated arithmetic type (3.9.1) identified as result_type. With T as the result_type thus associated with such an entity, that entity is characterized
 - a) as boolean or equivalently as boolean-valued, if T is bool;
 - b) otherwise as *integral* or equivalently as *integer-valued*, if numeric_limits<T>::is_integer is true;
 - c) otherwise as *floating* or equivalently as *real-valued*.

If integer-valued, an entity may optionally be further characterized as signed or unsigned, according to T.

- 4 Unless otherwise specified, all descriptions of calculations in this subclause use mathematical real numbers.
- 5 Throughout this subclause, the operators bitand, bitor, and xordenote the respective conventional bitwise operations. Further,
 - a) the operator rshift denotes a bitwise right shift with zero-valued bits appearing in the high bits of the result, and
 - b) the operator $lshift_w$ denotes a bitwise left shift with zero-valued bits appearing in the low bits of the result, and whose result is always taken modulo 2^w .

26.4.1 Requirements [rand.req]

26.4.1.1 General requirements

[rand.req.genl]

- Throughout this subclause 26.4, the effect of instantiating a template
 - a) that has a template type parameter named UniformRandomNumberGenerator is undefined unless the corresponding template argument is cv-unqualified and satisfies the requirements of uniform random number generator (26.4.1.2).

- b) that has a template type parameter named Engine is undefined unless the corresponding template argument is cv-unqualified and satisfies the requirements of random number engine (26.4.1.3).
- c) that has a template type parameter named RealType is undefined unless the corresponding template argument is cv-unqualified and is one of float, double, or long double.
- d) that has a template type parameter named IntType is undefined unless the corresponding template argument is cv-unqualified and is one of short, int, long, long long, unsigned short, unsigned int, unsigned long, or unsigned long long.
- e) that has a template type parameter named UIntType is undefined unless the corresponding template argument is cv-unqualified and is one of unsigned short, unsigned int, unsigned long, or unsigned long long.
- All members declared static const in any of the following classes or class templates shall be defined in such a way that they are usable as integral constant expressions.

26.4.1.2 Uniform random number generator requirements

[rand.req.urng]

- 1 A class X satisfies the requirements of a *uniform random number generator* if the expressions shown in table 107 are valid and have the indicated semantics. In that table,
 - a) T is the type named by X's associated result_type, and
 - b) u is a value of X.

Table 107: Uniform random number generator requirements

expression	return type	pre/post-condition	complexity
X::result_type	T	T is an unsigned integer type	compile-time
		(3.9.1).	
u()	T	Returns a value in the closed	amortized
		interval[X::min(),X::max()].	constant
X::min()	Т	Returns the least value potentially	compile-time
		returned by operator().	
X::max()	Т	Returns the greatest value	compile-time
		potentially returned by	
		operator().	

26.4.1.3 Random number engine requirements

[rand.req.eng]

- A class X that satisfies the requirements of a uniform random number generator (26.4.1.2) also satisfies the requirements of a random number engine if the expressions shown in table 108 are valid and have the indicated semantics, and if X also satisfies all other requirements of this section 26.4.1.3. In that table and throughout this section 26.4.1.3,
 - a) T is the type named by X's associated result_type;
 - b) u is a value of X, v is an Ivalue of X, x and y are (possibly const) values of X;

- c) s is a value of arithmetic type (3.9.1);
- d) q is an lvalue of type seed_seq (26.4.7.1);
- e) z is a value of type unsigned long long;
- f) os is an Ivalue of the type of some class template specialization basic_ostream<charT, traits>; and
- g) is is an Ivalue of the type of some class template specialization basic_istream<charT, traits>;

where charT and traits are constrained according to 21 and 27.

- A random number engine object x has at any given time a state x_i for some integer $i \ge 0$. Upon construction, a random number engine x has an initial state x_0 . An engine's state may be established by invoking a constructor, seed member function, operator=, or a suitable operator>>.
- The specification of each random number engine defines the size of its state in multiples of the size of its result_type, given as an integral constant expression. The specification of each random number engine also defines
 - a) the transition algorithm TA by which the engine's state x_i is advanced to its successor state x_{i+1} , and
 - b) the generation algorithm GA by which an engine's state is mapped to a value of type result_type.

Table 108: Random number engine requirements

expression	return type	pre/post-condition	complexity
X()	_	Creates an engine with the same initial state as all other default-constructed engines of type X.	$\mathscr{O}(size of state)$
X(x)	_	Creates an engine that compares equal to x.	$\mathcal{O}(size of state)$
X(s)	_	Creates an engine with initial state determined by staticcast <x::result_type>(s).</x::result_type>	$\mathcal{O}(size of state)$
X(q) ²⁷⁰⁾	_	Creates an engine u with an initial state that depends on a sequence produced by one call to q.generate.	Same as complexity of q.generate when called on a sequence whose length is size of state.
u.seed()	void	post: u == X()	same as X()
u.seed(s)	void	post: u == X(s)	same as X(s)
u.seed(q)	void	post: $u == X(q)$.	same as X(q)
u()	Т	Sets the state to $u_{i+1} = TA(u_i)$ and returns $GA(u_i)$.	amortized constant

²⁷⁰⁾This constructor (as well as the corresponding seed() function below) may be particularly useful to applications requiring a large number of independent random sequences.

expression	return type	pre/post-condition	complexity
u.discard(z) 271)	void	post: The state of u is identical to that produced by z consecutive calls to u().	no worse than the complexity of z consecutive calls to u()
x == y	bool	With S_x and S_y as the infinite sequences of values that would be generated by repeated future calls to $x()$ and $y()$, respectively, returns true if $S_x = S_y$; returns false otherwise.	$\mathscr{O}(size of state)$
x != y	bool	!(x == y)	$\mathcal{O}(sizeofstate)$
os << x	reference to the type of os	With os .fmtflags set to ios_base ::dec ios_base::left and the fill character set to the space character, writes to os the textual representation of x's current state. In the output, adjacent numbers are separated by one or more space characters. post: The os .fmtflags and fill character are unchanged.	O(sizeofstate)
is >> v	reference to the type of is	With is.fmtflags set to ios_base::dec, sets v's state as determined by reading its textual representation from is. If bad input is encountered, ensures that v's state is unchanged by the operation and calls is.setstate(ios::failbit) (which may throw ios::failure (27.4.4.3)). pre: The textual representation was previously written using an os whose imbued locale and whose type's template specialization arguments charT and traits were the same as those of is. post: The is.fmtflags are unchanged.	$\mathcal{O}(size of state)$

X shall satisfy the requirements of uniform random number generator (26.4.1.2) as well as of CopyConstructible (34) and of Assignable (23.1). Copy construction and assignment shall each be of complexity $\mathcal{O}(sizeofstate)$.

²⁷¹⁾This operation is common in user code, and can often be implemented in an engine-specific manner so as to provide significant performance improvements over an equivalent naive loop that makes z consecutive calls to u().

If a textual representation written via os << x was subsequently read via is >> v, then x == v provided that there have been no intervening invocations of x or of v.

26.4.1.4 Random number engine adaptor requirements

[rand.req.adapt]

- A *random number engine adaptor* is a random number engine that takes values produced by some other random number engine or engines, and applies an algorithm to those values in order to deliver a sequence of values with different randomness properties. Engines adapted in this way are termed *base engines* in this context. The terms *unary*, *binary*, and so on, may be used to characterize an adaptor depending on the number *n* of base engines that adaptor utilizes.
- 2 A class X satisfies the requirements of a random number engine adaptor if the expressions shown in table 109 are valid and have the indicated semantics, and if X and its associated types also satisfies all other requirements of this section 26.4.1.4. In that table and throughout this section,
 - a) B_i is the type of the i^{th} of X's base engines, $1 \le i \le n$; and
 - b) b_i is a value of B_i .

If X is unary, i is omitted and understood to be 1.

Table 109: Random number engine adaptor requirements

expression	return type	pre/post-condition	complexity
X::basei_type	B_i	_	compile time
X::basei()	const B _i &	Returns a reference to b_i .	constant

- 3 X shall satisfy the requirements of random number engine (26.4.1.3), subject to the following:
 - a) The base engines of X are arranged in an arbitrary but fixed order, and that order is consistently used whenever functions are applied to those base engines in turn.
 - b) The complexity of each function is at most the sum of the complexities of the corresponding functions applied to each base engine.
 - c) The state of X includes the state of each of its base engines. The size of X's state is no less than the sum of the base engine sizes. Copying X's state (e.g., during copy construction or copy assignment), includes copying, in turn, each base engine of X.
 - d) The textual representation of X includes, in turn, the textual representation of each of its base engines.
 - e) When X::X is invoked with no arguments, each of X's base engines is constructed, in turn, as if by its respective default constructor. When X::X is invoked with an X::result_type value s, each of X's base engines is constructed, in turn, with the next available value from the list $s + 0, s + 1, \ldots$. When X::X is invoked with an argument of type seed_seq, each of X's base engines is constructed, in turn, with that object as argument.
- 4 X shall have one additional constructor with n or more parameters such that the type of parameter i, $1 \le i \le n$, is const B_i & and such that all remaining parameters, if any, have default values. The constructor shall construct X, initializing each of its base engines, in turn, with a copy of the value of the corresponding argument.

26.4.1.5 Random number distribution requirements

[rand.req.dist]

- A class X satisfies the requirements of a *random number distribution* if the expressions shown in table 110 are valid and have the indicated semantics, and if X and its associated types also satisfies all other requirements of this section 26.4.1.5. In that table and throughout this section,
 - a) T is the type named by X's associated result_type;
 - b) P is the type named by X's associated param_type;
 - c) u is a value of X and x is a (possibly const) value of X;
 - d) glb and lub are values of T respectively corresponding to the greatest lower bound and the least upper bound on the values potentially returned by u's operator(), as determined by the current values of u's parameters;
 - e) p is a value of P;
 - f) e is an Ivalue of an arbitrary type that satisfies the requirements of a uniform random number generator (26.4.1.2);
 - g) os is an Ivalue of the type of some class template specialization basic_ostream<charT, traits>; and
 - h) is is an Ivalue of the type of some class template specialization basic_istream<charT, traits>;

where charT and traits are constrained according to 21 and 27.

The specification of each random number distribution identifies an associated mathematical probability density function p(z) or an associated discrete probability function $P(z_i)$. Such functions are typically expressed using certain externally-supplied quantities known as the parameters of the distribution. Such distribution parameters are identified in this context by writing, for example, p(z|a,b) or $P(z_i|a,b)$, to name specific parameters, or by writing, for example, p(z|s,b) or $P(z_i|s,b)$, to denote a distribution's parameters p taken as a whole.

Table 110: Random number distribution requirements

expression	return type	pre/post-condition	complexity
X::result_type	T	T is an arithmetic type.	compile-time
X::param_type	P	_	compile-time
X(p)	_	Creates a distribution whose	same as p's
		behavior is indistinguishable from	construction
		that of a distribution newly	
		constructed directly from the	
		values used to construct p.	
u.reset()	void	Subsequent uses of u do not depend	constant
		on values produced by e prior to	
		invoking reset.	
x.param()	P	Returns a value p such that	no worse than the
		X(p).param() == p.	complexity of
			X(p)
u.param(p)	void	post: u.param() == p.	no worse than the
			complexity of
			X(p)

expression	return type	pre/post-condition	complexity
u(e)	Т	With $p = u.param()$, the sequence	amortized
		of numbers returned by successive	constant number
		invocations with the same object e	of invocations of
		is randomly distributed according	е
		to the associated $p(z \{p\})$ or	
		$P(z_i \{p\})$ function.	
u(e,p)	T	The sequence of numbers returned	_
		by successive invocations with the	
		same objects e and p is randomly	
		distributed according to the	
		associated $p(z \{p\})$ or $P(z_i \{p\})$	
		function.	
x.min()	T	Returns glb.	constant
x.max()	T	Returns lub.	constant
os << x	reference to the type of os	Writes to os a textual	_
		representation for the parameters	
		and the additional internal data of	
		x.	
		post: The os. <i>fmtflags</i> and fill	
		character are unchanged.	
is >> u	reference to the type of is	Restores from is the parameters	_
		and additional internal data of u. If	
		bad input is encountered, ensures	
		that u is unchanged by the	
		operation and calls	
		is.setstate(ios::failbit)	
		(which may throw ios::failure	
		(27.4.4.3)).	
		pre: is provides a textual	
		representation that was previously	
		written using an os whose imbued	
		locale and whose type's template	
		specialization arguments charT	
		and traits were the same as those	
		of is.	
		post: The is. fmtflags are	
		unchanged.	

- 3 X shall satisfy the requirements of CopyConstructible (34) and Assignable (23.1).
- 4 The sequence of numbers produced by repeated invocations of x(e) shall be independent of any invocation of os << x or of any const member function of X between any of the invocations x(e).
- 5 If a textual representation is written using os << x and that representation is restored into the same or a different object y of the same type using is >> y, repeated invocations of y(e) shall produce the same sequence of numbers as would

repeated invocations of x(e).

- 6 It is unspecified whether X::param_type is declared as a (nested) class or via a typedef. In this subclause 26.4, declarations of X::param_type are in the form of typedefs only for convenience of exposition.
- 7 P shall satisfy the requirements of CopyConstructible, Assignable, and EqualityComparable (31).
- 8 For each of the constructors of X taking arguments corresponding to parameters of the distribution, P shall have a corresponding constructor subject to the same requirements and taking arguments identical in number, type, and default values. Moreover, for each of the member functions of X that return values corresponding to parameters of the distribution, P shall have a corresponding member function with the identical name, type, and semantics.
- 9 P shall have a declaration of the form

```
typedef X distribution_type;
```

26.4.2 Header < random > synopsis

[rand.synopsis]

```
namespace std {
  // 26.4.3.1 Class template linear_congruential_engine
  template <class UIntType, UIntType a, UIntType c, UIntType m>
    class linear_congruential_engine;
  // 26.4.3.2 Class template mersenne_twister_engine
  template <class UIntType, size_t w, size_t n, size_t m, size_t r,</pre>
             UIntType a, size_t u, size_t s,
             UIntType b, size_t t,
             UIntType c, size_t l>
    class mersenne_twister_engine;
  // 26.4.3.3 Class template subtract_with_carry_engine
  template <class UIntType, size_t w, size_t s, size_t r>
    class subtract_with_carry_engine;
  // 26.4.4.1 Class template discard_block_engine
  template <class Engine, size_t p, size_t r>
    class discard_block_engine;
  // 26.4.4.2 Class template independent_bits_engine
  template <class Engine, size_t w, class UIntType>
    class independent_bits_engine;
  // 26.4.4.3 Class template shuffle_order_engine
  template <class Engine, size_t k>
    class shuffle_order_engine;
  // 26.4.4.4 Class template xor_combine_engine
  template <class Engine1, size_t s1, class Engine2, size_t s2=0u>
    class xor_combine_engine;
```

```
// 26.4.5 Engines and engine adaptors with predefined parameters
typedef see below minstd_rand0;
typedef see below minstd_rand;
typedef see below mt19937;
typedef see below ranlux24_base;
typedef see below ranlux48_base;
typedef see below ranlux24;
typedef see below ranlux48;
typedef see below knuth_b;
typedef see below default_random_engine;
// 26.4.6 Class random_device
class random_device;
// 26.4.7.1 Class seed_seq
class seed_seq;
// 26.4.7.2 Function template generate_canonical
template<class RealType, size_t bits>
  RealType generate_canonical(UniformRandomNumberGenerator& g);
// 26.4.8.1.1 Class template uniform_int_distribution
template <class IntType = int>
  class uniform_int_distribution;
// 26.4.8.1.2 Class template uniform_real_distribution
template <class RealType = double>
  class uniform_real_distribution;
// 26.4.8.2.1 Class bernoulli_distribution
class bernoulli_distribution;
// 26.4.8.2.2 Class template binomial_distribution
template <class IntType = int>
  class binomial_distribution;
// 26.4.8.2.3 Class template geometric_distribution
template <class IntType = int>
  class geometric_distribution;
// 26.4.8.2.4 Class template negative_binomial_distribution
template <class IntType = int>
  class negative_binomial_distribution;
// 26.4.8.3.1 Class template poisson_distribution
template <class IntType = int>
  class poisson_distribution;
// 26.4.8.3.2 Class template exponential_distribution
template <class RealType = double>
```

```
class exponential_distribution;
// 26.4.8.3.3 Class template gamma_distribution
template <class RealType = double>
  class gamma_distribution;
// 26.4.8.3.4 Class template weibull_distribution
template <class RealType = double>
  class weibull_distribution;
// 26.4.8.3.5 Class template extreme_value_distribution
template <class RealType = double>
  class extreme_value_distribution;
// 26.4.8.4.1 Class template normal_distribution
template <class RealType = double>
  class normal_distribution;
// 26.4.8.4.2 Class template lognormal_distribution
template <class RealType = double>
  class lognormal_distribution;
// 26.4.8.4.3 Class template chi_squared_distribution
template <class RealType = double>
  class chi_squared_distribution;
// 26.4.8.4.4 Class template cauchy_distribution
template <class RealType = double>
  class cauchy_distribution;
// 26.4.8.4.5 Class template fisher_f_distribution
template <class RealType = double>
  class fisher_f_distribution;
// 26.4.8.4.6 Class template student_t_distribution
template <class RealType = double>
  class student_t_distribution;
// 26.4.8.5.1 Class template discrete_distribution
template <class IntType = int>
  class discrete_distribution;
// 26.4.8.5.2 Class template piecewise_constant_distribution
template <class RealType = double>
  class piecewise_constant_distribution;
// 26.4.8.5.3 Class template general_pdf_distribution
template <class RealType = double>
  class general_pdf_distribution;
```

26.4.3 Random number engine class templates

[rand.eng]

- Except where specified otherwise, the complexity of all functions specified in the following sections is constant.
- 2 Except as required by table 108, no function described in this section 26.4.3 throws an exception.
- 3 The class templates specified in this section 26.4.3 satisfy the requirements of random number engine (26.4.1.3). Descriptions are provided here only for operations on the engines that are not described in those requirements or for operations where there is additional semantic information. Declarations for copy constructors, for copy assignment operators, and for equality and inequality operators are not shown in the synopses.

26.4.3.1 Class template linear_congruential_engine

[rand.eng.lcong]

A linear_congruential_engine random number engine produces unsigned integer random numbers. The state x_i of a linear_congruential_engine object x is of size 1 and consists of a single integer. The transition algorithm is a modular linear function of the form $TA(x_i) = (a \cdot x_i + c) \mod m$; the generation algorithm is $GA(x_i) = x_{i+1}$.

```
namespace std {
  template <class UIntType, UIntType a, UIntType c, UIntType m>
  class linear_congruential_engine {
  public:
    // types
    typedef UIntType result_type;
    // engine characteristics
    static const result_type multiplier = a;
    static const result_type increment = c;
    static const result_type modulus = m;
    static constexpr result_type min() { return c == 0u ? 1u : 0u; }
    static constexpr result_type max() { return m - 1u; }
    static const result_type default_seed = 1u;
    // constructors and seeding functions
    explicit linear_congruential_engine(result_type s = default_seed);
    explicit linear_congruential_engine(seed_seq& q);
    void seed(result_type s = default_seed);
    void seed(seed_seq& q);
    // generating functions
    result_type operator()();
    void discard(unsigned long long z);
  };
}
```

- The template parameter UIntType shall denote an unsigned integral type large enough to store values as large as m-1. If the template parameterm is 0, the modulus m used throughout this section 26.4.3.1 is numeric_limits<result_-type>::max() plus 1. [Note: The result need not be representable as a value of type result_type. —end note] Otherwise, the following relations shall hold: a < m and c < m.
- 3 The textual representation consists of the value of x_i .

```
explicit linear_congruential_engine(result_type s = default_seed);
```

4 Effects: Constructs a linear_congruential_engine object. If $c \mod m$ is 0 and s mod m is 0, sets the engine's state to 1, otherwise sets the engine's state to s mod m.

```
explicit linear_congruential_engine(seed_seq& q);
```

5 Effects: Constructs a linear_congruential_engine object. With $k = \left\lceil \frac{\log_2 m}{32} \right\rceil$ and a an array (or equivalent) of length k+3, invokes q.generate (a+0, a+k+3) and then computes $S = \left(\sum_{j=0}^{k-1} a_{j+3} \cdot 2^{32j}\right) \mod m$. If $c \mod m$ is 0 and S is 0, sets the engine's state to 1, else sets the engine's state to S.

26.4.3.2 Class template mersenne_twister_engine

[rand.eng.mers]

- A mersenne_twister_engine random number engine²⁷²⁾ produces unsigned integer random numbers in the closed interval $[0, 2^w 1]$. The state x_i of a mersenne_twister_engine object x is of size n and consists of a sequence X of n values of the type delivered by x; all subscripts applied to X are to be taken modulo n.
- The transition algorithm employs a twisted generalized feedback shift register defined by shift values n and m, a twist value r, and a conditional xor-mask a. To improve the uniformity of the result, the bits of the raw shift register are additionally *tempered* (i.e., scrambled) according to a bit-scrambling matrix defined by values u, s, b, t, c, and ℓ .

The state transition is performed as follows:

- a) Concatenate the upper w r bits of X_{i-n} with the lower r bits of X_{i+1-n} to obtain an unsigned integer value Y.
- b) With $\alpha = a \cdot (Y \text{ bit and } 1)$, set X_i to X_{i+m-n} xor (Y rshift 1) xor α .
- 3 The generation algorithm determines the unsigned integer values z_1, z_2, z_3, z_4 as follows, then delivers z_4 as its result:

```
b) Let z_2 = z_1 \operatorname{xor} ((z_1 \operatorname{lshift}_w s) \operatorname{bitand} b).
```

- c) Let $z_3 = z_2 \operatorname{xor} ((z_2 \operatorname{lshift}_w t) \operatorname{bitand} c)$.
- d) Let $z_4 = z_3 xor (z_3 rshift \ell)$.

a) Let $z_1 = X_i \operatorname{xor}(X_i \operatorname{rshift} u)$.

²⁷²⁾ The name of this engine refers, in part, to a property of its period: For properly-selected values of the parameters, the period is closely related to a large Mersenne prime number.

6

7

8

```
static const size_t mask_bits = r;
          static const UIntType xor_mask = a;
          static const size_t tempering_u = u;
          static const size_t tempering_s = s;
          static const UIntType tempering_b = b;
          static const size_t tempering_t = t;
          static const UIntType tempering_c = c;
          static const size_t tempering_l = 1;
          static constexpr result_type min() { return 0; }
          static constexpr result_type max() { return $2^w - 1$; }
          static const result_type default_seed = 5489u;
          // constructors and seeding functions
          explicit mersenne_twister_engine(result_type value = default_seed);
          explicit mersenne_twister_engine(seed_seq& q);
          void seed(result_type value = default_seed);
          void seed(seed_seq& q);
          // generating functions
          result_type operator()();
          void discard(unsigned long long z);
        };
      }
4 The following relations shall hold: 1 \le m \le n; 0 \le r,u,s,t,1 \le w \le numeric_limits<result_type>::digits;
   0 \le \mathtt{a},\mathtt{b},\mathtt{c} \le 2^{\mathtt{w}} - 1.
5 The textual representation of x_i consists of the values of X_{i-n}, \ldots, X_{i-1}, in that order.
   explicit mersenne_twister_engine(result_type value = default_seed);
         Effects: Constructs a mersenne_twister_engine object. Sets X_{-n} to value mod 2^w. Then, iteratively for
         i = 1 - n, \ldots, -1, sets X_i to
                                 [1812433253 \cdot (X_{i-1} \operatorname{xor} (X_{i-1} \operatorname{rshift} (w-2))) + i \mod n] \mod 2^w.
         Complexity: \mathcal{O}(n).
   explicit mersenne_twister_engine(seed_seq& q);
         Effects: Constructs a mersenne_twister_engine object. With k = \lceil w/32 \rceil and a an array (or equivalent)
         of length n \cdot k, invokes q.generate (a + 0, a + n \cdot k) and then, iteratively for i = -n, \ldots, -1, sets X_i to
          \left(\sum_{j=0}^{k-1} a_{k(i+n)+j} \cdot 2^{32j}\right) \mod 2^w. Finally, if the most significant w-r bits of X_{-n} are zero, and if each of the
         other resulting X_i is 0, changes X_{-n} to 2^{w-1}.
```

26.4.3.3 Class template subtract_with_carry_engine

[rand.eng.sub]

1 A subtract_with_carry_engine random number engine produces unsigned integer random numbers.

- The state x_i of a subtract_with_carry_engine object x is of size $\mathcal{O}(r)$, and consists of a sequence X of r integer values $0 \le X_i < m = 2^w$; all subscripts applied to X are to be taken modulo r. The state x_i additionally consists of an integer c (known as the *carry*) whose value is either 0 or 1.
- 3 The state transition is performed as follows:
 - a) Let $Y = X_{i-s} X_{i-r} c$.
 - b) Set X_i to $y = Y \mod m$. Set c to 1 if Y < 0, otherwise set c to 0.

[*Note:* This algorithm corresponds to a modular linear function of the form $TA(x_i) = (a \cdot x_i) \mod b$, where b is of the form $m^r - m^s + 1$ and a = b - (b-1)/m. — end note]

4 The generation algorithm is given by $GA(x_i) = y$, where y is the value produced as a result of advancing the engine's state as described above.

```
namespace std {
  template <class UIntType, size_t w, size_t s, size_t r>
  class subtract_with_carry_engine {
  public:
    // types
    typedef UIntType result_type;
    // engine characteristics
    static const size_t word_size = w;
    static const size_t short_lag = s;
    static const size_t long_lag = r;
    static constexpr result_type min() { return 0; }
    static constexpr result_type max() { return $m - 1$; }
    static const result_type default_seed = 19780503u;
    // constructors and seeding functions
    explicit subtract_with_carry_engine(result_type value = default_seed);
    explicit subtract_with_carry_engine(seed_seq& q);
    void seed(result_type value = default_seed);
    void seed(seed_seq& q);
    // generating functions
    result_type operator()();
    void discard(unsigned long long z);
  };
}
```

- 5 The following relations shall hold: 0 < s < r, and $0 < w \le numeric_limits < result_type > :: digits.$
- 6 The textual representation consists of the values of X_{i-r}, \ldots, X_{i-1} , in that order, followed by c.

```
explicit subtract_with_carry_engine(result_type value = default_seed);
```

7 *Effects:* Constructs a subtract_with_carry_engine object. Sets the values of X_{-r}, \ldots, X_{-1} , in that order, as required below. If X_{-1} is then 0, sets c to 1; otherwise sets c to 0.

8 Required behavior: First construct e, a linear_congruential_engine object, as if by the following definition:

To set an X_k , use new values z_0, \ldots, z_{n-1} obtained from n successive invocations of e taken modulo 2^{32} . Set X_k to $\left(\sum_{j=0}^{n-1} z_j \cdot 2^{32j}\right)$ mod m. If X_{-1} is then 0, sets c to 1; otherwise sets c to 0.

9 Complexity: Exactly $n \cdot r$ invocations of e.

```
explicit subtract_with_carry_engine(seed_seq& q);
```

Effects: Constructs a subtract_with_carry_engine object. With $k = \lceil w/32 \rceil$ and a an array (or equivalent) of length $r \cdot k$, invokes q.generate $(a+0, a+r \cdot k)$ and then, iteratively for $i=-r, \ldots, -1$, sets X_i to $\left(\sum_{j=0}^{k-1} a_{k(i+r)+j} \cdot 2^{32j}\right)$ mod m. If X_{-1} is then 0, sets c to 1; otherwise sets c to 0.

26.4.4 Random number engine adaptor class templates

[rand.adapt]

- Except where specified otherwise, the complexity of all functions specified in the following sections is constant.
- 2 Except as required by table 108, no function described in this section 26.4.4 throws an exception.
- The class templates specified in this section 26.4.4 satisfy the requirements of random number engine adaptor (26.4.1.4). Descriptions are provided here only for operations on the engine adaptors that are not described in those requirements or for operations where there is additional semantic information. Declarations for copy constructors, for copy assignment operators, and for equality and inequality operators are not shown in the synopses.

26.4.4.1 Class template discard_block_engine

[rand.adapt.disc]

- A discard_block_engine random number engine adaptor produces random numbers selected from those produced by some base engine e. The state x_i of a discard_block_engine engine adaptor object x consists of the state e_i of its base engine e and an additional integer e. The size of the state is the size of e's state plus 1.
- The transition algorithm discards all but r > 0 values from each block of $p \ge r$ values delivered by e. The state transition is performed as follows: If $n \ge r$, advance the state of e from e_i to e_{i+p-r} and set n to 0. In any case, then increment n and advance e's then-current state e_i to e_{i+1} .
- The generation algorithm yields the value returned by the last invocation of e() while advancing e's state as described above.

```
static const size_t used_block = r;
  static constexpr result_type min() { return base_type::min(); }
  static constexpr result_type max() { return base_type::max(); }
  // constructors and seeding functions
  discard_block_engine();
  explicit discard_block_engine(const base_type& urng);
  explicit discard_block_engine(result_type s);
  explicit discard_block_engine(seed_seq& q);
  void seed();
  void seed(result_type s);
  void seed(seed_seq& q);
  // generating functions
  result_type operator()();
  void discard(unsigned long long z);
  // property functions
  const base_type& base() const;
private:
  base_type e; // exposition only
  int n;
                 // exposition only
};
```

- 4 The following relations shall hold: $1 \le r \le p$.
- 5 The textual representation consists of the textual representation of e followed by the value of n.
- 6 In addition to its behavior pursuant to section 26.4.1.4, each constructor that is not a copy constructor sets n to 0.

26.4.4.2 Class template independent_bits_engine

[rand.adapt.ibits]

- An independent_bits_engine random number engine adaptor combines random numbers that are produced by some base engine e, so as to produce random numbers with a specified number of bits w. The state x_i of an independent_bits_engine engine adaptor object x consists of the state e_i of its base engine e; the size of the state is the size of e's state.
- 2 The transition and generation algorithms are described in terms of the following integral constants:

```
a) Let R = e.max() - e.min() + 1 and m = \lfloor log_2 R \rfloor.
```

- b) With n as determined below, let $w_0 = |w/n|$, $n_0 = n w \mod n$, $y_0 = 2^{w_0} |R/2^{w_0}|$, and $y_1 = 2^{w_0+1} |R/2^{w_0+1}|$.
- c) Let $n = \lceil w/m \rceil$ if and only if the relation $R y_0 \le \lfloor y_0/n \rfloor$ holds as a result. Otherwise let $n = 1 + \lceil w/m \rceil$.

[Note: The relation $w = n_0 w_0 + (n - n_0)(w_0 + 1)$ always holds. — end note]

The transition algorithm is carried out by invoking e() as often as needed to obtain n_0 values less than $y_0 + e.min()$ and $n - n_0$ values less than $y_1 + e.min()$.

4 The generation algorithm uses the values produced while advancing the state as described above to yield a quantity *S* obtained as if by the following algorithm:

```
S = 0;
for (k = 0; k \neq n_0; k += 1) {
  do u = e() - e.min(); while (u \ge y_0);
  S = 2^{w_0} \cdot S + u \mod 2^{w_0};
for (k = n_0; k \neq n; k += 1) {
  do u = e() - e.min(); while (u \ge y_1);
  S = 2^{w_0+1} \cdot S + u \mod 2^{w_0+1};
namespace std {
  template <class Engine, size_t w, class UIntType>
  class independent_bits_engine {
  public:
    // types
    typedef Engine base_type;
    typedef UIntType result_type;
    // engine characteristics
    static const size_t word_size = w;
    static constexpr result_type min() { return 0; }
    static constexpr result_type max() { return $2^w - 1$; }
    // constructors and seeding functions
    independent_bits_engine();
    explicit independent_bits_engine(const base_type& urng);
    explicit independent_bits_engine(result_type s);
    explicit independent_bits_engine(seed_seq& q);
    void seed();
    void seed(result_type s);
    void seed(seed_seq& q);
    // generating functions
    result_type operator()();
    void discard(unsigned long long z);
    // property functions
    const base_type& base() const;
  private:
    base_type e; // exposition only
}
```

- 5 The following relations shall hold: $0 < w \le numeric_limits < result_type > :: digits.$
- 6 The textual representation consists of the textual representation of e.

26.4.4.3 Class template shuffle_order_engine

[rand.adapt.shuf]

- A shuffle_order_engine random number engine adaptor produces the same random numbers that are produced by some base engine e, but delivers them in a different sequence. The state x_i of a shuffle_order_engine engine adaptor object x consists of the state e_i of its base engine e, an additional value Y of the type delivered by e, and an additional sequence V of k values also of the type delivered by e. The size of the state is the size of e's state plus k+1.
- 2 The transition algorithm permutes the values produced by e. The state transition is performed as follows:
 - a) Calculate an integer j as $\left\lfloor \frac{k \cdot (Y b_{\min})}{b_{\max} b_{\min} + 1} \right\rfloor$.
 - b) Set Y to V_i and then set V_j to b().
- 3 The generation algorithm yields the last value of Y produced while advancing e's state as described above.

```
namespace std {
  template <class Engine, size_t k>
  class shuffle_order_engine {
  public:
    // types
    typedef Engine base_type;
    typedef typename base_type::result_type result_type;
    // engine characteristics
    static const size_t table_size = k;
    static constexpr result_type min() { return base_type::min(); }
    static constexpr result_type max() { return base_type::max(); }
    // constructors and seeding functions
    shuffle_order_engine();
    explicit shuffle_order_engine(const base_type& urng);
    explicit shuffle_order_engine(result_type s);
    explicit shuffle_order_engine(seed_seq& q);
    void seed();
    void seed(result_type s);
    void seed(seed_seq& q);
    // generating functions
    result_type operator()();
    void discard(unsigned long long z);
    // property functions
    const base_type& base() const;
  private:
                         // exposition only
    base_type e;
    result_type Y;
                         // exposition only
    result_type V[k]; // exposition only
  };
}
```

- 4 The following relation shall hold: $1 \le k$.
- 5 The textual representation consists of the textual representation of e, followed by the k values of V, followed by the value of Y.
- 6 In addition to its behavior pursuant to section 26.4.1.4, each constructor that is not a copy constructor initializes $V[0], \ldots, V[k-1]$ and Y, in that order, with values returned by successive invocations of e().

26.4.4.4 Class template xor_combine_engine

[rand.adapt.xor]

- An xor_combine_engine random number engine adaptor produces random numbers from two integer-valued base engines e1 and e2 by merging their left-shifted random values via bitwise exclusive-or. The state x_i of an xor_combine_engine adaptor object x consists of the states e1_i and e2_i of its base engines. The size of the state is the size of the state of e1 plus the size of the state of e2.
- 2 The transition algorithm advances, in turn, the state of each base engine.
- The generation algorithm is $GA(x_i) = (v_1 | shift_w s1) \times (v_2 | shift_w s2)$, where w denotes the value of numeric_-limits<result_type>::digits and v_1 and v_2 , respectively, denote the values of (e1()-e1.min()) and (e2()-e2.min()).

```
namespace std {
  template <class Engine1, size_t s1, class Engine2, size_t s2=0u>
  class xor_combine_engine {
  public:
    // types
    typedef Engine1 base1_type;
    typedef Engine2 base2_type;
    typedef see below result_type;
    // engine characteristics
    static const size_t shift1 = s1;
    static const size_t shift2 = s2;
    static constexpr result_type min() { return 0; }
    static constexpr result_type max() { return \textit{see below}; }
    // constructors and seed functions
    xor_combine_engine();
    xor_combine_engine(const base1_type & urng1, const base2_type & urng2);
    xor_combine_engine(result_type s);
    explicit xor_combine_engine(seed_seq& q);
    void seed();
    void seed(result_type s);
    void seed(seed_seq& q);
    // generating functions
    result_type operator()();
    void discard(unsigned long long z);
    // property functions
    const base1_type& base1() const;
```

```
const base2_type& base2() const;
  private:
    base1_type e1;
                      // exposition only
    base2_type e2;
                      // exposition only
 };
}
```

- The following relations shall hold: $s1 \ge s2 \ge 0$.
- 5 [Note: An xor_combine_engine engine adaptor that fails to observe the following recommendations may have significantly worse uniformity properties than either of the base engines it is based on:
 - a) While two shift values (template parameters s1 and s2) are provided for simplicity of interface, it is advisable that s2 be zero. (If s2 is non-zero then the low bits will always be 0.)
 - b) It is also advisable for e2's max() to be $2^n 1 \min$ () for some non-negative integer n, and for the shift value s1 to be no greater than that n.
 - end note]
- Both Engine1::result_type and Engine2::result_type shall denote (possibly different) unsigned integral types. The member result_type shall denote either the type Engine1::result_type or the type Engine2::result_type, whichever provides the most storage according to clause 3.9.1.
- 7 With

- a) $m_1 = min(\text{Engine1}: \max() \text{Engine1}: \min(), 2^{w-s1} 1),$
- b) $m_2 = min(\text{Engine2}: \max() \text{Engine2}: \min(), 2^{w-s2} 1)$, and
- c) s = s1 s2,

the value returned by the member $\max()$ is $M(m_1, m_2, s)$ lshift w s2, where M(a, b, d) is defined as follows:

```
If a = 0 or b < 2^d, define M(a, b, d) as a \cdot 2^d + b.
```

Otherwise, let t and u denote the greater and the lesser, respectively, of $a \cdot 2^d$ and b. With $p = \lfloor \log_2 u \rfloor$, if $k = \lfloor t/2^p \rfloor$ is odd, define M(a,b,d) as $(k+1) \cdot 2^p - 1$.

Otherwise, if $a \cdot 2^d > b$, define M(a, b, d) as $(k+1) \cdot 2^p + M((t \mod 2^p)/2^d, u \mod 2^p, d)$.

Otherwise, define M(a,b,d) as $(k+1) \cdot 2^p + M((u \mod 2^p)/2^d, t \mod 2^p, d)$.

The textual representation consists of the textual representation of e1 followed by the textual representation of e2.

26.4.5 Engines and engine adaptors with predefined parameters

[rand.predef]

```
typedef linear_congruential_engine<uint_fast32_t, 16807, 0, 2147483647>
        minstd_rand0;
```

Required behavior: The 10000th consecutive invocation of a default-constructed object of type minstd_rand0 shall produce the value 1043618065.

```
typedef linear_congruential_engine<uint_fast32_t, 48271, 0, 2147483647>
    minstd_rand;
```

2 Required behavior: The 10000th consecutive invocation of a default-constructed object of type minstd_rand shall produce the value 399268537.

Required behavior: The 10000th consecutive invocation of a default-constructed object of type mt19937 shall produce the value 4123659995.

```
typedef subtract_with_carry_engine<uint_fast32_t, 24, 10, 24>
    ranlux24_base;
```

Required behavior: The 10000th consecutive invocation of a default-constructed object of type ranlux24_base shall produce the value 7937952.

```
typedef subtract_with_carry_engine<uint_fast64_t, 48, 5, 12>
    ranlux48_base;
```

Required behavior: The 10000th consecutive invocation of a default-constructed object of type ranlux48_base shall produce the value 61839128582725.

```
typedef discard_block_engine<ranlux24_base, 223, 23>
    ranlux24;
```

Required behavior: The 10000th consecutive invocation of a default-constructed object of type ranlux24 shall produce the value 9901578.

```
typedef discard_block_engine<ranlux48_base, 389, 11>
```

Required behavior: The 10000th consecutive invocation of a default-constructed object of type ranlux48 shall produce the value 249142670248501.

```
typedef shuffle_order_engine<minstd_rand0,256>
    knuth b:
```

8

Required behavior: The 10000th consecutive invocation of a default-constructed object of type knuth_b shall produce the value 1112339016.

 $\underline{ \texttt{typedef} \ \textit{implementation-defined} \ \texttt{default_random_engine};}$

- 9 Required behavior: The named entity shall meet the requirements of a Random Number Engine (26.4.1.3).
- The choice of engine type named by this typedef is implementation defined. [*Note:* The implementation may select this type on the basis of performance, size, quality, or any combination of such factors, so as to provide at least acceptable engine behavior for relatively casual, inexpert, and/or lightweight use. Because different implementations may select different underlying engine types, code that uses this typedef need not generate identical sequences across implementations. end note]

26.4.6 Class random_device

[rand.device]

- A random_device uniform random number generator produces non-deterministic random numbers. It satisfies the requirements of uniform random number generator (26.4.1.2).
- 2 If implementation limitations prevent generating non-deterministic random numbers, the implementation may employ a random number engine.

```
namespace std {
  class random_device {
 public:
    // types
    typedef unsigned int result_type;
    // generator characteristics
    static constexpr result_type min() { return \textit{see below}; }
    static constexpr result_type max() { return \textit{see below}; }
    // constructors
    explicit random_device(const string& token = implementation-defined);
    // generating functions
    result_type operator()();
    // property functions
    double entropy() const;
    random_device(const random_device& ) = delete;
    void operator=(const random_device& ) = delete;
 };
}
```

The values of the min and max members are identical to the values returned by numeric_limits<result_type>:: min() and numeric_limits<result_type>::max(), respectively.

```
explicit random_device(const string& token = implementation-defined);
```

- 4 *Effects:* Constructs a random_device non-deterministic uniform random number generator object. The semantics and default value of the token parameter are implementation-defined.²⁷³⁾
- 5 Throws: A value of an implementation-defined type derived from exception if the random_device could not be initialized.

```
double entropy() const;
```

- *Returns:* If the implementation employs a random number engine, returns 0.0. Otherwise, returns an entropy estimate²⁷⁴⁾ for the random numbers returned by operator(), in the range min() to $log_2(max() + 1)$.
- 7 Throws: Nothing.

²⁷³⁾The parameter is intended to allow an implementation to differentiate between different sources of randomness.

²⁷⁴⁾ If a device has n states whose respective probabilities are P_0, \dots, P_{n-1} , the device entropy S is defined as $S = -\sum_{i=0}^{n-1} P_i \cdot \log P_i$.

```
result_type operator()();
```

- 8 *Returns:* A non-deterministic random value, uniformly distributed between min() and max(), inclusive. It is implementation-defined how these values are generated.
- 9 Throws: A value of an implementation-defined type derived from exception if a random number could not be obtained.

26.4.7 Utilities [rand.util]

26.4.7.1 Class seed_seq

[rand.util.seedseq]

- An object of type seed_seq consumes a sequence of integer-valued data and produces a fixed number of unsigned integer values, $0 \le i < 2^{32}$, based on the consumed data. [*Note:* Such an object provides a mechanism to avoid replication of streams of random variates. This can be useful in applications requiring large numbers of random number engines. *end note*]
- 2 In addition to the requirements set forth below, instances of seed_seq shall meet the requirements of CopyConstructible (34) and of Assignable (23.1).

```
namespace std {
    class seed_seq {
    public:
      // types
      typedef uint_least32_t result_type;
      // constructors
      seed_seq();
      template < class InputIterator,
        size_t u = numeric_limits<iterator_traits<InputIterator>::value_type>::digits>
          seed_seq(InputIterator begin, InputIterator end);
      // generating functions
      template < class Random Access Iterator >
        void generate(RandomAccessIterator begin, RandomAccessIterator end) const;
      // property functions
      size_t size() const;
      template<class OutputIterator> void param(OutputIterator dest) const;
    private:
      vector<result_type> v;
                                // exposition only
  }
explicit seed_seq();
```

- 3 Effects: Constructs a seed_seq object as if by default-constructing its member v.
- 4 Throws: Nothing.

```
template<class InputIterator,
    size_t u = numeric_limits<iterator_traits<InputIterator>::value_type>::digits>
    seed_seq(InputIterator begin, InputIterator end);
```

- 5 Requires: InputIterator shall satisfy the requirements of an input iterator (24.1.1) such that iterator_traits<InputIterator>::value_type shall denote an integral type.
- 6 Effects: Constructs a seed_seq object by rearranging some or all of the bits of the supplied sequence [begin, end) of w-bit quantities into 32-bit units, as if by the following:

First extract the rightmost u bits from each of the n = end - begin elements of the supplied sequence and concatenate all the extracted bits to initialize a single (possibly very large) unsigned binary number, $b = \sum_{i=0}^{n-1} (\text{begin}[i] \mod 2^u) \cdot 2^{w \cdot i}$ (in which the bits of each begin[i] are treated as denoting an unsigned quantity). Then carry out the following algorithm:

```
v.clear();
if ($w$ < 32)
   v.push_back($n$);
for(; $n$ > 0; --$n$)
   v.push_back(b mod 2<sup>32</sup>), b /= 2<sup>32</sup>;
```

template<class RandomAccessIterator>

void generate(RandomAccessIterator begin, RandomAccessIterator end) const;

- *Requires:* RandomAccessIterator shall meet the requirements of a random access iterator (24.1.5) such that iterator_traits<RandomAccessIterator>::value_type shall denote an unsigned integral type capable of accommodating 32-bit quantities.
- 8 Effects: Does nothing if begin == end. Otherwise, with s = v.size() and n = end begin, fills the supplied range [begin, end) according to the following algorithm in which each operation is to be carried out modulo 2^{32} , each indexing operator applied to begin is to be taken modulo n, and T(x) is defined as $x \times x = (x \cdot x)$:
 - a) By way of initialization, set each element of the range to the value 0x8b8b8b8. Additionally, for use in subsequent steps, let p = (n t)/2 and let q = p + t, where

$$t = (n \ge 623)$$
? 11: $(n \ge 68)$? 7: $(n \ge 39)$? 5: $(n \ge 7)$? 3: $(n-1)/2$;

b) With m as the larger of s + 1 and n, transform the elements of the range: iteratively for k = 0, ..., m-1, calculate values

$$\begin{array}{lll} r_1 & = & 1664525 \cdot \text{T(begin[k] xorbegin[k+p] xorbegin[k-1])} \\ r_2 & = & r_1 + \left\{ \begin{array}{lll} \text{s} & \text{,k = 0} \\ \text{k mod n} + \text{v[k-1]} & \text{,0 < k <= s} \\ \text{k mod n} & \text{,s < k} \end{array} \right.$$

and, in order, increment begin [k+p] by r_1 , increment begin [x+q] by r_2 , and set begin [k] to r_2 .

c) Transform the elements of the rangethree more times, beginning where the previous step ended: iteratively for k = m, ..., m + n - 1, calculate values

$$r_3 = 1566083941 \cdot T(\text{begin}[k] + \text{begin}[k+p] + \text{begin}[k-1])$$

 $r_4 = r_3 - (k \mod n)$

and, in order, update begin [k+p] by xoring it with r_4 , update begin [k+q] by xoring it with r_3 , and set begin [k] to r_4 .

9 Throws: Nothing.

size_t size() const;

10 Returns: The number of 32-bit units that would be returned by a call to param().

template<class OutputIterator> void param(OutputIterator dest) const;

- Requires: OutputIterator shall satisfy the requirements of an output iterator (24.1.2) such that iterator_traits<OutputIterator>::value_type shall be assignable from result_type.
- *Effects:* Copies the sequence of prepared 32-bit units to the given destination, as if by executing the following statement:

```
copy(v.begin(), v.end(), dest);
```

26.4.7.2 Function template generate_canonical

[rand.util.canonical]

- Each function instantiated from the template described in this section 26.4.7.2 maps the result of one or more invocations of a supplied uniform random number generator g to one member of the specified RealType such that, if the values g_i produced by g are uniformly distributed, the instantiation's results t_j , $0 \le t_j < 1$, are distributed as uniformly as possible as specified below.
- 2 [*Note:* Obtaining a value in this way can be a useful step in the process of transforming a value generated by a uniform random number generator into a value that can be delivered by a random number distribution. *end note*]

template<class RealType, size_t bits, class UniformRandomNumberGenerator>
RealType generate_canonical(UniformRandomNumberGenerator& g);

- Complexity: Exactly $k = \max(1, \lceil b/\log_2 R \rceil)$ invocations of g, where b^{275} is the lesser of numeric_limits< RealType>::digits and bits, and R is the value of g.max g.min + 1.
- 4 Required behavior: Invokes g() k times to obtain values g_0, \dots, g_{k-1} , respectively. Calculates a quantity

$$S = \sum_{i=0}^{k-1} (g_i - \mathbf{g.min}) \cdot R^i$$

using arithmetic of type RealType.

- 5 Returns: S/R^k .
- 6 Throws: What and when g throws.

 $^{^{275)}}$ b is introduced to avoid any attempt to produce more bits of randomness than can be held in RealType.

26.4.8 Random number distribution class templates

[rand.dist]

- The classes and class templates specified in this section 26.4.8 satisfy all the requirements of random number distribution (26.4.1.5). Descriptions are provided here only for operations on the distributions that are not described in those requirements or for operations where there is additional semantic information. Declarations for copy constructors, for copy assignment operators, and for equality and inequality operators are not shown in the synopses.
- 2 The algorithms for producing each of the specified distributions are implementation-defined.
- The value of each probability density function p(z) and of each discrete probability function $P(z_i)$ specified in this section is 0 everywhere outside its stated domain.

26.4.8.1 Uniform distributions

[rand.dist.uni]

26.4.8.1.1 Class template uniform_int_distribution

[rand.dist.uni.int]

A uniform_int_distribution random number distribution produces random integers i, $a \le i \le b$, distributed according to the constant discrete probability function

$$P(i|a,b) = 1/(b-a+1)$$
.

```
namespace std {
    template <class IntType = int>
    class uniform_int_distribution {
    public:
      // types
      typedef IntType result_type;
      typedef unspecified param_type;
      // constructors and reset functions
      explicit uniform_int_distribution(IntType a = 0, IntType b = numeric_limits<IntType>::max());
      explicit uniform_int_distribution(const param_type& parm);
      void reset();
      // generating functions
      template <class UniformRandomNumberGenerator>
        result_type operator()(UniformRandomNumberGenerator& urng);
      template <class UniformRandomNumberGenerator>
        result_type operator()(UniformRandomNumberGenerator& urng, const param_type& parm);
      // property functions
      result_type a() const;
      result_type b() const;
      param_type param() const;
      void param(const param_type& parm);
      result_type min() const;
      result_type max() const;
    };
  }
explicit uniform_int_distribution(IntType a = 0, IntType b = numeric_limits<IntType>::max());
```

- 2 Requires: $a \le b$.
- 3 *Effects:* Constructs a uniform_int_distribution object; a and b correspond to the respective parameters of the distribution.

```
result_type a() const;
```

4 Returns: The value of the a parameter with which the object was constructed.

```
result_type b() const;
```

5 Returns: The value of the b parameter with which the object was constructed.

26.4.8.1.2 Class template uniform_real_distribution

[rand.dist.uni.real]

A uniform_real_distribution random number distribution produces random numbers x, $a \le x < b$, distributed according to the constant probability density function

$$p(x|a,b) = 1/(b-a)$$
.

```
namespace std {
    template <class RealType = double>
    class uniform_real_distribution {
    public:
      // types
      typedef RealType result_type;
      typedef unspecified param_type;
      // constructors and reset functions
      explicit uniform_real_distribution(RealType a = 0.0, RealType b = 1.0);
      explicit uniform_real_distribution(const param_type& parm);
      void reset();
      // generating functions
      template <class UniformRandomNumberGenerator>
        result_type operator()(UniformRandomNumberGenerator& urng);
      template <class UniformRandomNumberGenerator>
        result_type operator()(UniformRandomNumberGenerator& urng, const param_type& parm);
      // property functions
      result_type a() const;
      result_type b() const;
      param_type param() const;
      void param(const param_type& parm);
      result_type min() const;
      result_type max() const;
    };
  }
explicit uniform_real_distribution(RealType a = 0.0, RealType b = 1.0);
```

```
2 Requires: a \le b and b - a \le numeric_limits < RealType > :: max().
```

3 *Effects:* Constructs a uniform_real_distribution object; a and b correspond to the respective parameters of the distribution.

```
result_type a() const;
```

4 Returns: The value of the a parameter with which the object was constructed.

```
result_type b() const;
```

5 Returns: The value of the b parameter with which the object was constructed.

26.4.8.2 Bernoulli distributions

[rand.dist.bern]

26.4.8.2.1 Class bernoulli_distribution

[rand.dist.bern.bernoulli]

A bernoulli_distribution random number distribution produces bool values *b* distributed according to the discrete probability function

$$P(b \,|\, p) = \left\{ \begin{array}{ll} p & if & b = \texttt{true} \\ 1 - p & if & b = \texttt{false} \end{array} \right. .$$

```
namespace std {
    class bernoulli_distribution {
    public:
      // types
      typedef bool result_type;
      typedef unspecified param_type;
      // constructors and reset functions
      explicit bernoulli_distribution(double p = 0.5);
      explicit bernoulli_distribution(const param_type& parm);
      void reset();
      // generating functions
      template <class UniformRandomNumberGenerator>
        result_type operator()(UniformRandomNumberGenerator& urng);
      template <class UniformRandomNumberGenerator>
        result_type operator()(UniformRandomNumberGenerator& urng, const param_type& parm);
      // property functions
      double p() const;
      param_type param() const;
      void param(const param_type& parm);
      result_type min() const;
      result_type max() const;
    };
  }
explicit bernoulli_distribution(double p = 0.5);
```

- 2 Requires: $0 \le p \le 1$.
- 3 *Effects:* Constructs a bernoulli_distribution object; p corresponds to the parameter of the distribution.

double p() const;

2

Returns: The value of the p parameter with which the object was constructed.

26.4.8.2.2 Class template binomial_distribution

[rand.dist.bern.bin]

1 A binomial_distribution random number distribution produces integer values $i \ge 0$ distributed according to the discrete probability function

$$P(i|t,p) = {t \choose i} \cdot p^i \cdot (1-p)^{t-i}.$$

```
namespace std {
    template <class IntType = int>
    class binomial_distribution {
    public:
      // types
      typedef IntType result_type;
      typedef unspecified param_type;
      // constructors and reset functions
      explicit binomial_distribution(IntType t = 1, double p = 0.5);
      explicit binomial_distribution(const param_type& parm);
      void reset();
      // generating functions
      template <class UniformRandomNumberGenerator>
        result_type operator()(UniformRandomNumberGenerator& urng);
      template <class UniformRandomNumberGenerator>
        result_type operator()(UniformRandomNumberGenerator& urng, const param_type& parm);
      // property functions
      IntType t() const;
      double p() const;
      param_type param() const;
      void param(const param_type& parm);
      result_type min() const;
      result_type max() const;
    };
  }
explicit binomial_distribution(IntType t = 1, double p = 0.5);
     Requires: 0 \le p \le 1 and 0 \le t.
```

3 *Effects:* Constructs a binomial_distribution object; t and p correspond to the respective parameters of the distribution.

```
IntType t() const;
```

Returns: The value of the t parameter with which the object was constructed.

```
double p() const;
```

2

3

5 Returns: The value of the p parameter with which the object was constructed.

26.4.8.2.3 Class template geometric_distribution

[rand.dist.bern.geo]

A geometric_distribution random number distribution produces integer values $i \ge 0$ distributed according to the discrete probability function

```
P(i|p) = p \cdot (1-p)^i.
```

```
namespace std {
    template <class IntType = int>
    class geometric_distribution {
    public:
      // types
      typedef IntType result_type;
      typedef unspecified param_type;
      // constructors and reset functions
      explicit geometric_distribution(double p = 0.5);
      explicit geometric_distribution(const param_type& parm);
      void reset();
      // generating functions
      template <class UniformRandomNumberGenerator>
        result_type operator()(UniformRandomNumberGenerator& urng);
      template <class UniformRandomNumberGenerator>
        result_type operator()(UniformRandomNumberGenerator& urng, const param_type& parm);
      // property functions
      double p() const;
      param_type param() const;
      void param(const param_type& parm);
      result_type min() const;
      result_type max() const;
      };
  }
explicit geometric_distribution(double p = 0.5);
     Requires: 0 .
     Effects: Constructs a geometric_distribution object; p corresponds to the parameter of the distribution.
double p() const;
```

4 Returns: The value of the p parameter with which the object was constructed.

3

5

26.4.8.2.4 Class template negative_binomial_distribution

[rand.dist.bern.negbin]

A negative_binomial_distribution random number distribution produces random integers $i \ge 0$ distributed according to the discrete probability function

$$P(i|k,p) = \binom{k+i-1}{i} \cdot p^k \cdot (1-p)^i.$$

```
namespace std {
    template <class IntType = int>
    class negative_binomial_distribution {
    public:
      // types
      typedef IntType result_type;
      typedef unspecified param_type;
      // constructor and reset functions
      explicit negative_binomial_distribution(IntType k = 1, double p = 0.5);
      explicit negative_binomial_distribution(const param_type& parm);
      void reset();
      // generating functions
      template <class UniformRandomNumberGenerator>
        result_type operator()(UniformRandomNumberGenerator& urng);
      template <class UniformRandomNumberGenerator>
        result_type operator()(UniformRandomNumberGenerator& urng, const param_type& parm);
      // property functions
      IntType k() const;
      double p() const;
      param_type param() const;
      void param(const param_type& parm);
      result_type min() const;
      result_type max() const;
    };
  }
explicit negative_binomial_distribution(IntType k = 1, double p = 0.5);
     Requires: 0  and <math>0 < k.
     Effects: Constructs a negative_binomial_distribution object; k and p correspond to the respective param-
     eters of the distribution.
IntType k() const;
     Returns: The value of the k parameter with which the object was constructed.
double p() const;
     Returns: The value of the p parameter with which the object was constructed.
```

Draft

26.4.8.3 Poisson distributions

26.4.8.3.1 Class template poisson_distribution

[rand.dist.pois.poisson]

[rand.dist.pois]

A poisson_distribution random number distribution produces integer values $i \ge 0$ distributed according to the discrete probability function

$$P(i|\mu) = \frac{e^{-\mu}\mu^i}{i!}.$$

The distribution parameter μ is also known as this distribution's *mean*.

```
namespace std {
    template <class IntType = int>
    class poisson_distribution {
    public:
      // types
      typedef IntType result_type;
      typedef unspecified param_type;
      // constructors and reset functions
      explicit poisson_distribution(double mean = 1.0);
      explicit poisson_distribution(const param_type& parm);
      void reset();
      // generating functions
      template <class UniformRandomNumberGenerator>
        result_type operator()(UniformRandomNumberGenerator& urng);
      template <class UniformRandomNumberGenerator>
        result_type operator()(UniformRandomNumberGenerator& urng, const param_type& parm);
      // property functions
      double mean() const;
      param_type param() const;
      void param(const param_type& parm);
      result_type min() const;
      result_type max() const;
    };
  }
explicit poisson_distribution(double mean = 1.0);
     Requires: 0 < mean.
     Effects: Constructs a poisson_distribution object; mean corresponds to the parameter of the distribution.
double mean() const;
```

4 Returns: The value of the mean parameter with which the object was constructed.

26.4.8.3.2 Class template exponential_distribution

2

3

[rand.dist.pois.exp]

1 An exponential_distribution random number distribution produces random numbers x > 0 distributed according

to the probability density function

$$p(x|\lambda) = \lambda e^{-\lambda x}$$
.

```
namespace std {
    template <class RealType = double>
    class exponential_distribution {
    public:
      // types
      typedef RealType result_type;
      typedef unspecified param_type;
      // constructors and reset functions
      explicit exponential_distribution(RealType lambda = 1.0);
      explicit exponential_distribution(const param_type& parm);
      void reset();
      // generating functions
      template <class UniformRandomNumberGenerator>
        result_type operator()(UniformRandomNumberGenerator& urng);
      template <class UniformRandomNumberGenerator>
        result_type operator()(UniformRandomNumberGenerator& urng, const param_type& parm);
      // property functions
      RealType lambda() const;
      param_type param() const;
      void param(const param_type& parm);
      result_type min() const;
      result_type max() const;
    };
  }
explicit exponential_distribution(RealType lambda = 1.0);
     Requires: 0 < lambda.
     Effects: Constructs a exponential_distribution object; lambda corresponds to the parameter of the distri-
     bution.
RealType lambda() const;
```

26.4.8.3.3 Class template gamma_distribution

2

3

[rand.dist.pois.gamma]

A gamma_distribution random number distribution produces random numbers x > 0 distributed according to the probability density function

Returns: The value of the lambda parameter with which the object was constructed.

$$p(x \mid \alpha, \beta) = \frac{e^{-x/\beta}}{\beta^{\alpha} \cdot \Gamma(\alpha)} \cdot x^{\alpha - 1}.$$

```
namespace std {
       template <class RealType = double>
       class gamma_distribution {
       public:
         // types
         typedef RealType result_type;
         typedef unspecified param_type;
         // constructors and reset functions
         explicit gamma_distribution(RealType alpha = 1.0, RealType beta = 1.0);
         explicit gamma_distribution(const param_type& parm);
         void reset();
         // generating functions
         template <class UniformRandomNumberGenerator>
           result_type operator()(UniformRandomNumberGenerator& urng);
         template <class UniformRandomNumberGenerator>
           result_type operator()(UniformRandomNumberGenerator& urng, const param_type& parm);
         // property functions
         RealType alpha() const;
         RealType beta() const;
         param_type param() const;
         void param(const param_type& parm);
         result_type min() const;
         result_type max() const;
       };
     }
   explicit gamma_distribution(RealType alpha = 1.0, RealType beta = 1.0);
         Requires: 0 < \text{alpha} \text{ and } 0 < \text{beta}.
2
         Effects: Constructs a gamma_distribution object; alpha and beta correspond to the parameters of the distri-
3
         bution.
   RealType alpha() const;
4
         Returns: The value of the alpha parameter with which the object was constructed.
   RealType beta() const;
         Returns: The value of the beta parameter with which the object was constructed.
5
```

26.4.8.3.4 Class template weibull_distribution

[rand.dist.pois.weibull]

1 A weibull_distribution random number distribution produces random numbers $x \ge 0$ distributed according to the probability density function

$$p(x|a,b) = \frac{a}{b} \cdot \left(\frac{x}{b}\right)^{a-1} \cdot \exp\left(-\left(\frac{x}{b}\right)^{a}\right) .$$

```
namespace std {
       template <class RealType = double>
       class weibull_distribution {
       public:
         // types
         typedef RealType result_type;
         typedef unspecified param_type;
         // constructor and reset functions
         explicit weibull_distribution(RealType a = 1.0, RealType b = 1.0)
         explicit weibull_distribution(const param_type& parm);
         void reset();
         // generating functions
         template <class UniformRandomNumberGenerator>
           result_type operator()(UniformRandomNumberGenerator& urng);
         template <class UniformRandomNumberGenerator>
           result_type operator()(UniformRandomNumberGenerator& urng, const param_type& parm);
         // property functions
         RealType a() const;
         RealType b() const;
         param_type param() const;
         void param(const param_type& parm);
         result_type min() const;
         result_type max() const;
       };
     }
   explicit weibull_distribution(RealType a = 1.0, RealType b = 1.0);
        Requires: 0 < a and 0 < b.
2
        Effects: Constructs a weibull_distribution object; a and b correspond to the respective parameters of the
3
        distribution.
   RealType a() const;
        Returns: The value of the a parameter with which the object was constructed.
   RealType b() const;
5
        Returns: The value of the b parameter with which the object was constructed.
```

26.4.8.3.5 Class template extreme_value_distribution

[rand.dist.pois.extreme]

An extreme_value_distribution random number distribution produces random numbers x distributed according to

the probability density function²⁷⁶)

2

3

4

5

$$p(x|a,b) = \frac{1}{b} \cdot \exp\left(\frac{a-x}{b} - \exp\left(\frac{a-x}{b}\right)\right).$$

```
namespace std {
    template <class RealType = double>
    class extreme_value_distribution {
    public:
      // types
      typedef RealType result_type;
      typedef unspecified param_type;
      // constructor and reset functions
      explicit extreme_value_distribution(RealType a = 0.0, RealType b = 1.0);
      explicit extreme_value_distribution(const param_type& parm);
      void reset();
      // generating functions
      template <class UniformRandomNumberGenerator>
        result_type operator()(UniformRandomNumberGenerator& urng);
      template <class UniformRandomNumberGenerator>
        result_type operator()(UniformRandomNumberGenerator& urng, const param_type& parm);
      // property functions
      RealType a() const;
      RealType b() const;
      param_type param() const;
      void param(const param_type& parm);
      result_type min() const;
      result_type max() const;
    };
  }
explicit extreme_value_distribution(RealType a = 0.0, RealType b = 1.0);
     Requires: 0 < b.
     Effects: Constructs an extreme_value_distribution object; a and b correspond to the respective parameters
     of the distribution.
RealType a() const;
     Returns: The value of the a parameter with which the object was constructed.
RealType b() const;
     Returns: The value of the b parameter with which the object was constructed.
```

276) The distribution corresponding to this probability density function is also known (with a possible change of variable) as the Gumbel Type I, the log-Weibull, or the Fisher-Tippett Type I distribution.

3

26.4.8.4 Normal distributions

[rand.dist.norm]

26.4.8.4.1 Class template normal_distribution

[rand.dist.norm.normal]

A normal_distribution random number distribution produces random numbers *x* distributed according to the probability density function

$$p(x | \mu, \sigma) p(x) = \frac{1}{\sigma \sqrt{2\pi}} \cdot \exp\left(-\frac{(x-\mu)^2}{2\sigma^2}\right).$$

The distribution parameters μ and σ are also known as this distribution's *mean* and *standard deviation*.

```
namespace std {
    template <class RealType = double>
    class normal_distribution {
    public:
      // types
      typedef RealType result_type;
      typedef unspecified param_type;
      // constructors and reset functions
      explicit normal_distribution(RealType mean = 0.0, RealType stddev = 1.0);
      explicit normal_distribution(const param_type& parm);
      void reset();
      // generating functions
      template <class UniformRandomNumberGenerator>
        result_type operator()(UniformRandomNumberGenerator& urng);
      template <class UniformRandomNumberGenerator>
        result_type operator()(UniformRandomNumberGenerator& urng, const param_type& parm);
      // property functions
      RealType mean() const;
      RealType stddev() const;
      param_type param() const;
      void param(const param_type& parm);
      result_type min() const;
      result_type max() const;
    };
  }
explicit normal_distribution(RealType mean = 0.0, RealType stddev = 1.0);
     Requires: 0 < stddev.
     Effects: Constructs a normal_distribution object; mean and stddev correspond to the respective parameters
     of the distribution.
RealType mean() const;
     Returns: The value of the mean parameter with which the object was constructed.
RealType stddev() const;
```

2

Returns: The value of the stddev parameter with which the object was constructed.

26.4.8.4.2 Class template lognormal_distribution

[rand.dist.norm.lognormal]

A lognormal_distribution random number distribution produces random numbers x > 0 distributed according to the probability density function

```
p(x|m,s) = \frac{1}{sx\sqrt{2\pi}} \cdot \exp\left(-\frac{(\ln x - m)^2}{2s^2}\right).
```

```
namespace std {
    template <class RealType = double>
    class lognormal_distribution {
    public:
      // types
      typedef RealType result_type;
      typedef unspecified param_type;
      // constructor and reset functions
      explicit lognormal_distribution(RealType m = 0.0, RealType s = 1.0);
      explicit lognormal_distribution(const param_type& parm);
      void reset();
      // generating functions
      template <class UniformRandomNumberGenerator>
        result_type operator()(UniformRandomNumberGenerator& urng);
      template <class UniformRandomNumberGenerator>
        result_type operator()(UniformRandomNumberGenerator& urng, const param_type& parm);
      // property functions
      RealType m() const;
      RealType s() const;
      param_type param() const;
      void param(const param_type& parm);
      result_type min() const;
      result_type max() const;
  }
explicit lognormal_distribution(RealType m = 0.0, RealType s = 1.0);
     Requires: 0 < s.
     Effects: Constructs a lognormal_distribution object; m and s correspond to the respective parameters of the
     distribution.
RealType m() const;
     Returns: The value of the m parameter with which the object was constructed.
RealType s() const;
```

5 Returns: The value of the s parameter with which the object was constructed.

26.4.8.4.3 Class template chi_squared_distribution

[rand.dist.norm.chisq]

A chi_squared_distribution random number distribution produces random numbers x > 0 distributed according to the probability density function

$$p(x|n) = \frac{x^{(n/2)-1} \cdot e^{-x/2}}{\Gamma(n/2) \cdot 2^{n/2}},$$

where n is a positive integer.

2

3

```
namespace std {
    template <class RealType = double>
    class chi_squared_distribution {
    public:
      // types
      typedef RealType result_type;
      typedef unspecified param_type;
      // constructor and reset functions
      explicit chi_squared_distribution(int n = 1);
      explicit chi_squared_distribution(const param_type& parm);
      void reset();
      // generating functions
      template <class UniformRandomNumberGenerator>
        result_type operator()(UniformRandomNumberGenerator& urng);
      template <class UniformRandomNumberGenerator>
        result_type operator()(UniformRandomNumberGenerator& urng, const param_type& parm);
      // property functions
      int n() const;
      param_type param() const;
      void param(const param_type& parm);
      result_type min() const;
      result_type max() const;
    };
explicit chi_squared_distribution(int n = 1);
     Requires: 0 < n.
     Effects: Constructs a chi_squared_distribution object; n corresponds to the parameter of the distribution.
int n() const;
```

4 Returns: The value of the n parameter with which the object was constructed.

5

26.4.8.4.4 Class template cauchy_distribution

[rand.dist.norm.cauchy]

1 A cauchy_distribution random number distribution produces random numbers x distributed according to the probability density function

$$p(x|a,b) = \left(\pi b \left(1 + \left(\frac{x-a}{b}\right)^2\right)\right)^{-1}.$$

```
namespace std {
    template <class RealType = double>
    class cauchy_distribution {
    public:
      // types
      typedef RealType result_type;
      typedef unspecified param_type;
      // constructor and reset functions
      explicit cauchy_distribution(RealType a = 0.0, RealType b = 1.0);
      explicit cauchy_distribution(const param_type& parm);
      void reset();
      // generating functions
      template <class UniformRandomNumberGenerator>
        result_type operator()(UniformRandomNumberGenerator& urng);
      template <class UniformRandomNumberGenerator>
        result_type operator()(UniformRandomNumberGenerator& urng, const param_type& parm);
      // property functions
      RealType a() const;
      RealType b() const;
      param_type param() const;
      void param(const param_type& parm);
      result_type min() const;
      result_type max() const;
    };
  }
explicit cauchy_distribution(RealType a = 0.0, RealType b = 1.0);
     Requires: 0 < b.
     Effects: Constructs a cauchy_distribution object; a and b correspond to the respective parameters of the
     distribution.
RealType a() const;
     Returns: The value of the a parameter with which the object was constructed.
RealType b() const;
     Returns: The value of the b parameter with which the object was constructed.
```

3

5

26.4.8.4.5 Class template fisher_f_distribution

[rand.dist.norm.f]

A fisher_f_distribution random number distribution produces random numbers $x \ge 0$ distributed according to the probability density function

$$p(x \mid m,n) = \frac{\Gamma\left((m+n)/2\right)}{\Gamma(m/2) \, \Gamma(n/2)} \cdot \left(\frac{m}{n}\right)^{m/2} \cdot x^{(m/2)-1} \cdot \left(1 + \frac{mx}{n}\right)^{-(m+n)/2} \,,$$

where m and n are positive integers.

```
namespace std {
    template <class RealType = double>
    class fisher_f_distribution {
    public:
      // types
      typedef RealType result_type;
      typedef unspecified param_type;
      // constructor and reset functions
      explicit fisher_f_distribution(int m = 1, int n = 1);
      explicit fisher_f_distribution(const param_type& parm);
      void reset();
      // generating functions
      template <class UniformRandomNumberGenerator>
        result_type operator()(UniformRandomNumberGenerator& urng);
      template <class UniformRandomNumberGenerator>
        result_type operator()(UniformRandomNumberGenerator& urng, const param_type& parm);
      // property functions
      int m() const;
      int n() const;
      param_type param() const;
      void param(const param_type& parm);
      result_type min() const;
      result_type max() const;
    };
  }
explicit fisher_f_distribution(int m = 1, int n = 1);
     Requires: 0 < m and 0 < n.
     Effects: Constructs a fisher_f_distribution object; m and n correspond to the respective parameters of the
     distribution.
int m() const;
     Returns: The value of the m parameter with which the object was constructed.
int n() const;
     Returns: The value of the n parameter with which the object was constructed.
```

Draft

26.4.8.4.6 Class template student_t_distribution

[rand.dist.norm.t]

1 A student_t_distribution random number distribution produces random numbers x distributed according to the probability density function

$$p(x|n) = \frac{1}{\sqrt{n\pi}} \cdot \frac{\Gamma((n+1)/2)}{\Gamma(n/2)} \cdot \left(1 + \frac{x^2}{n}\right)^{-(n+1)/2} ,$$

where n is a positive integer.

2

```
namespace std {
    template <class RealType = double>
    class student_t_distribution {
    public:
      // types
      typedef RealType result_type;
      typedef unspecified param_type;
      // constructor and reset functions
      explicit student_t_distribution(int n = 1);
      explicit student_t_distribution(const param_type& parm);
      void reset();
      // generating functions
      template <class UniformRandomNumberGenerator>
        result_type operator()(UniformRandomNumberGenerator& urng);
      template <class UniformRandomNumberGenerator>
        result_type operator()(UniformRandomNumberGenerator& urng, const param_type& parm);
      // property functions
      int n() const;
      param_type param() const;
      void param(const param_type& parm);
      result_type min() const;
      result_type max() const;
    };
  }
explicit student_t_distribution(int n = 1);
     Requires: 0 < n.
     Effects: Constructs a student_t_distribution object; n and n correspond to the respective parameters of the
     distribution.
int n() const;
```

4 Returns: The value of the n parameter with which the object was constructed.

26.4.8.5 Sampling distributions

[rand.dist.samp]

26.4.8.5.1 Class template discrete_distribution

[rand.dist.samp.discrete]

A discrete_distribution random number distribution produces random integers i, $0 \le i < n$, distributed according to the discrete probability function

$$P(i | p_0, \ldots, p_{n-1}) = p_i$$
.

```
namespace std {
    template <class IntType = int>
    class discrete_distribution {
    public:
      // types
      typedef IntType result_type;
      typedef unspecified param_type;
      // constructor and reset functions
      discrete_distribution();
      template <class InputIterator>
        discrete_distribution(InputIterator firstW, InputIterator lastW);
      explicit discrete_distribution(const param_type& parm);
      void reset();
      // generating functions
      template <class UniformRandomNumberGenerator>
        result_type operator()(UniformRandomNumberGenerator& urng);
      template <class UniformRandomNumberGenerator>
        result_type operator()(UniformRandomNumberGenerator& urng, const param_type& parm);
      // property functions
      vector<double> probabilities() const;
      param_type param() const;
      void param(const param_type& parm);
      result_type min() const;
      result_type max() const;
    };
discrete_distribution();
     Effects: Constructs a discrete_distribution object with n = 1 and p_0 = 1. [Note: Such an object will always
     deliver the value 0. — end note ]
template <class InputIterator>
discrete_distribution(InputIterator firstW, InputIterator lastW);
```

a) InputIterator shall satisfy the requirements of an input iterator (24.1.1).

- b) If firstW == lastW, let the sequence w have length n = 1 and consist of the single value $w_0 = 1$. Otherwise, [firstW,lastW) shall form a sequence w of length n > 0 and *firstW shall yield a value w_0 convertible to double. [Note: The values w_k are commonly known as the weights. —end note]
- c) The following relations shall hold: $w_k \ge 0$ for $k = 0, \ldots, n-1$, and $0 < S = w_0 + \cdots + w_{n-1}$.
- 4 Effects: Constructs a discrete_distribution object with probabilities

$$p_k = \frac{w_k}{S} fork = 0, \dots, n-1.$$

vector<double> probabilities() const;

Returns: A vector<double> whose size member returns n and whose operator[] member returns p_k when invoked with argument k for k = 0, ..., n-1.

26.4.8.5.2 Class template piecewise_constant_distribution

[rand.dist.samp.pconst]

A piecewise_constant_distribution random number distribution produces random numbers x, $b_0 \le x < b_n$, uniformly distributed over each subinterval $[b_i, b_{i+1})$ according to the probability density function

$$p(x | b_0, ..., b_n, \rho_0, ..., \rho_{n-1}) = \rho_i, forb_i \le x < b_{i+1}.$$

The n+1 distribution parameters b_i are also known as this distribution's interval boundaries.

```
namespace std {
  template <class RealType = double>
  class piecewise_constant_distribution {
  public:
    // types
    typedef RealType result_type;
    typedef unspecified param_type;
    // constructor and reset functions
    piecewise_constant_distribution();
    template <class InputIteratorB, class InputIteratorW>
      piecewise_constant_distribution(InputIteratorB firstB, InputIteratorB lastB,
                                       InputIteratorW firstW);
    explicit piecewise_constant_distribution(const param_type& parm);
    void reset();
    // generating functions
    template <class UniformRandomNumberGenerator>
      result_type operator()(UniformRandomNumberGenerator& urng);
    template <class UniformRandomNumberGenerator>
      result_type operator()(UniformRandomNumberGenerator& urng, const param_type& parm);
    // property functions
    vector<RealType> intervals() const;
    vector<double> densities() const;
```

```
param_type param() const;
  void param(const param_type& parm);
  result_type min() const;
  result_type max() const;
};
}
piecewise_constant_distribution();
```

2 Effects: Constructs a piecewise_constant_distribution object with n = 1, $\rho_0 = 1$, $b_0 = 0$, and $b_1 = 1$.

template <class InputIteratorB, class InputIteratorW>
piecewise_constant_distribution(InputIteratorB firstB, InputIteratorB lastB, InputIteratorW firstW);

- 3 Requires:
 - a) InputIteratorB shall satisfy the requirements of an input iterator (24.1.1), as shall InputIteratorW.
 - b) If firstB == lastB,
 - (a) let the sequence w have length n = 1 and consist of the single value $w_0 = 1$, and
 - (b) let the sequence b have length n+1 with $b_0=0$ and $b_1=1$.

Otherwise,

- (c) [firstB, lastB) shall form a sequence b of length n+1 whose leading element b_0 shall be convertible to result_type, and
- (d) the length of the sequence w starting from firstW shall be at least n, *firstW shall return a value w_0 that is convertible to double, and any w_k for $k \ge n$ shall be ignored by the distribution.

[Note: The values w_k are commonly known as the weights . — end note]

- c) The following relations shall hold for k = 0, ..., n-1: $b_k < b_{k+1}$ and $0 \le w_k$. Also, $0 < S = w_0 + \cdots + w_{n-1}$.
- 4 Effects: Constructs a piecewise_constant_distribution object with probability densities

$$\rho_k = \frac{w_k}{S \cdot (b_{k+1} - b_k)} fork = 0, ..., n-1.$$

vector<result_type> intervals() const;

Returns: A vector<result_type> whose size member returns n+1 and whose operator[] member returns b_k when invoked with argument k for $k=0,\ldots,n$.

vector<double> densities() const;

Returns: A vector<result_type> whose size member returns n and whose operator[] member returns ρ_k when invoked with argument k for k = 0, ..., n-1.

3

26.4.8.5.3 Class template general_pdf_distribution

[rand.dist.samp.genpdf]

A general_pdf_distribution random number distribution produces random numbers x, $x_{min} \le x < x_{max}$, distributed according to the probability density function

```
p(x | x_{\min}, x_{\max}, \rho) = \rho(x), for x_{\min} \le x < x_{\max}.
  namespace std {
    template <class RealType = double>
    class general_pdf_distribution {
    public:
      // types
      typedef RealType result_type;
      typedef unspecified param_type;
      // constructor and reset functions
      general_pdf_distribution();
      template <class Func>
        general_pdf_distribution(result_type xmin, result_type xmax, Func pdf);
      explicit general_pdf_distribution(const param_type& parm);
      void reset();
      // generating functions
      template <class UniformRandomNumberGenerator>
        result_type operator()(UniformRandomNumberGenerator& urng);
      template <class UniformRandomNumberGenerator>
        result_type operator()(UniformRandomNumberGenerator& urng, const param_type& parm);
      // property functions
      result_type xmin() const;
      result_type xmax() const;
      param_type param() const;
      void param(const param_type& parm);
      result_type min() const;
      result_type max() const;
    };
  }
general_pdf_distribution();
     Effects: Constructs a general_pdf_distribution object with x_{min} = 0 and x_{max} = 1 such that p(x) = 1 for all
     x_{min} \leq x < x_{max}.
template <class Func>
general_pdf_distribution(result_type xmin, result_type xmax, Func pdf);
     Requires:
```

 a) pdf shall be callable with one argument of type result_type, and shall return values of a type convertible to double; 917 Numerics library

- b) $x_{\min} < x_{\max}$, and for all $x_{\min} \le x < x_{\max}$, pdf (x) shall return a value that is non-negative, non-NaN, and non-infinity; and
- c) the following relations shall hold:

$$0 < z = \int_{x_{\min}}^{x_{\max}} f(x) \, dx < \infty \,,$$

where f is the mathematical function corresponding to the supplied pdf. [*Note:* This implies that the user-supplied pdf need not be normalized. — end note]

Effects: Constructs a general_pdf_distribution object; xmin and xmax correspond to the respective parameters of the distribution and the corresponding probability density function is given by $\rho(x) = f(x)/z$.

```
result_type xmin() const;
```

5 Returns: The value of the xmin parameter with which the object was constructed.

```
result_type xmax() const;
```

6 Returns: The value of the xmax parameter with which the object was constructed.

26.5 Numeric arrays

[numarray]

26.5.1 Header <valarray> synopsis

[valarray.synopsis]

```
namespace std {
  template<class T> class valarray;
                                              // An array of type T
  class slice;
                                              // a BLAS-like slice out of an array
  template<class T> class slice_array;
                                             // a generalized slice out of an array
  class gslice;
  template<class T> class gslice_array;
                                             // a masked array
  template<class T> class mask_array;
  template<class T> class indirect_array;
                                             // an indirected array
  template<class T> void swap(valarray<T>&, valarray<T>&);
  template<class T> void swap(valarray<T>&&, valarray<T>&);
  template<class T> void swap(valarray<T>&, valarray<T>&&);
  \label{template} template < class T> \ valarray < T> \ operator* \ (const \ valarray < T> \&);
  \label{template} $$ $$ $$ $$ template < class T> valarray < T> \&, const T\&);
  template<class T> valarray<T> operator* (const T&, const valarray<T>&);
  template<class T> valarray<T> operator/ (const valarray<T>&, const valarray<T>&);
  template<class T> valarray<T> operator/ (const valarray<T>&, const T&);
  template<class T> valarray<T> operator/ (const T&, const valarray<T>&);
  template<class T> valarray<T> operator% (const valarray<T>&, const valarray<T>&);
  template<class T> valarray<T> operator% (const valarray<T>&, const T&);
  template<class T> valarray<T> operator% (const T&, const valarray<T>&);
  template<class T> valarray<T> operator+ (const valarray<T>&, const valarray<T>&);
  template<class T> valarray<T> operator+ (const valarray<T>&, const T&);
```

26.5 Numeric arrays Numerics library 918

```
template<class T> valarray<T> operator+ (const T&, const valarray<T>&);
template<class T> valarray<T> operator- (const valarray<T>&, const valarray<T>&);
\label{template} $$ $$ $$ $$ template < class T> \ valarray < T> \&, const T\&); $$
template<class T> valarray<T> operator- (const T&, const valarray<T>&);
template<class T> valarray<T> operator^ (const valarray<T>&, const valarray<T>&);
template<class T> valarray<T> operator^ (const valarray<T>&, const T&);
template<class T> valarray<T> operator^ (const T&, const valarray<T>&);
template<class T> valarray<T> operator& (const valarray<T>&, const valarray<T>&);
template<class T> valarray<T> operator& (const valarray<T>&, const T&);
template<class T> valarray<T> operator& (const T&, const valarray<T>&);
template<class T> valarray<T> operator| (const valarray<T>&, const valarray<T>&);
template<class T> valarray<T> operator| (const valarray<T>&, const T&);
template<class T> valarray<T> operator| (const T&, const valarray<T>&);
template<class T> valarray<T> operator<<(const valarray<T>&, const valarray<T>&);
template<class T> valarray<T> operator<<(const valarray<T>&, const T&);
template<class T> valarray<T> operator<<(const T&, const valarray<T>&);
template<class T> valarray<T> operator>>(const valarray<T>&, const valarray<T>&);
template<class T> valarray<T> operator>>(const valarray<T>&, const T&);
template<class T> valarray<T> operator>>(const T&, const valarray<T>&);
template<class T> valarray<bool> operator&&(const valarray<T>&, const valarray<T>&);
template<class T> valarray<bool> operator&&(const valarray<T>&, const T&);
template<class T> valarray<bool> operator&&(const T&, const valarray<T>&);
template<class T> valarray<bool> operator||(const valarray<T>&, const valarray<T>&);
template<class T> valarray<bool> operator||(const valarray<T>&, const T&);
template<class T> valarray<bool> operator||(const T&, const valarray<T>&);
  valarray<bool> operator==(const valarray<T>&, const valarray<T>&);
template<class T> valarray<bool> operator==(const valarray<T>&, const T&);
template<class T> valarray<bool> operator==(const T&, const valarray<T>&);
template<class T>
  valarray<bool> operator!=(const valarray<T>&, const valarray<T>&);
template<class T> valarray<bool> operator!=(const valarray<T>&, const T&);
template<class T> valarray<bool> operator!=(const T&, const valarray<T>&);
template<class T>
  valarray<bool> operator< (const valarray<T>&, const valarray<T>&);
template<class T> valarray<bool> operator< (const valarray<T>&, const T&);
template<class T> valarray<bool> operator< (const T&, const valarray<T>&);
template<class T>
  valarray<bool> operator> (const valarray<T>&, const valarray<T>&);
template<class T> valarray<bool> operator> (const valarray<T>&, const T&);
```

919 Numerics library 26.5 Numeric arrays

```
template<class T> valarray<bool> operator> (const T&, const valarray<T>&);
template<class T>
  valarray<bool> operator<=(const valarray<T>&, const valarray<T>&);
template<class T> valarray<bool> operator<=(const valarray<T>&, const T&);
template<class T> valarray<bool> operator<=(const T&, const valarray<T>&);
template<class T>
  valarray<bool> operator>=(const valarray<T>&, const valarray<T>&);
template<class T> valarray<bool> operator>=(const valarray<T>&, const T&);
template<class T> valarray<bool> operator>=(const T&, const valarray<T>&);
template<class T> valarray<T> abs (const valarray<T>&);
template<class T> valarray<T> acos (const valarray<T>&);
template<class T> valarray<T> asin (const valarray<T>&);
template<class T> valarray<T> atan (const valarray<T>&);
template<class T> valarray<T> atan2(const valarray<T>&, const valarray<T>&);
template<class T> valarray<T> atan2(const valarray<T>&, const T&);
template<class T> valarray<T> atan2(const T&, const valarray<T>&);
template<class T> valarray<T> cos (const valarray<T>&);
template<class T> valarray<T> cosh (const valarray<T>&);
template<class T> valarray<T> exp (const valarray<T>&);
template<class T> valarray<T> log (const valarray<T>&);
template<class T> valarray<T> log10(const valarray<T>&);
\label{template} $$ $$ $$ template < class T> \ valarray < T> \&, const \ valarray < T> \&); 
template<class T> valarray<T> pow(const valarray<T>&, const T&);
template<class T> valarray<T> pow(const T&, const valarray<T>&);
template<class T> valarray<T> sin (const valarray<T>&);
template<class T> valarray<T> sinh (const valarray<T>&);
template<class T> valarray<T> sqrt (const valarray<T>&);
template<class T> valarray<T> tan (const valarray<T>&);
\label{template} $$ $$ $$ template<class T> valarray<T> tanh (const valarray<T>&);
```

}

- The header <valarray> defines five class templates (valarray, slice_array, gslice_array, mask_array, and indirect_array), two classes (slice and gslice), and a series of related function templates for representing and manipulating arrays of values.
- 2 The valarray array classes are defined to be free of certain forms of aliasing, thus allowing operations on these classes to be optimized.
- 3 Any function returning a valarray<T> is permitted to return an object of another type, provided all the const member functions of valarray<T> are also applicable to this type. This return type shall not add more than two levels of template nesting over the most deeply nested argument type.²⁷⁷⁾
- 4 Implementations introducing such replacement types shall provide additional functions and operators as follows:

²⁷⁷⁾ Clause 18.2.1 recommends a minimum number of recursively nested template instantiations. This requirement thus indirectly suggests a minimum allowable complexity for valarray expressions.

26.5 Numeric arrays Numerics library 920

— for every function taking a const valarray<T>&, identical functions taking the replacement types shall be added:

- for every function taking two const valarray<T>& arguments, identical functions taking every combination of const valarray<T>& and replacement types shall be added.
- 5 In particular, an implementation shall allow a valarray<T> to be constructed from such replacement types and shall allow assignments and computed assignments of such types to valarray<T>, slice_array<T>, gslice_array<T>, mask_array<T> and indirect_array<T> objects.
- These library functions are permitted to throw a bad_alloc (18.5.2.1) exception if there are not sufficient resources available to carry out the operation. Note that the exception is not mandated.

26.5.2 Class template valarray

[template.valarray]

```
namespace std {
  template<class T> class valarray {
  public:
    typedef T value_type;
    // 26.5.2.1 construct/destroy:
    valarray();
    explicit valarray(size_t);
    valarray(const T&, size_t);
    valarray(const T*, size_t);
    valarray(const valarray&);
    valarray(valarray&&);
    valarray(const slice_array<T>&);
    valarray(const gslice_array<T>&);
    valarray(const mask_array<T>&);
    valarray(const indirect_array<T>&);
    ~valarray();
    // 26.5.2.2 assignment:
    valarray<T>& operator=(const valarray<T>&);
    valarray<T>& operator=(valarray<T>&&);
    valarray<T>& operator=(const T&);
    valarray<T>& operator=(const slice_array<T>&);
    valarray<T>& operator=(const gslice_array<T>&);
    valarray<T>& operator=(const mask_array<T>&);
    valarray<T>& operator=(const indirect_array<T>&);
    // 26.5.2.3 element access:
                      operator[](size_t) const;
    const T&
                      operator[](size_t);
    T&
    // 26.5.2.4 subset operations:
                      operator[](slice) const;
    valarray<T>
    slice_array<T>
                      operator[](slice);
                      operator[](const gslice&) const;
    valarray<T>
```

921 Numerics library 26.5 Numeric arrays

```
operator[](const gslice&);
  gslice_array<T>
 valarray<T>
                    operator[](const valarray<bool>&) const;
 mask_array<T>
                    operator[](const valarray<bool>&);
                    operator[](const valarray<size_t>&) const;
  valarray<T>
  indirect_array<T> operator[](const valarray<size_t>&);
  // 26.5.2.5 unary operators:
  valarray<T> operator+() const;
  valarray<T> operator-() const;
  valarray<T> operator~() const;
  valarray<bool> operator!() const;
  // 26.5.2.6 computed assignment:
 valarray<T>& operator*= (const T&);
 valarray<T>& operator/= (const T&);
 valarray<T>& operator%= (const T&);
 valarray<T>& operator+= (const T&);
 valarray<T>& operator-= (const T&);
 valarray<T>& operator^= (const T&);
 valarray<T>& operator&= (const T&);
 valarray<T>& operator|= (const T&);
  valarray<T>& operator<<=(const T&);</pre>
  valarray<T>& operator>>=(const T&);
 valarray<T>& operator*= (const valarray<T>&);
 valarray<T>& operator/= (const valarray<T>&);
 valarray<T>& operator%= (const valarray<T>&);
 valarray<T>& operator+= (const valarray<T>&);
 valarray<T>& operator-= (const valarray<T>&);
  valarray<T>& operator^= (const valarray<T>&);
 valarray<T>& operator|= (const valarray<T>&);
 valarray<T>& operator&= (const valarray<T>&);
  valarray<T>& operator<<=(const valarray<T>&);
  valarray<T>& operator>>=(const valarray<T>&);
  // 26.5.2.7 member functions:
  void swap(valarray&&);
 size_t size() const;
 Т
       sum() const;
 Т
       min() const;
       max() const;
 valarray<T> shift (int) const;
 valarray<T> cshift(int) const;
 valarray<T> apply(T func(T)) const;
 valarray<T> apply(T func(const T&)) const;
 void resize(size_t sz, T c = T());
};
```

26.5 Numeric arrays Numerics library 922

}

The class template valarray<T> is a one-dimensional smart array, with elements numbered sequentially from zero. It is a representation of the mathematical concept of an ordered set of values. The illusion of higher dimensionality may be produced by the familiar idiom of computed indices, together with the powerful subsetting capabilities provided by the generalized subscript operators.²⁷⁸⁾

An implementation is permitted to qualify any of the functions declared in <valarray> as inline.

26.5.2.1 valarray constructors

[valarray.cons]

valarray();

1

Effects: Constructs an object of class valarray<T>²⁷⁹⁾ which has zero length until it is passed into a library function as a modifiable lyalue or through a non-constant this pointer. (280)

```
explicit valarray(size_t);
```

The array created by this constructor has a length equal to the value of the argument. The elements of the array are constructed using the default constructor for the instantiating type T.

```
valarray(const T&, size_t);
```

The array created by this constructor has a length equal to the second argument. The elements of the array are initialized with the value of the first argument.

```
valarray(const T*, size_t);
```

The array created by this constructor has a length equal to the second argument n. The values of the elements of the array are initialized with the first n values pointed to by the first argument. If the value of the second argument is greater than the number of values pointed to by the first argument, the behavior is undefined.

```
valarray(const valarray<T>&);
```

The array created by this constructor has the same length as the argument array. The elements are initialized with the values of the corresponding elements of the argument array. 282)

```
valarray(valarray<T>&&);
```

The array created by this constructor has the same length as the argument array. The elements are initialized with the values of the corresponding elements of the argument array. After construction, v is in a valid but unspecified state.

²⁷⁸⁾ The intent is to specify an array template that has the minimum functionality necessary to address aliasing ambiguities and the proliferation of temporaries. Thus, the valarray template is neither a matrix class nor a field class. However, it is a very useful building block for designing such classes.

²⁷⁹⁾ For convenience, such objects are referred to as "arrays" throughout the remainder of 26.5.

²⁸⁰⁾ This default constructor is essential, since arrays of valarray are likely to prove may be useful. There shall also be a way to change the size of an array after initialization; this is supplied by the semantics of The length of an empty array can be increased after initialization with the resize member function.

²⁸¹⁾ This constructor is the preferred method for converting a C array to a valarray object.

²⁸²⁾ This copy constructor creates a distinct array rather than an alias. Implementations in which arrays share storage are permitted, but they shall implement a copy-on-reference mechanism to ensure that arrays are conceptually distinct.

923 Numerics library 26.5 Numeric arrays

```
7
         Complexity: Constant.
         Throws: Nothing.
8
   valarray(const slice_array<T>&);
   valarray(const gslice_array<T>&);
   valarray(const mask_array<T>&);
   valarray(const indirect_array<T>&);
         These conversion constructors convert one of the four reference templates to a valarray.
    ~valarray();
         The destructor is applied to every element of *this; an implementation may return all allocated memory.
10
   26.5.2.2 valarray assignment
                                                                                                    [valarray.assign]
   valarray<T>& operator=(const valarray<T>&);
1
         Each element of the *this array is assigned the value of the corresponding element of the argument array. The
         resulting behavior is undefined if the length of the argument array is not equal to the length of the *this array.
   valarray<T>& operator=(valarray<T>&&);
2
         Effects: *this obtains the value of v. After the assignment, v is in a valid but unspecified state.
3
         Complexity: Constant.
         Throws: Nothing.
4
   valarray<T>& operator=(const T&);
         The scalar assignment operator causes each element of the *this array to be assigned the value of the argument.
5
   valarray<T>& operator=(const slice_array<T>&);
   valarray<T>& operator=(const gslice_array<T>&);
   valarray<T>& operator=(const mask_array<T>&);
   valarray<T>& operator=(const indirect_array<T>&);
         Requires: The length of the array to which the argument refers equals size().
6
7
         These operators allow the results of a generalized subscripting operation to be assigned directly to a valarray.
8
         If the value of an element in the left-hand side of a valarray assignment operator depends on the value of another
         element in that left-hand side, the resulting behavior is undefined.
   26.5.2.3 valarray element access
                                                                                                    [valarray.access]
```

const T& operator[](size_t) const;

T& operator[](size_t);

When applied to a constant array, the subscript operator returns a reference to the corresponding element of the array. When applied to a non-constant array, the subscript operator returns a reference to the corresponding element of the array.

- Thus, the expression (a[i] = q, a[i]) == q evaluates as true for any non-constant valarray<T> a, any T q, and for any size_t i such that the value of i is less than the length of a.
- The expression &a[i+j] == &a[i] + j evaluates as true for all size_t i and size_t j such that i+j is less than the length of the non-constant array a.
- Likewise, the expression &a[i] != &b[j] evaluates as true for any two non-constant arrays a and b and for any size_t i and size_t j such that i is less than the length of a and j is less than the length of b. This property indicates an absence of aliasing and may be used to advantage by optimizing compilers. 283)
- The reference returned by the subscript operator for a non-constant array is guaranteed to be valid until the member function resize(size_t, T) (26.5.2.7) is called for that array or until the lifetime of that array ends, whichever happens first.
- If the subscript operator is invoked with a size_t argument whose value is not less than the length of the array, the behavior is undefined.

26.5.2.4 valarray subset operations

[valarray.sub]

```
valarray<T> operator[](slice) const;
slice_array<T> operator[](slice);
valarray<T> operator[](const gslice&) const;
gslice_array<T> operator[](const gslice&);
valarray<T> operator[](const valarray<bool>&) const;
mask_array<T> operator[](const valarray<bool>&);
valarray<T> operator[](const valarray<size_t>&) const;
indirect_array<T> operator[](const valarray<size_t>&);
```

Each of these operations returns a subset of the array. The const-qualified versions return this subset as a new valarray. The non-const versions return a class template object which has reference semantics to the original array.

26.5.2.5 valarray unary operators

1

1

[valarray.unary]

```
valarray<T> operator+() const;
valarray<T> operator-() const;
valarray<T> operator^() const;
valarray<bool> operator!() const;
```

Each of these operators may only be instantiated for a type T to which the indicated operator can be applied and for which the indicated operator returns a value which is of type T (bool for operator!) or which may be unambiguously implicitly converted to type T (bool for operator!).

²⁸³⁾ Compilers may take advantage of inlining, constant propagation, loop fusion, tracking of pointers obtained from operator new, and other techniques to generate efficient valarrays.

Each of these operators returns an array whose length is equal to the length of the array. Each element of the returned array is initialized with the result of applying the indicated operator to the corresponding element of the array.

26.5.2.6 valarray computed assignment

[valarray.cassign]

```
valarray<T>& operator*= (const valarray<T>&);
valarray<T>& operator/= (const valarray<T>&);
valarray<T>& operator%= (const valarray<T>&);
valarray<T>& operator+= (const valarray<T>&);
valarray<T>& operator-= (const valarray<T>&);
valarray<T>& operator^= (const valarray<T>&);
valarray<T>& operator^= (const valarray<T>&);
valarray<T>& operator&= (const valarray<T>&);
valarray<T>& operator|= (const valarray<T>&);
valarray<T>& operator|= (const valarray<T>&);
valarray<T>& operator<<=(const valarray<T>&);
valarray<T>& operator>>=(const valarray<T>&);
```

- Each of these operators may only be instantiated for a type T to which the indicated operator can be applied. Each of these operators performs the indicated operation on each of its elements and the corresponding element of the argument array.
- The array is then returned by reference.
- If the array and the argument array do not have the same length, the behavior is undefined. The appearance of an array on the left-hand side of a computed assignment does not invalidate references or pointers.
- If the value of an element in the left-hand side of a valarray computed assignment operator depends on the value of another element in that left hand side, the resulting behavior is undefined.

```
valarray<T>& operator*= (const T&);
valarray<T>& operator/= (const T&);
valarray<T>& operator%= (const T&);
valarray<T>& operator+= (const T&);
valarray<T>& operator-= (const T&);
valarray<T>& operator^= (const T&);
valarray<T>& operator%= (const T&);
valarray<T>& operator%= (const T&);
valarray<T>& operator|= (const T&);
valarray<T>& operator<=(const T&);
valarray<T>& operator<=(const T&);
valarray<T>& operator<>=(const T&);
```

- Each of these operators may only be instantiated for a type T to which the indicated operator can be applied.
- Each of these operators applies the indicated operation to each element of the array and the non-array argument.
- 7 The array is then returned by reference.
- The appearance of an array on the left-hand side of a computed assignment does *not* invalidate references or pointers to the elements of the array.

26.5.2.7 valarray member functions

[valarray.members]

```
void swap(valarray&& v);
```

- 1 Effects: *this obtains the value of v. v obtains the value of *this.
- 2 *Complexity:* Constant.
- 3 *Throws:* Nothing.

```
size_t size() const;
```

This function returns the number of elements in the array.

```
T sum() const;
```

This function may only be instantiated for a type T to which operator+= can be applied. This function returns the sum of all the elements of the array.

If the array has length 0, the behavior is undefined. If the array has length 1, sum() returns the value of element 0. Otherwise, the returned value is calculated by applying operator+= to a copy of an element of the array and all other elements of the array in an unspecified order.

```
T min() const;
```

This function returns the minimum value contained in *this. The value returned for an array of length 0 is undefined. For an array of length 1, the value of element 0 is returned. For all other array lengths, the determination is made using operator<.

```
T max() const;
```

This function returns the maximum value contained in *this. The value returned for an array of length 0 is undefined. For an array of length 1, the value of element 0 is returned. For all other array lengths, the determination is made using operator<.

```
valarray<T> shift(int n) const;
```

- This function returns an object of class valarray<T> of length size(), each of whose elements *I* is (*this)[I + n] if I + n is non-negative and less than size(), otherwise T(). Thus if element zero is taken as the leftmost element, a positive value of n shifts the elements left n places, with zero fill.
- 9 [Example: If the argument has the value -2, the first two elements of the result will be constructed using the default constructor; the third element of the result will be assigned the value of the first element of the argument; etc. —end example]

```
valarray<T> cshift(int n) const;
```

This function returns an object of class valarray<T>, of length size(), each of whose elements *I* is (*this)[(I + n) % size()]. Thus, if element zero is taken as the leftmost element, a positive value of n shifts the elements circularly left n places.

```
valarray<T> apply(T func(T)) const;
valarray<T> apply(T func(const T&)) const;
```

These functions return an array whose length is equal to the array. Each element of the returned array is assigned the value returned by applying the argument function to the corresponding element of the array.

927 Numerics library 26.5 Numeric arrays

```
void resize(size_t sz, T c = T());
```

This member function changes the length of the *this array to sz and then assigns to each element the value of the second argument. Resizing invalidates all pointers and references to elements in the array.

26.5.3 valarray non-member operations

[valarray.nonmembers]

26.5.3.1 valarray binary operators

[valarray.binary]

```
template<class T> valarray<T> operator*
    (const valarray<T>&, const valarray<T>&);
template<class T> valarray<T> operator/
    (const valarray<T>&, const valarray<T>&);
template<class T> valarray<T> operator%
    (const valarray<T>&, const valarray<T>&);
template<class T> valarray<T> operator+
    (const valarray<T>&, const valarray<T>&);
template<class T> valarray<T> operator-
    (const valarray<T>&, const valarray<T>&);
template<class T> valarray<T> operator^
    (const valarray<T>&, const valarray<T>&);
template<class T> valarray<T> operator&
    (const valarray<T>&, const valarray<T>&);
template<class T> valarray<T> operator|
    (const valarray<T>&, const valarray<T>&);
template<class T> valarray<T> operator<<
    (const valarray<T>&, const valarray<T>&);
template<class T> valarray<T> operator>>
    (const valarray<T>&, const valarray<T>&);
```

Each of these operators may only be instantiated for a type T to which the indicated operator can be applied and for which the indicated operator returns a value which is of type T or which can be unambiguously implicitly converted to type T.

Each of these operators returns an array whose length is equal to the lengths of the argument arrays. Each element of the returned array is initialized with the result of applying the indicated operator to the corresponding elements of the argument arrays.

If the argument arrays do not have the same length, the behavior is undefined.

```
template<class T> valarray<T> operator* (const valarray<T>&, const T&); template<class T> valarray<T> operator* (const T&, const valarray<T>&); template<class T> valarray<T> operator/ (const valarray<T>&, const T&); template<class T> valarray<T> operator/ (const T&, const valarray<T>&); template<class T> valarray<T> operator/ (const valarray<T>&, const T&); template<class T> valarray<T> operator/ (const T&, const valarray<T>&); template<class T> valarray<T> operator/ (const T&, const valarray<T>&); template<class T> valarray<T> operator+ (const valarray<T>&, const T&); template<class T> valarray<T> operator+ (const T&, const valarray<T>&); template<class T> valarray<T> operator- (const valarray<T>&, const T&); template<class T> valarray<T> operator- (const valarray<T>&, const T&);
```

```
template<class T> valarray<T> operator^ (const valarray<T>&, const T&);
template<class T> valarray<T> operator^ (const T&, const valarray<T>&);
template<class T> valarray<T> operator& (const valarray<T>&, const T&);
template<class T> valarray<T> operator& (const T&, const valarray<T>&);
template<class T> valarray<T> operator| (const valarray<T>&, const T&);
template<class T> valarray<T> operator| (const T&, const valarray<T>&);
template<class T> valarray<T> operator| (const T&, const valarray<T>&);
template<class T> valarray<T> operator<(const valarray<T>&, const T&);
template<class T> valarray<T> operator<(const T&, const valarray<T>&);
template<class T> valarray<T> operator>(const valarray<T>&, const T&);
template<class T> valarray<T> operator>(const T&, const valarray<T>&);
```

- Each of these operators may only be instantiated for a type T to which the indicated operator can be applied and for which the indicated operator returns a value which is of type T or which can be unambiguously implicitly converted to type T.
- Each of these operators returns an array whose length is equal to the length of the array argument. Each element of the returned array is initialized with the result of applying the indicated operator to the corresponding element of the array argument and the non-array argument.

26.5.3.2 valarray logical operators

[valarray.comparison]

```
template<class T> valarray<bool> operator==
    (const valarray<T>&, const valarray<T>&);
template<class T> valarray<bool> operator!=
    (const valarray<T>&, const valarray<T>&);
template<class T> valarray<bool> operator<
    (const valarray<T>&, const valarray<T>&);
template<class T> valarray<bool> operator>
    (const valarray<T>&, const valarray<T>&);
template<class T> valarray<bool> operator<=</pre>
    (const valarray<T>&, const valarray<T>&);
template<class T> valarray<bool> operator>=
    (const valarray<T>&, const valarray<T>&);
template<class T> valarray<bool> operator&&
    (const valarray<T>&, const valarray<T>&);
template<class T> valarray<bool> operator||
    (const valarray<T>&, const valarray<T>&);
```

- Each of these operators may only be instantiated for a type T to which the indicated operator can be applied and for which the indicated operator returns a value which is of type bool or which can be unambiguously implicitly converted to type bool.
- Each of these operators returns a bool array whose length is equal to the length of the array arguments. Each element of the returned array is initialized with the result of applying the indicated operator to the corresponding elements of the argument arrays.
- If the two array arguments do not have the same length, the behavior is undefined.

```
template<class T> valarray<bool> operator==(const valarray<T>&, const T&);
template<class T> valarray<bool> operator==(const T&, const valarray<T>&);
```

929 Numerics library 26.5 Numeric arrays

```
template<class T> valarray<bool> operator!=(const valarray<T>&, const T&); template<class T> valarray<bool> operator!=(const T&, const valarray<T>&); template<class T> valarray<bool> operator< (const valarray<T>&, const T&); template<class T> valarray<bool> operator< (const T&, const valarray<T>&); template<class T> valarray<bool> operator> (const Valarray<T>&, const T&); template<class T> valarray<bool> operator> (const Valarray<T>&, const T&); template<class T> valarray<bool> operator> (const Valarray<T>&, const T&); template<class T> valarray<bool> operator>=(const Valarray<T>&, const T&); template<class T> valarray<bool> operator&&(const Valarray<T>&, const T&); template<class T> valarray<bool> operator&&(const Valarray<T>&, const T&); template<class T> valarray<bool> operator||(const Valarray<T>&, const T&);
```

- Each of these operators may only be instantiated for a type T to which the indicated operator can be applied and for which the indicated operator returns a value which is of type bool or which can be unambiguously implicitly converted to type bool.
- Each of these operators returns a bool array whose length is equal to the length of the array argument. Each element of the returned array is initialized with the result of applying the indicated operator to the corresponding element of the array and the non-array argument.

26.5.3.3 valarray transcendentals

[valarray.transcend]

```
template<class T> valarray<T> abs (const valarray<T>&);
template<class T> valarray<T> acos (const valarray<T>&);
template<class T> valarray<T> asin (const valarray<T>&);
template<class T> valarray<T> atan (const valarray<T>&);
template<class T> valarray<T> atan2
    (const valarray<T>&, const valarray<T>&);
template<class T> valarray<T> atan2(const valarray<T>&, const T&);
template<class T> valarray<T> atan2(const T&, const valarray<T>&);
template<class T> valarray<T> cos (const valarray<T>&);
template<class T> valarray<T> cosh (const valarray<T>&);
template<class T> valarray<T> exp (const valarray<T>&);
template<class T> valarray<T> log (const valarray<T>&);
template<class T> valarray<T> log10(const valarray<T>&);
template<class T> valarray<T> pow
    (const valarray<T>&, const valarray<T>&);
template<class T> valarray<T> pow (const valarray<T>&, const T&);
template<class T> valarray<T> pow (const T&, const valarray<T>&);
template<class T> valarray<T> sin (const valarray<T>&);
template<class T> valarray<T> sinh (const valarray<T>&);
template<class T> valarray<T> sqrt (const valarray<T>&);
template<class T> valarray<T> tan (const valarray<T>&);
template<class T> valarray<T> tanh (const valarray<T>&);
```

Each of these functions may only be instantiated for a type T to which a unique function with the indicated name can be applied (unqualified). This function shall return a value which is of type T or which can be unambiguously implicitly converted to type T.

26.5.3.4 valarray specialized algorithms

1

1

2

[valarray.special]

```
template <class T> void swap(valarray<T>& x, valarray<T>& y); template <class T> void swap(valarray<T>&& x, valarray<T>& y); template <class T> void swap(valarray<T>& x, valarray<T>& y); Effects: x.swap(y).
```

26.5.4 Class slice [class.slice]

```
namespace std {
  class slice {
   public:
     slice();
     slice(size_t, size_t, size_t);

     size_t start() const;
     size_t size() const;
     size_t stride() const;
};
}
```

The slice class represents a BLAS-like slice from an array. Such a slice is specified by a starting index, a length, and a stride. 284)

26.5.4.1 slice constructors

[cons.slice]

```
slice();
slice(size_t start, size_t length, size_t stride);
slice(const slice&);
```

The default constructor is equivalent to slice(0, 0, 0). A default constructor is provided only to permit the declaration of arrays of slices. The constructor with arguments for a slice takes a start, length, and stride parameter.

[Example: slice(3, 8, 2) constructs a slice which selects elements 3, 5, 7, ... 17 from an array. —end example]

26.5.4.2 slice access functions

[slice.access]

²⁸⁴⁾ BLAS stands for *Basic Linear Algebra Subprograms*. C++ programs may instantiate this class. See, for example, Dongarra, Du Croz, Duff, and Hammerling: *A set of Level 3 Basic Linear Algebra Subprograms*; Technical Report MCS-P1-0888, Argonne National Laboratory (USA), Mathematics and Computer Science Division, August, 1988.

931 Numerics library 26.5 Numeric arrays

```
size_t start() const;
size_t size() const;
size_t stride() const;
```

These functions return the start, length, or stride specified by a slice object.

26.5.5 Class template slice_array

[template.slice.array]

```
namespace std {
  template <class T> class slice_array {
  public:
    typedef T value_type;
    void operator= (const valarray<T>&) const;
    void operator*= (const valarray<T>&) const;
    void operator/= (const valarray<T>&) const;
    void operator%= (const valarray<T>&) const;
    void operator+= (const valarray<T>&) const;
    void operator = (const valarray < T > &) const;
    void operator^= (const valarray<T>&) const;
    void operator&= (const valarray<T>&) const;
    void operator|= (const valarray<T>&) const;
    void operator<<=(const valarray<T>&) const;
    void operator>>=(const valarray<T>&) const;
    slice_array(const slice_array&);
   "slice_array();
    const slice_array& operator=(const slice_array&) const;
  void operator=(const T&) const;
    slice_array() = delete;
                                  // as implied by declaring copy constructor above
 };
}
```

1 The slice_array template is a helper template used by the slice subscript operator

```
slice_array<T> valarray<T>::operator[](slice);
```

It has reference semantics to a subset of an array specified by a slice object.

2 [Example: The expression a[slice(1, 5, 3)] = b; has the effect of assigning the elements of b to a slice of the elements in a. For the slice shown, the elements selected from a are 1, 4, ..., 13. —end example]

26.5.5.1 slice_array assignment

1

[slice.arr.assign]

```
void operator=(const valarray<T>&) const;
const slice_array& operator=(const slice_array&) const;
```

These assignment operators have reference semantics, assigning the values of the argument array elements to selected elements of the valarray<T> object to which the slice_array object refers.

26.5.5.2 slice_array computed assignment

[slice.arr.comp.assign]

```
void operator*= (const valarray<T>&) const;
void operator/= (const valarray<T>&) const;
void operator%= (const valarray<T>&) const;
void operator+= (const valarray<T>&) const;
void operator-= (const valarray<T>&) const;
void operator^= (const valarray<T>&) const;
void operator&= (const valarray<T>&) const;
void operator|= (const valarray<T>&) const;
void operator<= (const valarray<T>&) const;
void operator<<=(const valarray<T>&) const;
void operator<>=(const valarray<T>&) const;
void operator>>=(const valarray<T>&) const;
```

These computed assignments have reference semantics, applying the indicated operation to the elements of the argument array and selected elements of the valarray<T> object to which the slice_array object refers.

26.5.5.3 slice_array fill function

[slice.arr.fill]

void operator=(const T&) const;

This function has reference semantics, assigning the value of its argument to the elements of the valarray<T> object to which the slice_array object refers.

26.5.6 The gslice class

1

[class.gslice]

- This class represents a generalized slice out of an array. A gslice is defined by a starting offset (s), a set of lengths (l_j) , and a set of strides (d_j) . The number of lengths shall equal the number of strides.
- A gslice represents a mapping from a set of indices (i_j) , equal in number to the number of strides, to a single index k. It is useful for building multidimensional array classes using the valarray template, which is one-dimensional. The set of one-dimensional index values specified by a gslice are

$$k = s + \sum_{j} i_{j} d_{j}$$

where the multidimensional indices i_i range in value from 0 to $l_{ii} - 1$.

3 [Example: The gslice specification

```
start = 3
length = {2, 4, 3}
stride = {19, 4, 1}
```

yields the sequence of one-dimensional indices

$$k = 3 + (0,1) \times 19 + (0,1,2,3) \times 4 + (0,1,2) \times 1$$

which are ordered as shown in the following table:

$$\begin{array}{rclcrcr} (i_0, & i_1, & i_2, & k) & = & \\ & (0, & 0, & 0, & 3), \\ & (0, & 0, & 1, & 4), \\ & (0, & 0, & 2, & 5), \\ & (0, & 1, & 0, & 7), \\ & (0, & 1, & 1, & 8), \\ & (0, & 1, & 2, & 9), \\ & (0, & 2, & 0, & 11), \\ & (0, & 2, & 1, & 12), \\ & (0, & 2, & 2, & 13), \\ & (0, & 3, & 0, & 15), \\ & (0, & 3, & 1, & 16), \\ & (0, & 3, & 2, & 17), \\ & (1, & 0, & 0, & 22), \\ & (1, & 0, & 1, & 23), \\ & \dots & \\ & & & & \\ & & & & \\ & & & & \\ & & & & \\ & & & & & \\ & & & \\ & & & & \\ & & & & \\ & & & & \\ & & & & \\ & & & \\ & & & & \\ & & & & \\ & & & & \\ & & & \\ & & & & \\ & & & & \\ & & & \\ & & & & \\ & & & & \\ & & & \\ & & & & \\$$

That is, the highest-ordered index turns fastest. — end example]

- 4 It is possible to have degenerate generalized slices in which an address is repeated.
- [Example: If the stride parameters in the previous example are changed to {1, 1, 1}, the first few elements of the resulting sequence of indices will be

— end example]

If a degenerate slice is used as the argument to the non-const version of operator[](const gslice&), the resulting behavior is undefined.

26.5.6.1 gslice constructors

[gslice.cons]

The default constructor is equivalent to gslice(0, valarray<size_t>(), valarray<size_t>()). The constructor with arguments builds a gslice based on a specification of start, lengths, and strides, as explained in the previous section.

26.5.6.2 gslice access functions

[gslice.access]

```
size_t start() const;
valarray<size_t> size() const;
valarray<size_t> stride() const;
```

These access functions return the representation of the start, lengths, or strides specified for the gslice.

26.5.7 Class template gslice_array

[template.gslice.array]

```
namespace std {
  template <class T> class gslice_array {
    typedef T value_type;
    void operator= (const valarray<T>&) const;
    void operator*= (const valarray<T>&) const;
    void operator/= (const valarray<T>&) const;
    void operator%= (const valarray<T>&) const;
    void operator+= (const valarray<T>&) const;
    void operator == (const valarray < T > &) const;
    void operator^= (const valarray<T>&) const;
    void operator&= (const valarray<T>&) const;
    void operator|= (const valarray<T>&) const;
    void operator<<=(const valarray<T>&) const;
    void operator>>=(const valarray<T>&) const;
    gslice_array(const gslice_array&);
    ~gslice_array();
    const gslice_array& operator=(const gslice_array&) const;
    void operator=(const T&) const;
    gslice_array() = delete;
                                  // as implied by declaring copy constructor above
 };
}
```

This template is a helper template used by the slice subscript operator

935 Numerics library

```
gslice_array<T> valarray<T>::operator[](const gslice&);
```

- It has reference semantics to a subset of an array specified by a gslice object.
- Thus, the expression a[gslice(1, length, stride)] = b has the effect of assigning the elements of b to a generalized slice of the elements in a.

26.5.7.1 gslice_array assignment

[gslice.array.assign]

```
void operator=(const valarray<T>&) const;
const gslice_array& operator=(const gslice_array&) const;
```

These assignment operators have reference semantics, assigning the values of the argument array elements to selected elements of the valarray<T> object to which the gslice_array refers.

26.5.7.2 gslice_array

1

1

1

[gslice.array.comp.assign]

```
void operator*= (const valarray<T>&) const;
void operator/= (const valarray<T>&) const;
void operator%= (const valarray<T>&) const;
void operator+= (const valarray<T>&) const;
void operator-= (const valarray<T>&) const;
void operator^= (const valarray<T>&) const;
void operator&= (const valarray<T>&) const;
void operator|= (const valarray<T>&) const;
void operator<<=(const valarray<T>&) const;
void operator<>=(const valarray<T>&) const;
void operator>>=(const valarray<T>&) const;
```

These computed assignments have reference semantics, applying the indicated operation to the elements of the argument array and selected elements of the valarray<T> object to which the gslice_array object refers.

26.5.7.3 gslice_array fill function

[gslice.array.fill]

```
void operator=(const T&) const;
```

This function has reference semantics, assigning the value of its argument to the elements of the valarray<T> object to which the gslice_array object refers.

26.5.8 Class template mask_array

[template.mask.array]

```
namespace std {
  template <class T> class mask_array {
  public:
    typedef T value_type;

  void operator= (const valarray<T>&) const;
  void operator*= (const valarray<T>&) const;
  void operator/= (const valarray<T>&) const;
```

```
void operator%= (const valarray<T>&) const;
    void operator+= (const valarray<T>&) const;
    void operator-= (const valarray<T>&) const;
    void operator^= (const valarray<T>&) const;
    void operator&= (const valarray<T>&) const;
    void operator|= (const valarray<T>&) const;
    void operator<<=(const valarray<T>&) const;
    void operator>>=(const valarray<T>&) const;
   mask_array(const mask_array&);
   ~mask_array();
   const mask_array& operator=(const mask_array&) const;
   void operator=(const T&) const;
   mask_array() = delete;
                                  // as implied by declaring copy constructor above
 };
}
```

1 This template is a helper template used by the mask subscript operator:

```
mask_array<T> valarray<T>::operator[](const valarray<bool>&).
```

It has reference semantics to a subset of an array specified by a boolean mask. Thus, the expression a [mask] = b; has the effect of assigning the elements of b to the masked elements in a (those for which the corresponding element in mask is true.)

26.5.8.1 mask_array assignment

2

1

1

[mask.array.assign]

```
void operator=(const valarray<T>&) const;
const mask_array& operator=(const mask_array&) const;
```

These assignment operators have reference semantics, assigning the values of the argument array elements to selected elements of the valarray<T> object to which it refers.

26.5.8.2 mask_array computed assignment

[mask.array.comp.assign]

```
void operator*= (const valarray<T>&) const;
void operator/= (const valarray<T>&) const;
void operator%= (const valarray<T>&) const;
void operator+= (const valarray<T>&) const;
void operator-= (const valarray<T>&) const;
void operator^= (const valarray<T>&) const;
void operator&= (const valarray<T>&) const;
void operator|= (const valarray<T>&) const;
void operator<<=(const valarray<T>&) const;
void operator<>=(const valarray<T>&) const;
void operator>>=(const valarray<T>&) const;
```

These computed assignments have reference semantics, applying the indicated operation to the elements of the argument array and selected elements of the valarray<T> object to which the mask object refers.

Numerics library 26.5 Numeric arrays

26.5.8.3 mask_array fill function

[mask.array.fill]

```
void operator=(const T&) const;
```

This function has reference semantics, assigning the value of its argument to the elements of the valarray<T> object to which the mask_array object refers.

26.5.9 Class template indirect_array

[template.indirect.array]

```
namespace std {
  template <class T> class indirect_array {
  public:
    typedef T value_type;
    void operator= (const valarray<T>&) const;
    void operator*= (const valarray<T>&) const;
    void operator/= (const valarray<T>&) const;
    void operator%= (const valarray<T>&) const;
    void operator+= (const valarray<T>&) const;
    void operator = (const valarray < T > &) const;
    void operator^= (const valarray<T>&) const;
    void operator&= (const valarray<T>&) const;
    void operator|= (const valarray<T>&) const;
    void operator<<=(const valarray<T>&) const;
    void operator>>=(const valarray<T>&) const;
    indirect_array(const indirect_array&);
   ~indirect_array();
    const indirect_array& operator=(const indirect_array&) const;
    void operator=(const T&) const;
    indirect_array() = delete;
                                      // as implied by declaring copy constructor above
  };
}
```

1 This template is a helper template used by the indirect subscript operator

```
\verb|indirect_array<T>| := operator[](const valarray<size_t>\&).
```

It has reference semantics to a subset of an array specified by an indirect_array. Thus the expression a [indirect] = b; has the effect of assigning the elements of b to the elements in a whose indices appear in indirect.

26.5.9.1 indirect_array assignment

2

[indirect.array.assign]

```
void operator=(const valarray<T>&) const;
const indirect_array& operator=(const indirect_array&) const;
```

- These assignment operators have reference semantics, assigning the values of the argument array elements to selected elements of the valarray<T> object to which it refers.
- If the indirect_array specifies an element in the valarray<T> object to which it refers more than once, the behavior is undefined.
- 3 [Example:

```
int addr[] = {2, 3, 1, 4, 4};
valarray<size_t> indirect(addr, 5);
valarray<double> a(0., 10), b(1., 5);
a[indirect] = b;
```

results in undefined behavior since element 4 is specified twice in the indirection. —end example]

26.5.9.2 indirect_array computed assignment

[indirect.array.comp.assign]

```
void operator*= (const valarray<T>&) const;
void operator/= (const valarray<T>&) const;
void operator%= (const valarray<T>&) const;
void operator+= (const valarray<T>&) const;
void operator-= (const valarray<T>&) const;
void operator^= (const valarray<T>&) const;
void operator&= (const valarray<T>&) const;
void operator|= (const valarray<T>&) const;
void operator<=(const valarray<T>&) const;
void operator<=(const valarray<T>&) const;
void operator>>=(const valarray<T>&) const;
```

- These computed assignments have reference semantics, applying the indicated operation to the elements of the argument array and selected elements of the valarray<T> object to which the indirect_array object refers.
- If the indirect_array specifies an element in the valarray<T> object to which it refers more than once, the behavior is undefined.

26.5.9.3 indirect_array fill function

[indirect.array.fill]

```
void operator=(const T&) const;
```

This function has reference semantics, assigning the value of its argument to the elements of the valarray<T> object to which the indirect_array object refers.

26.6 Generalized numeric operations

[numeric.ops]

Header < numeric > synopsis

1

```
namespace std {
  template <class InputIterator, class T>
    T accumulate(InputIterator first, InputIterator last, T init);
  template <class InputIterator, class T, class BinaryOperation>
    T accumulate(InputIterator first, InputIterator last, T init,
```

}

```
BinaryOperation binary_op);
template <class InputIterator1, class InputIterator2, class T>
  T inner_product(InputIterator1 first1, InputIterator1 last1,
                  InputIterator2 first2, T init);
template <class InputIterator1, class InputIterator2, class T,
          class BinaryOperation1, class BinaryOperation2>
  T inner_product(InputIterator1 first1, InputIterator1 last1,
                  InputIterator2 first2, T init,
                  BinaryOperation1 binary_op1,
                  BinaryOperation2 binary_op2);
template <class InputIterator, class OutputIterator>
  OutputIterator partial_sum(InputIterator first,
                             InputIterator last,
                              OutputIterator result);
template <class InputIterator, class OutputIterator,</pre>
          class BinaryOperation>
  OutputIterator partial_sum(InputIterator first,
                              InputIterator last,
                              OutputIterator result,
                              BinaryOperation binary_op);
template <class InputIterator, class OutputIterator>
  OutputIterator adjacent_difference(InputIterator first,
                                      InputIterator last,
                                      OutputIterator result);
template <class InputIterator, class OutputIterator,</pre>
          class BinaryOperation>
  OutputIterator adjacent_difference(InputIterator first,
                                      InputIterator last,
                                      OutputIterator result,
                                      BinaryOperation binary_op);
```

The requirements on the types of algorithms' arguments that are described in the introduction to clause 25 also apply to the following algorithms.

26.6.1 Accumulate [accumulate]

Effects: Computes its result by initializing the accumulator acc with the initial value init and then modifies it with acc = acc + *i or acc = binary_op(acc, *i) for every iterator i in the range [first,last) in

```
order.<sup>285)</sup>
```

1

1

2 Requires: T shall meet the requirements of CopyConstructible (34) and Assignable (23.1) types. In the range [first,last], binary_op shall neither modify elements nor invalidate iterators or subranges.²⁸⁶⁾

26.6.2 Inner product [inner.product]

Effects: Computes its result by initializing the accumulator acc with the initial value init and then modifying it with acc = acc + (*i1) * (*i2) or acc = binary_op1(acc, binary_op2(*i1, *i2)) for every iterator i1 in the range [first,last) and iterator i2 in the range [first2,first2 + (last - first)) in order.

2 Requires: T shall meet the requirements of CopyConstructible (34) and Assignable (23.1) types. In the ranges [first,last] and [first2,first2 + (last - first)] binary_op1 and binary_op2 shall neither modify elements nor invalidate iterators or subranges.²⁸⁷⁾

26.6.3 Partial sum [partial.sum]

```
template <class InputIterator, class OutputIterator>
OutputIterator partial_sum(
   InputIterator first, InputIterator last,
   OutputIterator result);
template
   <class InputIterator, class OutputIterator, class BinaryOperation>
   OutputIterator partial_sum(
        InputIterator first, InputIterator last,
        OutputIterator result, BinaryOperation binary_op);

        Effects: Assigns to every element referred to by iterator i in the range [result,result + (last - first))
        a value correspondingly equal to
        ((...(*first + *(first + 1)) + ...) + *(first + (i - result)))
```

²⁸⁵⁾ accumulate is similar to the APL reduction operator and Common Lisp reduce function, but it avoids the difficulty of defining the result of reduction on an empty sequence by always requiring an initial value.

²⁸⁶⁾The use of fully closed ranges is intentional

²⁸⁷⁾The use of fully closed ranges is intentional

941 Numerics library 26.7 C Library

binary_op(*first, *(first + 1)),...), *(first + (i - result)))

```
Returns: result + (last - first).
2
3
        Complexity: Exactly (last - first) - 1 applications of binary_op.
        Requires: In the ranges [first,last] and [result,result + (last - first)] binary_op shall neither
4
        modify elements nor invalidate iterators or subranges.<sup>288)</sup>
        Remarks: result may be equal to first.
5
   26.6.4 Adjacent difference
                                                                                           [adjacent.difference]
   template <class InputIterator, class OutputIterator>
     OutputIterator adjacent_difference(
       InputIterator first, InputIterator last,
       OutputIterator result);
   template <class InputIterator, class OutputIterator, class BinaryOperation>
     OutputIterator adjacent_difference(
       InputIterator first, InputIterator last,
       OutputIterator result,
       BinaryOperation binary_op);
        Effects: Assigns to every element referred to by iterator i in the range [result + 1,result + (last -
1
        first)) a value correspondingly equal to
           *(first + (i - result)) - *(first + (i - result) - 1)
           binary_op(*(first + (i - result)), *(first + (i - result) - 1)).
        result gets the value of *first.
        Requires: In the ranges [first,last] and [result,result + (last - first)], binary_op shall neither
2
        modify elements nor invalidate iterators or subranges.<sup>289)</sup>
3
        Remarks: result may be equal to first.
        Returns: result + (last - first).
        Complexity: Exactly (last - first) - 1 applications of binary_op.
5
   26.7 C Library
                                                                                                       [c.math]
```

- The header <ctgmath> simply includes the headers <ccomplex> and <cmath>.
- [Note: The overloads provided in C99 by magic macros are already provided in <ccomplex> and <cmath> by "sufficient" additional overloads. — end note]

4

binary_op(binary_op(...,

²⁸⁸⁾The use of fully closed ranges is intentional.

²⁸⁹⁾The use of fully closed rangs is intentional.

26.7 C Library Numerics library 942

- 3 The header <tgmath.h> effectively includes the headers <complex.h> and <math.h>.
- 4 Tables 111 and 112 describe headers <cmath>²⁹⁰⁾ and <cstdlib>, respectively.

TD 1 1	4 4 4	TT 1		
Table	111:	Header	<cmath></cmath>	SVnons18

Type	Name(s)			
Macros:				
FP_FAST_FMA	FP_ILOGBNAN	FP_SUBNORMAL	HUGE_VALL	MATH_ERRNO
FP_FAST_FMAF	FP_INFINITE	FP_ZERO	INFINITY	MATH_ERREXCEPT
FP_FAST_FMAL	FP_NAN	HUGE_VAL	NAN	math_errhandling
FP_ILOGBO	FP_NORMAL	HUGE_VALF		
Types:	double_t	float_t		
Functions :				
abs	cosh	fmod	logb	rint
acos	erf	frexp	lrint	round
acosh	erfc	hypot	lround	scalbln
asin	exp	ilogb	modf	scalbn
asinh	exp2	ldexp	nan	sin
atan	expm1	lgamma	nearbyint	sinh
atan2	fabs	llrint	nextafter	sqrt
atanh	fdim	llround	${\tt nexttoward}$	tan
cbrt	floor	log	pow	tanh
ceil	fma	log10	remainder	tgamma
copysign	fmax	log1p	remquo	trunc
cos	fmin	log2		
Templates:				
fpclassify	isgreaterequal	islessequal	isnan	isunordered
isfinite	isinf	islessgreater	isnormal	signbit
isgreater	isless			

- 5 The contents of these headers are the same as the Standard C library headers <math.h> and <stdlib.h> respectively, with the following changes:
- The rand function has the semantics specified in the C standard, except that the implementation may specify that particular library functions may call rand.
- In addition to the int versions of certain math functions in <cstdlib>, C++ adds long and long long overloaded versions of these functions, with the same semantics.
- 8 The added signatures are:

 $^{^{290)}}$ all macros except HUGE_VAL, both types, many functions, and all templates added by TR1.

943 Numerics library 26.7 C Library

Table 112: Header <cstdlib> synopsis

Type	Nam	e(s)
Macro:	RAND_MAX	
Types:		
div_t	ldiv_t	lldiv_t
Functions :		
abs	ldiv	rand
div	llabs	srand
labs	lldiv	

- 9 In addition to the double versions of the math functions in <cmath>, C++ adds float and long double overloaded versions of these functions, with the same semantics.
- 10 The added signatures are:

```
float abs(float);
float acos(float);
float acosh(float);
float asin(float);
float asinh(float);
float atan(float);
float atan2(float, float);
float atanh(float);
float cbrt(float);
float ceil(float);
float copysign(float, float);
float cos(float);
float cosh(float);
float erf(float);
float erfc(float);
float exp(float);
float exp2(float);
float expm1(float);
float fabs(float);
float fdim(float, float);
float floor(float);
float fma(float, float, float);
float fmax(float, float);
float fmin(float, float);
float fmod(float, float);
float frexp(float, int*);
float hypot(float, float);
int ilogb(float);
float ldexp(float, int);
float lgamma(float);
long long llrint(float);
long long llround(float);
float log(float);
```

26.7 C Library Numerics library 944

```
float log10(float);
float log1p(float);
float log2(float);
float logb(float);
long lrint(float);
long lround(float);
float modf(float, float*);
float nearbyint(float);
float nextafter(float, float);
float nexttoward(float, long double);
float pow(float, float);
float pow(float, int);
float remainder(float, float);
float remquo(float, float, int *);
float rint(float);
float round(float);
float scalbln(float, long);
float scalbn(float, int);
float sin(float);
float sinh(float);
float sqrt(float);
float tan(float);
float tanh(float);
float tgamma(float);
float trunc(float);
double abs(double);
                               // fabs()
double pow(double, int);
long double abs(long double);
long double acos(long double);
long double acosh(long double);
long double asin(long double);
long double asinh(long double);
long double atan(long double);
long double atan2(long double, long double);
long double atanh(long double);
long double cbrt(long double);
long double ceil(long double);
long double copysign(long double, long double);
long double cos(long double);
long double cosh(long double);
long double erf(long double);
long double erfc(long double);
long double exp(long double);
long double exp2(long double);
long double expm1(long double);
long double fabs(long double);
long double fdim(long double, long double);
long double floor(long double);
```

945 Numerics library 26.7 C Library

```
long double fma(long double, long double, long double);
long double fmax(long double, long double);
long double fmin(long double, long double);
long double fmod(long double, long double);
long double frexp(long double, int*);
long double hypot(long double, long double);
int ilogb(long double);
long double ldexp(long double, int);
long double lgamma(long double);
long long llrint(long double);
long long llround(long double);
long double log(long double);
long double log10(long double);
long double log1p(long double);
long double log2(long double);
long double logb(long double);
long lrint(long double);
long lround(long double);
long double modf(long double, long double*);
long double nearbyint(long double);
long double nextafter(long double, long double);
long double nexttoward(long double, long double);
long double pow(long double, long double);
long double pow(long double, int);
long double remainder(long double, long double);
long double remquo(long double, long double, int *);
long double rint(long double);
long double round(long double);
long double scalbln(long double, long);
long double scalbn(long double, int);
long double sin(long double);
long double sinh(long double);
long double sqrt(long double);
long double tan(long double);
long double tanh(long double);
long double tgamma(long double);
long double trunc(long double);
```

- Moreover, there shall be additional overloads sufficient to ensure:
 - 1. If any argument corresponding to a double parameter has type long double, then all arguments corresponding to double parameters are effectively cast to long double.
 - 2. Otherwise, if any argument corresponding to a double parameter has type double or an integer type, then all arguments corresponding to double parameters are effectively cast to double.
 - 3. Otherwise, all arguments corresponding to double parameters are effectively cast to float.
- 12 The templates defined in <cmath> replace the C99 macros with the same names. The templates have the following declarations:

26.7 C Library 946

```
namespace std {
    template <class T> bool signbit(T x);

template <class T> int fpclassify(T x);

template <class T> bool isfinite(T x);
template <class T> bool isinf(T x);
template <class T> bool isnan(T x);
template <class T> bool isnormal(T x);

template <class T> bool isgreater(T x, T y);
template <class T> bool isgreaterequal(T x, T y);
template <class T> bool isless(T x, T y);
template <class T> bool islessequal(T x, T y);
template <class T> bool islessequal(T x, T y);
template <class T> bool islessgreater(T x, T y);
template <class T> bool islessgreater(T x, T y);
template <class T> bool islessgreater(T x, T y);
```

The templates behave the same as the C99 macros with corresponding names defined in C99 subclause 7.12.3, Classification macros, and C99 subclause 7.12.14, Comparison macros.

SEE ALSO: ISO C subclauses 7.5, 7.10.2, 7.10.6.

Chapter 27 Input/output library

[input.output]

- 1 This clause describes components that C++ programs may use to perform input/output operations.
- 2 The following subclauses describe requirements for stream parameters, and components for forward declarations of iostreams, predefined iostreams objects, base iostreams classes, stream buffering, stream formatting and manipulators, string streams, and file streams, as summarized in Table 113.

Table 113: Input/output library summary

Subclause	Header(s)
27.1 Requirements	
27.2 Forward declarations	<iosfwd></iosfwd>
27.3 Standard iostream objects	<iostream></iostream>
27.4 Iostreams base classes	<ios></ios>
27.5 Stream buffers	<streambuf></streambuf>
27.6 Formatting and manipulators	<istream></istream>
	<pre><ostream></ostream></pre>
	<iomanip></iomanip>
27.7 String streams	<sstream></sstream>
27.8 File streams	<fstream></fstream>
	<cstdio></cstdio>
	<cinttypes></cinttypes>

27.1 Iostreams requirements

[iostreams.requirements]

27.1.1 Imbue Limitations

[iostream.limits.imbue]

No function described in clause 27 except for ios_base::imbue and basic_filebuf::pubimbue causes any instance of basic_ios::imbue or basic_streambuf::imbue to be called. If any user function called from a function declared in clause 27 or as an overriding virtual function of any class declared in clause 27 calls imbue, the behavior is undefined.

27.1.2 Positioning Type Limitations

[iostreams.limits.pos]

The classes of clause 27 with template arguments charT and traits behave as described if traits::pos_type and traits::off_type are streampos and streamoff respectively. Except as noted explicitly below, their behavior

27.2 Forward declarations Input/output library 948

when traits::pos_type and traits::off_type are other types is implementation-defined.

27.2 Forward declarations

[iostream.forward]

Header <iosfwd> synopsis

```
namespace std {
 template<class charT> class char_traits;
  template<> class char_traits<char>;
 template<> class char_traits<wchar_t>;
  template<class T> class allocator;
  template <class charT, class traits = char_traits<charT> >
    class basic_ios;
  template <class charT, class traits = char_traits<charT> >
    class basic_streambuf;
  template <class charT, class traits = char_traits<charT> >
    class basic_istream;
  template <class charT, class traits = char_traits<charT> >
    class basic_ostream;
  template <class charT, class traits = char_traits<charT> >
    class basic_iostream;
  template <class charT, class traits = char_traits<charT>,
      class Allocator = allocator<charT> >
    class basic_stringbuf;
  template <class charT, class traits = char_traits<charT>,
      class Allocator = allocator<charT> >
    class basic_istringstream;
  template <class charT, class traits = char_traits<charT>,
      class Allocator = allocator<charT> >
    class basic_ostringstream;
 template <class charT, class traits = char_traits<charT>,
      class Allocator = allocator<charT> >
    class basic_stringstream;
  template <class charT, class traits = char_traits<charT> >
    class basic_filebuf;
  template <class charT, class traits = char_traits<charT> >
    class basic_ifstream;
  template <class charT, class traits = char_traits<charT> >
    class basic_ofstream;
  template <class charT, class traits = char_traits<charT> >
    class basic_fstream;
  template <class charT, class traits = char_traits<charT> >
    class istreambuf_iterator;
  template <class charT, class traits = char_traits<charT> >
    class ostreambuf_iterator;
```

```
typedef basic_ios<char>
                              ios;
typedef basic_ios<wchar_t>
                              wios;
typedef basic_streambuf<char> streambuf;
typedef basic_istream<char>
                             istream;
typedef basic_ostream<char>
                              ostream;
typedef basic_iostream<char> iostream;
typedef basic_stringbuf<char>
                                  stringbuf;
typedef basic_istringstream<char> istringstream;
typedef basic_ostringstream<char> ostringstream;
typedef basic_stringstream<char> stringstream;
typedef basic_filebuf<char> filebuf;
typedef basic_ifstream<char> ifstream;
typedef basic_ofstream<char> ofstream;
typedef basic_fstream<char> fstream;
typedef basic_streambuf<wchar_t> wstreambuf;
typedef basic_istream<wchar_t> wistream;
typedef basic_ostream<wchar_t> wostream;
typedef basic_iostream<wchar_t> wiostream;
typedef basic_stringbuf<wchar_t>
                                    wstringbuf;
typedef basic_istringstream<wchar_t> wistringstream;
typedef basic_ostringstream<wchar_t> wostringstream;
typedef basic_stringstream<wchar_t> wstringstream;
typedef basic_filebuf<wchar_t> wfilebuf;
typedef basic_ifstream<wchar_t> wifstream;
typedef basic_ofstream<wchar_t> wofstream;
typedef basic_fstream<wchar_t> wfstream;
template <class state> class fpos;
typedef fpos<char_traits<char>::state_type>
                                               streampos:
typedef fpos<char_traits<wchar_t>::state_type> wstreampos;
```

- Default template arguments are described as appearing both in <iosfwd> and in the synopsis of other headers but it is well-formed to include both <iosfwd> and one or more of the other headers.²⁹¹⁾
- 2 [Note: The class template specialization basic_ios<charT, traits> serves as a virtual base class for the class templates basic_istream, basic_ostream, and class templates derived from them. basic_iostream is a class template derived from both basic_istream<charT, traits> and basic_ostream<charT, traits>.
- 3 The class template specialization basic_streambuf<charT,traits> serves as a base class for template classes basic_stringbuf and basic_filebuf.

²⁹¹⁾ It is the implementation's responsibility to implement headers so that including <iosfwd> and other headers does not violate the rules about multiple occurences of default arguments.

- The class template specialization basic_istream<charT, traits> serves as a base class for template classes basic_istringstream and basic_ifstream.
- The class template specialization basic_ostream<charT, traits> serves as a base class for template classes basic_ostringstream and basic_ofstream.
- 6 The class template specialization basic_iostream<charT, traits> serves as a base class for template classes basic_stringstream and basic_fstream.
- 7 Other typedefs define instances of class templates specialized for char or wchar_t types.
- 8 Specializations of the class template fpos are used for specifying file position information.
- The types streampos and wstreampos are used for positioning streams specialized on char and wchar_t respectively.
- This synopsis suggests a circularity between streampos and char_traits<char>. An implementation can avoid this circularity by substituting equivalent types. One way to do this might be

```
template<class stateT> class fpos { ... };
                                                     // depends on nothing
 typedef ... _STATE;
                                   //implementation private declaration of stateT
 typedef fpos<_STATE> streampos;
 template<> struct char_traits<char> {
   typedef streampos
   pos_type;
— end note]
```

27.3 Standard iostream objects

[iostream.objects]

Header <iostream> synopsis

```
#include <ios>
#include <streambuf>
#include <istream>
#include <ostream>
namespace std {
 extern istream cin;
  extern ostream cout;
  extern ostream cerr;
  extern ostream clog;
  extern wistream wcin;
  extern wostream wcout;
  extern wostream wcerr;
  extern wostream wclog;
}
```

The header <iostream> declares objects that associate objects with the standard C streams provided for by the functions declared in <cstdio> (27.8.2), and includes all the headers necessary to use these objects.

- The objects are constructed and the associations are established at some time prior to or during the first time an object of class ios_base::Init is constructed, and in any case before the body of main begins execution.²⁹²⁾ The objects are *not* destroyed during program execution.²⁹³⁾ If a translation unit includes <iostream> or explicitly constructs an ios_base::Init object, these stream objects shall be constructed before dynamic initialization of non-local objects defined later in that translation unit, and these stream objects shall be destroyed after the destruction of dynamically initialized non-local objects defined later in that translation unit.
- Mixing operations on corresponding wide- and narrow-character streams follows the same semantics as mixing such operations on FILEs, as specified in Amendment 1 of the ISO C standard.

27.3.1 Narrow stream objects

[narrow.stream.objects]

istream cin;

1

- The object cin controls input from a stream buffer associated with the object stdin, declared in <cstdio>.
- After the object cin is initialized, cin.tie() returns &cout. Its state is otherwise the same as required for basic_ios<char>::init(27.4.4.1).

ostream cout;

The object cout controls output to a stream buffer associated with the object stdout, declared in <cstdio> (27.8.2).

ostream cerr;

- The object cerr controls output to a stream buffer associated with the object stderr, declared in <cstdio> (27.8.2).
- After the object cerr is initialized, cerr.flags() & unitbuf is nonzero and cerr.tie() returns &cout. Its state is otherwise the same as required for basic_ios<char>::init(27.4.4.1).

ostream clog;

The object clog controls output to a stream buffer associated with the object stderr, declared in <cstdio> (27.8.2).

27.3.2 Wide stream objects

[wide.stream.objects]

wistream wcin;

1

- The object wcin controls input from a stream buffer associated with the object stdin, declared in <cstdio>.
- After the object wcin is initialized, wcin.tie() returns &wcout. Its state is otherwise the same as required for basic_ios<wchar_t>::init(27.4.4.1).

wostream wcout;

The object wcout controls output to a stream buffer associated with the object stdout, declared in <cstdio> (27.8.2).

²⁹²⁾If it is possible for them to do so, implementations are encouraged to initialize the objects earlier than required.

²⁹³⁾ Constructors and destructors for static objects can access these objects to read input from stdin or write output to stdout or stderr.

Input/output library 952

```
wostream wcerr;
```

- The object weerr controls output to a stream buffer associated with the object stderr, declared in <estdio>
- After the object wcerr is initialized, wcerr.flags() & unitbuf is nonzero and wcerr.tie() returns &wcout. 5 Its state is otherwise the same as required for basic_ios<wchar_t>::init (27.4.4.1).

wostream wclog;

The object wclog controls output to a stream buffer associated with the object stderr, declared in <cstdio> 6

27.4 Iostreams base classes

[iostreams.base]

Header <ios> synopsis

```
#include <iosfwd>
namespace std {
 typedef OFF_T streamoff;
  typedef SZ_T streamsize;
 template <class stateT> class fpos;
  class ios_base;
  template <class charT, class traits = char_traits<charT> >
    class basic_ios;
  // 27.4.5, manipulators:
  ios_base& boolalpha (ios_base& str);
  ios_base& noboolalpha(ios_base& str);
  ios_base& showbase
                      (ios_base& str);
  ios_base& noshowbase (ios_base& str);
  ios_base& showpoint (ios_base& str);
  ios_base& noshowpoint(ios_base& str);
 ios_base& showpos
                       (ios_base& str);
  ios_base& noshowpos (ios_base& str);
  ios_base& skipws
                       (ios_base& str);
 ios_base& noskipws
                       (ios_base& str);
 ios_base& uppercase (ios_base& str);
  ios_base& nouppercase(ios_base& str);
 ios_base& unitbuf
                       (ios_base& str);
  ios_base& nounitbuf (ios_base& str);
  // 27.4.5.2 adjustfield:
```

1

```
ios_base& internal
                          (ios_base& str);
    ios_base& left
                          (ios_base& str);
    ios_base& right
                           (ios_base& str);
    // 27.4.5.3 basefield:
    ios_base& dec
                          (ios_base& str);
    ios_base& hex
                          (ios_base& str);
    ios_base& oct
                          (ios_base& str);
    // 27.4.5.4 floatfield:
    ios_base& fixed
                          (ios_base& str);
    ios_base& scientific (ios_base& str);
    ios_base& hexfloat (ios_base& str);
    ios_base& defaultfloat(ios_base& str);
27.4.1 Types
                                                                                              [stream.types]
typedef OFF_T streamoff;
     The type streamoff is an implementation-defined type that satisfies the requirements of 27.4.3.2.
```

typedef SZ_T streamsize;
The type streamsize is a synonym for one of the signed basic integral types. It is used to represent the

The type streamsize is a synonym for one of the signed basic integral types. It is used to represent the number of characters transferred in an I/O operation, or the size of I/O buffers.²⁹⁴⁾

27.4.2 Class ios_base [ios.base]

```
namespace std {
  class ios_base {
   public:
     class failure;

     typedef T1 fmtflags;
     static const fmtflags boolalpha;
     static const fmtflags dec;
     static const fmtflags fixed;
     static const fmtflags hex;
     static const fmtflags internal;
     static const fmtflags left;
     static const fmtflags oct;
     static const fmtflags right;
     static const fmtflags scientific;
     static const fmtflags scientific;
     static const fmtflags showbase;
```

²⁹⁴⁾ streamsize is used in most places where ISO C would use size_t. Most of the uses of streamsize could use size_t, except for the strstreambuf constructors, which require negative values. It should probably be the signed type corresponding to size_t (which is what Posix.2 calls ssize_t).

```
static const fmtflags showpoint;
static const fmtflags showpos;
static const fmtflags skipws;
static const fmtflags unitbuf;
static const fmtflags uppercase;
static const fmtflags adjustfield;
static const fmtflags basefield;
static const fmtflags floatfield;
typedef T2 iostate;
static const iostate badbit;
static const iostate eofbit;
static const iostate failbit;
static const iostate goodbit;
typedef T3 openmode;
static const openmode app;
static const openmode ate;
static const openmode binary;
static const openmode in;
static const openmode out;
static const openmode trunc;
typedef T4 seekdir;
static const seekdir beg;
static const seekdir cur;
static const seekdir end;
class Init;
// 27.4.2.2 fmtflags state:
fmtflags flags() const;
fmtflags flags(fmtflags fmtfl);
fmtflags setf(fmtflags fmtfl);
fmtflags setf(fmtflags fmtfl, fmtflags mask);
void unsetf(fmtflags mask);
streamsize precision() const;
streamsize precision(streamsize prec);
streamsize width() const;
streamsize width(streamsize wide);
// 27.4.2.3 locales:
locale imbue(const locale& loc);
locale getloc() const;
// 27.4.2.5 storage:
static int xalloc();
long& iword(int index);
void*& pword(int index);
```

```
// destructor
    virtual ~ios_base();
    // 27.4.2.6 callbacks;
    enum event { erase_event, imbue_event, copyfmt_event };
    typedef void (*event_callback)(event, ios_base&, int index);
    void register_callback(event_callback fn, int index);
    ios_base(const ios_base&) = delete;
    ios_base& operator=(const ios_base&) = delete;
    static bool sync_with_stdio(bool sync = true);
  protected:
    ios_base();
  private:
    // static int index;
                                                                                               exposition only
    // long* iarray;
                                                                                               exposition only
    // void** parray;
                                                                                               exposition only
  };
}
```

- 1 ios_base defines several member types:
 - a class failure derived from exception;
 - a class Init;
 - three bitmask types, fmtflags, iostate, and openmode;
 - an enumerated type, seekdir.
- 2 It maintains several kinds of data:
 - state information that reflects the integrity of the stream buffer;
 - control information that influences how to interpret (format) input sequences and how to generate (format) output sequences;
 - additional information that is stored by the program for its private use.
- 3 [Note: For the sake of exposition, the maintained data is presented here as:
 - static int index, specifies the next available unique index for the integer or pointer arrays maintained for the private use of the program, initialized to an unspecified value;
 - long* iarray, points to the first element of an arbitrary-length long array maintained for the private use of the program;
 - void** parray, points to the first element of an arbitrary-length pointer array maintained for the private use of the program. — end note]

typedef T2 iostate;

2

3

4

5

6

1

2

- 1 The type iostate is a bitmask type (17.3.2.1.2) that contains the elements indicated in Table 116.
- Type iostate also defines the constant:
 - goodbit, the value zero.

Table 114: fmtflags effects

Element	Effect(s) if set
boolalpha	insert and extract bool type in alphabetic format
dec	converts integer input or generates integer output in decimal base
fixed	generate floating-point output in fixed-point notation
hex	converts integer input or generates integer output in hexadecimal base
internal	adds fill characters at a designated internal point in certain generated output, or
	identical to right if no such point is designated
left	adds fill characters on the right (final positions) of certain generated output
oct	converts integer input or generates integer output in octal base
right	adds fill characters on the left (initial positions) of certain generated output
scientific	generates floating-point output in scientific notation
showbase	generates a prefix indicating the numeric base of generated integer output
showpoint	generates a decimal-point character unconditionally in generated floating-point
	output
showpos	generates a + sign in non-negative generated numeric output
skipws	skips leading whitespace before certain input operations
unitbuf	flushes output after each output operation
uppercase	replaces certain lowercase letters with their uppercase equivalents in generated
	output

Table 115: fmtflags constants

Constant	Allowable values
adjustfield	left right internal
basefield	dec oct hex
floatfield	scientific fixed

Table 116: iostate effects

Element	Effect(s) if set
badbit	indicates a loss of integrity in an input or output sequence (such as an irrecoverable
	read error from a file);
eofbit	indicates that an input operation reached the end of an input sequence;
failbit	indicates that an input operation failed to read the expected characters, or that an
	output operation failed to generate the desired characters.

27.4.2.1.4 Type ios_base::openmode

[ios::openmode]

typedef T3 openmode;

The type openmode is a bitmask type (17.3.2.1.2). It contains the elements indicated in Table 117.

Table 117: openmode effects

Element	Effect(s) if set
app	seek to end before each write
ate	open and seek to end immediately after opening
binary	perform input and output in binary mode (as opposed to text mode)
in	open for input
out	open for output
trunc	truncate an existing stream when opening

27.4.2.1.5 Type ios_base::seekdir

[ios::seekdir]

typedef T4 seekdir;

1

The type seekdir is an enumerated type (17.3.2.1.1) that contains the elements indicated in Table 118.

Table 118: seekdir effects

Element	Meaning
beg	request a seek (for subsequent input or output) relative to the beginning of the
	stream
cur	request a seek relative to the current position within the sequence
end	request a seek relative to the current end of the sequence

27.4.2.1.6 Class ios_base::Init

[ios::Init]

```
namespace std {
  class ios_base::Init {
  public:
    Init();
   ~Init();
  private:
    // static int init_cnt;
  };
}
```

exposition only

- 1 The class Init describes an object whose construction ensures the construction of the eight objects declared in <iostream> (27.3) that associate file stream buffers with the standard C streams provided for by the functions declared in $\langle cstdio \rangle (27.8.2).$
- 2 For the sake of exposition, the maintained data is presented here as:

12

```
— static int init_cnt, counts the number of constructor and destructor calls for class Init, initialized to zero.
   Init();
3
         Effects: Constructs an object of class Init. If init_cnt is zero, the function stores the value one in init_-
         cnt, then constructs and initializes the objects cin, cout, cerr, clog (27.3.1), wcin, wcout, wcerr, and wclog
         (27.3.2). In any case, the function then adds one to the value stored in init_cnt.
    ~Init();
         Effects: Destroys an object of class Init. The function subtracts one from the value stored in init_cnt and,
4
         if the resulting stored value is one, calls cout.flush(), cerr.flush(), clog.flush(), wcout.flush(),
         wcerr.flush(), wclog.flush().
                                                                                                    [fmtflags.state]
   27.4.2.2 ios_base state functions
   fmtflags flags() const;
         Returns: The format control information for both input and output.
1
   fmtflags flags(fmtflags fmtfl);
         Postcondition: fmtfl == flags().
2
         Returns: The previous value of flags().
3
   fmtflags setf(fmtflags fmtfl);
         Effects: Sets fmtfl in flags().
4
5
         Returns: The previous value of flags().
   fmtflags setf(fmtflags fmtfl, fmtflags mask);
6
         Effects: Clears mask in flags(), sets fmtfl & mask in flags().
7
         Returns: The previous value of flags().
   void unsetf(fmtflags mask);
8
         Effects: Clears mask in flags().
   streamsize precision() const;
         Returns: The precision to generate on certain output conversions.
9
   streamsize precision(streamsize prec);
         Postcondition: prec == precision().
10
11
         Returns: The previous value of precision().
   streamsize width() const;
```

Returns: The minimum field width (number of characters) to generate on certain output conversions.

is the same as the effect of

c = str.rdbuf()->sbumpc(c);

```
streamsize width(streamsize wide);
          Postcondition: wide == width().
13
          Returns: The previous value of width().
14
    27.4.2.3 ios_base functions
                                                                                                     [ios.base.locales]
    locale imbue(const locale& loc);
          Effects: Calls each registered callback pair (fn,index) (27.4.2.6) as (*fn) (imbue_event,*this,index) at
1
          such a time that a call to ios_base::getloc() from within fn returns the new locale value loc.
2
          Returns: The previous value of getloc().
          Postcondition: loc == getloc().
3
    locale getloc() const;
          Returns: If no locale has been imbued, a copy of the global C++ locale, locale(), in effect at the time of
4
          construction. Otherwise, returns the imbued locale, to be used to perform locale-dependent input and output
          operations.
    27.4.2.4 ios_base static members
                                                                                                 [ios.members.static]
    bool sync_with_stdio(bool sync = true);
          Returns: true if the previous state of the standard iostream objects (27.3) was synchronized and otherwise returns
1
          false. The first time it is called, the function returns true.
2
          Effects: If any input or output operation has occurred using the standard streams prior to the call, the effect
          is implementation-defined. Otherwise, called with a false argument, it allows the standard streams to operate
          independently of the standard C streams.
          When a standard iostream object str is synchronized with a standard stdio stream f, the effect of inserting a
3
          character c by
            fputc(f, c);
          is the same as the effect of
            str.rdbuf()->sputc(c);
          for any sequences of characters; the effect of extracting a character c by
            c = fgetc(f);
```

for any sequences of characters; and the effect of pushing back a character c by

```
ungetc(c, f);
is the same as the effect of
    str.rdbuf()->sputbackc(c);
for any sequence of characters.<sup>295)</sup>
```

27.4.2.5 ios_base storage functions

[ios.base.storage]

```
static int xalloc();
    Returns: index ++.
long& iword(int idx);
```

- 2 Effects: If iarray is a null pointer, allocates an array of long of unspecified size and stores a pointer to its first element in iarray. The function then extends the array pointed at by iarray as necessary to include the element iarray[idx]. Each newly allocated element of the array is initialized to zero. The reference returned is invalid after any other operations on the object.²⁹⁶⁾ However, the value of the storage referred to is retained, so that until the next call to copyfmt, calling iword with the same index yields another reference to the same value. If the function fails²⁹⁷⁾ and *this is a base subobject of a basic_ios<> object or subobject, the effect is equivalent to calling basic_ios<>::setstate(badbit) on the derived object (which may throw failure).
- 3 Returns: On success iarray [idx]. On failure, a valid long& initialized to 0.

```
void* & pword(int idx);
```

- 4 Effects: If parray is a null pointer, allocates an array of pointers to void of unspecified size and stores a pointer to its first element in parray. The function then extends the array pointed at by parray as necessary to include the element parray[idx]. Each newly allocated element of the array is initialized to a null pointer. The reference returned is invalid after any other operations on the object. However, the value of the storage referred to is retained, so that until the next call to copyfmt, calling pword with the same index yields another reference to the same value. If the function fails²⁹⁸⁾ and *this is a base subobject of a basic_ios<> object or subobject, the effect is equivalent to calling basic_ios<>::setstate(badbit) on the derived object (which may throw failure).
- 5 Returns: On success parray [idx]. On failure a valid void*& initialized to 0.
- 6 Remarks: After a subsequent call to pword(int) for the same object, the earlier return value may no longer be valid.

27.4.2.6 ios_base callbacks

[ios.base.callback]

²⁹⁵⁾This implies that operations on a standard iostream object can be mixed arbitrarily with operations on the corresponding stdio stream. In practical terms, synchronization usually means that a standard iostream object and a standard stdio object share a buffer.

An implementation is free to implement both the integer array pointed at by iarray and the pointer array pointed at by parray as sparse data structures, possibly with a one-element cache for each.

²⁹⁷⁾ for example, because it cannot allocate space.

²⁹⁸⁾ for example, because it cannot allocate space.

```
void register_callback(event_callback fn, int index);
```

Effects: Registers the pair (fn,index) such that during calls to imbue() (27.4.2.3), copyfmt(), or ~ios_base() (27.4.2.7), the function fn is called with argument index. Functions registered are called when an event occurs, in opposite order of registration. Functions registered while a callback function is active are not called until the next event.

2 Requires: The function fn shall not throw exceptions.

Remarks: Identical pairs are not merged. A function registered twice will be called twice.

27.4.2.7 ios_base constructors/destructors

[ios.base.cons]

ios_base();

1

1

2

Effects: Each ios_base member has an indeterminate value after construction. These members shall be initialized by calling basic_ios::init. If an ios_base object is destroyed before these initializations have taken place, the behavior is undefined.

```
~ios_base()
```

Effects: Destroys an object of class ios_base. Calls each registered callback pair (fn, index) (27.4.2.6) as (*fn) (erase_event, *this, index) at such time that any ios_base member function called from within fn has well defined results.

27.4.3 Class template fpos

[fpos]

exposition only

27.4.3.1 fpos Members

[fpos.members]

```
void state(stateT s);

Effects: Assign s to st.
stateT state() const;
```

Returns: Current value of st.

27.4.3.2 fpos requirements

[fpos.operations]

- Operations specified in Table 119 are permitted. In that table,
 - P refers to an instance of fpos,
 - p and q refer to values of type P,
 - O refers to type streamoff,
 - o refers to a value of type streamoff,
 - sz refers to a value of type streamsize and
 - i refers to a value of type int.

Table 119: Position type requirements

expression	return type	operational semantics	assertion/note pre/post-condition
P(i)			p == P(i)
			note: a destructor is assumed.
P p(i);			post: p == P(i).
P p = i;			
P(o)	fpos	converts from offset	
O(p)	OFF_T	converts to offset	P(O(p)) == p
p == q	convertible to bool		== is an equivalence relation
p != q	convertible to bool	! (p == q)	
q = p + o	fpos	+ offset	q - o == p
p += o			
q = p - o	fpos	- offset	q + o == p
p -= o			
o = p - q	OFF_T	distance	q + o == p
streamsize(o)	streamsize	converts	streamsize(O(sz)) == sz
0(sz)	OFF_T	converts	streamsize(O(sz)) == sz

- 2 [Note: Every implementation is required to supply overloaded operators on fpos objects to satisfy the requirements of 27.4.3.2. It is unspecified whether these operators are members of fpos, global operators, or provided in some other way. —end note]
- 3 Stream operations that return a value of type traits::pos_type return P(O(-1)) as an invalid value to signal an error. If this value is used as an argument to any istream, ostream, or streambuf member that accepts a value of type traits::pos_type then the behavior of that function is undefined.

27.4.4 Class template basic_ios

[ios]

```
namespace std {
  template <class charT, class traits = char_traits<charT> >
```

```
class basic_ios : public ios_base {
public:
  // types:
  typedef charT
                                     char_type;
  typedef typename traits::int_type int_type;
  typedef typename traits::pos_type pos_type;
  typedef typename traits::off_type off_type;
  typedef traits
                                     traits_type;
  operator unspecified-bool-type () const;
  bool operator!() const;
  iostate rdstate() const;
  void clear(iostate state = goodbit);
  void setstate(iostate state);
  bool good() const;
  bool eof() const;
  bool fail() const;
  bool bad() const;
  iostate exceptions() const;
  void exceptions(iostate except);
  // 27.4.4.1 Constructor/destructor:
  explicit basic_ios(basic_streambuf<charT,traits>* sb);
  virtual ~basic_ios();
  // 27.4.4.2 Members:
  basic_ostream<charT,traits>* tie() const;
  basic_ostream<charT,traits>* tie(basic_ostream<charT,traits>* tiestr);
  basic_streambuf<charT,traits>* rdbuf() const;
  basic_streambuf<charT,traits>* rdbuf(basic_streambuf<charT,traits>* sb);
  basic_ios& copyfmt(const basic_ios& rhs);
  char_type fill() const;
  char_type fill(char_type ch);
  locale imbue(const locale& loc);
           narrow(char_type c, char dfault) const;
  char_type widen(char c) const;
  basic_ios(const basic_ios& ) = delete;
  basic_ios& operator=(const basic_ios&) = delete;
protected:
  basic_ios();
  void init(basic_streambuf<charT,traits>* sb);
```

[basic.ios.cons]

```
void move(basic_ios&& rhs);
void swap(basic_ios&& rhs);
void set_rdbuf(basic_streambuf<charT, traits>* sb);
};
}
27.4.4.1 basic_ios constructors
explicit basic_ios(basic_streambuf<charT,traits>* sb);
```

Effects: Constructs an object of class basic_ios, assigning initial values to its member objects by calling init(sb).

basic_ios();

1

2

3

1

Effects: Constructs an object of class basic_ios (27.4.2.7) leaving its member objects uninitialized. The object shall be initialized by calling its init member function. If it is destroyed before it has been initialized the behavior is undefined.

"basic_ios();

Remarks: The destructor does not destroy rdbuf().

void init(basic_streambuf<charT,traits>* sb);

Postconditions: The postconditions of this function are indicated in Table 120.

Element Value rdbuf() sb tie() goodbit if sb is not a null pointer, otherwise badbit. rdstate() exceptions() goodbit flags() skipws | dec width() 0 precision() widen(' '); fill() getloc() a copy of the value returned by locale() iarraya null pointer a null pointer parray

Table 120: basic_ios::init() effects

27.4.4.2 Member functions

[basic.ios.members]

```
basic_ostream<charT,traits>* tie() const;
```

Returns: An output sequence that is tied to (synchronized with) the sequence controlled by the stream buffer.

```
basic_ostream<charT,traits>* tie(basic_ostream<charT,traits>* tiestr);
         Postcondition: tiestr == tie().
2
         Returns: The previous value of tie().
3
    basic_streambuf<charT,traits>* rdbuf() const;
         Returns: A pointer to the streambuf associated with the stream.
4
    basic_streambuf<charT,traits>* rdbuf(basic_streambuf<charT,traits>* sb);
         Postcondition: sb == rdbuf().
5
         Effects: Calls clear().
6
         Returns: The previous value of rdbuf().
7
    locale imbue(const locale& loc);
         Effects: Calls ios_base::imbue(loc)(27.4.2.3) and if rdbuf()!=0 then rdbuf()->pubimbue(loc)(27.5.2.2.1).
8
         Returns: The prior value of ios_base::imbue().
9
    char narrow(char_type c, char dfault) const;
         Returns: use_facet< ctype<char_type> >(getloc()).narrow(c,dfault)
10
    char_type widen(char c) const;
         Returns: use_facet< ctype<char_type> >(getloc()).widen(c)
11
    char_type fill() const;
         Returns: The character used to pad (fill) an output conversion to the specified field width.
12
    char_type fill(char_type fillch);
         Postcondition: traits::eq(fillch, fill())
13
         Returns: The previous value of fill().
14
    basic_ios& copyfmt(const basic_ios& rhs);
         Effects: If (this == &rhs) does nothing. Otherwise assigns to the member objects of *this the corresponding
15
         member objects of rhs, except that:
           — rdstate() and rdbuf() are left unchanged;
           — exceptions() is altered last by calling exceptions(rhs.except).
           — The contents of arrays pointed at by pword and iword are copied not the pointers themselves. 299)
               If any newly stored pointer values in *this point at objects stored outside the object rhs, and those objects
16
               are destroyed when rhs is destroyed, the newly stored pointer values are altered to point at newly constructed
               copies of the objects.
```

²⁹⁹⁾ This suggests an infinite amount of copying, but the implementation can keep track of the maximum element of the arrays that is non-zero.

- Before copying any parts of rhs, calls each registered callback pair (fn, index) as (*fn) (erase_event, *this, index). After all parts but exceptions() have been replaced, calls each callback pair that was copied from rhs as (*fn) (copyfmt_event, *this, index).
- Remarks: The second pass permits a copied pword value to be zeroed, or its referent deep copied or reference counted or have other special action taken.
- 19 Returns: *this.

void move(basic_ios&& rhs);

Postconditions: *this shall have the state that rhs had before the function call, except that rdbuf() shall return 0. rhs shall be in a valid but unspecified state, except that rhs.rdbuf() shall return the same value as it returned before the function call, and rhs.tie() shall return 0.

void swap(basic_ios&& rhs);

- 21 Effects: The states of *this and rhs shall be exchanged, except that rdbuf() shall return the same value as it returned before the function call, and rhs.rdbuf() shall return the same value as it returned before the function call.
- 22 Throws: Nothing.

void set_rdbuf(basic_streambuf<charT, traits>* sb);

- 23 Effects: Associates the basic_streambuf object pointed to by sb with this stream without calling clear().
- 24 Postconditions: rdbuf() == sb.
- 25 Throws: Nothing.

1

27.4.4.3 basic_ios flags functions

[iostate.flags]

operator unspecified-bool-type () const;

Returns: If fail() then a value that will evaluate false in a boolean context; otherwise a value that will evaluate true in a boolean context. The value type returned shall not be convertible to int.

[*Note:* This conversion can be used in contexts where a bool is expected (e.g., an if condition); however, implicit conversions (e.g., to int) that can occur with bool are not allowed, eliminating some sources of user error. One possible implementation choice for this type is pointer-to-member. — *end note*]

```
bool operator!() const;
2          Returns: fail().
```

iostate rdstate() const;

3 *Returns:* The error state of the stream buffer.

```
void clear(iostate state = goodbit);
```

4 Postcondition: If rdbuf()!=0 then state == rdstate(); otherwise rdstate()==(state | ios_base:: badbit).

³⁰⁰⁾ Checking badbit also for fail() is historical practice.

5

```
the function throws an object fail of class basic_ios::failure (27.4.2.1.1), constructed with implementation-
         defined argument values.
    void setstate(iostate state);
         Effects: Calls clear(rdstate() | state) (which may throw basic_ios::failure (27.4.2.1.1)).
6
    bool good() const;
7
         Returns: rdstate() == 0
    bool eof() const;
         Returns: true if eofbit is set in rdstate().
    bool fail() const;
         Returns: true if failbit or badbit is set in rdstate(). 300)
    bool bad() const;
         Returns: true if badbit is set in rdstate().
10
    iostate exceptions() const;
         Returns: A mask that determines what elements set in rdstate() cause exceptions to be thrown.
11
    void exceptions(iostate except);
12
         Postcondition: except == exceptions().
13
         Effects: Calls clear(rdstate()).
    27.4.5 ios_base manipulators
                                                                                                  [std.ios.manip]
    27.4.5.1 fmtflags manipulators
                                                                                                [fmtflags.manip]
    ios_base& boolalpha(ios_base& str);
         Effects: Calls str.setf(ios_base::boolalpha).
1
2
         Returns: str.
    ios_base& noboolalpha(ios_base& str);
3
         Effects: Calls str.unsetf(ios_base::boolalpha).
         Returns: str.
4
    ios_base& showbase(ios_base& str);
```

Effects: If ((state | (rdbuf() ? goodbit : badbit)) & exceptions()) == 0, returns. Otherwise,

```
5
         Effects: Calls str.setf(ios_base::showbase).
         Returns: str.
6
    ios_base& noshowbase(ios_base& str);
7
         Effects: Calls str.unsetf(ios_base::showbase).
         Returns: str.
8
    ios_base& showpoint(ios_base& str);
         Effects: Calls str.setf(ios_base::showpoint).
9
         Returns: str.
10
    ios_base& noshowpoint(ios_base& str);
         Effects: Calls str.unsetf(ios_base::showpoint).
11
         Returns: str.
12
    ios_base& showpos(ios_base& str);
         Effects: Calls str.setf(ios_base::showpos).
13
14
         Returns: str.
    ios_base& noshowpos(ios_base& str);
         Effects: Calls str.unsetf(ios_base::showpos).
15
         Returns: str.
16
    ios_base& skipws(ios_base& str);
         Effects: Calls str.setf(ios_base::skipws).
17
18
         Returns: str.
    ios_base& noskipws(ios_base& str);
19
         Effects: Calls str.unsetf(ios_base::skipws).
         Returns: str.
20
    ios_base& uppercase(ios_base& str);
         Effects: Calls str.setf(ios_base::uppercase).
21
         Returns: str.
22
    ios_base& nouppercase(ios_base& str);
         Effects: Calls str.unsetf(ios_base::uppercase).
23
         Returns: str.
24
```

```
ios_base& unitbuf(ios_base& str);
         Effects: Calls str.setf(ios_base::unitbuf).
25
         Returns: str.
26
    ios_base& nounitbuf(ios_base& str);
         Effects: Calls str.unsetf(ios_base::unitbuf).
27
         Returns: str.
28
    27.4.5.2 adjustfield manipulators
                                                                                             [adjustfield.manip]
    ios_base& internal(ios_base& str);
         Effects: Calls str.setf(ios_base::internal, ios_base::adjustfield).
1
2
         Returns: str.
    ios_base& left(ios_base& str);
         Effects: Calls str.setf(ios_base::left, ios_base::adjustfield).
3
         Returns: str.
4
    ios_base& right(ios_base& str);
         Effects: Calls str.setf(ios_base::right, ios_base::adjustfield).
5
         Returns: str.
6
    27.4.5.3 basefield manipulators
                                                                                              [basefield.manip]
    ios_base& dec(ios_base& str);
         Effects: Calls str.setf(ios_base::dec, ios_base::basefield).
1
         Returns: str<sup>301)</sup>.
2
    ios_base& hex(ios_base& str);
         Effects: Calls str.setf(ios_base::hex, ios_base::basefield).
3
         Returns: str.
4
    ios_base& oct(ios_base& str);
5
         Effects: Calls str.setf(ios_base::oct, ios_base::basefield).
         Returns: str.
    301) The function signature dec(ios_base&) can be called by the function signature basic_ostream& stream::operator<<(ios_base&
```

(*)(ios_base&)) to permit expressions of the form cout << dec to change the format flags stored in cout.

27.4.5.4 floatfield manipulators

[floatfield.manip]

```
ios_base& fixed(ios_base& str);
        Effects: Calls str.setf(ios_base::fixed, ios_base::floatfield).
2
        Returns: str.
   ios_base& scientific(ios_base& str);
        Effects: Calls str.setf(ios_base::scientific, ios_base::floatfield).
3
        Returns: str.
4
   ios_base& hexfloat(ios_base& str);
        Effects: Calls str.setf(ios_base::fixed | ios_base::scientific, ios_base::floatfield).
5
        Returns: str.
6
  [Note: The more obvious use of ios_base::hex to specify hexadecimal floating-point format would change the mean-
   ing of existing well defined programs. C++2003 gives no meaning to the combination of fixed and scientific.
   — end note]
   ios_base& defaultfloat(ios_base& str);
8
        Effects: Calls str.unsetf(ios_base::floatfield).
9
        Returns: str.
```

27.5 Stream buffers [stream.buffers]

Header <streambuf > synopsis

The header <streambuf> defines types that control input from and output to *character* sequences.

27.5.1 Stream buffer requirements

[streambuf.reqts]

- Stream buffers can impose various constraints on the sequences they control. Some constraints are:
 - The controlled input sequence can be not readable.
 - The controlled output sequence can be not writable.
 - The controlled sequences can be associated with the contents of other representations for character sequences, such as external files.
 - The controlled sequences can support operations *directly* to or from associated sequences.

27.5 Stream buffers Input/output library 972

— The controlled sequences can impose limitations on how the program can read characters from a sequence, write characters to a sequence, put characters back into an input sequence, or alter the stream position.

- Each sequence is characterized by three pointers which, if non-null, all point into the same charT array object. The array object represents, at any moment, a (sub)sequence of characters from the sequence. Operations performed on a sequence alter the values stored in these pointers, perform reads and writes directly to or from associated sequences, and alter "the stream position" and conversion state as needed to maintain this subsequence relationship. The three pointers are:
 - the *beginning pointer*, or lowest element address in the array (called xbeg here);
 - the *next pointer*, or next element address that is a current candidate for reading or writing (called xnext here);
 - the *end pointer*, or first element address beyond the end of the array (called xend here).
- 3 The following semantic constraints shall always apply for any set of three pointers for a sequence, using the pointer names given immediately above:
 - If xnext is not a null pointer, then xbeg and xend shall also be non-null pointers into the same charT array, as described above; otherwise, xbeg and xend shall also be null.
 - If xnext is not a null pointer and xnext < xend for an output sequence, then a *write position* is available. In this case, *xnext shall be assignable as the next element to write (to put, or to store a character value, into the sequence).
 - If xnext is not a null pointer and xbeg < xnext for an input sequence, then a putback position is available. In this case, xnext[-1] shall have a defined value and is the next (preceding) element to store a character that is put back into the input sequence.</p>
 - If xnext is not a null pointer and xnext < xend for an input sequence, then a *read position* is available. In this case, *xnext shall have a defined value and is the next element to read (to get, or to obtain a character value, from the sequence).

27.5.2 Class template basic_streambuf<charT, traits>

[streambuf]

```
locale
           getloc() const;
  // 27.5.2.2.2 buffer and positioning:
  basic_streambuf<char_type,traits>*
     pubsetbuf(char_type* s, streamsize n);
  pos_type pubseekoff(off_type off, ios_base::seekdir way,
    ios_base::openmode which =
        ios_base::in | ios_base::out);
  pos_type pubseekpos(pos_type sp,
    ios_base::openmode which =
        ios_base::in | ios_base::out);
  int
           pubsync();
  // Get and put areas:
  // 27.5.2.2.3 Get area:
  streamsize in_avail();
  int_type snextc();
  int_type sbumpc();
  int_type sgetc();
  streamsize sgetn(char_type* s, streamsize n);
  // 27.5.2.2.4 Putback:
  int_type sputbackc(char_type c);
  int_type sungetc();
  // 27.5.2.2.5 Put area:
  int_type sputc(char_type c);
  streamsize sputn(const char_type* s, streamsize n);
protected:
  basic_streambuf();
  basic_streambuf(const basic_streambuf& rhs);
  basic_streambuf& operator=(const basic_streambuf& rhs);
  void swap(basic_streambuf&& rhs);
  // 27.5.2.3.2 Get area:
  char_type* eback() const;
  char_type* gptr() const;
  char_type* egptr() const;
  void
             gbump(int n);
  void
             setg(char_type* gbeg, char_type* gnext, char_type* gend);
  // 27.5.2.3.3 Put area:
  char_type* pbase() const;
  char_type* pptr() const;
  char_type* epptr() const;
  void
           pbump(int n);
  void
             setp(char_type* pbeg, char_type* pend);
```

27.5 Stream buffers Input/output library 974

```
// 27.5.2.4 virtual functions:
         // 27.5.2.4.1 Locales:
         virtual void imbue(const locale& loc);
         // 27.5.2.4.2 Buffer management and positioning:
         virtual basic_streambuf<char_type,traits>*
               setbuf(char_type* s, streamsize n);
         virtual pos_type seekoff(off_type off, ios_base::seekdir way,
              ios_base::openmode which = ios_base::in | ios_base::out);
         virtual pos_type seekpos(pos_type sp,
              ios_base::openmode which = ios_base::in | ios_base::out);
         virtual int
                            sync();
         // 27.5.2.4.3 Get area:
         virtual streamsize showmanyc();
         virtual streamsize xsgetn(char_type* s, streamsize n);
         virtual int_type underflow();
         virtual int_type uflow();
         // 27.5.2.4.4 Putback:
                             pbackfail(int_type c = traits::eof());
         virtual int_type
         // 27.5.2.4.5 Put area:
         virtual streamsize xsputn(const char_type* s, streamsize n);
         virtual int_type overflow (int_type c = traits::eof());
       };
     }
1 The class template basic_streambuf < charT, traits > serves as an abstract base class for deriving various stream
   buffers whose objects each control two character sequences:
     a character input sequence;

    a character output sequence.

2 [Note: This paragraph is intentionally empty. — end note]
  [Note: This paragraph is intentionally empty. — end note]
```

27.5.2.1 basic_streambuf constructors

[streambuf.cons]

basic_streambuf();

Effects: Constructs an object of class basic_streambuf < chart, traits > and initializes: 302)

- all its pointer member objects to null pointers,
- the getloc() member to a copy the global locale, locale(), at the time of construction.

 $^{^{302)}}$ The default constructor is protected for class basic_streambuf to assure that only objects for classes derived from this class may be constructed.

2 *Remarks*: Once the getloc() member is initialized, results of calling locale member functions, and of members of facets so obtained, can safely be cached until the next time the member imbue is called.

```
basic_streambuf(const basic_streambuf& rhs);

Effects: Constructs a copy of rhs.

Postconditions:

- eback() == rhs.eback()

- gptr() == rhs.gptr()

- egptr() == rhs.egptr()

- pbase() == rhs.pbase()

- pptr() == rhs.pptr()

- epptr() == rhs.epptr()

- epptr() == rhs.epptr()

- getloc() == rhs.getloc()

"basic_streambuf();

Effects: None.
```

27.5.2.2 basic_streambuf public member functions

[streambuf.members]

27.5.2.2.1 Locales [streambuf.locales]

```
locale pubimbue(const locale& loc);

Postcondition: loc == getloc().

Effects: Calls imbue(loc).

Returns: Previous value of getloc().
locale getloc() const;
```

4

Returns: If pubimbue() has ever been called, then the last value of loc supplied, otherwise the current global locale, locale(), in effect at the time of construction. If called after pubimbue() has been called but before pubimbue has returned (i.e. from within the call of imbue()) then it returns the previous value.

27.5.2.2.2 Buffer management and positioning

[streambuf.buffer]

```
2
         Returns: seekoff(off, way, which).
   pos_type pubseekpos(pos_type sp,
                   ios_base::openmode which = ios_base::in | ios_base::out);
3
         Returns: seekpos(sp, which).
   int pubsync();
         Returns: sync().
   27.5.2.2.3 Get area
                                                                                              [streambuf.pub.get]
   streamsize in_avail();
         Returns: If a read position is available, returns egptr() - gptr(). Otherwise returns showmanyc() (27.5.2.4.3).
1
   int_type snextc();
         Effects: Calls sbumpc().
2
         Returns: if that function returns traits::eof(), returns traits::eof(). Otherwise, returns sgetc().
3
   int_type sbumpc();
         Returns: If the input sequence read position is not available, returns uflow(). Otherwise, returns traits::to_-
4
         int_type(*gptr()) and increments the next pointer for the input sequence.
   int_type sgetc();
         Returns: If the input sequence read position is not available, returns underflow(). Otherwise, returns traits::
5
         to_int_type(*gptr()).
   streamsize sgetn(char_type* s, streamsize n);
6
         Returns: xsgetn(s, n).
   27.5.2.2.4 Putback
                                                                                          [streambuf.pub.pback]
   int_type sputbackc(char_type c);
         Returns: If the input sequence putback position is not available, or if traits::eq(c,gptr()[-1]) is false,
         returns pbackfail(traits::to_int_type(c)). Otherwise, decrements the next pointer for the input sequence
         and returns traits::to_int_type(*gptr()).
   int_type sungetc();
         Returns: If the input sequence putback position is not available, returns pbackfail(). Otherwise, decrements
2
         the next pointer for the input sequence and returns traits::to_int_type(*gptr()).
```

```
27.5.2.2.5 Put area
                                                                                          [streambuf.pub.put]
   int_type sputc(char_type c);
        Returns: If the output sequence write position is not available, returns overflow(traits::to_int_type(c)).
        Otherwise, stores c at the next pointer for the output sequence, increments the pointer, and returns traits::to_-
        int_type(c).
   streamsize sputn(const char_type* s, streamsize n);
2
        Returns: xsputn(s,n).
   27.5.2.3 basic_streambuf protected member functions
                                                                                         [streambuf.protected]
   27.5.2.3.1 Assignment
                                                                                            [streambuf.assign]
   basic_streambuf& operator=(const basic_streambuf& rhs);
        Effects: Assigns the data members of rhs to *this.
2
        Postconditions:
          — eback() == rhs.eback()
          — gptr() == rhs.gptr()
          — egptr() == rhs.egptr()
          — pbase() == rhs.pbase()
          — pptr() == rhs.pptr()
          — epptr() == rhs.epptr()
          — getloc() == rhs.getloc()
        Returns: *this.
3
   void swap(basic_streambuf&& rhs);
        Effects: Swaps the data members of rhs and *this.
   27.5.2.3.2 Get area access
                                                                                          [streambuf.get.area]
   char_type* eback() const;
        Returns: The beginning pointer for the input sequence.
   char_type* gptr() const;
2
        Returns: The next pointer for the input sequence.
   char_type* egptr() const;
```

[streambuf.virt.buffer]

```
3
         Returns: The end pointer for the input sequence.
   void gbump(int n);
         Effects: Adds n to the next pointer for the input sequence.
   void setg(char_type* gbeg, char_type* gnext, char_type* gend);
         Postconditions: gbeg == eback(), gnext == gptr(), and gend == egptr().
5
   27.5.2.3.3 Put area access
                                                                                               [streambuf.put.area]
   char_type* pbase() const;
         Returns: The beginning pointer for the output sequence.
   char_type* pptr() const;
         Returns: The next pointer for the output sequence.
2
   char_type* epptr() const;
         Returns: The end pointer for the output sequence.
3
   void pbump(int n);
         Effects: Adds n to the next pointer for the output sequence.
4
   void setp(char_type* pbeg, char_type* pend);
         Postconditions: pbeg == pbase(), pbeg == pptr(), and pend == epptr().
5
   27.5.2.4 basic_streambuf virtual functions
                                                                                                [streambuf.virtuals]
   27.5.2.4.1 Locales
                                                                                             [streambuf.virt.locales]
   void imbue(const locale&)
1
         Effects: Change any translations based on locale.
         Remarks: Allows the derived class to be informed of changes in locale at the time they occur. Between invocations
         of this function a class derived from streambuf can safely cache results of calls to locale functions and to members
         of facets so obtained.
3
         Default behavior: Does nothing.
```

27.5.2.4.2 Buffer management and positioning

basic_streambuf* setbuf(char_type* s, streamsize n);

- Effects: Influences stream buffering in a way that is defined separately for each class derived from basic_-streambuf in this clause (27.7.1.4, 27.8.1.5).
- 2 Default behavior: Does nothing. Returns this.

- 3 *Effects:* Alters the stream positions within one or more of the controlled sequences in a way that is defined separately for each class derived from basic_streambuf in this clause (27.7.1.4, 27.8.1.5).
- 4 Default behavior: Returns pos_type(off_type(-1)).

- *Effects:* Alters the stream positions within one or more of the controlled sequences in a way that is defined separately for each class derived from basic_streambuf in this clause (27.7.1, 27.8.1.1).
- 6 Default behavior: Returns pos_type(off_type(-1)).

int sync();

1

- 7 Effects: Synchronizes the controlled sequences with the arrays. That is, if pbase() is non-null the characters between pbase() and pptr() are written to the controlled sequence. The pointers may then be reset as appropriate.
- 8 *Returns:* -1 on failure. What constitutes failure is determined by each derived class (27.8.1.5).
- 9 Default behavior: Returns zero.

27.5.2.4.3 Get area [streambuf.virt.get]

streamsize showmanyc(); 303)

- Returns: an estimate of the number of characters available in the sequence, or -1. If it returns a positive value, then successive calls to underflow() will not return traits::eof() until at least that number of characters have been extracted from the stream. If showmanyc() returns -1, then calls to underflow() or uflow() will fail.³⁰⁴⁾
- 2 Default behavior: Returns zero.
- 3 Remarks: Uses traits::eof().

```
streamsize xsgetn(char_type* s, streamsize n);
```

4 Effects: Assigns up to n characters to successive elements of the array whose first element is designated by s. The characters assigned are read from the input sequence as if by repeated calls to sbumpc(). Assigning stops when either n characters have been assigned or a call to sbumpc() would return traits::eof().

³⁰³⁾ The morphemes of showmanyc are "es-how-many-see", not "show-manic".

³⁰⁴⁾ underflow or uflow might fail by throwing an exception prematurely. The intention is not only that the calls will not return eof() but that they will return "immediately."

- 5 *Returns:* The number of characters assigned. 305)
- 6 Remarks: Uses traits::eof().

int_type underflow();

- Returns: traits::to_int_type(c), where c is the first character of the pending sequence, without moving the input sequence position past it. If the pending sequence is null then the function returns traits::eof() to indicate failure.
- The *pending sequence* of characters is defined as the concatenation of:
 - a) If gptr() is non-NULL, then the egptr() gptr() characters starting at gptr(), otherwise the empty sequence.
 - b) Some sequence (possibly empty) of characters read from the input sequence.
- 10 The result character is
 - a) If the pending sequence is non-empty, the first character of the sequence.
 - b) If the pending sequence is empty then the next character that would be read from the input sequence.
- The *backup sequence* is defined as the concatenation of:
 - a) If eback() is null then empty,
 - b) Otherwise the gptr() eback() characters beginning at eback().
- 12 Effects: The function sets up the gptr() and egptr() satisfying one of:
 - a) If the pending sequence is non-empty, egptr() is non-null and egptr() gptr() characters starting at gptr() are the characters in the pending sequence
 - b) If the pending sequence is empty, either gptr() is null or gptr() and egptr() are set to the same non-NULL pointer.
- If eback() and gptr() are non-null then the function is not constrained as to their contents, but the "usual backup condition" is that either:
 - a) If the backup sequence contains at least gptr() eback() characters, then the gptr() eback() characters starting at eback() agree with the last gptr() eback() characters of the backup sequence.
 - b) Or the n characters starting at gptr() n agree with the backup sequence (where n is the length of the backup sequence)
- 14 Default behavior: Returns traits::eof().

int_type uflow();

³⁰⁵⁾ Classes derived from basic_streambuf can provide more efficient ways to implement xsgetn() and xsputn() by overriding these definitions from the base class.

- Requires: The constraints are the same as for underflow(), except that the result character shall be transferred from the pending sequence to the backup sequence, and the pending sequence shall not be empty before the transfer.
- Default behavior: Calls underflow(). If underflow() returns traits::eof(), returns traits::eof(). Otherwise, returns the value of traits::to_int_type(*gptr()) and increment the value of the next pointer for the input sequence.
- 17 Returns: traits::eof() to indicate failure.

27.5.2.4.4 Putback

[streambuf.virt.pback]

int_type pbackfail(int_type c = traits::eof());

1 Remarks: The public functions of basic_streambuf call this virtual function only when gptr() is null, gptr()
== eback(), or traits::eq(traits::to_char_type(c),gptr()[-1]) returns false. Other calls shall
also satisfy that constraint.

The pending sequence is defined as for underflow(), with the modifications that

- If traits::eq_int_type(c,traits::eof()) returns true, then the input sequence is backed up one character before the pending sequence is determined.
- If traits::eq_int_type(c,traits::eof()) return false, then c is prepended. Whether the input sequence is backed up or modified in any other way is unspecified.
- 2 Postcondition: On return, the constraints of gptr(), eback(), and pptr() are the same as for underflow().
- Returns: traits::eof() to indicate failure. Failure may occur because the input sequence could not be backed up, or if for some other reason the pointers could not be set consistent with the constraints. pbackfail() is called only when put back has really failed.
- Returns some value other than traits::eof() to indicate success.
- 5 Default behavior: Returns traits::eof().

27.5.2.4.5 Put area [streambuf.virt.put]

streamsize xsputn(const char_type* s, streamsize n);

- 1 Effects: Writes up to n characters to the output sequence as if by repeated calls to sputc(c). The characters written are obtained from successive elements of the array whose first element is designated by s. Writing stops when either n characters have been written or a call to sputc(c) would return traits::eof().
- 2 *Returns:* The number of characters written.

```
int_type overflow(int_type c = traits::eof());
```

- 3 *Effects:* Consumes some initial subsequence of the characters of the *pending sequence*. The pending sequence is defined as the concatenation of
 - a) if pbase() is NULL then the empty sequence otherwise, pptr() pbase() characters beginning at pbase().

- b) if traits::eq_int_type(c,traits::eof()) returns true, then the empty sequence otherwise, the sequence consisting of c.
- Remarks: The member functions sputc() and sputn() call this function in case that no room can be found in the put buffer enough to accomodate the argument character sequence.
- 5 Requires: Every overriding definition of this virtual function shall obey the following constraints:
 - 1) The effect of consuming a character on the associated output sequence is specified³⁰⁶⁾
 - 2) Let r be the number of characters in the pending sequence not consumed. If r is non-zero then pbase() and pptr() shall be set so that: pptr() - pbase() == r and the r characters starting at pbase() are the associated output stream. In case r is zero (all characters of the pending sequence have been consumed) then either pbase() is set to NULL, or pbase() and pptr() are both set to the same NULL non-value.
 - 3) The function may fail if either appending some character to the associated output stream fails or if it is unable to establish pbase() and pptr() according to the above rules.
- Returns: traits::eof() or throws an exception if the function fails. 6

Otherwise, returns some value other than traits::eof() to indicate success. 307)

Default behavior: Returns traits::eof(). 7

27.6 Formatting and manipulators

[iostream.format]

Header <istream> synopsis

```
namespace std {
    template <class charT, class traits = char_traits<charT> >
      class basic_istream;
    typedef basic_istream<char>
                                    istream;
    typedef basic_istream<wchar_t> wistream;
    template <class charT, class traits = char_traits<charT> >
      class basic_iostream;
    typedef basic_iostream<char>
                                    iostream:
    typedef basic_iostream<wchar_t> wiostream;
   template <class charT, class traits>
      basic_istream<charT,traits>& ws(basic_istream<charT,traits>& is);
  }
Header <ostream> synopsis
```

```
namespace std {
  template <class charT, class traits = char_traits<charT> >
    class basic_ostream;
```

³⁰⁶⁾ That is, for each class derived from an instance of basic_streambuf in this clause (27.7.1, 27.8.1.1), a specification of how consuming a character effects the associated output sequence is given. There is no requirement on a program-defined class.

³⁰⁷⁾ Typically, overflow returns c to indicate success, except when traits::eq_int_type(c,traits::eof()) returns true, in which case it returns traits::not_eof(c).

```
typedef basic_ostream<char>
                                     ostream;
    typedef basic_ostream<wchar_t> wostream;
   template <class charT, class traits>
      basic_ostream<charT,traits>& endl(basic_ostream<charT,traits>& os);
   template <class charT, class traits>
      basic_ostream<charT,traits>& ends(basic_ostream<charT,traits>& os);
   template <class charT, class traits>
      basic_ostream<charT,traits>& flush(basic_ostream<charT,traits>& os);
Header <iomanip> synopsis
 namespace std {
    // types T1, T2, ... are unspecified implementation types
    T1 resetiosflags(ios_base::fmtflags mask);
    T2 setiosflags (ios_base::fmtflags mask);
    T3 setbase(int base);
   template<charT> T4 setfill(charT c);
    T5 setprecision(int n);
    T6 setw(int n);
 }
```

27.6.1 Input streams

[input.streams]

The header <istream> defines two types and a function signature that control input from a stream buffer.

27.6.1.1 Class template basic_istream

[istream]

```
namespace std {
  template <class charT, class traits = char_traits<charT> >
  class basic_istream : virtual public basic_ios<charT,traits> {
  public:
    // types (inherited from basic_ios (27.4.4)):
    typedef charT
                                        char_type;
    typedef typename traits::int_type int_type;
    typedef typename traits::pos_type pos_type;
    typedef typename traits::off_type off_type;
    typedef traits
                                        traits_type;
    // 27.6.1.1.1 Constructor/destructor:
    explicit basic_istream(basic_streambuf<charT,traits>* sb);
    basic_istream(basic_istream&& rhs);
    virtual ~basic_istream();
    // 27.6.1.1.2 Assign/swap:
    basic_istream& operator=(basic_istream&& rhs);
    void swap(basic_istream&& rhs);
    // 27.6.1.1.3 Prefix/suffix:
```

```
class sentry;
// 27.6.1.2 Formatted input:
basic_istream<charT,traits>& operator>>(
  basic_istream<charT,traits>& (*pf)(basic_istream<charT,traits>&));
basic_istream<charT,traits>& operator>>(
                    basic_ios<charT,traits>& (*pf)(basic_ios<charT,traits>&));
basic_istream<charT,traits>& operator>>(
  ios_base& (*pf)(ios_base&));
basic_istream<charT,traits>& operator>>(bool& n);
basic_istream<charT,traits>& operator>>(short& n);
basic_istream<charT,traits>& operator>>(unsigned short& n);
basic_istream<charT,traits>& operator>>(int& n);
basic_istream<charT,traits>& operator>>(unsigned int& n);
basic_istream<charT,traits>& operator>>(long& n);
basic_istream<charT,traits>& operator>>(unsigned long& n);
basic_istream<charT,traits>& operator>>(long long& n);
basic_istream<charT,traits>& operator>>(unsigned long long& n);
basic_istream<charT,traits>& operator>>(float& f);
basic_istream<charT,traits>& operator>>(double& f);
basic_istream<charT,traits>& operator>>(long double& f);
basic_istream<charT,traits>& operator>>(void*& p);
basic_istream<charT,traits>& operator>>(
 basic_streambuf<char_type,traits>* sb);
// 27.6.1.3 Unformatted input:
streamsize gcount() const;
int_type get();
basic_istream<charT,traits>& get(char_type& c);
basic_istream<charT,traits>& get(char_type* s, streamsize n);
basic_istream<charT,traits>& get(char_type* s, streamsize n,
                                 char_type delim);
basic_istream<charT,traits>& get(basic_streambuf<char_type,traits>& sb);
basic_istream<charT,traits>& get(basic_streambuf<char_type,traits>& sb,
                                char_type delim);
basic_istream<charT,traits>& getline(char_type* s, streamsize n);
basic_istream<charT,traits>& getline(char_type* s, streamsize n,
                                     char_type delim);
basic_istream<charT,traits>& ignore(
  streamsize n = 1, int_type delim = traits::eof());
                             peek();
int_type
basic_istream<charT,traits>& read
                                     (char_type* s, streamsize n);
streamsize
                             readsome(char_type* s, streamsize n);
basic_istream<charT,traits>& putback(char_type c);
basic_istream<charT,traits>& unget();
```

```
int sync();
  pos_type tellg();
  basic_istream<charT,traits>& seekg(pos_type);
  basic_istream<charT,traits>& seekg(off_type, ios_base::seekdir);
};
// 27.6.1.2.3 character extraction templates:
template < class charT, class traits >
  basic_istream<charT,traits>& operator>>(basic_istream<charT,traits>&&,
                                           charT&):
template < class traits >
  basic_istream<char,traits>& operator>>(basic_istream<char,traits>&&,
                                          unsigned char&);
template < class traits >
  basic_istream<char,traits>& operator>>(basic_istream<char,traits>&&,
                                          signed char&);
template < class charT, class traits >
  basic_istream<charT,traits>& operator>>(basic_istream<charT,traits>&&,
                                           charT*);
template < class traits >
  basic_istream<char,traits>& operator>>(basic_istream<char,traits>&&,
                                          unsigned char*);
template < class traits >
  basic_istream<char,traits>& operator>>(basic_istream<char,traits>&&,
                                          signed char*);
// swap:
template <class charT, class traits>
  void swap(basic_istream<charT, traits>& x, basic_istream<charT, traits>& y);
template <class charT, class traits>
  void swap(basic_istream<charT, traits>&& x, basic_istream<charT, traits>& y);
template <class charT, class traits>
  void swap(basic_istream<charT, traits>& x, basic_istream<charT, traits>&& y);
```

- The class basic_istream defines a number of member function signatures that assist in reading and interpreting input from sequences controlled by a stream buffer.
- 2 Two groups of member function signatures share common properties: the *formatted input functions* (or *extractors*) and the *unformatted input functions*. Both groups of input functions are described as if they obtain (or *extract*) input *characters* by calling rdbuf()->sbumpc() or rdbuf()->sgetc(). They may use other public members of istream.
- 3 If rdbuf()->sbumpc() or rdbuf()->sgetc() returns traits::eof(), then the input function, except as explicitly noted otherwise, completes its actions and does setstate(eofbit), which may throw ios_base::failure (27.4.4.3), before returning.
- 4 If one of these called functions throws an exception, then unless explicitly noted otherwise, the input function sets badbit in error state. If badbit is on in exceptions(), the input function rethrows the exception without completing

its actions, otherwise it does not throw anything and proceeds as if the called function had returned a failure indication.

```
[istream.cons]
   27.6.1.1.1 basic_istream constructors
   explicit basic_istream(basic_streambuf<charT,traits>* sb);
        Effects: Constructs an object of class basic_istream, assigning initial values to the base class by calling
1
        basic_ios::init(sb) (27.4.4.1).
        Postcondition: gcount() == 0
2
   basic_istream(basic_istream&& rhs);
3
        Effects: Move constructs from the rvalue rhs. This is accomplished by default constructing the base class, copying
        the gcount() from rhs, calling basic_ios<charT, traits>::move(rhs) to initialize the base class, and
        setting the gcount() for rhs to 0.
   virtual ~basic_istream();
4
        Effects: Destroys an object of class basic_istream.
        Remarks: Does not perform any operations of rdbuf().
5
   27.6.1.1.2 Class basic_istream assign and swap
                                                                                               [istream.assign]
   basic_istream& operator=(basic_istream&& rhs);
        Effects: swap(rhs);.
1
2
        Returns: *this.
   void swap(basic_istream&& rhs);
        Effects: Calls basic_ios<charT, traits>::swap(rhs). Exchanges the values returned by gcount() and
3
        rhs.gcount().
   template <class charT, class traits>
     void swap(basic_istream<charT, traits>& x, basic_istream<charT, traits>& y);
   template <class charT, class traits>
     void swap(basic_istream<charT, traits>&& x, basic_istream<charT, traits>& y);
   template <class charT, class traits>
     void swap(basic_istream<charT, traits>& x, basic_istream<charT, traits>&& y);
        Effects: x.swap(y).
   27.6.1.1.3 Class basic_istream::sentry
                                                                                              [istream::sentry]
     namespace std {
       template <class charT,class traits = char_traits<charT> >
       class basic_istream<charT,traits>::sentry {
         typedef traits traits_type;
         // bool ok_;
                                                                                                  exposition only
```

1

2

3

4

5

6

8

```
public:
      explicit sentry(basic_istream<charT,traits>& is, bool noskipws = false);
      ~sentry();
      explicit operator bool() const { return ok_; }
      sentry(const sentry&) = delete;
      sentry& operator=(const sentry&) = delete;
    };
  }
     The class sentry defines a class that is responsible for doing exception safe prefix and suffix operations.
explicit sentry(basic_istream<charT,traits>& is, bool noskipws = false);
     Effects: If is.good() is true, prepares for formatted or unformatted input. First, if is.tie() is not a null
     pointer, the function calls is.tie()->flush() to synchronize the output sequence with any associated exter-
     nal C stream. Except that this call can be suppressed if the put area of is.tie() is empty. Further an im-
     plementation is allowed to defer the call to flush until a call of is.rdbuf()->underflow() occurs. If no
     such call occurs before the sentry object is destroyed, the call to flush may be eliminated entirely.<sup>308)</sup> If
     noskipws is zero and is.flags() & ios_base::skipws is nonzero, the function extracts and discards each
     character as long as the next available input character c is a whitespace character. If is.rdbuf()->sbumpc()
     or is.rdbuf()->sgetc() returns traits::eof(), the function calls setstate(failbit | eofbit) (which
     may throw ios_base::failure).
     Remarks: The constructor explicit sentry (basic_istream < charT, traits > & is, bool noskipws = false)
     uses the currently imbued locale in is, to determine whether the next input character is whitespace or not.
     To decide if the character c is a whitespace character, the constructor performs "as if" it executes the following
     code fragment:
        const ctype<charT>& ctype = use_facet<ctype<charT> >(is.getloc());
```

```
if (ctype.is(ctype.space,c)!=0)
// c is a whitespace character.
```

If, after any preparation is completed, is.good() is true, ok_ != false otherwise, ok_ == false. During preparation, the constructor may call setstate(failbit) (which may throw ios_base::failure (27.4.4.3))³⁰⁹⁾

[Note: This paragraph is intentionally empty. —end note]

~sentry();

7 Effects: None.

operator bool() const;

Effects: Returns ok_.

³⁰⁸⁾ This will be possible only in functions that are part of the library. The semantics of the constructor used in user code is as specified.

 $^{^{309)}}$ The sentry constructor and destructor can also perform additional implementation-dependent operations.

27.6.1.2 Formatted input functions

[istream.formatted]

27.6.1.2.1 Common requirements

[istream.formatted.reqmts]

Each formatted input function begins execution by constructing an object of class sentry with the noskipws (second) argument false. If the sentry object returns true, when converted to a value of type bool, the function endeavors to obtain the requested input. If an exception is thrown during input then ios::badbit is turned on³¹⁰⁾ in *this's error state. If (exceptions()&badbit) != 0 then the exception is rethrown. In any case, the formatted input function destroys the sentry object. If no exception has been thrown, it returns *this.

27.6.1.2.2 Arithmetic Extractors

[istream.formatted.arithmetic]

```
operator>>(unsigned short& val);
operator>>(unsigned int& val);
operator>>(long& val);
operator>>(unsigned long& val);
operator>>(long long& val);
operator>>(unsigned long long& val);
operator>>(float& val);
operator>>(double& val);
operator>>(long double& val);
operator>>(bool& val);
operator>>(bool& val);
operator>>(void*& val);
```

As in the case of the inserters, these extractors depend on the locale's num_get<> (22.2.2.1) object to perform parsing the input stream data. These extractors behave as formatted input functions (as described in 27.6.1.2.1). After a sentry object is constructed, the conversion occurs as if performed by the following code fragment:

```
typedef num_get< charT,istreambuf_iterator<charT,traits> > numget;
iostate err = 0;
use_facet< numget >(loc).get(*this, 0, *this, err, val);
setstate(err);
```

In the above fragment, loc stands for the private member of the basic_ios class. [Note: The first argument provides an object of the istreambuf_iterator class which is an iterator pointed to an input stream. It bypasses istreams and uses streambufs directly. —end note] Class locale relies on this type as its interface to istream, so that it does not need to depend directly on istream.

```
operator>>(short& val);
```

1

The conversion occurs as if performed by the following code fragment (using the same notation as for the preceding code fragment):

```
typedef num_get<charT,istreambuf_iterator<charT,traits> > numget;
iostate err = 0;
long lval;
use_facet<numget>(loc).get(*this, 0, *this, err, lval);
if(err = 0
if (err != 0)
;
```

 $^{^{310)}}$ This is done without causing an ios::failure to be thrown.

```
&&else if (lval < numeric_limits<short>::min()
             || numeric_limits<short>::max() < lval))</pre>
                err = ios_base::failbit;
           else
             val = static_cast<short>(lval);
           setstate(err);
   operator>>(int& val);
3
         The conversion occurs as if performed by the following code fragment (using the same notation as for the preced-
         ing code fragment):
           typedef num_get<charT,istreambuf_iterator<charT,traits> > numget;
           iostate err = 0;
           long lval;
           use_facet<numget>(loc).get(*this, 0, *this, err, lval);
           if(err == 0
           if err != 0)
             ;
           else if (lval < numeric_limits<int>::min()
             || numeric_limits<int>::max() < lval))</pre>
                err = ios_base::failbit;
             val = static_cast<int>(lval);
           setstate(err);
   27.6.1.2.3 basic_istream::operator>>
                                                                                               [istream::extractors]
   basic_istream<charT,traits>& operator>>
        (basic_istream<charT,traits>& (*pf)(basic_istream<charT,traits>&))
         Effects: None. This extractor does not behave as a formatted input function (as described in 27.6.1.2.1.)
1
         Returns: pf(*this).<sup>311)</sup>
2
   basic_istream<charT,traits>& operator>>
        (basic_ios<charT,traits>& (*pf)(basic_ios<charT,traits>&));
         Effects: Calls pf (*this). This extractor does not behave as a formatted input function (as described in 27.6.1.2.1).
3
         Returns: *this.
4
   basic_istream<charT,traits>& operator>>
        (ios_base& (*pf)(ios_base&));
         Effects: Calls pf(*this).312) This extractor does not behave as a formatted input function (as described in
         27.6.1.2.1).
   311) See, for example, the function signature ws(basic_istream&) (27.6.1.4).
   312) See, for example, the function signature dec(ios_base&) (27.4.5.3).
```

basic_istream<charT,traits>& operator>>
 (basic_streambuf<charT,traits>* sb);

```
Returns: *this.
6
    template < class charT, class traits >
      basic_istream<charT,traits>& operator>>(basic_istream<charT,traits>&& in,
                                                  charT* s);
    template < class traits >
      basic_istream<char,traits>& operator>>(basic_istream<char,traits>&& in,
                                                unsigned char* s);
    template<class traits>
      basic_istream<char,traits>& operator>>(basic_istream<char,traits>&& in,
                                                 signed char* s);
         Effects: Behaves like a formatted input member (as described in 27.6.1.2.1) of in. After a sentry object is
7
         constructed, operator>> extracts characters and stores them into successive locations of an array whose first
         element is designated by s. If width() is greater than zero, n is width(). Otherwise n is the the number of
         elements of the largest array of char_type that can store a terminating charT(). n is the maximum number of
         characters stored.
         Characters are extracted and stored until any of the following occurs:
8
           — n-1 characters are stored;
           — end of file occurs on the input sequence;
           — ct.is(ct.space,c) is true for the next available input character c, where ct is use_facet<ctype<
               charT> >(in.getloc()).
         operator>> then stores a null byte (charT()) in the next position, which may be the first position if no characters
9
         were extracted. operator>> then calls width(0).
         If the function extracted no characters, it calls setstate(failbit), which may throw ios_base::failure
10
         (27.4.4.3).
         Returns: in
11
    template < class charT, class traits >
      basic_istream<charT,traits>& operator>>(basic_istream<charT,traits>&& in,
                                                  charT& c);
    template < class traits >
      basic_istream<char,traits>& operator>>(basic_istream<char,traits>&& in,
                                                unsigned char& c);
    template < class traits >
      basic_istream<char,traits>& operator>>(basic_istream<char,traits>&& in,
                                                 signed char& c);
12
         Effects: Behaves like a formatted input member (as described in 27.6.1.2.1) of in. After a sentry object is
         constructed a character is extracted from in, if one is available, and stored in c. Otherwise, the function calls
         in.setstate(failbit).
13
         Returns: in.
```

- Effects: Behaves as a an unformatted input function (as described in 27.6.1.3, paragraph 1). If sb is null, calls setstate(failbit), which may throw ios_base::failure (27.4.4.3). After a sentry object is constructed, extracts characters from *this and inserts them in the output sequence controlled by sb. Characters are extracted and inserted until any of the following occurs:
 - end-of-file occurs on the input sequence;
 - inserting in the output sequence fails (in which case the character to be inserted is not extracted);
 - an exception occurs (in which case the exception is caught).
- If the function inserts no characters, it calls setstate(failbit), which may throw ios_base::failure (27.4.4.3). If it inserted no characters because it caught an exception thrown while extracting characters from *this and failbit is on in exceptions() (27.4.4.3), then the caught exception is rethrown.
- 16 Returns: *this.

27.6.1.3 Unformatted input functions

[istream.unformatted]

Each unformatted input function begins execution by constructing an object of class sentry with the default argument noskipws (second) argument true. If the sentry object returns true, when converted to a value of type bool, the function endeavors to obtain the requested input. Otherwise, if the sentry constructor exits by throwing an exception or if the sentry object returns false, when converted to a value of type bool, the function returns without attempting to obtain any input. In either case the number of extracted characters is set to 0; unformatted input functions taking a character array of non-zero size as an argument shall also store a null character (using charT()) in the first location of the array. If an exception is thrown during input then ios::badbit is turned on on the input functions (Exceptions thrown from basic_ios<>::clear() are not caught or rethrown.) If (exceptions()&badbit) != 0 then the exception is rethrown. It also counts the number of characters extracted. If no exception has been thrown it ends by storing the count in a member object and returning the value specified. In any event the sentry object is destroyed before leaving the unformatted input function.

streamsize gcount() const;

- 2 *Effects:* None. This member function does not behave as an unformatted input function (as described in 27.6.1.3, paragraph 1).
- 3 Returns: The number of characters extracted by the last unformatted input member function called for the object.

int_type get();

- 4 *Effects:* Behaves as an unformatted input function (as described in 27.6.1.3, paragraph 1). After constructing a sentry object, extracts a character c, if one is available. Otherwise, the function calls setstate(failbit), which may throw ios_base::failure(27.4.4.3),
- 5 Returns: c if available, otherwise traits::eof().

basic_istream<charT,traits>& get(char_type& c);

³¹³⁾ This is done without causing an ios::failure to be thrown.

- *Effects:* Behaves as an unformatted input function (as described in 27.6.1.3, paragraph 1). After constructing a sentry object, extracts a character, if one is available, and assigns it to c.³¹⁴⁾ Otherwise, the function calls setstate(failbit) (which may throw ios_base::failure (27.4.4.3)).
- 7 Returns: *this.

- 8 *Effects:* Behaves as an unformatted input function (as described in 27.6.1.3, paragraph 1). After constructing a sentry object, extracts characters and stores them into successive locations of an array whose first element is designated by s.³¹⁵⁾ Characters are extracted and stored until any of the following occurs:
 - n is less than one or n 1 characters are stored;
 - end-of-file occurs on the input sequence (in which case the function calls setstate(eofbit));
 - traits::eq(c, delim) for the next available input character c (in which case c is not extracted).
- If the function stores no characters, it calls setstate(failbit) (which may throw ios_base::failure (27.4.4.3)). In any case, if n is greater than zero it then stores a null character into the next successive location of the array.
- 10 Returns: *this.

13

```
basic_istream<charT,traits>& get(char_type* s, streamsize n)
```

- 11 Effects: Calls get(s,n,widen('\n'))
- 12 Returns: Value returned by the call.

- *Effects:* Behaves as an unformatted input function (as described in 27.6.1.3, paragraph 1). After constructing a sentry object, extracts characters and inserts them in the output sequence controlled by sb. Characters are extracted and inserted until any of the following occurs:
 - end-of-file occurs on the input sequence;
 - inserting in the output sequence fails (in which case the character to be inserted is not extracted);
 - traits::eq(c, delim) for the next available input character c (in which case c is not extracted);
 - an exception occurs (in which case, the exception is caught but not rethrown).
- If the function inserts no characters, it calls setstate(failbit), which may throw ios_base::failure (27.4.4.3).
- 15 Returns: *this.

basic_istream<charT,traits>& get(basic_streambuf<char_type,traits>& sb);

³¹⁴⁾ Note that this function is not overloaded on types signed char and unsigned char.

³¹⁵⁾ Note that this function is not overloaded on types signed char and unsigned char.

Effects: Behaves as an unformatted input function (as described in 27.6.1.3, paragraph 1). After constructing a sentry object, extracts characters and stores them into successive locations of an array whose first element is designated by s. 316) Characters are extracted and stored until one of the following occurs:

- 1. end-of-file occurs on the input sequence (in which case the function calls setstate(eofbit));
- 2. traits::eq(c, delim) for the next available input character c (in which case the input character is extracted but not stored);³¹⁷⁾
- 3. n is less than one or n 1 characters are stored (in which case the function calls setstate(failbit)).
- These conditions are tested in the order shown. 318)
- If the function extracts no characters, it calls setstate(failbit) (which may throw ios_base::failure (27.4.4.3)).³¹⁹⁾
- In any case, if n is greater than zero, it then stores a null character (using charT()) into the next successive location of the array.
- 22 Returns: *this.
- 23 [Example:

```
#include <iostream>
int main() {
  using namespace std;
  const int line_buffer_size = 100;
  char buffer[line_buffer_size];
  int line_number = 0;
  while (cin.getline(buffer, line_buffer_size, '\n') || cin.gcount()) {
    int count = cin.gcount();
    if (cin.eof())
      cout << "Partial final line";</pre>
                                        //cin.fail() is false
    else if (cin.fail()) {
      cout << "Partial long line";</pre>
      cin.clear(cin.rdstate() & ~ios::failbit);
    } else {
      count--;
                                         // Don't include newline in count
      cout << "Line " << ++line_number;</pre>
```

 $[\]overline{^{316)}}$ Note that this function is not overloaded on types signed char and unsigned char.

³¹⁷⁾ Since the final input character is "extracted," it is counted in the gcount(), even though it is not stored.

³¹⁸⁾ This allows an input line which exactly fills the buffer, without setting failbit. This is different behavior than the historical AT&T implementation.

³¹⁹⁾ This implies an empty input line will not cause failbit to be set.

```
cout << " (" << count << " chars): " << buffer << endl;</pre>
          — end example]
    basic_istream<charT,traits>& getline(char_type* s, streamsize n);
          Returns: getline(s,n,widen('\n'))
24
    basic_istream<charT,traits>&
        ignore(streamsize n = 1, int_type delim = traits::eof());
          Effects: Behaves as an unformatted input function (as described in 27.6.1.3, paragraph 1). After constructing a
25
          sentry object, extracts characters and discards them. Characters are extracted until any of the following occurs:
           — if n != numeric_limits<streamsize>::max() (18.2.1), n characters are extracted
           — end-of-file occurs on the input sequence (in which case the function calls setstate(eofbit), which may
               throw ios_base::failure(27.4.4.3));
           — traits::eq_int_type(traits::to_int_type(c), delim) for the next available input character c (in
               which case c is extracted).
          Remarks: The last condition will never occur if traits::eq_int_type(delim, traits::eof()).
26
          Returns: *this.
2.7
    int_type peek();
28
          Effects: Behaves as an unformatted input function (as described in 27.6.1.3, paragraph 1). After constructing a
          sentry object, reads but does not extract the current input character.
          Returns: traits::eof() if good() is false. Otherwise, returns rdbuf()->sgetc().
29
    basic_istream<charT,traits>& read(char_type* s, streamsize n);
30
          Effects: Behaves as an unformatted input function (as described in 27.6.1.3, paragraph 1). After constructing
          a sentry object, if !good() calls setstate(failbit) which may throw an exception, and return. Otherwise
          extracts characters and stores them into successive locations of an array whose first element is designated by
          s.<sup>320)</sup> Characters are extracted and stored until either of the following occurs:

    n characters are stored;

           — end-of-file occurs on the input sequence (in which case the function calls setstate(failbit|eofbit),
               which may throw ios_base::failure (27.4.4.3)).
          Returns: *this.
31
    streamsize readsome(char_type* s, streamsize n);
    ^{320)} Note that this function is not overloaded on types signed char and unsigned char.
```

Effects: Behaves as an unformatted input function (as described in 27.6.1.3, paragraph 1). After constructing a sentry object, if !good() calls setstate(failbit) which may throw an exception, and return. Otherwise extracts characters and stores them into successive locations of an array whose first element is designated by s. If rdbuf()->in_avail() == -1, calls setstate(eofbit) (which may throw ios_base::failure(27.4.4.3)), and extracts no characters;

```
— If rdbuf()->in_avail() == 0, extracts no characters
```

- If rdbuf()->in_avail() > 0, extracts min(rdbuf()->in_avail(),n)).
- 33 Returns: The number of characters extracted.

basic_istream<charT,traits>& putback(char_type c);

Effects: Behaves as an unformatted input function (as described in 27.6.1.3, paragraph 1). After constructing a sentry object, if !good() calls setstate(failbit) which may throw an exception, and return. If rdbuf() is not null, calls rdbuf->sputbackc(). If rdbuf() is null, or if sputbackc() returns traits::eof(), calls setstate(badbit) (which may throw ios_base::failure (27.4.4.3)). [Note: this function extracts no characters, so the value returned by the next call to gcount() is 0. —end note]

Returns: *this.

35

36

38

39

basic_istream<charT,traits>& unget();

Effects: Behaves as an unformatted input function (as described in 27.6.1.3, paragraph 1). After constructing a sentry object, if !good() calls setstate(failbit) which may throw an exception, and return. If rdbuf() is not null, calls rdbuf()->sungetc(). If rdbuf() is null, or if sungetc() returns traits::eof(), calls setstate(badbit) (which may throw ios_base::failure (27.4.4.3)). [Note: this function extracts no characters, so the value returned by the next call to gcount() is 0. —end note]

37 Returns: *this.

int sync();

Effects: Behaves as an unformatted input function (as described in 27.6.1.3, paragraph 1), except that it does not count the number of characters extracted and does not affect the value returned by subsequent calls to gcount(). After constructing a sentry object, if rdbuf() is a null pointer, returns -1. Otherwise, calls rdbuf()->pubsync() and, if that function returns -1 calls setstate(badbit) (which may throw ios_base::failure(27.4.4.3), and returns -1. Otherwise, returns zero.

pos_type tellg();

Effects: Behaves as an unformatted input function (as described in 27.6.1.3, paragraph 1), except that it does not count the number of characters extracted and does not affect the value returned by subsequent calls to gcount ().

40 Returns: After constructing a sentry object, if fail() != false, returns pos_type(-1) to indicate failure. Otherwise, returns rdbuf()->pubseekoff(0, cur, in).

basic_istream<charT,traits>& seekg(pos_type pos);

Effects: Behaves as an unformatted input function (as described in 27.6.1.3, paragraph 1), except that it does not count the number of characters extracted and does not affect the value returned by subsequent calls to gcount(). After constructing a sentry object, if fail() != true, executes rdbuf()->pubseekpos(pos,

```
ios_base::in). In case of failure, the function calls setstate(failbit) (which may throw ios_base failure).
```

42 Returns: *this.

```
basic_istream<charT,traits>& seekg(off_type off, ios_base::seekdir dir);
```

- Effects: Behaves as an unformatted input function (as described in 27.6.1.3, paragraph 1), except that it does not count the number of characters extracted and does not affect the value returned by subsequent calls to gcount(). After constructing a sentry object, if fail() != true, executes rdbuf()->pubseekoff(off, dir, ios_base::in).
- 44 Returns: *this.

27.6.1.4 Standard basic_istream manipulators

[istream.manip]

```
namespace std {
  template <class charT, class traits>
    basic_istream<charT,traits>& ws(basic_istream<charT,traits>& is);
}
```

Effects: Behaves as an unformatted input function (as described in 27.6.1.3, paragraph 1), except that it does not count the number of characters extracted and does not affect the value returned by subsequent calls to is.gcount(). After constructing a sentry object extracts characters as long as the next available character c is whitespace or until there are no more characters in the sequence. Whitespace characters are distinguished with the same criterion as used by sentry::sentry (27.6.1.1.3). If ws stops extracting characters because there are no more available it sets eofbit, but not failbit.

2 Returns: is.

1

27.6.1.5 Class template basic_iostream

[iostreamclass]

```
namespace std {
  template <class charT, class traits = char_traits<charT> >
  class basic_iostream :
    public basic_istream<charT,traits>,
    public basic_ostream<charT,traits> {
 public:
    // types:
    typedef charT
                                       char_type;
    typedef typename traits::int_type int_type;
    typedef typename traits::pos_type pos_type;
    typedef typename traits::off_type off_type;
    typedef traits
                                       traits_type;
    // constructor/destructor
    explicit basic_iostream(basic_streambuf<charT,traits>* sb);
    basic_iostream(basic_iostream&& rhs);
    virtual ~basic_iostream();
```

```
// assign/swap
         basic_iostream& operator=(basic_iostream&& rhs);
         void swap(basic_iostream&& rhs);
       };
       template <class charT, class traits>
         void swap(basic_iostream<charT, traits>& x, basic_iostream<charT, traits>& y);
       template <class charT, class traits>
         void swap(basic_iostream<charT, traits>&& x, basic_iostream<charT, traits>& y);
       template <class charT, class traits>
         void swap(basic_iostream<charT, traits>& x, basic_iostream<charT, traits>&& y);
  The class basic_iostream inherits a number of functions that allow reading input and writing output to sequences
   controlled by a stream buffer.
   27.6.1.5.1 basic_iostream constructors
                                                                                              [iostream.cons]
   explicit basic_iostream(basic_streambuf<charT,traits>* sb);
1
        Effects: Constructs an object of class basic_iostream, assigning initial values to the base classes by calling
        basic_istream<charT,traits>(sb) (27.6.1.1) and basic_ostream<charT,traits>(sb) (27.6.2.1)
2
        Postcondition: rdbuf()==sb and gcount()==0.
   basic_iostream(basic_iostream&& rhs);
3
        Effects: Move constructs from the rvalue rhs by constructing the basic_istream base class with move(rhs).
                                                                                               [iostream.dest]
   27.6.1.5.2 basic_iostream destructor
   virtual ~basic_iostream();
1
        Effects: Destroys an object of class basic_iostream.
        Remarks: Does not perform any operations on rdbuf().
2
   27.6.1.5.3 basic_iostream assign and swap
                                                                                             [iostream.assign]
   basic_iostream& operator=(basic_iostream&& rhs);
        Effects: swap(rhs).
   void swap(basic_iostream&& rhs);
        Effects: Calls basic_istream<charT, traits>::swap(rhs).
   template <class charT, class traits>
     void swap(basic_iostream<charT, traits>& x, basic_iostream<charT, traits>& y);
   template <class charT, class traits>
```

```
void swap(basic_iostream<charT, traits>&& x, basic_iostream<charT, traits>& y);
template <class charT, class traits>
  void swap(basic_iostream<charT, traits>& x, basic_iostream<charT, traits>&& y);
  Effects: x.swap(y).
```

27.6.2 Output streams

3

[output.streams]

The header <ostream> defines a type and several function signatures that control output to a stream buffer.

27.6.2.1 Class template basic_ostream

[ostream]

```
namespace std {
  template <class charT, class traits = char_traits<charT> >
  class basic_ostream : virtual public basic_ios<charT,traits> {
    // types (inherited from basic_ios (27.4.4)):
    typedef charT
                                         char_type;
    typedef typename traits::int_type int_type;
    typedef typename traits::pos_type pos_type;
    typedef typename traits::off_type off_type;
    typedef traits
                                         traits_type;
    // 27.6.2.2 Constructor/destructor:
    explicit basic_ostream(basic_streambuf<char_type,traits>* sb);
    basic_ostream(basic_ostream&& rhs);
    virtual ~basic_ostream();
    // 27.6.2.3 Assign/swap
    basic_ostream& operator=((basic_ostream&& rhs);
    void swap(basic_ostream&& rhs);
    // 27.6.2.4 Prefix/suffix:
    class sentry;
    // 27.6.2.6 Formatted output:
    basic_ostream<charT,traits>& operator<<(</pre>
      basic_ostream<charT,traits>& (*pf)(basic_ostream<charT,traits>&));
    basic_ostream<charT,traits>& operator<<(</pre>
      basic_ios<charT,traits>& (*pf)(basic_ios<charT,traits>&));
    basic_ostream<charT,traits>& operator<<(</pre>
      ios_base& (*pf)(ios_base&));
    basic_ostream<charT,traits>& operator<<(bool n);</pre>
    basic_ostream<charT,traits>& operator<<(short n);</pre>
    basic_ostream<charT,traits>& operator<<(unsigned short n);</pre>
    basic_ostream<charT,traits>& operator<<(int n);</pre>
    basic_ostream<charT,traits>& operator<<(unsigned int n);</pre>
    basic_ostream<charT,traits>& operator<<(long n);</pre>
    basic_ostream<charT,traits>& operator<<(unsigned long n);</pre>
```

```
basic_ostream<charT,traits>& operator<<(long long n);</pre>
  basic_ostream<charT,traits>& operator<<(unsigned long long n);</pre>
  basic_ostream<charT,traits>& operator<<(float f);</pre>
  basic_ostream<charT,traits>& operator<<(double f);</pre>
  basic_ostream<charT,traits>& operator<<(long double f);</pre>
  basic_ostream<charT,traits>& operator<<(const void* p);</pre>
  basic_ostream<charT,traits>& operator<<(</pre>
    basic_streambuf<char_type,traits>* sb);
  // 27.6.2.7 Unformatted output:
  basic_ostream<charT,traits>& put(char_type c);
  basic_ostream<charT,traits>& write(const char_type* s, streamsize n);
  basic_ostream<charT,traits>& flush();
  // 27.6.2.5 seeks:
  pos_type tellp();
  basic_ostream<charT,traits>& seekp(pos_type);
  basic_ostream<charT,traits>& seekp(off_type, ios_base::seekdir);
};
// 27.6.2.6.4 character inserters
template < class charT, class traits >
  basic_ostream<charT,traits>& operator<<(basic_ostream<charT,traits>&,
                                             charT);
template<class charT, class traits>
  basic_ostream<charT,traits>& operator<<(basic_ostream<charT,traits>&&,
                                             charT);
template < class charT, class traits >
  basic_ostream<charT,traits>& operator<<(basic_ostream<charT,traits>&,
                                             char);
template<class charT, class traits>
  \verb|basic_ostream<charT,traits>\& operator<<(basic_ostream<charT,traits>\&\&,
                                             char);
template < class traits >
  basic_ostream<char,traits>& operator<<(basic_ostream<char,traits>&,
                                            char);
template < class traits >
  basic_ostream<char,traits>& operator<<(basic_ostream<char,traits>&&,
                                            char);
// signed and unsigned
template < class traits >
  basic_ostream<char,traits>& operator<<(basic_ostream<char,traits>&,
                                            signed char);
template < class traits >
  basic_ostream<char,traits>& operator<<(basic_ostream<char,traits>&&,
                                            signed char);
template < class traits >
```

```
basic_ostream<char,traits>& operator<<(basic_ostream<char,traits>&,
                                          unsigned char)
template < class traits >
  basic_ostream<char,traits>& operator<<(basic_ostream<char,traits>&&,
                                          unsigned char)
template<class charT, class traits>
  basic_ostream<charT,traits>& operator<<(basic_ostream<charT,traits>&,
                                           const charT*);
template<class charT, class traits>
  basic_ostream<charT,traits>& operator<<(basic_ostream<charT,traits>&&,
                                           const charT*);
template<class charT, class traits>
  basic_ostream<charT,traits>& operator<<(basic_ostream<charT,traits>&,
                                           const char*);
template < class charT, class traits >
  basic_ostream<charT,traits>& operator<<(basic_ostream<charT,traits>&&,
                                           const char*);
template < class traits >
  basic_ostream<char,traits>& operator<<(basic_ostream<char,traits>&,
                                          const char*);
template < class traits >
  basic_ostream<char,traits>& operator<<(basic_ostream<char,traits>&&,
                                          const char*);
// signed and unsigned
template < class traits >
  basic_ostream<char,traits>& operator<<(basic_ostream<char,traits>&,
                                          const signed char*);
template < class traits >
  basic_ostream<char,traits>& operator<<(basic_ostream<char,traits>&&,
                                          const signed char*);
template < class traits >
  basic_ostream<char,traits>& operator<<(basic_ostream<char,traits>&,
                                          const unsigned char*);
template < class traits >
  basic_ostream<char,traits>& operator<<(basic_ostream<char,traits>&&,
                                          const unsigned char*);
// swap:
template <class charT, class traits>
  void swap(basic_ostream<charT, traits>& x, basic_ostream<charT, traits>& y);
template <class charT, class traits>
  void swap(basic_ostream<charT, traits>&& x, basic_ostream<charT, traits>& y);
template <class charT, class traits>
  void swap(basic_ostream<charT, traits>& x, basic_ostream<charT, traits>&& y);
```

The class basic_ostream defines a number of member function signatures that assist in formatting and writing output to output sequences controlled by a stream buffer.

- Two groups of member function signatures share common properties: the *formatted output functions* (or *inserters*) and the *unformatted output functions*. Both groups of output functions generate (or *insert*) output *characters* by actions equivalent to calling rdbuf()->sputc(int_type). They may use other public members of basic_ostream except that they shall not invoke any virtual members of rdbuf() except overflow(), xsputn(), and sync().
- If one of these called functions throws an exception, then unless explicitly noted otherwise the output function sets badbit in error state. If badbit is on in exceptions (), the output function rethrows the exception without completing its actions, otherwise it does not throw anything and treat as an error.

```
27.6.2.2 basic_ostream constructors
```

[ostream.cons]

```
explicit basic_ostream(basic_streambuf<charT,traits>* sb);
```

1 *Effects:* Constructs an object of class basic_ostream, assigning initial values to the base class by calling basic_ios<charT,traits>::init(sb) (27.4.4.1).

```
Postcondition: rdbuf() == sb.
```

```
virtual ~basic_ostream();
```

- 3 *Effects:* Destroys an object of class basic_ostream.
- 4 Remarks: Does not perform any operations on rdbuf().

```
basic_ostream(basic_ostream&& rhs);
```

5 Effects: Move constructs from the rvalue rhs. This is accomplished by default constructing the base class and calling basic_ios<charT, traits>::move(rhs) to initialize the base class.

27.6.2.3 Class basic_ostream assign and swap

[ostream.assign]

```
basic_ostream& operator=((basic_ostream&& rhs);

Effects: swap(rhs).

Returns: *this.

void swap(basic_ostream&& rhs);

Effects: Calls basic_ios<charT, traits>::swap(rhs).

template <class charT, class traits>
 void swap(basic_ostream<charT, traits>& x, basic_ostream<charT, traits>& y);
template <class charT, class traits>
 void swap(basic_ostream<charT, traits>&& x, basic_ostream<charT, traits>& y);
template <class charT, class traits>
 void swap(basic_ostream<charT, traits>&& x, basic_ostream<charT, traits>& y);
template <class charT, class traits>
 void swap(basic_ostream<charT, traits>& x, basic_ostream<charT, traits>&& y);

4 Effects: x.swap(y).
```

27.6.2.4 Class basic_ostream::sentry

[ostream::sentry]

namespace std {

```
template <class charT,class traits = char_traits<charT> >
       class basic_ostream<charT,traits>::sentry {
         // bool ok_;
                                                                                                     exposition only
       public:
         explicit sentry(basic_ostream<charT,traits>& os);
         ~sentry();
         explicit operator bool() const { return ok_; }
         sentry(const sentry&) = delete;
         sentry& operator=(const sentry&) = delete;
       };
     }
  The class sentry defines a class that is responsible for doing exception safe prefix and suffix operations.
   explicit sentry(basic_ostream<charT,traits>& os);
         If os.good() is nonzero, prepares for formatted or unformatted output. If os.tie() is not a null pointer, calls
2
         os.tie() \rightarrow flush().321)
         If, after any preparation is completed, os.good() is true, ok_ == true otherwise, ok_ == false. During
3
         preparation, the constructor may call setstate (failbit) (which may throw ios_base::failure (27.4.4.3))<sup>322)</sup>
   ~sentry();
         If ((os.flags() & ios_base::unitbuf) && !uncaught_exception()) is true, calls os.flush().
   operator bool() const;
5
         Effects: Returns ok_.
   27.6.2.5 basic_ostream seek members
                                                                                                  [ostream.seeks]
   pos_type tellp();
         Returns: if fail() != false, returns pos_type(-1) to indicate failure. Otherwise, returns rdbuf()->pub-
1
         seekoff(0, cur, out).
         basic_ostream<charT,traits>& seekp(pos_type pos);
         Effects: If fail() != true, executes rdbuf()->pubseekpos(pos, ios_base::out). In case of failure, the
2
         function calls setstate(failbit) (which may throw ios_base::failure).
3
         Returns: *this.
   basic_ostream<charT,traits>& seekp(off_type off, ios_base::seekdir dir);
         Effects: If fail() != true, executes rdbuf()->pubseekoff(off, dir, ios_base::out).
   321) The call os.tie()->flush() does not necessarily occur if the function can determine that no synchronization is necessary.
```

322) The sentry constructor and destructor can also perform additional implementation-dependent operations.

5 Returns: *this.

27.6.2.6 Formatted output functions

[ostream.formatted]

27.6.2.6.1 Common requirements

[ostream.formatted.reqmts]

- Each formatted output function begins execution by constructing an object of class sentry. If this object returns true when converted to a value of type bool, the function endeavors to generate the requested output. If the generation fails, then the formatted output function does setstate(ios::failbit), which might throw an exception. If an exception is thrown during output, then ios::badbit is turned on³²³⁾ in *this's error state. If (exceptions()&badbit) != 0 then the exception is rethrown. Whether or not an exception is thrown, the sentry object is destroyed before leaving the formatted output function. If no exception is thrown, the result of the formatted output function is *this.
- 2 The descriptions of the individual formatted output operations describe how they perform output and do not mention the sentry object.

27.6.2.6.2 Arithmetic Inserters

[ostream.inserters.arithmetic]

```
operator<<(bool val);
operator<<(short val);
operator<<(unsigned short val);
operator<<(int val);
operator<<(long val);
operator<<(long val);
operator<<(long long val);
operator<<(long long val);
operator<<(unsigned long long val);
operator<<(unsigned long long val);
operator<<(double val);
operator<<((double val);
operator<<((long double val);
operator<<((const void* val);</pre>
```

Effects: The classes num_get<> and num_put<> handle locale-dependent numeric formatting and parsing. These inserter functions use the imbued locale value to perform numeric formatting. When val is of type bool, long, unsigned long, long long, unsigned long long, double, long double, or const void*, the formatting conversion occurs as if it performed the following code fragment:

When val is of type short the formatting conversion occurs as if it performed the following code fragment:

 $^{^{323)}}$ without causing an ios::failure to be thrown.

```
: static_cast<long>(val)).failed();
```

When val is of type int the formatting conversion occurs as if it performed the following code fragment:

```
ios_base::fmtflags baseflags = ios_base::flags() & ios_base::basefield;
bool failed = use_facet<</pre>
 num_put<charT,ostreambuf_iterator<charT,traits> >
    >(getloc()).put(*this, *this, fill(),
    baseflags == ios_base::oct || baseflags == ios_base::hex
      ? static_cast<long>(static_cast<unsigned int>(val))
      : static_cast<long>(val)).failed();
```

When val is of type unsigned short or unsigned int the formatting conversion occurs as if it performed the following code fragment:

```
bool failed = use_facet<</pre>
  num_put<charT,ostreambuf_iterator<charT,traits> >
    >(getloc()).put(*this, *this, fill(),
      static_cast<unsigned long>(val)).failed();
```

When val is of type float the formatting conversion occurs as if it performed the following code fragment:

```
bool failed = use_facet<</pre>
 num_put<charT,ostreambuf_iterator<charT,traits> >
    >(getloc()).put(*this, *this, fill(),
      static_cast<double>(val)).failed();
```

- The first argument provides an object of the ostreambuf_iterator<> class which is an iterator for class 2 basic_ostream<>. It bypasses ostreams and uses streambufs directly. Class locale relies on these types as its interface to iostreams, since for flexibility it has been abstracted away from direct dependence on ostream. The second parameter is a reference to the base subobject of type ios_base. It provides formatting specifications such as field width, and a locale from which to obtain other facets. If failed is true then does setstate(badbit), which may throw an exception, and returns.
- Returns: *this. 3

```
27.6.2.6.3 basic_ostream::operator<<
```

[ostream.inserters]

```
basic_ostream<charT,traits>& operator<<
    (basic_ostream<charT,traits>& (*pf)(basic_ostream<charT,traits>&))
```

Effects: None. Does not behave as a formatted output function (as described in 27.6.2.6.1). 1

Returns: pf(*this).324) 2

```
basic_ostream<charT,traits>& operator<<
    (basic_ios<charT,traits>& (*pf)(basic_ios<charT,traits>&))
```

 $^{^{324)}}$ See, for example, the function signature <code>endl(basic_ostream&) (27.6.2.8)</code> .

- 3 *Effects*: Calls pf (*this). This inserter does not behave as a formatted output function (as described in 27.6.2.6.1).
- 4 Returns: *this. 325)

```
basic_ostream<charT,traits>& operator<<
    (ios_base& (*pf)(ios_base&))</pre>
```

- 5 Effects: Calls pf (*this). This inserter does not behave as a formatted output function (as described in 27.6.2.6.1).
- 6 Returns: *this.

```
basic_ostream<charT,traits>& operator<<
          (basic_streambuf<charT,traits>* sb);
```

- 7 Effects: Behaves as a <u>an unformatted</u> output function (as described in 27.6.2.7, <u>paragraph 1</u>). After the sentry object is constructed, if sb is null calls setstate(badbit) (which may throw ios_base::failure).
- 8 Gets characters from sb and inserts them in *this. Characters are read from sb and inserted until any of the following occurs:
 - end-of-file occurs on the input sequence;
 - inserting in the output sequence fails (in which case the character to be inserted is not extracted);
 - an exception occurs while getting a character from sb.
- If the function inserts no characters, it calls setstate(failbit) (which may throw ios_base::failure (27.4.4.3)). If an exception was thrown while extracting a character, the function sets failbit in error state, and if failbit is on in exceptions() the caught exception is rethrown.
- 10 Returns: *this.

27.6.2.6.4 Character inserter function templates

[ostream.inserters.character]

```
template<class charT, class traits>
  basic_ostream<charT,traits>& operator<<(basic_ostream<charT,traits>& out,
                                             charT c);
template < class charT, class traits>
  basic_ostream<charT,traits>& operator<{<}(basic_ostream<charT,traits>&& out,
                                             charT c);
template<class charT, class traits>
  basic_ostream<charT,traits>& operator<<(basic_ostream<charT,traits>& out,
                                             char c);
template < class charT, class traits>
  basic_ostream<charT,traits>& operator<{<}(basic_ostream<charT,traits>&& out,
                                             char c);
  // specialization
template < class traits >
  basic_ostream<char,traits>& operator<<(basic_ostream<char,traits>& out,
                                            char c);
template<class traits>
<sup>325)</sup> See, for example, the function signature dec(ios_base&) (27.4.5.3).
```

Draft

1

```
char c);
  // signed and unsigned
template < class traits >
  basic_ostream<char,traits>& operator<<(basic_ostream<char,traits>& out,
                                           signed char c);
template<class traits>
  basic_ostream<char,traits>& operator<{<}(basic_ostream<char,traits>&& out,
                                           signed char c);
template < class traits >
  basic_ostream<char,traits>& operator<<(basic_ostream<char,traits>& out,
                                           unsigned char c);
template<class traits>
  basic_ostream<char,traits>& operator<{<}(basic_ostream<char,traits>&& out,
                                           unsigned char c);
     Effects: Behaves like a formatted inserter (as described in 27.6.2.6.1) of out. After a sentry object is constructed
     it inserts characters. In case c has type char and the character type of the stream is not char, then the character
     to be inserted is out.widen(c); otherwise the character is c.Padding is determined as described in 22.2.2.2.2.
     width(0) is called. The insertion character and any required padding are inserted into out.
     Returns: out.
template < class charT, class traits>
  basic_ostream<charT,traits>& operator<<(basic_ostream<charT,traits>& out,
                                            const charT* s);
template < class charT, class traits >
  basic_ostream<charT,traits>& operator<{<}(basic_ostream<charT,traits>&& out,
                                            const charT* s);
template < class charT, class traits >
  basic_ostream<charT,traits>& operator<<(basic_ostream<charT,traits>& out,
                                            const char* s);
template < class charT, class traits>
  basic_ostream<charT,traits>& operator<{<}(basic_ostream<charT,traits>&& out,
                                            const char* s);
template<class traits>
  basic_ostream<char,traits>& operator<<(basic_ostream<char,traits>& out,
                                           const char* s);
template < class traits >
  basic_ostream<char,traits>& operator<{<}(basic_ostream<char,traits>&& out,
                                           const char* s);
template < class traits >
  basic_ostream<char,traits>& operator<<(basic_ostream<char,traits>& out,
                                           const signed char* s);
template < class traits >
  basic_ostream<char,traits>& operator<{<}(basic_ostream<char,traits>&& out,
                                           const signed char* s);
template<class traits>
  basic_ostream<char,traits>& operator<<(basic_ostream<char,traits>& out,
                                           const unsigned char* s);
```

basic_ostream<char,traits>& operator<{<}(basic_ostream<char,traits>&& out,

- 3 Requires: s shall not be a null pointer.
- 4 *Effects:* Behaves like a formatted inserter (as described in 27.6.2.6.1) of out. After a sentry object is constructed it inserts n characters starting at s, where n is the number that would be computed as if by:
 - traits::length(s) for the overload where the first argument is of type basic_ostream<charT, traits>& and the second is of type const charT*, and also for the overload where the first argument is of type basic_ostream<char, traits>& and the second is of type const char*,
 - std::char_traits<char>::length(s) for the overload where the first argument is of type basic_ostream<charT, traits>& and the second is of type const char*,
 - traits::length(reinterpret_cast<const char*>(s)) for the other two overloads.
- Padding is determined as described in 22.2.2.2.2. The n characters starting at s are widened using out.widen (27.4.4.2). The widened characters and any required padding are inserted into out. Calls width(0).
- 6 Returns: out.

27.6.2.7 Unformatted output functions

[ostream.unformatted]

Each unformatted output function begins execution by constructing an object of class sentry. If this object returns true, while converting to a value of type bool, the function endeavors to generate the requested output. If an exception is thrown during output, then ios::badbit is turned on³²⁶ in *this's error state. If (exceptions() & badbit) != 0 then the exception is rethrown. In any case, the unformatted output function ends by destroying the sentry object, then, if no exception was thrown, returning the value specified for the unformatted output function.

basic_ostream<charT,traits>& put(char_type c);

- 2 *Effects:* Behaves as an unformatted output function (as described in 27.6.2.7, paragraph 1). After constructing a sentry object, inserts the character c, if possible. 327)
- 3 Otherwise, calls setstate(badbit) (which may throw ios_base::failure (27.4.4.3)).
- 4 Returns: *this.

basic_ostream& write(const char_type* s, streamsize n);

- 5 *Effects:* Behaves as an unformatted output function (as described in 27.6.2.7, paragraph 1). After constructing a sentry object, obtains characters to insert from successive locations of an array whose first element is designated by s.³²⁸ Characters are inserted until either of the following occurs:
 - n characters are inserted;

³²⁶⁾ without causing an ios::failure to be thrown.

³²⁷⁾ Note that this function is not overloaded on types signed char and unsigned char.

 $^{^{328)}}$ Note that this function is not overloaded on types signed char and unsigned char.

```
- inserting in the output sequence fails (in which case the function calls setstate(badbit), which may
   throw ios_base::failure(27.4.4.3)).
```

```
Returns: *this.
6
```

basic_ostream& flush();

7 Effects: Behaves as an unformatted output function (as described in 27.6.2.6.1, paragraph 1). If rdbuf () is not a null pointer, constructs a sentry object. If this object returns true when converted to a value of type bool the function calls rdbuf()->pubsync(). If that function returns -1 calls setstate(badbit) (which may throw ios_base::failure (27.4.4.3)). Otherwise, if the sentry object returns false, does nothing. Does not behave as an unformatted output function (as described in 27.6.2.7, paragraph 1).

8 Returns: *this.

27.6.2.8 Standard basic_ostream manipulators

[ostream.manip]

```
namespace std {
     template <class charT, class traits>
       basic_ostream<charT,traits>& endl(basic_ostream<charT,traits>& os);
   }
        Effects: Calls os.put(os.widen('\n')), then os.flush().
1
        Returns: os.
2
   namespace std {
     template <class charT, class traits>
       basic_ostream<charT,traits>& ends(basic_ostream<charT,traits>& os);
   }
        Effects: Inserts a null character into the output sequence: calls os.put(charT()).
3
4
        Returns: os.
   namespace std {
     template <class charT, class traits>
       basic_ostream<charT,traits>& flush(basic_ostream<charT,traits>& os);
   }
5
        Effects: Calls os.flush().
        Returns: os.
6
```

27.6.3 Standard manipulators

[std.manip]

The header <iomanip> defines several functions that support extractors and inserters that alter information maintained by class ios_base and its derived classes.

```
unspecified resetiosflags(ios_base::fmtflags mask);
```

Returns: An object of unspecified type such that if out is an object of type basic_ostream<charT, traits> then the expression out << resetiosflags(mask) behaves as if it called f(out, mask), or if in is an object of type basic_istream<charT, traits> then the expression in >> resetiosflags(mask) behaves as if it called f(in, mask), where the function f is defined as: 329)

```
void f(ios_base& str, ios_base::fmtflags mask) {
   // reset specified flags
   str.setf(ios_base::fmtflags(0), mask);
}
```

The expression out << resetiosflags(mask) shall have type basic_ostream<charT,traits>& and value out. The expression in >> resetiosflags(mask) shall have type basic_istream<charT,traits>& and value in.

```
unspecified setiosflags(ios_base::fmtflags mask);
```

Returns: An object of unspecified type such that if out is an object of type basic_ostream<charT, traits> then the expression out << setiosflags(mask) behaves as if it called f(out, mask), or if in is an object of type basic_istream<charT, traits> then the expression in >> setiosflags(mask) behaves as if it called f(in, mask), where the function f is defined as:

```
void f(ios_base& str, ios_base::fmtflags mask) {
   // set specified flags
   str.setf(mask);
}
```

The expression out << setiosflags(mask) shall have type basic_ostream<charT, traits>& and value out. The expression in >> setiosflags(mask) shall have type basic_istream<charT, traits>& and value in.

```
unspecified setbase(int base);
```

Returns: An object of unspecified type such that if out is an object of type basic_ostream<charT, traits> then the expression out << setbase(base) behaves as if it called f(out, base), or if in is an object of type basic_istream<charT, traits> then the expression in >> setbase(base) behaves as if it called f(in, base), where the function f is defined as:

```
void f(ios_base& str, int base) {
    // set basefield
    str.setf(base == 8 ? ios_base::oct :
        base == 10 ? ios_base::dec :
        base == 16 ? ios_base::hex :
        ios_base::fmtflags(0), ios_base::basefield);
}
```

The expression out << setbase(base) shall have type basic_ostream<charT, traits>& and value out. The expression in >> setbase(base) shall have type basic_istream<charT, traits>& and value in.

³²⁹⁾ The expression cin >> resetiosflags(ios_base::skipws) clears ios_base::skipws in the format flags stored in the basic_-istream<charT,traits> object cin (the same as cin >> noskipws), and the expression cout << resetiosflags(ios_base::showbase) clears ios_base::showbase in the format flags stored in the basic_ostream<charT,traits> object cout (the same as cout << noshowbase).

```
unspecified setfill(char_type c);
```

5

7

Returns: An object of unspecified type such that if out is an object of type basic_ostream<charT, traits> and c has type charT then the expression out << setfill(c) behaves as if it called f(out, c), where the function f is defined as:

```
template < class charT, class traits >
void f(basic_ios<charT,traits>& str, charT c) {
  // set fill character
  str.fill(c);
}
```

The expression out << setfill(c) shall have type basic_ostream<charT, traits>& and value out.

```
unspecified setprecision(int n);
```

6 Returns: An object of unspecified type such that if out is an object of type basic_ostream<chart, traits> then the expression out << setprecision(n) behaves as if it called f(out, n), or if in is an object of type basic_istream<charT, traits>then the expression in >> setprecision(n) behaves as if it called f(in, n), where the function f is defined as:

```
void f(ios_base& str, int n) {
  // set precision
  str.precision(n);
}
```

The expression out << setprecision(n) shall have type basic_ostream<charT, traits>& and value out. The expression in >> setprecision(n) shall have type basic_istream<charT, traits>& and value in.

```
unspecified setw(int n);
```

Returns: An object of unspecified type such that if out is an instance of basic_ostream<charT, traits> then the expression out << setw(n) behaves as if it called f(out, n), or if in is an object of type basic_istream<charT, traits> then the expression in >> setw(n) behaves as if it called f(in, n), where the function f is defined as:

```
void f(ios_base& str, int n) {
  // set width
  str.width(n);
}
```

The expression out << setw(n) shall have type basic_ostream<charT, traits>& and value out. The expression in >> setw(n) shall have type basic_istream<charT, traits>& and value in.

27.6.4 Extended Manipulators

[ext.manip]

The header <iomanip> defines several functions that support extractors and inserters that allow for the parsing and formatting of sequences and values for money and time.

```
template <class moneyT> unspecified get_money(moneyT& mon, bool intl = false);
```

- 2 Requires: The type moneyT shall be either long double or a specialization of the basic_string template (Clause 21).
- Returns: An object of unspecified type such that if in is an object of type basic_istream<charT, traits> then the expression in >> get_money(mon, intl) behaves as if it called f(in, mon, intl), where the function f is defined as:

```
template <class charT, class traits, class moneyT>
void f(basic_ios<charT, traits>& str, moneyT& mon, bool intl) {
  typedef istreambuf_iterator<charT> Iter;
  typedef money_get<charT, Iter> MoneyGet;

  ios_base::iostate err = ios_base::goodbit;
  const MoneyGet &mg = use_facet<MoneyGet>(str.getloc());

  mg.get(Iter(str.rdbuf()), Iter(), intl, str, err, mon);

  if (ios_base::goodbit != err)
    str.setstate(err);
}
```

The expression in >> get_money(mon, intl) shall have type basic_istream<charT, traits>& and value in.

template <class charT, class moneyT> unspecified put_money(const moneyT& mon, bool intl = false;

- 4 Requires: The type moneyT shall be either long double or a specialization of the basic_string template (Clause 21).
- Returns: An object of unspecified type such that if out is an object of type basic_ostream<charT, traits> then the expression out << put_money(mon, intl) behaves as if it called f(out, mon, intl), where the function f is defined as:

```
template <class charT, class traits, class moneyT>
void f(basic_ios<charT, traits>& str, const moneyT& mon, bool intl) {
   typedef ostreambuf_iterator<charT> Iter;
   typedef money_put<charT, Iter> MoneyPut;

   const MoneyPut &mp = use_facet<MoneyPut>(str.getloc());
   const Iter end = mp.put(Iter(str.rdbuf()), intl, str, str.fill(), mon);

   if (end.failed())
        str.setstate(ios::badbit);
}
```

The expression out << put_money(mon, intl) shall have type basic_ostream<charT, traits>& and value out.

```
template <class charT> unspecified get_time(struct tm *tmb, const charT *fmt);
```

Requires: The argument tmb shall be a valid pointer to an object of type struct tm, and the argument fmt shall be a valid pointer to an array of objects of type charT with char_traits<charT>::length(fmt) elements.

7 Returns: An object of unspecified type such that if in is an object of type basic_istream<charT, traits> then the expression in >> get_time(tmb, fmt) behaves as if it called f(in, tmb, fmt), where the function f is defined as:

```
template <class charT, class traits>
void f(basic_ios<charT, traits>& str, struct tm *tmb, const charT *fmt) {
 typedef streambuf_iterator<charT> Iter;
 typedef time_get<charT, Iter> TimeGet;
 ios_base::iostate err = ios_base::goodbit;
 const TimeGet& tg = use_facet<TimeGet>(str.getloc());
 tm.get(Iter(str.rdbuf()), Iter(), str, err, tmb,
    fmt, fmt + traits::length(fmt));
 if (err != ios_base::goodbit)
    str.setstate(err):
}
```

The expression in >> get_time(tmb, fmt) shall have type basic_istream<charT, traits>& and value

template <class charT> unspecified put_time(struct tm *tmb, const charT *fmt);

- Requires: The argument tmb shall be a valid pointer to an object of type struct tm, and the argument fmt shall be a valid pointer to an array of objects of type charT with char_traits<charT>::length(fmt) elements.
- Returns: An object of unspecified type such that if out is an object of type basic_ostream<charT, traits> then the expression out << put_time(tmb, fmt) behaves as if it called f(out, tmb, fmt), where the function f is defined as:

```
template <class charT, class traits>
void f(basic_ios<charT, traits>& str, const struct tm *tmb, const charT *fmt) {
 typedef ostreambuf_iterator<charT> Iter;
 typedef time_put<charT, Iter> TimePut;
 const TimePut& tp = use_facet<TimePut>(str.getloc());
 const Iter end = tp.put(Iter(str.rdbuf()), str, str.fill(), tmb,
   fmt, fmt + traits::length(fmt));
 if (end.failed())
    str.setstate(ios_base::badbit);
}
```

The expression out << put_time(tmb, fmt) shall have type basic_istream<charT, traits>& and value out.

27.7 String-based streams

[string.streams]

The header <sstream> defines four class templates and eight types that associate stream buffers with objects of class basic_string, as described in 21.2.

```
Header <sstream> synopsis
  namespace std {
    template <class charT, class traits = char_traits<charT>,
          class Allocator = allocator<charT> >
      class basic_stringbuf;
    typedef basic_stringbuf<char>
                                      stringbuf;
    typedef basic_stringbuf<wchar_t> wstringbuf;
    template <class charT, class traits = char_traits<charT>,
          class Allocator = allocator<charT> >
      class basic_istringstream;
   typedef basic_istringstream<char>
                                          istringstream;
    typedef basic_istringstream<wchar_t> wistringstream;
    template <class charT, class traits = char_traits<charT>,
          class Allocator = allocator<charT> >
      class basic_ostringstream;
    typedef basic_ostringstream<char>
                                          ostringstream;
    typedef basic_ostringstream<wchar_t> wostringstream;
    template <class charT, class traits = char_traits<charT>,
          class Allocator = allocator<charT> >
      class basic_stringstream;
    typedef basic_stringstream<char>
                                         stringstream;
    typedef basic_stringstream<wchar_t> wstringstream;
27.7.1 Class template basic_stringbuf
                                                                                             [stringbuf]
 namespace std {
    template <class charT, class traits = char_traits<charT>,
        class Allocator = allocator<charT> >
    class basic_stringbuf : public basic_streambuf<charT,traits> {
    public:
      typedef charT
                                        char_type;
      typedef typename traits::int_type int_type;
      typedef typename traits::pos_type pos_type;
      typedef typename traits::off_type off_type;
      typedef traits
                                        traits_type;
      typedef Allocator
                                        allocator_type;
      // 27.7.1.1 Constructors:
      explicit basic_stringbuf(ios_base::openmode which
                                 = ios_base::in | ios_base::out);
      explicit basic_stringbuf
      (const basic_string<charT,traits,Allocator>& str,
      ios_base::openmode which = ios_base::in | ios_base::out);
      basic_stringbuf(basic_stringbuf&& rhs);
```

```
// 27.7.1.2 Assign and swap:
  basic_stringbuf& operator=(basic_stringbuf&& rhs);
  void swap(basic_stringbuf&& rhs);
  // 27.7.1.3 Get and set:
  basic_string<charT,traits,Allocator> str() const;
  void str(const basic_string<charT,traits,Allocator>& s);
protected:
  // 27.7.1.4 Overridden virtual functions:
  virtual int_type underflow();
  virtual int_type    pbackfail(int_type c = traits::eof());
  virtual int_type overflow (int_type c = traits::eof());
  virtual basic_streambuf<charT,traits>* setbuf(charT*, streamsize);
  virtual pos_type seekoff(off_type off, ios_base::seekdir way,
                            ios_base::openmode which
                              = ios_base::in | ios_base::out);
  virtual pos_type seekpos(pos_type sp,
                            ios_base::openmode which
                              = ios_base::in | ios_base::out);
private:
  // ios_base::openmode mode;
                                                                                        exposition only
template <class charT, class traits, class Allocator>
void swap(basic_stringbuf<charT, traits, Allocator>& x,
          basic_stringbuf<charT, traits, Allocator>& y);
template <class charT, class traits, class Allocator>
void swap(basic_stringbuf<charT, traits, Allocator>&& x,
          basic_stringbuf<charT, traits, Allocator>& y);
template <class charT, class traits, class Allocator>
void swap(basic_stringbuf<charT, traits, Allocator>& x,
          basic_stringbuf<charT, traits, Allocator>&& y);
```

- The class basic_stringbuf is derived from basic_streambuf to associate possibly the input sequence and possibly the output sequence with a sequence of arbitrary characters. The sequence can be initialized from, or made available as, an object of class basic_string.
- 2 For the sake of exposition, the maintained data is presented here as:
 - ios_base::openmode mode, has in set if the input sequence can be read, and out set if the output sequence can be written.

27.7.1.1 basic_stringbuf constructors

}

[stringbuf.cons]

1 Effects: Constructs an object of class basic_stringbuf, initializing the base class with basic_streambuf() (27.5.2.1), and initializing mode with which.

2 Postcondition: str() == "".

27.5.2.1), and initializing mode with which. Then calls str(s). eopies the content of str into the basic_stringbuf underlying character sequence. If which & ios_base::out is true, initializes the output sequence such that pbase() points to the first underlying character, epptr() points one past the last underlying character, and pptr() is equal to epptr() if which & ios_base::ate is true, otherwise pptr() is equal to pbase(). If which & ios_base::in is true, initializes the input sequence such that eback() and gptr() point to the first underlying character and egptr() points one past the last underlying character.

basic_stringbuf(basic_stringbuf&& rhs);

- 4 Effects: Move constructs from the rvalue rhs. It is implementation-defined whether the sequence pointers in *this (eback(), gptr(), egptr(), pbase(), pptr(), epptr()) obtain the values which rhs had. Whether they do or not, *this and rhs reference separate buffers (if any at all) after the construction. The openmode, locale and any other state of rhs is also copied.
- *Postconditions:* Let rhs_p refere to the state of rhs just prior to this construction and let rhs_a refer to the state of rhs just after this construction.

```
- str() == rhs_p.str()
- gptr() - eback() == rhs_p.gptr() - rhs_p.eback()
- egptr() - eback() == rhs_p.egptr() - rhs_p.eback()
- pptr() - pbase() == rhs_p.pptr() - rhs_p.pbase()
- epptr() - pbase() == rhs_p.epptr() - rhs_p.pbase()
- if (eback()) eback() != rhs_a.eback()
- if (gptr()) gptr() != rhs_a.gptr()
- if (egptr()) egptr() != rhs_a.egptr()
- if (pbase()) pbase() != rhs_a.pbase()
- if (pptr()) pptr() != rhs_a.pptr()
```

27.7.1.2 Assign and swap

[stringbuf.assign]

basic_stringbuf& operator=(basic_stringbuf&& rhs);

```
Effects: swap(rhs).
1
        Returns: *this.
2
   void swap(basic_stringbuf&& rhs);
3
        Effects: Exchanges the state of *this and rhs.
   template <class charT, class traits, class Allocator>
   void swap(basic_stringbuf<charT, traits, Allocator>& x,
             basic_stringbuf<charT, traits, Allocator>& y);
   template <class charT, class traits, class Allocator>
   void swap(basic_stringbuf<charT, traits, Allocator>&& x,
             basic_stringbuf<charT, traits, Allocator>& y);
   template <class charT, class traits, class Allocator>
   void swap(basic_stringbuf<charT, traits, Allocator>& x,
             basic_stringbuf<charT, traits, Allocator>&& y);
        Effects: x.swap(y).
4
```

27.7.1.3 Member functions

1

[stringbuf.members]

basic_string<charT,traits,Allocator> str() const;

Returns: A basic_string object whose content is equal to the basic_stringbuf underlying character sequence. If the basic_stringbuf was created only in input mode, the resultant basic_string contains the character sequence in the range [eback(),egptr()). If the basic_stringbuf was created with which & ios_base::out being true then the resultant basic_string contains the character sequence in the range [pbase(), high_mark), where high_mark represents the position one past the highest initialized character in the buffer. Characters can be initialized by writing to the stream, by constructing the basic_stringbuf with a basic_string, or by calling the str(basic_string) member function. In the case of calling the str(basic_string) member function, all characters initialized prior to the call are now considered uninitialized (except for those characters re-initialized by the new basic_string). Otherwise the basic_stringbuf has been created in neither input nor output mode and a zero length basic_string is returned.

void str(const basic_string<charT,traits,Allocator>& s);

- 2 Effects: Copies the content of s into the basic_stringbuf underlying character sequence and initializes the input and output sequences according to mode. If mode & ios_base::out is true, initializes the output sequence such that pbase() points to the first underlying character, epptr() points one past the last underlying character, and pptr() is equal to epptr() if mode &ios_base::in is true, otherwise pptr() is equal to pbase(). If mode & ios_base::in is true, initializes the input sequence such that eback() and gptr() point to the first underlying character and egptr() points one past the last underlying character.
- Postconditions: If mode & ios_base::out is true, pbase() points to the first underlying character and epptr() 3 >= pbase() + s.size() holds; in addition, if mode & ios_base::in is true, pptr() == pbase() + s.data() holds, otherwise pptr() == pbase() is true. If mode & ios_base::in is true, eback() points to the first underlying character, and both gptr() == eback() and egptr() == eback() + s.size() hold.

27.7.1.4 Overridden virtual functions

[stringbuf.virtuals]

int_type underflow();

1

Returns: If the input sequence has a read position available, returns traits::to_int_type(*gptr()). Otherwise, returns traits::eof(). Any character in the underlying buffer which has been initialized is considered to be part of the input sequence.

```
int_type pbackfail(int_type c = traits::eof());
```

- 2 Effects: Puts back the character designated by c to the input sequence, if possible, in one of three ways:
 - If traits::eq_int_type(c,traits::eof()) returns false and if the input sequence has a putback position available, and if traits::eq(to_char_type(c),gptr()[-1]) returns true, assigns gptr() 1 to gptr().

Returns: c.

— If traits::eq_int_type(c,traits::eof()) returns false and if the input sequence has a putback position available, and if mode & ios_base::out is nonzero, assigns c to *--gptr().

Returns: c.

If traits::eq_int_type(c,traits::eof()) returns true and if the input sequence has a putback position available, assigns gptr() - 1 to gptr().

Returns: traits::not_eof(c).

- 3 Returns: traits::eof() to indicate failure.
- 4 Remarks: If the function can succeed in more than one of these ways, it is unspecified which way is chosen.

```
int_type overflow(int_type c = traits::eof());
```

- 5 Effects: Appends the character designated by c to the output sequence, if possible, in one of two ways:
 - If traits::eq_int_type(c,traits::eof()) returns false and if either the output sequence has a write position available or the function makes a write position available (as described below), the function calls sputc(c).

Signals success by returning c.

- If traits::eq_int_type(c,traits::eof()) returns true, there is no character to append.
 Signals success by returning a value other than traits::eof().
- 6 Remarks: The function can alter the number of write positions available as a result of any call.
- 7 Returns: traits::eof() to indicate failure.
- The function can make a write position available only if (mode & ios_base::out) != 0. To make a write position available, the function reallocates (or initially allocates) an array object with a sufficient number of elements to hold the current array object (if any), plus at least one additional write position. If (mode & ios_base::in) != 0, the function alters the read end pointer egptr() to point just past the new write position.

```
pos_type seekoff(off_type off, ios_base::seekdir way,
                 ios_base::openmode which
                   = ios_base::in | ios_base::out);
```

9 Effects: Alters the stream position within one of the controlled sequences, if possible, as indicated in Table 121.

Table 121: seekoff positioning

Conditions	Result		
(which & ios_base::in) == ios	positions the input sequence		
base::in			
(which & ios_base::out) == ios	positions the output sequence		
base::out			
(which & (ios_base::in	positions both the input and the output sequences		
ios_base::out)) ==			
(ios_base::in)			
ios_base::out))			
and way == either			
ios_base::beg or			
ios_base::end			
Otherwise	the positioning operation fails.		

For a sequence to be positioned, if its next pointer (either gptr()) or pptr()) is a null pointer and the new offset 10 newoff is nonzero, the positioning operation fails. Otherwise, the function determines newoff as indicated in Table 122.

Table 122: newoff values

Condition	newoff Value			
way == ios_base::beg	0			
way == ios_base::cur	the next pointer minus the beginning			
	pointer (xnext - xbeg).			
way == ios_base::end	the end high mark pointer mi-			
	nus the beginning pointer (xend			
	high_mark - xbeg).			

- If (newoff + off) < 0, or if newoff + off refers to an uninitialized character (as defined in 27.7.1.3 para-11 graph 1), the positioning operation fails. Otherwise, the function assigns xbeg + newoff + off to the next pointer xnext.
- Returns: pos_type(newoff), constructed from the resultant offset newoff (of type off_type), that stores the 12 resultant stream position, if possible. If the positioning operation fails, or if the constructed object cannot represent the resultant stream position, the return value is pos_type(off_type(-1)).

```
pos_type seekpos(pos_type sp, ios_base::openmode which
                   = ios_base::in | ios_base::out);
```

- Effects: Alters the stream position within the controlled sequences, if possible, to correspond to the stream position stored in sp (as described below).
 - If (which & ios_base::in) != 0, positions the input sequence.
 - If (which & ios_base::out) != 0, positions the output sequence.
 - If sp is an invalid stream position, or if the function positions neither sequence, the positioning operation fails. If sp has not been obtained by a previous successful call to one of the positioning functions (seekoff, seekpos, tellg, tellp) the effect is undefined.
- 14 Returns: sp to indicate success, or pos_type(off_type(-1)) to indicate failure.

```
basic_streambuf<charT,traits>* setbuf(charT* s, streamsize n);
```

- 15 Effects: implementation-defined, except that setbuf (0,0) has no effect.
- 16 Returns: this.

27.7.2 Class template basic_istringstream

[istringstream]

```
namespace std {
  template <class charT, class traits = char_traits<charT>,
        class Allocator = allocator<charT> >
  class basic_istringstream : public basic_istream<charT,traits> {
 public:
    typedef charT
                                       char_type;
    typedef typename traits::int_type int_type;
    typedef typename traits::pos_type pos_type;
    typedef typename traits::off_type off_type;
    typedef traits
                                       traits_type;
    typedef Allocator
                                       allocator_type;
    // 27.7.2.1 Constructors:
    explicit basic_istringstream(ios_base::openmode which = ios_base::in);
    explicit basic_istringstream(
               const basic_string<charT,traits,Allocator>& str,
               ios_base::openmode which = ios_base::in);
    basic_istringstream(basic_istringstream&& rhs);
    // 27.7.2.2 Assign and swap:
    basic_istringstream& operator=(basic_istringstream&& rhs);
    void swap(basic_istringstream&& rhs);
    // 27.7.2.3 Members:
    basic_stringbuf<charT,traits,Allocator>* rdbuf() const;
    basic_string<charT,traits,Allocator> str() const;
    void str(const basic_string<charT,traits,Allocator>& s);
  private:
    // basic_stringbuf<charT,traits,Allocator> sb;
```

exposition only

1

2

3

1 2 Effects: swap(rhs).

void swap(basic_istringstream&& rhs

Returns: *this.

```
};
       template <class charT, class traits, class Allocator>
       void swap(basic_istringstream<charT, traits, Allocator>& x,
                 basic_istringstream<charT, traits, Allocator>& y);
       template <class charT, class traits, class Allocator>
       void swap(basic_istringstream<charT, traits, Allocator>&& x,
                 basic_istringstream<charT, traits, Allocator>& y);
       template <class charT, class traits, class Allocator>
       void swap(basic_istringstream<charT, traits, Allocator>& x,
                 basic_istringstream<charT, traits, Allocator>&& y);
    }
1 The class basic_istringstream<charT, traits, Allocator> supports reading objects of class basic_string
  charT, traits, Allocator>. It uses a basic_stringbuf<charT, traits, Allocator> object to control the
  associated storage. For the sake of exposition, the maintained data is presented here as:
     — sb, the stringbuf object.
                                                                                         [istringstream.cons]
  27.7.2.1 basic_istringstream constructors
  explicit basic_istringstream(ios_base::openmode which = ios_base::in);
        Effects: Constructs an object of class basic_istringstream<charT, traits>, initializing the base class with
        basic_istream(&sb) and initializing sb with basic_stringbuf<charT, traits, Allocator>(which |
        ios_base::in)) (27.7.1.1).
  explicit basic_istringstream(
                   const basic_string<charT,traits,allocator>& str,
                   ios_base::openmode which = ios_base::in);
        Effects: Constructs an object of class basic_istringstream<charT, traits>, initializing the base class
        with basic_istream(&sb) and initializing sb with basic_stringbuf <charT, traits, Allocator > (str,
        which | ios_base::in)) (27.7.1.1).
  basic_istringstream(basic_istringstream&& rhs);
        Effects: Move constructs from the rvalue rhs. This is accomplished by move constructing the base class, and the
        contained basic_stringbuf. Next basic_istream<charT,traits>::set_rdbuf(&sb) is called to install
        the contained basic_stringbuf.
  27.7.2.2 Assign and swap
                                                                                       [istringstream.assign]
  basic_istringstream& operator=(basic_istringstream&& rhs);
```

```
3
        Effects: Exchanges the state of *this and rhs by calling basic_istream<charT,traits>::swap(rhs) and
        sb.swap(rhs.sb).
   template <class charT, class traits, class Allocator>
   void swap(basic_istringstream<charT, traits, Allocator>& x,
             basic_istringstream<charT, traits, Allocator>& y);
   template <class charT, class traits, class Allocator>
   void swap(basic_istringstream<charT, traits, Allocator>&& x,
             basic_istringstream<charT, traits, Allocator>& y);
   template <class charT, class traits, class Allocator>
   void swap(basic_istringstream<charT, traits, Allocator>& x,
             basic_istringstream<charT, traits, Allocator>&& y);
        Effects: x.swap(y).
   27.7.2.3 Member functions
                                                                                   [istringstream.members]
   basic_stringbuf<charT,traits,Allocator>* rdbuf() const;
        Returns: const_cast<br/>basic_stringbuf<charT,traits,Allocator>*>(&sb).
   basic_string<charT,traits,Allocator> str() const;
2
        Returns: rdbuf()->str().
   void str(const basic_string<charT,traits,Allocator>& s);
        Effects: Calls rdbuf()->str(s).
3
   27.7.3 Class basic_ostringstream
                                                                                            [ostringstream]
     namespace std {
       template <class charT, class traits = char_traits<charT>,
             class Allocator = allocator<charT> >
       class basic_ostringstream : public basic_ostream<charT,traits> {
       public:
         // types:
         typedef charT
                                            char_type;
         typedef typename traits::int_type int_type;
         typedef typename traits::pos_type pos_type;
         typedef typename traits::off_type off_type;
         typedef traits
                                            traits_type;
         typedef Allocator
                                            allocator_type;
         // 27.7.3.1 Constructors/destructor:
         explicit basic_ostringstream(ios_base::openmode which = ios_base::out);
         explicit basic_ostringstream(
                  const basic_string<charT,traits,Allocator>& str,
                  ios_base::openmode which = ios_base::out);
```

1

```
basic_ostringstream(basic_ostringstream&& rhs);
         // 27.7.3.2 Assign/swap:
         basic_ostringstream& operator=(basic_ostringstream&& rhs);
         void swap(basic_ostringstream&& rhs);
         // 27.7.3.3 Members:
         basic_stringbuf<charT,traits,Allocator>* rdbuf() const;
         basic_string<charT,traits,Allocator> str() const;
                 str(const basic_string<charT,traits,Allocator>& s);
         void
       private:
         // basic_stringbuf<charT,traits,Allocator> sb;
                                                                                                exposition only
       template <class charT, class traits, class Allocator>
       void swap(basic_ostringstream<charT, traits, Allocator>& x,
                 basic_ostringstream<charT, traits, Allocator>& y);
      template <class charT, class traits, class Allocator>
       void swap(basic_ostringstream<charT, traits, Allocator>&& x,
                 basic_ostringstream<charT, traits, Allocator>& y);
       template <class charT, class traits, class Allocator>
       void swap(basic_ostringstream<charT, traits, Allocator>& x,
                 basic_ostringstream<charT, traits, Allocator>&& y);
    }
1 The class basic_ostringstream<charT, traits, Allocator> supports writing objects of class basic_string
   charT, traits, Allocator>. It uses a basic_stringbuf object to control the associated storage. For the sake of
  exposition, the maintained data is presented here as:
     — sb, the stringbuf object.
  27.7.3.1 basic_ostringstream constructors
                                                                                         [ostringstream.cons]
  explicit basic_ostringstream(ios_base::openmode which = ios_base::out);
        Effects: Constructs an object of class basic_ostringstream, initializing the base class with basic_ostream(
        &sb) and initializing sb with basic_stringbuf<charT, traits, Allocator>(which | ios_base::out))
        (27.7.1.1).
  explicit basic_ostringstream(
     const basic_string<charT,traits,Allocator>& str,
     ios_base::openmode which = ios_base::out);
        Effects: Constructs an object of class basic_ostringstream<chart, traits>, initializing the base class
        with basic_ostream(&sb) and initializing sb with basic_stringbuf<charT, traits, Allocator>(str,
        which | ios_base::out)) (27.7.1.1).
  basic_ostringstream(basic_ostringstream&& rhs);
```

namespace std {

class basic_stringstream

3 Effects: Move constructs from the rvalue rhs. This is accomplished by move constructing the base class, and the contained basic_stringbuf. Next basic_ostream<charT,traits>::set_rdbuf(&sb) is called to install the contained basic_stringbuf.

```
27.7.3.2 Assign and swap
                                                                                      [ostringstream.assign]
   basic_ostringstream& operator=(basic_ostringstream&& rhs);
        Effects: swap(rhs).
        Returns: *this.
2
   void swap(basic_ostringstream&& rhs);
        Effects: Exchanges the state of *this and rhs by calling basic_ostream<charT, traits>::swap(rhs) and
        sb.swap(rhs.sb).
   template <class charT, class traits, class Allocator>
   void swap(basic_ostringstream<charT, traits, Allocator>& x,
             basic_ostringstream<charT, traits, Allocator>& y);
   template <class charT, class traits, class Allocator>
   void swap(basic_ostringstream<charT, traits, Allocator>&& x,
             basic_ostringstream<charT, traits, Allocator>& y);
   template <class charT, class traits, class Allocator>
   void swap(basic_ostringstream<charT, traits, Allocator>& x,
             basic_ostringstream<charT, traits, Allocator>&& y);
        Effects: x.swap(y).
   27.7.3.3 Member functions
                                                                                   [ostringstream.members]
   basic_stringbuf<charT,traits,Allocator>* rdbuf() const;
        Returns: const_cast<br/>basic_stringbuf<charT,traits,Allocator>*>(&sb).
1
   basic_string<charT,traits,Allocator> str() const;
        Returns: rdbuf()->str().
2
   void str(const basic_string<charT,traits,Allocator>& s);
        Effects: Calls rdbuf()->str(s).
3
   27.7.4 Class template basic_stringstream
                                                                                             [stringstream]
```

template <class charT, class traits = char_traits<charT>,

class Allocator = allocator<charT> >

: public basic_iostream<charT,traits> {

```
public:
  // types:
  typedef charT
                                     char_type;
  typedef typename traits::int_type int_type;
  typedef typename traits::pos_type pos_type;
  typedef typename traits::off_type off_type;
  typedef traits
                                    traits_type;
  typedef Allocator
                                     allocator_type;
  // constructors/destructors
  explicit basic_stringstream(
  ios_base::openmode which = ios_base::out|ios_base::in);
  explicit basic_stringstream(
  const basic_string<charT,traits,Allocator>& str,
  ios_base::openmode which = ios_base::out|ios_base::in);
  basic_stringstream(basic_stringstream&& rhs);
  // 27.7.5.1 Assign/swap:
  basic_stringstream& operator=(basic_stringstream&& rhs);
  void swap(basic_stringstream&& rhs);
  // Members:
  basic_stringbuf<charT,traits,Allocator>* rdbuf() const;
  basic_string<charT,traits,Allocator> str() const;
  void str(const basic_string<charT,traits,Allocator>& str);
private:
  // basic_stringbuf<charT, traits> sb;
                                                                                        exposition only
template <class charT, class traits, class Allocator>
void swap(basic_stringstream<charT, traits, Allocator>& x,
          basic_stringstream<charT, traits, Allocator>& y);
template <class charT, class traits, class Allocator>
void swap(basic_stringstream<charT, traits, Allocator>&& x,
          basic_stringstream<charT, traits, Allocator>& y);
template <class charT, class traits, class Allocator>
void swap(basic_stringstream<charT, traits, Allocator>& x,
          basic_stringstream<charT, traits, Allocator>&& y);
```

1 The class template basic_stringstream<charT, traits> supports reading and writing from objects of class basic_string<charT, traits, Allocator>. It uses a basic_stringbuf<charT, traits, Allocator> object to control the associated sequence. For the sake of exposition, the maintained data is presented here as

— sb, the stringbuf object.

}

27.7.5 basic_stringstream constructors

[stringstream.cons]

```
explicit basic_stringstream(
       ios_base::openmode which = ios_base::out|ios_base::in);
        Effects: Constructs an object of class basic_stringstream<charT, traits>, initializing the base class with
1
        basic_iostream(&sb) and initializing sb with basic_stringbuf<charT, traits, Allocator>(which).
   explicit basic_stringstream(
       const basic_string<charT,traits,Allocator>& str,
       ios_base::openmode which = ios_base::out|ios_base::in);
2
        Effects: Constructs an object of class basic_stringstream<charT, traits>, initializing the base class with
        basic_iostream(&sb) and initializing sb with basic_stringbuf<charT, traits, Allocator>(str,which).
   basic_stringstream(basic_stringstream&& rhs);
        Effects: Move constructs from the rvalue rhs. This is accomplished by move constructing the base class, and the
3
        contained basic_stringbuf. Next basic_istream<charT,traits>::set_rdbuf(&sb) is called to install
        the contained basic_stringbuf.
   27.7.5.1 Assign and swap
                                                                                        [stringstream.assign]
   basic_stringstream& operator=(basic_stringstream&& rhs);
        Effects: swap(rhs).
2
        Returns: *this.
   void swap(basic_stringstream&& rhs);
        Effects: Exchanges the state of *this and rhs by calling basic_iostream<charT, traits>::swap(rhs) and
        sb.swap(rhs.sb).
   template <class charT, class traits, class Allocator>
   void swap(basic_stringstream<charT, traits, Allocator>& x,
             basic_stringstream<charT, traits, Allocator>& y);
   template <class charT, class traits, class Allocator>
   void swap(basic_stringstream<charT, traits, Allocator>&& x,
             basic_stringstream<charT, traits, Allocator>& y);
   template <class charT, class traits, class Allocator>
   void swap(basic_stringstream<charT, traits, Allocator>& x,
             basic_stringstream<charT, traits, Allocator>&& y);
        Effects: x.swap(y).
   27.7.6 Member functions
                                                                                     [stringstream.members]
   basic_stringbuf<charT,traits,Allocator>* rdbuf() const;
1
        Returns: const_cast<basic_stringbuf<charT,traits,Allocator>*>(&sb)
   basic_string<charT,traits,Allocator> str() const;
```

27.8 File-based streams Input/output library 1026

```
2 Returns: rdbuf()->str().
void str(const basic_string<charT,traits,Allocator>& str);
3 Effects: Calls rdbuf()->str(str).
```

27.8 File-based streams [file.streams]

27.8.1 File streams [fstreams]

The header <fstream> defines four class templates and eight types that associate stream buffers with files and assist reading and writing files.

Header <fstream> synopsis

```
namespace std {
  template <class charT, class traits = char_traits<charT> >
    class basic_filebuf;
                                 filebuf;
  typedef basic_filebuf<char>
  typedef basic_filebuf<wchar_t> wfilebuf;
  template <class charT, class traits = char_traits<charT> >
    class basic_ifstream;
  typedef basic_ifstream<char>
                                  ifstream;
  typedef basic_ifstream<wchar_t> wifstream;
  template <class charT, class traits = char_traits<charT> >
    class basic_ofstream;
  typedef basic_ofstream<char>
                                  ofstream;
  typedef basic_ofstream<wchar_t> wofstream;
  template <class charT, class traits = char_traits<charT> >
    class basic_fstream;
 typedef basic_fstream<char>
                                  fstream;
  typedef basic_fstream<wchar_t> wfstream;
```

2 In this subclause, the type name FILE refers to the type FILE declared in <cstdio> (27.8.2).³³⁰⁾

File A File provides an external source/sink stream whose underlaid character type is char (byte). 331)

Multibyte character and Files A File provides byte sequences. So the streambuf (or its derived classes) treats a file as the external source/sink byte sequence. In a large character set environment, multibyte character sequences are held in files. In order to provide the contents of a file as wide character sequences, wide-oriented filebuf, namely wfilebuf should convert wide character sequences.

 $^{^{330)}}$ In C FILE must be a typedef. In C++ it may be a typedef or other type name.

³³¹⁾ A File is a sequence of multibyte characters. In order to provide the contents as a wide character sequence, filebuf should convert between wide character sequences and multibyte character sequences.

27.8.1.1 Class template basic_filebuf

[filebuf]

```
namespace std {
  template <class charT, class traits = char_traits<charT> >
  class basic_filebuf : public basic_streambuf<charT,traits> {
    typedef charT
                                       char_type;
    typedef typename traits::int_type int_type;
    typedef typename traits::pos_type pos_type;
    typedef typename traits::off_type off_type;
    typedef traits
                                       traits_type;
    // 27.8.1.2 Constructors/destructor:
    basic_filebuf();
    basic_filebuf(basic_filebuf&& rhs);
    virtual ~basic_filebuf();
    // 27.8.1.3 Assign/swap:
    basic_filebuf& operator=(basic_filebuf&& rhs);
    void swap(basic_filebuf&& rhs);
     // 27.8.1.4 Members:
    bool is_open() const;
    basic_filebuf<charT,traits>* open(const char* s,
        ios_base::openmode mode);
    basic_filebuf<charT,traits>* open(const string& s,
        ios_base::openmode mode);
    basic_filebuf<charT,traits>* close();
  protected:
    // 27.8.1.5 Overridden virtual functions:
    virtual streamsize showmanyc();
    virtual int_type underflow();
    virtual int_type uflow();
    virtual int_type pbackfail(int_type c = traits::eof());
    virtual int_type overflow (int_type c = traits::eof());
    virtual basic_streambuf<charT,traits>*
        setbuf(char_type* s, streamsize n);
    virtual pos_type seekoff(off_type off, ios_base::seekdir way,
        ios_base::openmode which = ios_base::in | ios_base::out);
    virtual pos_type seekpos(pos_type sp,
        ios_base::openmode which = ios_base::in | ios_base::out);
    virtual int
                     sync();
    virtual void
                     imbue(const locale& loc);
  };
  template <class charT, class traits>
  void swap(basic_filebuf<charT, traits>& x,
            basic_filebuf<charT, traits>& y);
```

27.8 File-based streams Input/output library 1028

- 1 The class basic_filebuf<charT, traits> associates both the input sequence and the output sequence with a file.
- 2 The restrictions on reading and writing a sequence controlled by an object of class basic_filebuf<charT, traits> are the same as for reading and writing with the Standard C library FILEs.
- 3 In particular:
 - If the file is not open for reading the input sequence cannot be read.
 - If the file is not open for writing the output sequence cannot be written.
 - A joint file position is maintained for both the input sequence and the output sequence.
- 4 An instance of basic_filebuf behaves as described in 27.8.1.1 provided traits::pos_type is fpos<traits::state_type>. Otherwise the behavior is undefined.
- 5 In order to support file I/O and multibyte/wide character conversion, conversions are performed using members of a facet, referred to as a_codecvt in following sections, obtained "as if" by

```
const codecvt<charT,char,typename traits::state_type>& a_codecvt =
  use_facet<codecvt<charT,char,typename traits::state_type> >(getloc());
```

27.8.1.2 basic_filebuf constructors

[filebuf.cons]

basic_filebuf();

1

Effects: Constructs an object of class basic_filebuf<charT, traits>, initializing the base class with basic_streambuf<charT, traits>() (27.5.2.1).

2 Postcondition: is_open() == false.

basic_filebuf(basic_filebuf&& rhs);

- 3 Effects: Move constructs from the rvalue rhs. It is implementation-defined whether the sequence pointers in *this (eback(), gptr(), egptr(), pbase(), pptr(), epptr()) obtain the values which rhs had. Whether they do or not, *this and rhs reference separate buffers (if any at all) after the construction. Additionally *this references the file which rhs did before the construction, and rhs references no file after the construction. The openmode, locale and any other state of rhs is also copied.
- 4 *Postconditions:* Let rhs_p refere to the state of rhs just prior to this construction and let rhs_a refer to the state of rhs just after this construction.

```
— is_open() == rhs_p.is_open()
— rhs_a.is_open() == false
```

```
- gptr() - eback() == rhs_p.gptr() - rhs_p.eback()
- egptr() - eback() == rhs_p.egptr() - rhs_p.eback()
- pptr() - pbase() == rhs_p.pptr() - rhs_p.pbase()
- epptr() - pbase() == rhs_p.epptr() - rhs_p.pbase()
- if (eback()) eback() != rhs_a.eback()
- if (gptr()) gptr() != rhs_a.gptr()
- if (egptr()) egptr() != rhs_a.egptr()
- if (pbase()) pbase() != rhs_a.pbase()
- if (pptr()) pptr() != rhs_a.pptr()
- if (epptr()) epptr() != rhs_a.epptr()
```

Effects: Destroys an object of class basic_filebuf<charT, traits>. Calls close(). If an exception occurs during the destruction of the object, including the call to close(), the exception is caught but not rethrown (see 17.4.4.8).

27.8.1.3 Assign and swap

[filebuf.assign]

```
basic_filebuf& operator=(basic_filebuf&& rhs);
        Effects: swap(rhs).
1
        Returns: *this.
   void swap(basic_filebuf&& rhs);
        Effects: Exchanges the state of *this and rhs.
3
   template <class charT, class traits>
   void swap(basic_filebuf<charT, traits>& x,
             basic_filebuf<charT, traits>& y);
   template <class charT, class traits>
   void swap(basic_filebuf<charT, traits>&& x,
             basic_filebuf<charT, traits>& y);
   template <class charT, class traits>
   void swap(basic_filebuf<charT, traits>& x,
             basic_filebuf<charT, traits>&& y);
        Effects: x.swap(y).
```

27.8.1.4 Member functions

[filebuf.members]

bool is_open() const;

1

Returns: true if a previous call to open succeeded (returned a non-null value) and there has been no intervening call to close.

```
basic_filebuf<charT,traits>* open(const char* s,
    ios_base::openmode mode);
```

Effects: If is_open() != false, returns a null pointer. Otherwise, initializes the filebuf as required. It 2 then opens a file, if possible, whose name is the NTBS s ("as if" by calling std::fopen(s,modstr)). The NTBS modstr is determined from mode & ~ios_base::ate as indicated in Table 123. If mode is not some combination of flags shown in the table then the open fails.

Table 123: File open modes					
ios_base Flag combination		stdio equivalent			
binary	in	out	trunc	app	
		+			"w"
		+		+	"a"
		+	+		"w"
	+				"r"
	+	+			"r+"
	+	+	+		"W+"
+		+			"wb"
+		+		+	"ab"
+		+	+		"wb"
+	+				"rb"
+	+	+			"r+b"
+	+	+	+		"w+b"

Table 192. Eile onen medes

- If the open operation succeeds and (mode & ios_base::ate) != 0, positions the file to the end ("as if" by 3 calling std::fseek(file,0,SEEK_END)).332)
- If the repositioning operation fails, calls close() and returns a null pointer to indicate failure. 4
- Returns: this if successful, a null pointer otherwise. 5

```
basic_filebuf<charT,traits>* open(const string& s,
    ios_base::openmode mode);
     Returns: open(s.c_str(), mode);
basic_filebuf<charT,traits>* close();
```

Effects: If is_open() == false, returns a null pointer. If a put area exists, calls overflow(traits::eof()) 6 to flush characters. If the last virtual member function called on *this (between underflow, overflow, seekoff, and seekpos) was overflow then calls a_codecvt.unshift (possibly several times) to determine a termination sequence, inserts those characters and calls overflow(traits::eof()) again. Finally, regardless of whether any of the preceding calls fails or throws an exception, the function # closes the file ("as if" by calling

³³²⁾ The macro SEEK_END is defined, and the function signatures fopen(const char*, const char*) and fseek(FILE*, long, int) are declared, in <cstdio> (27.8.2).

std::fclose(file)).³³³⁾ If any of the calls to overflow or std::fclose fails then close fails. made by the function, including std::fclose, fails, close fails by returning a null pointer. If one of these calls throws an exception, the exception is caught and rethrown after closing the file.

- 7 *Returns:* this on success, a null pointer otherwise.
- 8 Postcondition: is_open() == false.

27.8.1.5 Overridden virtual functions

[filebuf.virtuals]

```
streamsize showmanyc();
```

1

3

5

- Effects: Behaves the same as basic_streambuf::showmanyc() (27.5.2.4).
- 2 *Remarks:* An implementation might well provide an overriding definition for this function signature if it can determine that more characters can be read from the input sequence.

```
int_type underflow();
```

Effects: Behaves according to the description of basic_streambuf<charT,traits>::underflow(), with the specialization that a sequence of characters is read from the input sequence "as if" by reading from the associated file into an internal buffer (extern_buf) and then "as if" doing

This shall be done in such a way that the class can recover the position (fpos_t) corresponding to each character between intern_buf and intern_end. If the value of r indicates that a_codecvt.in() ran out of space in intern_buf, retry with a larger intern_buf.

```
int_type uflow();
```

4 Effects: Behaves according to the description of basic_streambuf<charT,traits>::uflow(), with the specialization that a sequence of characters is read from the input with the same method as used by underflow.

```
int_type pbackfail(int_type c = traits::eof());
```

- Effects: Puts back the character designated by c to the input sequence, if possible, in one of three ways:
 - If traits::eq_int_type(c,traits::eof()) returns false and if the function makes a putback position available and if traits::eq(to_char_type(c),gptr()[-1]) returns true, decrements the next pointer for the input sequence, gptr().

Returns: c.

³³³⁾ The function signature fclose(FILE*) is declared in <cstdio> (27.8.2).

— If traits::eq_int_type(c,traits::eof()) returns false and if the function makes a putback position available and if the function is permitted to assign to the putback position, decrements the next pointer for the input sequence, and stores c there.

Returns: c.

— If traits::eq_int_type(c,traits::eof()) returns true, and if either the input sequence has a put-back position available or the function makes a putback position available, decrements the next pointer for the input sequence, gptr().

Returns: traits::not_eof(c).

- 6 Returns: traits::eof() to indicate failure.
- 7 Remarks: If is_open() == false, the function always fails.
- The function does not put back a character directly to the input sequence.
- If the function can succeed in more than one of these ways, it is unspecified which way is chosen. The function can alter the number of putback positions available as a result of any call.

```
int_type overflow(int_type c = traits::eof());
```

Effects: Behaves according to the description of basic_streambuf<charT,traits>::overflow(c), except that the behavior of "consuming characters" is performed by first coverting "as if" by:

```
charT* b = pbase();
charT* p = pptr();
charT* end;
char    xbuf[XSIZE];
char* xbuf_end;
codecvt_base::result r =
    a_codecvt.out(state, b, p, end, xbuf, xbuf+XSIZE, xbuf_end);
```

and then

10

- If r == codecvt_base::error then fail.
- If r == codecvt_base::noconv then output characters from b up to (and not including) p.
- If r == codecvt_base::partial then output to the file characters from xbuf up to xbuf_end, and repeat using characters from end to p. If output fails, fail (without repeating).
- Otherwise output from xbuf to xbuf_end, and fail if output fails. At this point if b != p and b == end (xbuf isn't large enough) then increase XSIZE and repeat from the beginning.

Returns: traits::not_eof(c) to indicate success, and traits::eof() to indicate failure. If is_open() == false, the function always fails.

```
basic_streambuf* setbuf(char_type* s, streamsize n);
```

Effects: If setbuf(0,0) is called on a stream before any I/O has occurred on that stream, the stream becomes unbuffered. Otherwise the results are implementation-defined. "Unbuffered" means that pbase() and pptr() always return null and output to the file should appear as soon as possible.

```
pos_type seekoff(off_type off, ios_base::seekdir way,
    ios_base::openmode which = ios_base::in | ios_base::out);
```

Effects: Let width denote a_codecvt.encoding(). If is_open() == false, or off != 0 && width <= 0, then the positioning operation fails. Otherwise, if way != basic_ios::cur or off != 0, and if the last operation was output, then update the output sequence and write any unshift sequence. Next, seek to the new position: if width > 0, call std::fseek(file, width * off, whence), otherwise call std::fseek(file, 0, whence).

Remarks: "The last operation was output" means either the last virtual operation was overflow or the put buffer is non-empty. "Write any unshift sequence" means, if width if less than zero then call a_codecvt.unshift(state, xbuf, xbuf+XSIZE, xbuf_end) and output the resulting unshift sequence. The function determines one of three values for the argument whence, of type int, as indicated in Table 124.

Table 124: seekoff effects

way Value	stdio Equivalent	
basic_ios::beg	SEEK_SET	
basic_ios::cur	SEEK_CUR	
basic_ios::end	SEEK_END	

Returns: a newly constructed pos_type object that stores the resultant stream position, if possible. If the positioning operation fails, or if the object cannot represent the resultant stream position, returns pos_type(off_type(-1)).

```
pos_type seekpos(pos_type sp,
   ios_base::openmode which = ios_base::in | ios_base::out);
```

Alters the file position, if possible, to correspond to the position stored in sp (as described below). Altering the file position performs as follows:

- 1. if (om & ios_base::out) != 0, then update the output sequence and write any unshift sequence;
- 2. set the file position to sp;
- 3. if (om & ios_base::in) != 0, then update the input sequence;

where om is the open mode passed to the last call to open(). The operation fails if is_open() returns false.

If sp is an invalid stream position, or if the function positions neither sequence, the positioning operation fails. If sp has not been obtained by a previous successful call to one of the positioning functions (seekoff or seekpos) on the same file the effects are undefined.

Returns: sp on success. Otherwise returns pos_type(off_type(-1)).

```
int sync();
```

16

19 *Effects:* If a put area exists, calls filebuf::overflow to write the characters to the file. If a get area exists, the effect is implementation-defined.

```
void imbue(const locale& loc);
```

20 Precondition: If the file is not positioned at its beginning and the encoding of the current locale as determined by a_codecvt.encoding() is state-dependent (22.2.1.4.2) then that facet is the same as the corresponding facet of loc.

- 21 Effects: Causes characters inserted or extracted after this call to be converted according to loc until another call of imbue.
- 22 *Remark:* This may require reconversion of previously converted characters. This in turn may require the implementation to be able to reconstruct the original contents of the file.

27.8.1.6 Class template basic_ifstream

[ifstream]

```
namespace std {
 template <class charT, class traits = char_traits<charT> >
 class basic_ifstream : public basic_istream<charT,traits> {
 public:
   typedef charT
                                       char_type;
    typedef typename traits::int_type int_type;
    typedef typename traits::pos_type pos_type;
    typedef typename traits::off_type off_type;
    typedef traits
                                       traits_type;
    // 27.8.1.7 Constructors:
   basic_ifstream();
    explicit basic_ifstream(const char* s,
        ios_base::openmode mode = ios_base::in);
    explicit basic_ifstream(const string& s,
        ios_base::openmode mode = ios_base::in);
    basic_ifstream(basic_ifstream&& rhs);
    // 27.8.1.8 Assign/swap:
   basic_ifstream& operator=(basic_ifstream&& rhs);
    void swap(basic_ifstream&& rhs);
    // 27.8.1.9 Members:
   basic_filebuf<charT,traits>* rdbuf() const;
   bool is_open() const;
   void open(const char* s, ios_base::openmode mode = ios_base::in);
    void open(const string& s, ios_base::openmode mode = ios_base::in);
    void close();
 private:
    // basic_filebuf<charT,traits> sb;
                                                                                          exposition only
 template <class charT, class traits, class Allocator>
 void swap(basic_ifstream<charT, traits, Allocator>& x,
            basic_ifstream<charT, traits, Allocator>& y);
 template <class charT, class traits, class Allocator>}
 void swap(basic_ifstream<charT, traits, Allocator>&& x,
```

```
basic_ifstream<charT, traits, Allocator>& y);
       template <class charT, class traits, class Allocator>
       void swap(basic_ifstream<charT, traits, Allocator>& x,
                  basic_ifstream<charT, traits, Allocator>&& y);
     }
1 The class basic_ifstream<charT, traits> supports reading from named files. It uses a basic_filebuf<charT,
   traits > object to control the associated sequence. For the sake of exposition, the maintained data is presented here as:
     — sb, the filebuf object.
   27.8.1.7 basic_ifstream constructors
                                                                                                [ifstream.cons]
   basic_ifstream();
        Effects: Constructs an object of class basic_ifstream<charT, traits>, initializing the base class with basic_-
1
        istream(&sb) and initializing sb with basic_filebuf<charT, traits>()) (27.6.1.1.1, 27.8.1.2).
   explicit basic_ifstream(const char* s,
       ios_base::openmode mode = ios_base::in);
2
        Effects: Constructs an object of class basic_ifstream, initializing the base class with basic_istream(&sb)
        and initializing sb with basic_filebuf<charT, traits>()) (27.6.1.1.1, 27.8.1.2), then calls rdbuf()->open(s,
        mode | ios_base::in). If that function returns a null pointer, calls setstate(failbit).
   explicit basic_ifstream(const string& s,
       ios_base::openmode mode = ios_base::in);
        Effects: the same as basic_ifstream(s.c_str(), mode).
3
   basic_ifstream(basic_ifstream&& rhs);
4
        Effects: Move constructs from the rvalue rhs. This is accomplished by move constructing the base class, and the
        contained basic_filebuf. Next basic_istream<charT,traits>::set_rdbuf(&sb) is called to install the
        contained basic_filebuf.
   27.8.1.8 Assign and swap
                                                                                               [ifstream.assign]
   basic_ifstream& operator=(basic_ifstream&& rhs);
1
        Effects: swap(rhs).
        Returns: *this.
2
   void swap(basic_ifstream&& rhs);
        Effects: Exchanges the state of *this and rhs by calling basic_istream<charT, traits>::swap(rhs) and
        sb.swap(rhs.sb).
   template <class charT, class traits, class Allocator>
   void swap(basic_ifstream<charT, traits, Allocator>& x,
```

basic_ifstream<charT, traits, Allocator>& y);

```
template <class charT, class traits, class Allocator>
   void swap(basic_ifstream<charT, traits, Allocator>&& x,
             basic_ifstream<charT, traits, Allocator>& y);
   template <class charT, class traits, class Allocator>
   void swap(basic_ifstream<charT, traits, Allocator>& x,
             basic_ifstream<charT, traits, Allocator>&& y);
        Effects: x.swap(y).
4
   27.8.1.9 Member functions
                                                                                         [ifstream.members]
   basic_filebuf<charT,traits>* rdbuf() const;
        Returns: const_cast<basic_filebuf<charT,traits>*>(&sb).
1
   bool is_open() const;
        Returns: rdbuf()->is_open().
2
   void open(const char* s, ios_base::openmode mode = ios_base::in);
        Effects: Calls rdbuf()->open(s, mode | ios_base::in). If that function does not return a null pointer calls
3
        clear(), otherwise calls setstate(failbit) (which may throw ios_base::failure(27.4.4.3)).
   void open(const string& s, ios_base::openmode mode = ios_base::in);
        Effects: calls open(s.c_str(), mode).
   void close();
5
        Effects: Calls rdbuf()->close() and, if that function returns a null pointer, calls setstate(failbit) (which
        may throw ios_base::failure (27.4.4.3)).
   27.8.1.10 Class template basic_ofstream
                                                                                                  [ofstream]
     namespace std {
       template <class charT, class traits = char_traits<charT> >
       class basic_ofstream : public basic_ostream<charT,traits> {
       public:
         typedef charT
                                            char_type;
         typedef typename traits::int_type int_type;
         typedef typename traits::pos_type pos_type;
         typedef typename traits::off_type off_type;
         typedef traits
                                            traits_type;
         // 27.8.1.11 Constructors:
         basic_ofstream();
         explicit basic_ofstream(const char* s,
             ios_base::openmode mode = ios_base::out);
         explicit basic_ofstream(const string& s,
```

Draft

2

```
ios_base::openmode mode = ios_base::out);
         basic_ofstream(basic_ofstream&& rhs);
         // 27.8.1.12 Assign/swap:
         basic_ofstream& operator=(basic_ofstream&& rhs);
         void swap(basic_ofstream&& rhs);
         // 27.8.1.13 Members:
         basic_filebuf<charT,traits>* rdbuf() const;
         bool is_open() const;
         void open(const char* s, ios_base::openmode mode = ios_base::out);
         void open(const string& s, ios_base::openmode mode = ios_base::out);
         void close();
       private:
         // basic_filebuf<charT,traits> sb;
                                                                                                 exposition only
       template <class charT, class traits, class Allocator>
       void swap(basic_ofstream<charT, traits, Allocator>& x,
                 basic_ofstream<charT, traits, Allocator>& y);
       template <class charT, class traits, class Allocator>
       void swap(basic_ofstream<charT, traits, Allocator>&& x,
                 basic_ofstream<charT, traits, Allocator>& y);
       template <class charT, class traits, class Allocator>
       void swap(basic_ofstream<charT, traits, Allocator>& x,
                 basic_ofstream<charT, traits, Allocator>&& y);
     }
1 The class basic_ofstream<charT, traits> supports writing to named files. It uses a basic_filebuf<charT,
   traits> object to control the associated sequence. For the sake of exposition, the maintained data is presented here as:
     — sb, the filebuf object.
   27.8.1.11 basic_ofstream constructors
                                                                                               [ofstream.cons]
   basic_ofstream();
        Effects: Constructs an object of class basic_ofstream<charT, traits>, initializing the base class with basic_-
        ostream(&sb) and initializing sb with basic_filebuf<charT,traits>()) (27.6.2.2, 27.8.1.2).
   explicit basic_ofstream(const char* s,
       ios_base::openmode mode = ios_base::out);
        Effects: Constructs an object of class basic_ofstream<charT, traits>, initializing the base class with basic_-
        ostream(&sb) and initializing sb with basic_filebuf<charT,traits>()) (27.6.2.2, 27.8.1.2), then calls
        rdbuf()->open(s, mode|ios_base::out). If that function returns a null pointer, calls setstate(fail-
        bit).
   explicit basic_ofstream(const string& s,
```

ios_base::openmode mode = ios_base::out);

```
Effects: the same as basic_ofstream(s.c_str(), mode);
3
   basic_ofstream(basic_ofstream&& rhs);
4
        Effects: Move constructs from the rvalue rhs. This is accomplished by move constructing the base class, and the
        contained basic_filebuf. Next basic_ostream<charT, traits>::set_rdbuf(&sb) is called to install the
        contained basic_filebuf.
   27.8.1.12 Assign and swap
                                                                                           [ofstream.assign]
   basic_ofstream& operator=(basic_ofstream&& rhs);
        Effects: swap(rhs).
1
        Returns: *this.
2
   void swap(basic_ofstream&& rhs);
        Effects: Exchanges the state of *this and rhs by calling basic_ostream<charT, traits>::swap(rhs) and
3
        sb.swap(rhs.sb).
   template <class charT, class traits, class Allocator>
   void swap(basic_ofstream<charT, traits, Allocator>& x,
             basic_ofstream<charT, traits, Allocator>& y);
   template <class charT, class traits, class Allocator>
   void swap(basic_ofstream<charT, traits, Allocator>&& x,
             basic_ofstream<charT, traits, Allocator>& y);
   template <class charT, class traits, class Allocator>
   void swap(basic_ofstream<charT, traits, Allocator>& x,
             basic_ofstream<charT, traits, Allocator>&& y);
        Effects: x.swap(y).
   27.8.1.13 Member functions
                                                                                         [ofstream.members]
   basic_filebuf<charT,traits>* rdbuf() const;
        Returns: const_cast<basic_filebuf<charT,traits>*>(&sb).
1
   bool is_open() const;
        Returns: rdbuf()->is_open().
   void open(const char* s, ios_base::openmode mode = ios_base::out);
        Effects: Calls rdbuf()->open(s, mode | ios_base::out). If that function does not return a null pointer
        calls clear(), otherwise calls setstate(failbit) (which may throw ios_base::failure (27.4.4.3)).
   void close();
```

```
Effects: Calls rdbuf()->close() and, if that function fails (returns a null pointer), calls setstate(failbit)
        (which may throw ios_base::failure (27.4.4.3)).
   void open(const string& s, ios_base::openmode mode = ios_base::out);
        Effects: calls open(s.c_str(), mode);
5
   27.8.1.14 Class template basic_fstream
                                                                                                    [fstream]
     namespace std {
       template <class charT, class traits=char_traits<charT> >
       class basic_fstream
         : public basic_iostream<charT,traits> {
       public:
         typedef charT
                                            char_type;
         typedef typename traits::int_type int_type;
         typedef typename traits::pos_type pos_type;
         typedef typename traits::off_type off_type;
         typedef traits
                                            traits_type;
         // constructors/destructor
         basic_fstream();
         explicit basic_fstream(const char* s,
             ios_base::openmode mode = ios_base::in|ios_base::out);
         explicit basic_fstream(const string& s,
             ios_base::openmode mode = ios_base::in|ios_base::out);
         basic_fstream(basic_fstream&& rhs);
         // 27.8.1.16 Assign/swap:
         basic_fstream& operator=(basic_fstream&& rhs);
         void swap(basic_fstream&& rhs);
         // Members:
         basic_filebuf<charT,traits>* rdbuf() const;
         bool is_open() const;
         void open(const char* s,
             ios_base::openmode mode = ios_base::in|ios_base::out);
         void open(const string& s,
             ios_base::openmode mode = ios_base::in|ios_base::out);
         void close();
       private:
         // basic_filebuf<charT,traits> sb;
                                                                                                exposition only
       };
       template <class charT, class traits, class Allocator>
       void swap(basic_fstream<charT, traits, Allocator>& x,
                 basic_fstream<charT, traits, Allocator>& y);
```

template <class charT, class traits, class Allocator>

```
void swap(basic_fstream<charT, traits, Allocator>&& x,
               basic_fstream<charT, traits, Allocator>& y);
    template <class charT, class traits, class Allocator>
    void swap(basic_fstream<charT, traits, Allocator>& x,
               basic_fstream<charT, traits, Allocator>&& y);
  }
The class template basic_fstream<charT, traits> supports reading and writing from named files. It uses a basic_-
filebuf<charT, traits> object to control the associated sequences. For the sake of exposition, the maintained data
is presented here as:
  — sb, the basic_filebuf object.
27.8.1.15 basic_fstream constructors
                                                                                              [fstream.cons]
basic_fstream();
      Effects: Constructs an object of class basic_fstream<charT, traits>, initializing the base class with basic_-
      iostream(&sb) and initializing sb with basic_filebuf<charT,traits>().
explicit basic_fstream(const char* s,
    ios_base::openmode mode = ios_base::in|ios_base::out);
      Effects: Constructs an object of class basic_fstream<charT, traits>, initializing the base class with basic_-
      iostream(&sb) and initializing sb with basic_filebuf<charT, traits>(). Then calls rdbuf()->open(s,
      mode). If that function returns a null pointer, calls setstate(failbit).
explicit basic_fstream(const string& s,
    ios_base::openmode mode = ios_base::in|ios_base::out);
      Effects: the same as basic_fstream(s.c_str(), mode);
basic_fstream(basic_fstream&& rhs);
      Effects: Move constructs from the rvalue rhs. This is accomplished by move constructing the base class, and the
      contained basic_filebuf. Next basic_istream<charT, traits>::set_rdbuf(&sb) is called to install the
      contained basic_filebuf.
27.8.1.16 Assign and swap
                                                                                             [fstream.assign]
basic_fstream& operator=(basic_fstream&& rhs);
      Effects: swap(rhs).
```

1

2

3

4

1

2

3

Returns: *this.

void swap(basic_fstream&& rhs);

Effects: Exchanges the state of *this and rhs by calling basic_iostream<charT, traits>::swap(rhs) and sb.swap(rhs.sb).

template <class charT, class traits, class Allocator>

```
void swap(basic_fstream<charT, traits, Allocator>& x,
             basic_fstream<charT, traits, Allocator>& y);
   template <class charT, class traits, class Allocator>
   void swap(basic_fstream<charT, traits, Allocator>&& x,
             basic_fstream<charT, traits, Allocator>& y);
   template <class charT, class traits, class Allocator>
   void swap(basic_fstream<charT, traits, Allocator>& x,
             basic_fstream<charT, traits, Allocator>&& y);
        Effects: x.swap(y).
   27.8.1.17 Member functions
                                                                                           [fstream.members]
   basic_filebuf<charT,traits>* rdbuf() const;
        Returns: const_cast<basic_filebuf<charT,traits>*>(&sb).
1
   bool is_open() const;
        Returns: rdbuf()->is_open().
2
   void open(const char* s,
       ios_base::openmode mode = ios_base::in|ios_base::out);
        Effects: Calls rdbuf()->open(s, mode). If that function does not return a null pointer calls clear(), otherwise
3
        calls setstate(failbit), (which may throw ios_base::failure) (27.4.4.3).
   void open(const string& s,
       ios_base::openmode mode = ios_base::in|ios_base::out);
        Effects: calls open(s.c_str(), mode);
4
   void close();
        Effects: Calls rdbuf()->close() and, if that function returns returns a null pointer, calls setstate(failbit)(27.4.4.3)
        (which may throw ios_base::failure).
   27.8.2 C Library files
                                                                                                      [c.files]
   Table 125 describes header <cstdio>.
   SEE ALSO: ISO C subclause 7.9, Amendment 1 subclause 4.6.2.
   Table 126 describes header <cinttypes>.
```

Table 125: Header <cstdio> synopsis

Type			Name(s)		
Macros:					
BUFSIZ	FOPEN_MAX	SEEK_CUR	TMP_MAX	_IONBF	stdout
EOF	$L_{ t mpnam}$	SEEK_END	_IOFBF	stderr	
FILENAME_MAX	NULL <cstdio></cstdio>	SEEK_SET	_IOLBF	stdin	
Types:	FILE	fpos_t	size_t <cstdio></cstdio>		
Functions:					
clearerr	fopen	fsetpos	putc	setbuf	vprintf
fclose	fprintf	ftell	putchar	setvbuf	vscanf
feof	fputc	fwrite	puts	${ t snprintf}$	vsnprintf
ferror	fputs	getc	rename	sprintf	vsprintf
fflush	fread	${\tt getchar}$	remove	tmpfile	vsscanf
fgetc	freopen	gets	rewind	tmpnam	
fgetpos	fscanf	perror	scanf	ungetc	
fgets	fseek	printf	sscanf	vfprintf	

Table 126: Header <cinttypes> synopsis

		<u> </u>	
Type	Name(s)		
Macro			
PRI{d	o u x X}[FAST LEAST]]{8 16 32 64}	
PRI{d	o u x X}{MAX PTR}		
SCN{d	o u x X}[FAST LEAST]]{8 16 32 64}	
SCN{d	o u x X}{MAX PTR}		
Types:	imaxdiv_t		
Function	:		
abs	imaxabs strtoimax	x wcstoimax	
div	imaxdiv strtoumax	k wcstoumax	

Chapter 28 Regular expressions library

[re]

This clause describes components that C++ programs may use to perform operations involving regular expression matching and searching.

28.1 Definitions [re.def]

The following definitions shall apply to this clause:

28.1.1

[defns.regex.collating.element]

collating element

a sequence of one or more characters within the current locale that collate as if they were a single character.

28.1.2

[defns.regex.finite.state.machine]

finite state machine

an unspecified data structure that is used to represent a regular expression, and which permits efficient matches against the regular expression to be obtained.

28.1.3

[defns.regex.format.specifier]

format specifier

a sequence of one or more characters that is to be replaced with some part of a regular expression match.

28.1.4

[defns.regex.matched]

matched

a sequence of zero or more characters is matched by a regular expression when the characters in the sequence correspond to a sequence of characters defined by the pattern.

28.1.5

[defns.regex.primary.equivalence.class]

primary equivalence class

a set of one or more characters which share the same primary sort key: that is the sort key weighting that depends only upon character shape, and not accentation, case, or locale specific tailorings.

28.1.6

[defns.regex.regular.expression]

regular expression

a pattern that selects specific strings from a set of character strings.

[defns.regex.subexpression]

sub-expression

28.1.7

a subset of a regular expression that has been marked by parenthesis.

28.2 Requirements [re.req]

- This subclause defines requirements on classes representing regular expression traits. [Note: The class template regex_traits, defined in clause 28.7, satisfies these requirements. — end note]
- 2 The class template basic_regex, defined in clause 28.8, needs a set of related types and functions to complete the definition of its semantics. These types and functions are provided as a set of member typedefs and functions in the template parameter traits used by the basic_regex class template. This subclause defines the semantics guaranteed by these members.
- 3 To specialize class template basic_regex for a character container CharT and its related regular expression traits class Traits, use basic_regex<CharT, Traits>.
- 4 In Table 127 X denotes a traits class defining types and functions for the character container type charT; u is an object of type X; v is an object of type const X; p is a value of type const charT*; I1 and I2 are Input Iterators; F1 and F2 are forward iterators; c is a value of type const charT; s is an object of type X::string_type; cs is an object of type const X::string_type; b is a value of type bool; I is a value of type int; cl is an object of type X::char_class_type, and loc is an object of type X::locale_type.

Return Type Assertion / Note / Pre / Post condition expression The character container type used in the X::char_type charT implementation of class template basic_regex. std::basic_-X::string_type string<charT> X::locale_type A copy constructible A type that represents the locale used by the traits type A bitmask type A bitmask type representing a particular character X::char_class_type [17.3.2.1.2]. classification. Yields the smallest i such that p[i] == 0. X::length(p) std::size_t Complexity is linear in i. Returns a character such that for any character d v.translate(c) X::char_type that is to be considered equivalent to c then v.translate(c) == v.translate(d). v.translate_nocase(c) X::char_type For all characters C that are to be considered equivalent to c when comparisons are to be performed without regard to case, then v.translate_nocase(c) == v.translate_nocase(C).

Table 127: regular expression traits class requirements

expression	Return Type	Assertion / Note / Pre / Post condition
v.transform(F1, F2)	X::string_type	Returns a sort key for the character sequence designated by the iterator range [F1,F2) such that if the character sequence [G1,G2) sorts before the character sequence [H1,H2) then v.transform(G1, G2) < v.transform(H1, H2).
v.transform_primary(F1, F2)	X::string_type	Returns a sort key for the character sequence designated by the iterator range [F1,F2) such that if the character sequence [G1,G2) sorts before the character sequence [H1,H2) when character case is not considered then v.transform_primary(G1, G2) < v.transform_primary(H1, H2).
v.lookup_collatename(F1, F2)	X::string_type	Returns a sequence of characters that represents the collating element consisting of the character sequence designated by the iterator range [F1,F2). Returns an empty string if the character sequence is not a valid collating element.
v.lookup_classname(F1, F2, b)	X::char_class type	Converts the character sequence designated by the iterator range [F1,F2) into a value of a bitmask type that can subsequently be passed to isctype. Values returned from lookup_classname can be bitwise or'ed together; the resulting value represents membership in either of the corresponding character classes. If b is true, the returned bitmask is suitable for matching characters without regard to their case. Returns 0 if the character sequence is not the name of a character class recognized by X. The value returned shall be independent of the case of the characters in the sequence.
v.isctype(c, cl)	bool	Returns true if character c is a member of one of the character classes designated by cl, false otherwise.
v.value(c, I)	int	Returns the value represented by the digit c in base I if the character c is a valid digit in base I ; otherwise returns -1 . [Note: the value of I will only be 8, 10, or 16. — end note]
u.imbue(loc)	X::locale_type	Imbues u with the locale loc and returns the previous locale used by u if any.
v.getloc()	X::locale_type	Returns the current locale used by v, if any.

^{5 [}Note: Class template regex_traits satisfies the requirements for a regular expression traits class when it is specialized for char or wchar_t. This Class template is described in the header <regex>, and is described in clause 28.7.

—end note]

28.3 Regular expressions summary

[re.sum]

- The header <regex> defines a basic regular expression class template and its traits that can handle all char-like template arguments ([21]).
- 2 The header <regex> defines a class template that holds the result of a regular expression match.
- The header <regex> defines a series of algorithms that allow an iterator sequence to be operated upon by a regular expression.
- The header <regex> defines two specific template classes, regex and wregex, and their special traits.
- The header <regex> also defines two iterator types for enumerating regular expression matches.

28.4 Header < regex > synopsis

[re.syn]

```
namespace std {
  // 28.5, regex constants:
  namespace regex_constants {
    typedef bitmask_type syntax_option_type;
    typedef bitmask_type match_flag_type;
    typedef implementation-defined error_type;
  } // namespace regex_constants
  // 28.6, class regex_error:
  class regex_error;
  // 28.7, class template regex_traits:
  template <class charT> struct regex_traits;
  // 28.8, class template basic_regex:
  template <class charT, class traits = regex_traits<charT> > class basic_regex;
  typedef basic_regex<char>
                                  regex;
  typedef basic_regex<wchar_t> wregex;
  // 28.8.6, basic_regex swap:
  template <class charT, class traits>
    void swap(basic_regex<charT, traits>& e1, basic_regex<charT, traits>& e2);
  // 28.9, class template sub_match:
  template <class BidirectionalIterator>
    class sub_match;
  typedef sub_match<const char*>
                                                 csub_match;
  typedef sub_match<const wchar_t*> csub_match;
typedef sub_match<const wchar_t*> wcsub_match;
  typedef sub_match<string::const_iterator> ssub_match;
  typedef sub_match<wstring::const_iterator> wssub_match;
  // 28.9.2, sub_match non-member operators:
```

```
template <class BiIter>
  bool operator == (const sub_match < BiIter > & lhs, const sub_match < BiIter > & rhs);
template <class BiIter>
  bool operator!=(const sub_match<BiIter>& lhs, const sub_match<BiIter>& rhs);
template <class BiIter>
  bool operator<(const sub_match<BiIter>& lhs, const sub_match<BiIter>& rhs);
template <class BiIter>
  bool operator <= (const sub_match < BiIter > & lhs, const sub_match < BiIter > & rhs);
template <class BiIter>
  bool operator>=(const sub_match<BiIter>& lhs, const sub_match<BiIter>& rhs);
template <class BiIter>
  bool operator>(const sub_match<BiIter>& lhs, const sub_match<BiIter>& rhs);
template <class BiIter, class ST, class SA>
  bool operator==(
    const basic_string<</pre>
      typename iterator_traits<BiIter>::value_type, ST, SA>& lhs,
    const sub_match<BiIter>& rhs);
template <class BiIter, class ST, class SA>
  bool operator!=(
    const basic_string<</pre>
      typename iterator_traits<BiIter>::value_type, ST, SA>& lhs,
    const sub_match<BiIter>& rhs);
template <class BiIter, class ST, class SA>
  bool operator<(
    const basic_string<</pre>
      typename iterator_traits<BiIter>::value_type, ST, SA>& lhs,
    const sub_match<BiIter>& rhs);
template <class BiIter, class ST, class SA>
  bool operator>(
    const basic_string<</pre>
      typename iterator_traits<BiIter>::value_type, ST, SA>& lhs,
    const sub_match<BiIter>& rhs);
template <class BiIter, class ST, class SA>
  bool operator>=(
    const basic_string<
      typename iterator_traits<BiIter>::value_type, ST, SA>& lhs,
    const sub_match<BiIter>& rhs);
template <class BiIter, class ST, class SA>
  bool operator<=(</pre>
    const basic_string<</pre>
      typename iterator_traits<BiIter>::value_type, ST, SA>& lhs,
    const sub_match<BiIter>& rhs);
template <class BiIter, class ST, class SA>
  bool operator==(
    const sub_match<BiIter>& lhs,
    const basic_string<</pre>
      typename iterator_traits<BiIter>::value_type, ST, SA>& rhs);
```

```
template <class BiIter, class ST, class SA>
 bool operator!=(
    const sub_match<BiIter>& lhs,
    const basic_string<</pre>
      typename iterator_traits<BiIter>::value_type, ST, SA>& rhs);
template <class BiIter, class ST, class SA>
 bool operator<(
    const sub_match<BiIter>& lhs,
    const basic_string<
      typename iterator_traits<BiIter>::value_type, ST, SA>& rhs);
template <class BiIter, class ST, class SA>
 bool operator>(
    const sub_match<BiIter>& lhs,
    const basic_string<
      typename iterator_traits<BiIter>::value_type, ST, SA>& rhs);
template <class BiIter, class ST, class SA>
 bool operator>=(
    const sub_match<BiIter>& lhs,
    const basic_string<</pre>
      typename iterator_traits<BiIter>::value_type, ST, SA>& rhs);
template <class BiIter, class ST, class SA>
 bool operator<=(</pre>
    const sub_match<BiIter>& lhs,
    const basic_string<</pre>
      typename iterator_traits<BiIter>::value_type, ST, SA>& rhs);
template <class BiIter>
 bool operator == (typename iterator_traits < BiIter >:: value_type const * lhs,
                  const sub_match<BiIter>& rhs);
template <class BiIter>
 bool operator!=(typename iterator_traits<BiIter>::value_type const* lhs,
                  const sub_match<BiIter>& rhs);
template <class BiIter>
 bool operator<(typename iterator_traits<BiIter>::value_type const* lhs,
                 const sub_match<BiIter>& rhs);
template <class BiIter>
 bool operator>(typename iterator_traits<BiIter>::value_type const* lhs,
                 const sub_match<BiIter>& rhs);
template <class BiIter>
 bool operator>=(typename iterator_traits<BiIter>::value_type const* lhs,
                  const sub_match<BiIter>& rhs);
template <class BiIter>
 bool operator<=(typename iterator_traits<BiIter>::value_type const* lhs,
                  const sub_match<BiIter>& rhs);
template <class BiIter>
 bool operator == (const sub_match < BiIter > & lhs,
                  typename iterator_traits<BiIter>::value_type const* rhs);
template <class BiIter>
 bool operator!=(const sub_match<BiIter>& lhs,
```

```
typename iterator_traits<BiIter>::value_type const* rhs);
template <class BiIter>
  bool operator<(const sub_match<BiIter>& lhs,
                 typename iterator_traits<BiIter>::value_type const* rhs);
template <class BiIter>
 bool operator>(const sub_match<BiIter>& lhs,
                 typename iterator_traits<BiIter>::value_type const* rhs);
template <class BiIter>
 bool operator>=(const sub_match<BiIter>& lhs,
                  typename iterator_traits<BiIter>::value_type const* rhs);
template <class BiIter>
 bool operator<=(const sub_match<BiIter>& lhs,
                  typename iterator_traits<BiIter>::value_type const* rhs);
template <class BiIter>
 bool operator == (typename iterator_traits < BiIter >: :value_type const& lhs,
                  const sub_match<BiIter>& rhs);
template <class BiIter>
 bool operator!=(typename iterator_traits<BiIter>::value_type const& lhs,
                  const sub_match<BiIter>& rhs);
template <class BiIter>
 bool operator<(typename iterator_traits<BiIter>::value_type const& lhs,
                 const sub_match<BiIter>& rhs);
template <class BiIter>
 bool operator>(typename iterator_traits<BiIter>::value_type const& lhs,
                 const sub_match<BiIter>& rhs);
template <class BiIter>
 bool operator>=(typename iterator_traits<BiIter>::value_type const& lhs,
                  const sub_match<BiIter>& rhs);
template <class BiIter>
  bool operator <= (typename iterator_traits <BiIter >:: value_type const& lhs,
                  const sub_match<BiIter>& rhs);
template <class BiIter>
 bool operator==(const sub_match<BiIter>& lhs,
                  typename iterator_traits<BiIter>::value_type const& rhs);
template <class BiIter>
 bool operator!=(const sub_match<BiIter>& lhs,
                  typename iterator_traits<BiIter>::value_type const& rhs);
template <class BiIter>
 bool operator<(const sub_match<BiIter>& lhs,
                 typename iterator_traits<BiIter>::value_type const& rhs);
template <class BiIter>
 bool operator>(const sub_match<BiIter>& lhs,
                 typename iterator_traits<BiIter>::value_type const& rhs);
template <class BiIter>
 bool operator>=(const sub_match<BiIter>& lhs,
                  typename iterator_traits<BiIter>::value_type const& rhs);
template <class BiIter>
 bool operator<=(const sub_match<BiIter>& lhs,
```

```
typename iterator_traits<BiIter>::value_type const& rhs);
template <class charT, class ST, class BiIter>
  basic_ostream<charT, ST>&
  operator<<(basic_ostream<charT, ST>& os, const sub_match<BiIter>& m);
// 28.10, class template match_results:
template <class BidirectionalIterator,
          class Allocator = allocator<sub_match<BidirectionalIterator> > >
  class match_results;
typedef match_results<const char*>
                                                 cmatch:
typedef match_results<const wchar_t*>
                                                wcmatch;
typedef match_results<string::const_iterator> smatch;
typedef match_results<wstring::const_iterator> wsmatch;
// match_results comparisons
template <class BidirectionalIterator, class Allocator>
  bool operator == (const match_results < BidirectionalIterator, Allocator > & m1,
                   const match_results<BidirectionalIterator, Allocator>& m2);
template <class BidirectionalIterator, class Allocator>
  bool operator!= (const match_results<BidirectionalIterator, Allocator>& m1,
                   const match_results<BidirectionalIterator, Allocator>& m2);
// 28.10.6, match_results swap:
template <class BidirectionalIterator, class Allocator>
  void swap(match_results<BidirectionalIterator, Allocator>& m1,
            match_results<BidirectionalIterator, Allocator>& m2);
// 28.11.2, function template regex_match:
template <class BidirectionalIterator, class Allocator,
    class charT, class traits>
  bool regex_match(BidirectionalIterator first, BidirectionalIterator last,
                   match_results < Bidirectional Iterator, Allocator > & m,
                   const basic_regex<charT, traits>& e,
                   regex_constants::match_flag_type flags =
                     regex_constants::match_default);
template <class BidirectionalIterator, class charT, class traits>
\verb|bool regex_match| (\verb|Bidirectional| Iterator first, \verb|Bidirectional| Iterator last, \\
                 const basic_regex<charT, traits>& e,
                 regex_constants::match_flag_type flags =
                   regex_constants::match_default);
template <class charT, class Allocator, class traits>
  bool regex_match(const charT* str, match_results<const charT*, Allocator>& m,
                   const basic_regex<charT, traits>& e,
                   regex_constants::match_flag_type flags =
                     regex_constants::match_default);
template <class ST, class SA, class Allocator, class charT, class traits>
  bool regex_match(const basic_string<charT, ST, SA>& s,
                   match_results<
```

```
typename basic_string<charT, ST, SA>::const_iterator,
                     Allocator>& m,
                   const basic_regex<charT, traits>& e,
                   regex_constants::match_flag_type flags =
                     regex_constants::match_default);
template <class charT, class traits>
  bool regex_match(const charT* str,
                   const basic_regex<charT, traits>& e,
                   regex_constants::match_flag_type flags =
                     regex_constants::match_default);
template <class ST, class SA, class charT, class traits>
  bool regex_match(const basic_string<charT, ST, SA>& s,
                   const basic_regex<charT, traits>& e,
                   regex_constants::match_flag_type flags =
                     regex_constants::match_default);
// 28.11.3, function template regex_search:
template <class BidirectionalIterator, class Allocator,
    class charT, class traits>
  bool regex_search(BidirectionalIterator first, BidirectionalIterator last,
                    match_results<BidirectionalIterator, Allocator>& m,
                    const basic_regex<charT, traits>& e,
                    regex_constants::match_flag_type flags =
                      regex_constants::match_default);
template <class BidirectionalIterator, class charT, class traits>
  bool regex_search(BidirectionalIterator first, BidirectionalIterator last,
                    const basic_regex<charT, traits>& e,
                    regex_constants::match_flag_type flags =
                      regex_constants::match_default);
template <class charT, class Allocator, class traits>
  bool regex_search(const charT* str,
                    match_results<const charT*, Allocator>& m,
                    const basic_regex<charT, traits>& e,
                    regex_constants::match_flag_type flags =
                      regex_constants::match_default);
template <class charT, class traits>
  bool regex_search(const charT* str,
                    const basic_regex<charT, traits>& e,
                    regex_constants::match_flag_type flags =
                      regex_constants::match_default);
template <class ST, class SA, class charT, class traits>
  bool regex_search(const basic_string<charT, ST, SA>& s,
                    const basic_regex<charT, traits>& e,
                    regex_constants::match_flag_type flags =
                      regex_constants::match_default);
template <class ST, class SA, class Allocator, class charT, class traits>
  bool regex_search(const basic_string<charT, ST, SA>& s,
                    match_results<
                      typename basic_string<charT, ST, SA>::const_iterator,
                      Allocator>& m,
```

```
const basic_regex<charT, traits>& e,
                    regex_constants::match_flag_type flags =
                       regex_constants::match_default);
// 28.11.4, function template regex_replace:
template <class OutputIterator, class BidirectionalIterator,</pre>
    class traits, class charT>
  OutputIterator
  regex_replace(OutputIterator out,
                BidirectionalIterator first, BidirectionalIterator last,
                const basic_regex<charT, traits>& e,
                const basic_string<charT>& fmt,
                regex_constants::match_flag_type flags =
                  regex_constants::match_default);
template <class traits, class charT>
  basic_string<charT>
  regex_replace(const basic_string<charT>& s,
                const basic_regex<charT, traits>& e,
                const basic_string<charT>& fmt,
                regex_constants::match_flag_type flags =
                  regex_constants::match_default);
// 28.12.1, class template regex_iterator:
template <class BidirectionalIterator,
          class charT = typename iterator_traits<</pre>
            BidirectionalIterator>::value_type,
          class traits = regex_traits<charT> >
  class regex_iterator;
typedef regex_iterator<const char*>
                                                 cregex_iterator;
typedef regex_iterator<const wchar_t*>
                                                 wcregex_iterator;
typedef regex_iterator<string::const_iterator> sregex_iterator;
typedef regex_iterator<wstring::const_iterator> wsregex_iterator;
// 28.12.2, class template regex_token_iterator:
template <class BidirectionalIterator,
          class charT = typename iterator_traits<</pre>
            BidirectionalIterator>::value_type,
          class traits = regex_traits<charT> >
  class regex_token_iterator;
typedef regex_token_iterator<const char*>
                                                        cregex_token_iterator;
typedef regex_token_iterator<const wchar_t*>
                                                        wcregex_token_iterator;
typedef regex_token_iterator<string::const_iterator> sregex_token_iterator;
typedef regex_token_iterator<wstring::const_iterator> wsregex_token_iterator;
```

28.5 Namespace std::regex_constants

[re.const]

The namespace std::regex_constants holds symbolic constants used by the regular expression library. This name-

space provides three types, syntax_option_type, match_flag_type, and error_type, along with several constants of these types.

28.5.1 Bitmask Type syntax_option_type

[re.synopt]

```
namespace std {
  namespace regex_constants {
    typedef bitmask_type syntax_option_type;
    static const syntax_option_type icase;
    static const syntax_option_type nosubs;
    static const syntax_option_type optimize;
    static const syntax_option_type collate;
    static const syntax_option_type ECMAScript;
    static const syntax_option_type basic;
    static const syntax_option_type extended;
    static const syntax_option_type awk;
    static const syntax_option_type grep;
    static const syntax_option_type egrep;
}
```

1 The type syntax_option_type is an implementation defined bitmask type ([17.3.2.1.2]). Setting its elements has the effects listed in table 128. A valid value of type syntax_option_type shall have exactly one of the elements ECMAScript, basic, extended, awk, grep, egrep, set.

28.5.2 Bitmask Type regex_constants::match_flag_type

[re.matchflag]

```
namespace std {
  namespace regex_constants{
    typedef bitmask_type match_flag_type;
    static const match_flag_type match_default = 0;
    static const match_flag_type match_not_bol;
    static const match_flag_type match_not_eol;
    static const match_flag_type match_not_bow;
    static const match_flag_type match_not_eow;
    static const match_flag_type match_any;
    static const match_flag_type match_not_null;
    static const match_flag_type match_continuous;
    static const match_flag_type match_prev_avail;
    static const match_flag_type format_default = 0;
    static const match_flag_type format_sed;
    static const match_flag_type format_no_copy;
    static const match_flag_type format_first_only;
}
```

1 The type regex_constants::match_flag_type is an implementation defined bitmask type ([17.3.2.1.2]). Matching a regular expression against a sequence of characters [first,last) proceeds according to the rules of the grammar specified for the regular expression object, modified according to the effects listed in table 129 for any bitmask elements set.

Table 128: syntax_option_type effects

Element	Effect(s) if set
icase	Specifies that matching of regular expressions against a character container se-
	quence shall be performed without regard to case.
nosubs	Specifies that when a regular expression is matched against a character container
	sequence, no sub-expression matches shall be stored in the supplied match_results structure.
optimize	Specifies that the regular expression engine should pay more attention to the speed
	with which regular expressions are matched, and less to the speed with which
	regular expression objects are constructed. Otherwise it has no detectable effect
	on the program output.
collate	Specifies that character ranges of the form "[a-b]" shall be locale sensitive.
ECMAScript	Specifies that the grammar recognized by the regular expression engine shall be
	that used by ECMAScript in ECMA-262, as modified in [28.13].
basic	Specifies that the grammar recognized by the regular expression engine shall be
	that used by basic regular expressions in POSIX, Base Definitions and Headers,
	Section 9, Regular Expressions.
extended	Specifies that the grammar recognized by the regular expression engine shall be
	that used by extended regular expressions in POSIX, Base Definitions and Head-
	ers, Section 9, Regular Expressions.
awk	Specifies that the grammar recognized by the regular expression engine shall be
	that used by the utility awk in POSIX.
grep	Specifies that the grammar recognized by the regular expression engine shall be
	that used by the utility grep in POSIX.
egrep	Specifies that the grammar recognized by the regular expression engine shall be
cgrep	that used by the utility grep when given the -E option in POSIX.

Table 129: regex_constants::match_flag_type effects when obtaining a match against a character container sequence [first,last).

Element	Effect(s) if set
match_not_bol	The first character in the sequence [first,last) shall be treated as though it is
	not at the beginning of a line, so the character ^ in the regular expression shall not
	match [first,first).
match_not_eol	The last character in the sequence [first,last) shall be treated as though it is
	not at the end of a line, so the character "\$" in the regular expression shall not
	match [[last,last).
match_not_bow	The expression "\b" shall not match the sub-sequence [first,first).
match_not_eow	The expression "\b" shall not match the sub-sequence [last,last).
match_any	If more than one match is possible then any match is an acceptable result.
match_not_null	The expression shall not match an empty sequence.
match_continuous	The expression shall only match a sub-sequence that begins at first.
match_prev_avail	first is a valid iterator position. When this flag is set the flags match_not_bol
	and match_not_bow shall be ignored by the regular expression algorithms 28.11
	and iterators 28.12.
format_default	When a regular expression match is to be replaced by a new string, the new string
	shall be constructed using the rules used by the ECMAScript replace function in
	ECMA-262, part 15.4.11 String.prototype.replace. In addition, during search and
	replace operations all non-overlapping occurrences of the regular expression shall
	be located and replaced, and sections of the input that did not match the expression
	shall be copied unchanged to the output string.
format_sed	When a regular expression match is to be replaced by a new string, the new string
	shall be constructed using the rules used by the sed utility in POSIX.
format_no_copy	During a search and replace operation, sections of the character container se-
	quence being searched that do not match the regular expression shall not be copied
	to the output string.
format_first_only	When specified during a search and replace operation, only the first occurrence of
	the regular expression shall be replaced.

28.5.3 Implementation defined error_type

[re.err]

```
namespace std {
  namespace regex_constants {
    typedef implementation defined error_type;

  static const error_type error_collate;
  static const error_type error_ctype;
  static const error_type error_escape;
  static const error_type error_backref;
  static const error_type error_brack;
  static const error_type error_paren;
  static const error_type error_paren;
  static const error_type error_brace;
  static const error_type error_badbrace;
```

```
static const error_type error_range;
    static const error_type error_space;
    static const error_type error_badrepeat;
    static const error_type error_complexity;
   static const error_type error_stack;
 }
}
```

The type error_type is an implementation defined enumeration type ([17.3.2.1.1]). Values of type error_type represent the error conditions described in table 130:

Table 130: error_type valu	ues in the C locale
----------------------------	---------------------

Value	Error condition
error_collate	The expression contained an invalid collating element name.
error_ctype	The expression contained an invalid character class name.
error_escape	The expression contained an invalid escaped character, or a trailing escape.
error_backref	The expression contained an invalid back reference.
error_brack	The expression contained mismatched [and].
error_paren	The expression contained mismatched (and).
error_brace	The expression contained mismatched { and }
error_badbrace	The expression contained an invalid range in a {} expression.
error_range	The expression contained an invalid character range, such as [b-a] in most encodings.
error_space	There was insufficient memory to convert the expression into a finite state machine.
error_badrepeat	One of *?+{ was not preceded by a valid regular expression.
error_complexity	The complexity of an attempted match against a regular expression exceeded a pre-set level.
error_stack	There was insufficient memory to determine whether the regular expression could match the specified character sequence.

28.6 Class regex_error

[re.badexp]

```
class regex_error : public std::runtime_error {
    explicit regex_error(regex_constants::error_type ecode);
    regex_constants::error_type code() const;
};
```

The class regex_error defines the type of objects thrown as exceptions to report errors from the regular expression library.

```
regex_error(regex_constants::error_type ecode);
```

- Effects: Constructs an object of class regex_error. 2
- Postcondition:: ecode == code() 3

```
regex_constants::error_type code() const;
```

Returns: The error code that was passed to the constructor.

28.7 Class template regex_traits

[re.traits]

```
namespace std {
  template <class charT>
  struct regex_traits {
  public:
     typedef charT
                                          char_type;
     typedef std::basic_string<char_type> string_type;
     typedef std::locale
                                          locale_type;
     typedef bitmask_type
                                          char_class_type;
     regex_traits();
     static std::size_t length(const char_type* p);
     charT translate(charT c) const;
     charT translate_nocase(charT c) const;
     template <class ForwardIterator>
       string_type transform(ForwardIterator first, ForwardIterator last) const;
     template <class ForwardIterator>
       string_type transform_primary(
        ForwardIterator first, ForwardIterator last) const;
     template <class ForwardIterator>
       string_type lookup_collatename(
         ForwardIterator first, ForwardIterator last) const;
     template <class ForwardIterator>
       char_class_type lookup_classname(
         ForwardIterator first, ForwardIterator last, bool icase = false) const;
     bool isctype(charT c, char_class_type f) const;
     int value(charT ch, int radix) const;
     locale_type imbue(locale_type 1);
     locale_type getloc()const;
 };
}
```

The specializations regex_traits<char> and regex_traits<wchar_t> shall be valid and shall satisfy the requirements for a regular expression traits class (28.2).

The type char_class_type is used to represent a character classification and is capable of holding an implementation specific set returned by lookup_classname.

```
static std::size_t length(const char_type* p);

Returns: char_traits<charT>::length(p);

charT translate(charT c) const;
```

```
Returns: (c).
4
    charT translate_nocase(charT c) const;
5
         Returns: use_facet<ctype<charT> >(getloc()).tolower(c).
    template <class ForwardIterator>
      string_type transform(ForwardIterator first, ForwardIterator last) const;
         Effects:
6
            string_type str(first, last);
            return use_facet<collate<charT> >(
              getloc()).transform(&*str.begin(), &*str.end());
    template <class ForwardIterator>
      string_type transform_primary(ForwardIterator first, ForwardIterator last) const;
         Effects: if typeid(use_facet<collate<charT> >) == typeid(collate_byname<charT>) and the form
         of the sort key returned by collate_byname<charT> ::transform(first, last) is known and can be con-
         verted into a primary sort key then returns that key, otherwise returns an empty string.
    template <class ForwardIterator>
      string_type lookup_collatename(ForwardIterator first, ForwardIterator last) const;
         Returns: a sequence of one or more characters that represents the collating element consisting of the character
8
         sequence designated by the iterator range [first,last). Returns an empty string if the character sequence is
         not a valid collating element.
    template <class ForwardIterator>
      char_class_type lookup_classname(
        ForwardIterator first, ForwardIterator last, bool icase = false}) const;
         Returns: an unspecified value that represents the character classification named by the character sequence desig-
9
         nated by the iterator range [first,last). If the parameter icase is true then the returned mask identifies the
         character classification without regard to the case of the characters being matched, otherwise it does honor the
         case of the characters being matched. 334) The value returned shall be independent of the case of the characters in
         the character sequence. If the name is not recognized then returns a value that compares equal to 0.
         Remarks: For regex_traits<char>, at least the names "d", "w", "s", "alnum", "alpha", "blank", "cntrl",
10
          "digit", "graph", "lower", "print", "punct", "space", "upper" and "xdigit" shall be recognized. For
         regex_traits<wchar_t>, at least the names L"d", L"w", L"s", L"alnum", L"alpha", L"blank", L"cntrl",
         L"digit", L"graph", L"lower", L"print", L"punct", L"space", L"upper" and L"xdigit" shall be recog-
         nized.
    bool isctype(charT c, char_class_type f) const;
         Effects: Determines if the character c is a member of the character classification represented by f.
11
```

12

Returns: Converts f into a value m of type std::ctype_base::mask in an unspecified manner, and returns true if use_facet<ctype<charT> >(getloc()).is(c, m) is true. Otherwise returns true if f bitwise or'ed

 $^{^{334)}}$ For example, if the parameter icase is true then [[:lower:]] is the same as [[:alpha:]].

with the result of calling lookup_classname with an iterator pair that designates the character sequence "w" is not equal to 0 and c == '_', or if f bitwise or'ed with the result of calling lookup_classname with an iterator pair that designates the character sequence "blank" is not equal to 0 and c is one of an implementation-defined subset of the characters for which isspace(c, getloc()) returns true, otherwise returns false.

```
int value(charT ch, int radix) const;
```

- 13 *Precondition:* The value of *radix* shall be 8, 10, or 16.
- 14 Returns: the value represented by the digit ch in base radix if the character ch is a valid digit in base radix; otherwise returns -1.

```
locale_type imbue(locale_type loc);
```

- 15 *Effects:* Imbues this with a copy of the locale loc. [*Note:* calling imbue with a different locale than the one currently in use invalidates all cached data held by *this. *end note*]
- Returns: if no locale has been previously imbued then a copy of the global locale in effect at the time of construction of *this, otherwise a copy of the last argument passed to imbue.

```
locale_type getloc()const;
```

18

Returns: if no locale has been imbued then a copy of the global locale in effect at the time of construction of *this, otherwise a copy of the last argument passed to imbue.

28.8 Class template basic_regex

[re.regex]

- For a char-like type charT, specializations of class template basic_regex represent regular expressions constructed from character sequences of charT characters. In the rest of 28.8, charT denotes a given char-like type. Storage for a regular expression is allocated and freed as necessary by the member functions of class basic_regex.
- Objects of type specialization of basic_regex are responsible for converting the sequence of charT objects to an internal representation. It is not specified what form this representation takes, nor how it is accessed by algorithms that operate on regular expressions. [Note: implementations will typically declare some function templates as friends of basic_regex to achieve this —end note]
- 3 The functions described in this clause report errors by throwing exceptions of type regex_error.

```
icase = regex_constants::icase;
static const regex_constants::syntax_option_type
 nosubs = regex_constants::nosubs;
static const regex_constants::syntax_option_type
 optimize = regex_constants::optimize;
static const regex_constants::syntax_option_type
 collate = regex_constants::collate;
static const regex_constants::syntax_option_type
 ECMAScript = regex_constants::ECMAScript;
static const regex_constants::syntax_option_type
 basic = regex_constants::basic;
static const regex_constants::syntax_option_type
 extended = regex_constants::extended;
static const regex_constants::syntax_option_type
 awk = regex_constants::awk;
static const regex_constants::syntax_option_type
 grep = regex_constants::grep;
static const regex_constants::syntax_option_type
 egrep = regex_constants::egrep;
// 28.8.2, construct/copy/destroy:
basic_regex();
explicit basic_regex(const charT* p,
 flag_type f = regex_constants::ECMAScript);
basic_regex(const charT* p, size_t len, flag_type f);
basic_regex(const basic_regex&);
template <class ST, class SA>
  explicit basic_regex(const basic_string<charT, ST, SA>& p,
                       flag_type f = regex_constants::ECMAScript);
template <class ForwardIterator>
 basic_regex(ForwardIterator first, ForwardIterator last,
              flag_type f = regex_constants::ECMAScript);
"basic_regex();
basic_regex& operator=(const basic_regex&);
basic_regex& operator=(const charT* ptr);
template <class ST, class SA>
 basic_regex& operator=(const basic_string<charT, ST, SA>& p);
// 28.8.3, assign:
basic_regex& assign(const basic_regex& that);
basic_regex& assign(const charT* ptr,
 flag_type f = regex_constants::ECMAScript);
basic_regex& assign(const charT* p, size_t len, flag_type f);
template <class string_traits, class A>
 basic_regex& assign(const basic_string<charT, string_traits, A>& s,
                      flag_type f = regex_constants::ECMAScript);
template <class InputIterator>
 basic_regex& assign(InputIterator first, InputIterator last,
```

1

2

3

```
flag_type f = regex_constants::ECMAScript);
          // 28.8.4, const operations:
          unsigned mark_count() const;
          flag_type flags() const;
          // 28.8.5, locale:
          locale_type imbue(locale_type loc);
          locale_type getloc() const;
          // 28.8.6, swap:
          void swap(basic_regex&);
       };
     }
                                                                                               [re.regex.const]
   28.8.1 basic_regex constants
     static const regex_constants::syntax_option_type
       icase = regex_constants::icase;
     static const regex_constants::syntax_option_type
       nosubs = regex_constants::nosubs;
     static const regex_constants::syntax_option_type
       optimize = regex_constants::optimize;
     static const regex_constants::syntax_option_type
       collate = regex_constants::collate;
     static const regex_constants::syntax_option_type
       ECMAScript = regex_constants::ECMAScript;
     static const regex_constants::syntax_option_type
       basic = regex_constants::basic;
     static const regex_constants::syntax_option_type
       extended = regex_constants::extended;
     static const regex_constants::syntax_option_type
       awk = regex_constants::awk;
     static const regex_constants::syntax_option_type
       grep = regex_constants::grep;
     static const regex_constants::syntax_option_type
       egrep = regex_constants::egrep;
1 The static constant members are provided as synonyms for the constants declared in namespace regex_constants.
   28.8.2 basic_regex constructors
                                                                                          [re.regex.construct]
   basic_regex();
        Effects: Constructs an object of class basic_regex that does not match any character sequence.
   basic_regex(const charT* p, flag_type f = regex_constants::ECMAScript);
        Requires: p shall not be a null pointer.
        Throws: regex_error if p is not a valid regular expression.
```

- Effects: Constructs an object of class basic_regex; the object's internal finite state machine is constructed from 4 the regular expression contained in the array of charT of length char_traits<charT>::length(p) whose first element is designated by p, and interpreted according to the flags f.
- Postconditions: flags() returns f. mark_count() returns the number of marked sub-expressions within the 5 expression.

```
basic_regex(const charT* p, size_t len, flag_type f);
```

- Requires: p shall not be a null pointer. 6
- 7 *Throws:* regex_error if *p* is not a valid regular expression.
- 8 Effects: Constructs an object of class basic_regex; the object's internal finite state machine is constructed from the regular expression contained in the sequence of characters [p,p+len), and interpreted according the flags specified in f.
- Postconditions: flags() returns f. mark_count() returns the number of marked sub-expressions within the 9 expression.

```
basic_regex(const basic_regex& e);
```

- Effects: Constructs an object of class basic_regex as a copy of the object e. 10
- Postconditions: flags() and mark_count() return e.flags() and e.mark_count(), respectively. 11

```
template <class ST, class SA>
  basic_regex(const basic_string<charT, ST, SA>& s,
              flag_type f = regex_constants::ECMAScript);
```

- Throws: regex_error if s is not a valid regular expression. 12
- 13 Effects: Constructs an object of class basic_regex; the object's internal finite state machine is constructed from the regular expression contained in the string s, and interpreted according to the flags specified in f.
- 14 Postconditions: flags() returns f. mark_count() returns the number of marked sub-expressions within the expression.

```
template <class ForwardIterator>
 basic_regex(ForwardIterator first, ForwardIterator last,
              flag_type f = regex_constants::ECMAScript);
```

- Throws: regex_error if the sequence [first,last) is not a valid regular expression. 15
- 16 Effects: Constructs an object of class basic_regex; the object's internal finite state machine is constructed from the regular expression contained in the sequence of characters [first,last), and interpreted according to the flags specified in f.
- Postconditions: flags() returns f. mark_count() returns the number of marked sub-expressions within the 17 expression.

```
basic_regex& operator=(const basic_regex& e);
```

18 *Effects:* Returns the result of assign(e).

```
basic_regex& operator=(const charT* ptr);
         Requires: ptr shall not be a null pointer.
19
         Effects: Returns the result of assign(ptr).
20
    template <class ST, class SA>
      basic_regex& operator=(const basic_string<charT, ST, SA>& p);
         Effects: Returns the result of assign(p).
21
                                                                                                [re.regex.assign]
    28.8.3 basic_regex assign
    basic_regex& assign(const basic_regex& that);
         Effects: Copies that into *this and returns *this.
1
         Postconditions: flags() and mark_count() return that.flags() and that.mark_count(), respectively.
2
    basic_regex& assign(const charT* ptr, flag_type f = regex_constants::ECMAScript);
         Returns: assign(string_type(ptr), f).
3
    basic_regex& assign(const charT* ptr, size_t len,
      flag_type f = regex_constants::ECMAScript);
         Returns: assign(string_type(ptr, len), f).
4
    template <class string_traits, class A>
      basic_regex& assign(const basic_string<charT, string_traits, A>& s,
                           flag_type f = regex_constants::ECMAScript);
         Throws: regex_error if s is not a valid regular expression.
5
         Returns: *this.
7
         Effects: Assigns the regular expression contained in the string s, interpreted according the flags specified in f. If
         an exception is thrown, *this is unchanged.
         Postconditions: If no exception is thrown, flags() returns f and mark_count() returns the number of marked
8
         sub-expressions within the expression.
    template <class InputIterator>
      basic_regex& assign(InputIterator first, InputIterator last,
                           flag_type f = regex_constants::ECMAScript);
         Requires: The type InputIterator shall satisfy the requirements for an Input Iterator (24.1.1).
9
         Returns: assign(string_type(first, last), f).
10
    28.8.4 basic_regex constant operations
                                                                                            [re.regex.operations]
    unsigned mark_count() const;
```

1 Effects: Returns the number of marked sub-expressions within the regular expression.

```
flag_type flags() const;
```

Effects: Returns a copy of the regular expression syntax flags that were passed to the object's constructor or to the last call to assign.

28.8.5 basic_regex locale

1

1

1

[re.regex.locale]

```
locale_type imbue(locale_type loc);
```

Effects: Returns the result of traits_inst.imbue(loc) where traits_inst is a (default initialized) instance of the template type argument traits stored within the object. After a call to imbue the basic_regex object does not match any character sequence.

```
locale_type getloc() const;
```

2 Effects: Returns the result of traits_inst.getloc() where traits_inst is a (default initialized) instance of the template parameter traits stored within the object.

28.8.6 basic_regex swap

[re.regex.swap]

```
void swap(basic_regex& e);
```

- Effects: Swaps the contents of the two regular expressions.
- Postcondition: *this contains the regular expression that was in e, e contains the regular expression that was in 2 *this.
- 3 Complexity: constant time.

28.8.7 basic_regex non-member functions

[re.regex.nonmemb]

28.8.7.1 basic_regex non-member swap

[re.regex.nmswap]

```
template <class charT, class traits>
 void swap(basic_regex<charT, traits>& lhs, basic_regex<charT, traits>& rhs);
     Effects: Calls lhs.swap(rhs).
```

28.9 Class template sub_match

[re.submatch]

Class template sub_match denotes the sequence of characters matched by a particular marked sub-expression.

```
namespace std {
 template <class BidirectionalIterator>
  class sub_match : public std::pair<BidirectionalIterator, BidirectionalIterator> {
     typedef typename iterator_traits<BidirectionalIterator>::
       value_type
                                                                 value_type;
```

```
typedef typename iterator_traits<BidirectionalIterator>::
            difference_type
                                                                    difference_type;
          typedef BidirectionalIterator
                                                                    iterator;
          bool matched;
          difference_type length() const;
          operator basic_string<value_type>() const;
          basic_string<value_type> str() const;
          int compare(const sub_match& s) const;
          int compare(const basic_string<value_type>& s) const;
          int compare(const value_type* s) const;
      };
    }
   28.9.1 sub_match members
                                                                                  [re.submatch.members]
   difference_type length();
        Returns: (matched? distance(first, second): 0).
1
   operator basic_string<value_type>()const;
        Returns: matched ? basic_string<value_type>(first, second) : basic_string<value_type>().
   basic_string<value_type> str()const;
        Returns: matched ? basic_string<value_type>(first, second) : basic_string<value_type>().
3
   int compare(const sub_match& s)const;
        Returns: str().compare(s.str()).
   int compare(const basic_string<value_type>& s)const;
        Returns: str().compare(s).
   int compare(const value_type* s)const;
        Returns: str().compare(s).
6
   28.9.2 sub_match non-member operators
                                                                                        [re.submatch.op]
   template <class BiIter>
    bool operator==(const sub_match<BiIter>& lhs, const sub_match<BiIter>& rhs);
        Returns: lhs.compare(rhs) == 0.
   template <class BiIter>
    bool operator!=(const sub_match<BiIter>& lhs, const sub_match<BiIter>& rhs);
        Returns: lhs.compare(rhs) != 0.
```

```
template <class BiIter>
     bool operator<(const sub_match<BiIter>& lhs, const sub_match<BiIter>& rhs);
         Returns: lhs.compare(rhs) < 0.
3
   template <class BiIter>
     bool operator<=(const sub_match<BiIter>& lhs, const sub_match<BiIter>& rhs);
         Returns: lhs.compare(rhs) <= 0.
   template <class BiIter>
     bool operator>=(const sub_match<BiIter>& lhs, const sub_match<BiIter>& rhs);
         Returns: lhs.compare(rhs) >= 0.
5
   template <class BiIter>
     bool operator>(const sub_match<BiIter>& lhs, const sub_match<BiIter>& rhs);
         Returns: lhs.compare(rhs) > 0.
   template <class BiIter, class ST, class SA>
     bool operator==(
       const basic_string<</pre>
         typename iterator_traits<BiIter>::value_type, ST, SA>& lhs,
       const sub_match<BiIter>& rhs);
7
         Returns: lhs == rhs.str().
   template <class BiIter, class ST, class SA>
     bool operator!=(
       const basic_string<</pre>
         typename iterator_traits<BiIter>::value_type, ST, SA>& lhs,
       const sub_match<BiIter>& rhs);
         Returns: lhs != rhs.str().
   template <class BiIter, class ST, class SA>
     bool operator<(
       const basic_string<</pre>
         typename iterator_traits<BiIter>::value_type, ST, SA>& lhs,
       const sub_match<BiIter>& rhs);
9
         Returns: lhs < rhs.str().
   template <class BiIter, class ST, class SA>
     bool operator>(
       const basic_string<</pre>
         typename iterator_traits<BiIter>::value_type, ST, SA>& lhs,
       const sub_match<BiIter>& rhs);
10
         Returns: lhs > rhs.str().
   template <class BiIter, class ST, class SA>
     bool operator>=(
```

```
const basic_string<</pre>
          typename iterator_traits<BiIter>::value_type, ST, SA>& lhs,
        const sub_match<BiIter>& rhs);
         Returns: lhs >= rhs.str().
11
    template <class BiIter, class ST, class SA>
      bool operator<=(</pre>
        const basic_string<</pre>
          typename iterator_traits<BiIter>::value_type, ST, SA>& lhs,
        const sub_match<BiIter>& rhs);
         Returns: lhs <= rhs.str().
12
    template <class BiIter, class ST, class SA>
      bool operator==(const sub_match<BiIter>& lhs,
                       const basic_string<</pre>
                         typename iterator_traits<BiIter>::value_type, ST, SA>& rhs);
         Returns: lhs.str() == rhs.
13
    template <class BiIter, class ST, class SA>
      bool operator!=(const sub_match<BiIter>& lhs,
                       const basic_string<</pre>
                         typename iterator_traits<BiIter>::value_type, ST, SA>& rhs);
14
         Returns: lhs.str() != rhs.
    template <class BiIter, class ST, class SA>
      bool operator<(const sub_match<BiIter>& lhs,
                     const basic_string<</pre>
                        typename iterator_traits<BiIter>::value_type, ST, SA>& rhs);
         Returns: lhs.str() < rhs.
15
    template <class BiIter, class ST, class SA>
      bool operator>(const sub_match<BiIter>& lhs,
                     const basic_string<</pre>
                        typename iterator_traits<BiIter>::value_type, ST, SA>& rhs);
         Returns: lhs.str() > rhs.
16
    template <class BiIter, class ST, class SA>
      bool operator>=(const sub_match<BiIter>& lhs,
                       const basic_string<</pre>
                         typename iterator_traits<BiIter>::value_type, ST, SA>& rhs);
17
         Returns: lhs.str() >= rhs.
    template <class BiIter, class ST, class SA>
      bool operator<=(const sub_match<BiIter>& lhs,
                       const basic_string<</pre>
                         typename iterator_traits<BiIter>::value_type, ST, SA>& rhs);
```

```
Returns: lhs.str() <= rhs.
18
   template <class BiIter>
     bool operator==(typename iterator_traits<BiIter>::value_type const* lhs,
                      const sub_match<BiIter>& rhs);
19
         Returns: lhs == rhs.str().
   template <class BiIter>
     bool operator!=(typename iterator_traits<BiIter>::value_type const* lhs,
                      const sub_match<BiIter>& rhs);
         Returns: lhs != rhs.str().
20
   template <class BiIter>
     bool operator<(typename iterator_traits<BiIter>::value_type const* lhs,
                     const sub_match<BiIter>& rhs);
         Returns: lhs < rhs.str().</pre>
21
   template <class BiIter>
      bool operator>(typename iterator_traits<BiIter>::value_type const* lhs,
                     const sub_match<BiIter>& rhs);
22
         Returns: lhs > rhs.str().
   template <class BiIter>
     bool operator>=(typename iterator_traits<BiIter>::value_type const* lhs,
                      const sub_match<BiIter>& rhs);
23
         Returns: lhs >= rhs.str().
   template <class BiIter>
      bool operator <= (typename iterator_traits <BiIter >:: value_type const* lhs,
                      const sub_match<BiIter>& rhs);
         Returns: lhs <= rhs.str().</pre>
24
   template <class BiIter>
     bool operator==(const sub_match<BiIter>& lhs,
                      typename iterator_traits<BiIter>::value_type const* rhs);
         Returns: lhs.str() == rhs.
25
   template <class BiIter>
     bool operator!=(const sub_match<BiIter>& lhs,
                      typename iterator_traits<BiIter>::value_type const* rhs);
         Returns: lhs.str() != rhs.
26
   template <class BiIter>
     bool operator<(const sub_match<BiIter>& lhs,
                     typename iterator_traits<BiIter>::value_type const* rhs);
2.7
         Returns: lhs.str() < rhs.
```

```
template <class BiIter>
     bool operator>(const sub_match<BiIter>& lhs,
                    typename iterator_traits<BiIter>::value_type const* rhs);
         Returns: lhs.str() > rhs.
28
   template <class BiIter>
     bool operator>=(const sub_match<BiIter>& lhs,
                     typename iterator_traits<BiIter>::value_type const* rhs);
29
         Returns: lhs.str() >= rhs.
   template <class BiIter>
     bool operator <= (const sub_match <BiIter > & lhs,
                      typename iterator_traits<BiIter>::value_type const* rhs);
         Returns: lhs.str() <= rhs.
30
   template <class BiIter>
     bool operator == (typename iterator_traits < BiIter >:: value_type const& lhs,
                      const sub_match<BiIter>& rhs);
         Returns: basic_string<typename iterator_traits<BiIter>::value_type>(1, lhs) == rhs.str().
31
   template <class BiIter>
     bool operator!=(typename iterator_traits<BiIter>::value_type const& lhs,
                     const sub_match<BiIter>& rhs);
         Returns: basic_string<typename iterator_traits<BiIter>::value_type>(1, lhs) != rhs.str().
32
   template <class BiIter>
     bool operator<(typename iterator_traits<BiIter>::value_type const& lhs,
                    const sub_match<BiIter>& rhs);
         Returns: basic_string<typename iterator_traits<BiIter>::value_type>(1, lhs) < rhs.str().
33
   template <class BiIter>
     bool operator>(typename iterator_traits<BiIter>::value_type const& lhs,
                    const sub_match<BiIter>& rhs);
         Returns: basic_string<typename iterator_traits<BiIter>::value_type>(1, lhs) > rhs.str().
34
   template <class BiIter>
     bool operator>=(typename iterator_traits<BiIter>::value_type const& lhs,
                     const sub_match<BiIter>& rhs);
35
         Returns: basic_string<typename iterator_traits<BiIter>::value_type>(1, lhs) >= rhs.str().
   template <class BiIter>
     bool operator<=(typename iterator_traits<BiIter>::value_type const& lhs,
                     const sub_match<BiIter>& rhs);
         Returns: basic_string<typename iterator_traits<BiIter>::value_type>(1, lhs) <= rhs.str().
36
   template <class BiIter>
```

```
bool operator == (const sub_match < BiIter > & lhs,
                      typename iterator_traits<BiIter>::value_type const& rhs);
37
         Returns: lhs.str() == basic_string<typename iterator_traits<BiIter>::value_type>(1, rhs).
   template <class BiIter>
     bool operator!=(const sub_match<BiIter>& lhs,
                     typename iterator_traits<BiIter>::value_type const& rhs);
38
         Returns: lhs.str() != basic_string<typename iterator_traits<BiIter>::value_type>(1, rhs).
   template <class BiIter>
     bool operator < (const sub_match < BiIter > & lhs,
                    typename iterator_traits<BiIter>::value_type const& rhs);
39
         Returns: lhs.str() < basic_string<typename iterator_traits<BiIter>::value_type>(1, rhs).
   template <class BiIter>
     bool operator>(const sub_match<BiIter>& lhs,
                    typename iterator_traits<BiIter>::value_type const& rhs);
40
         Returns: lhs.str() > basic_string<typename iterator_traits<BiIter>::value_type>(1, rhs).
   template <class BiIter>
     bool operator>=(const sub_match<BiIter>& lhs,
                      typename iterator_traits<BiIter>::value_type const& rhs);
41
         Returns: lhs.str() >= basic_string<typename iterator_traits<BiIter>::value_type>(1, rhs).
   template <class BiIter>
     bool operator <= (const sub_match < BiIter > & lhs,
                      typename iterator_traits<BiIter>::value_type const& rhs);
42
         Returns: lhs.str() <= basic_string<typename iterator_traits<BiIter>::value_type>(1, rhs).
   template <class charT, class ST, class BiIter>
     basic_ostream<charT, ST>&
      operator<<(basic_ostream<charT, ST>& os, const sub_match<BiIter>& m);
         Returns: (os << m.str()).</pre>
43
```

28.10 Class template match_results

[re.results]

- Class template match_results denotes a collection of character sequences representing the result of a regular expression match. Storage for the collection is allocated and freed as necessary by the member functions of class template match_results.
- The class template match_results shall satisfy the requirements of a sequence container, as specified in [23.1.1], except that only operations defined for const-qualified sequence containers are supported.
- The sub_match object stored at index 0 represents sub-expression 0, i.e. the whole match. In this case the sub_match member matched is always true. The sub_match object stored at index n denotes what matched the marked sub-expression n within the matched expression. If the sub-expression n participated in a regular expression match then

the sub_match member matched evaluates to true, and members first and second denote the range of characters [first,second) which formed that match. Otherwise matched is false, and members first and second point to the end of the sequence that was searched. [Note: The sub_match objects representing different sub-expressions that did not participate in a regular expression match need not be distinct. —end note]

```
namespace std {
 template <class BidirectionalIterator,
            class Allocator = allocator<sub_match<BidirectionalIterator> >
 class match_results {
 public:
     typedef sub_match<BidirectionalIterator>
                                                                  value_type;
     typedef typename Allocator::const_reference
                                                                  const_reference;
     typedef const_reference
                                                                  reference;
     typedef implementation defined
                                                                  const_iterator;
     typedef const_iterator
                                                                  iterator;
     typedef typename iterator_traits<BidirectionalIterator>::
      difference_type
                                                                  difference_type;
     typedef typename Allocator::size_type
                                                                  size_type;
     typedef Allocator
                                                                  allocator_type;
     typedef typename iterator_traits<BidirectionalIterator>::
       value_type
                                                                  char_type;
                                                                  string_type;
     typedef basic_string<char_type>
     // 28.10.1, construct/copy/destroy:
     explicit match_results(const Allocator& a = Allocator());
     match_results(const match_results& m);
     match_results& operator=(const match_results& m);
     ~match_results();
     // 28.10.2, size:
     size_type size() const;
     size_type max_size() const;
     bool empty() const;
     // 28.10.3 element access:
     difference_type length(size_type sub = 0) const;
     difference_type position(size_type sub = 0) const;
     string_type str(size_type sub = 0) const;
     const_reference operator[](size_type n) const;
     const_reference prefix() const;
     const_reference suffix() const;
     const_iterator begin() const;
     const_iterator end() const;
     const_iterator cbegin() const;
     const_iterator cend() const;
     // 28.10.4, format:
     template <class OutputIter>
       OutputIter
```

```
format(OutputIter out,
              const string_type& fmt,
              regex_constants::match_flag_type flags =
                regex_constants::format_default) const;
     string_type
     format(const string_type& fmt,
            regex_constants::match_flag_type flags =
              regex_constants::format_default) const;
     // 28.10.5, allocator:
     allocator_type get_allocator() const;
     // 28.10.6, swap:
     void swap(match_results& that);
  };
}
```

28.10.1 match_results constructors

2

3

4

[re.results.const]

In all match_results constructors, a copy of the Allocator argument shall be used for any memory allocation performed by the constructor or member functions during the lifetime of the object.

```
match_results(const Allocator& a = Allocator());
     Effects: Constructs an object of class match_results.
     Postconditions: size() returns 0. str() returns basic_string<char_type>().
match_results(const match_results& m);
     Effects: Constructs an object of class match_results, as a copy of m.
match_results& operator=(const match_results& m);
```

Effects: Assigns m to *this. The postconditions of this function are indicated in Table 131 5

Element	Value
size()	m.size()
str(n)	m.str(n) for all integers n < m.size()
<pre>prefix()</pre>	m.prefix()
suffix()	m.suffix()
(*this)[n]	m[n] for all integers n < m.size()
length(n)	<pre>m.length(n) for all integers n < m.size()</pre>
position(n)	<pre>m.position(n) for all integers n < m.size()</pre>

Table 131: match_results assignment operator effects

28.10.2 match_results size

[re.results.size]

```
size_type size() const;
         Returns: One plus the number of marked sub-expressions in the regular expression that was matched if *this
1
         represents the result of a successful match. Otherwise returns 0. [Note: The state of a match_results object
         can be modified only by passing that object to regex_match or regex_search. Sections 28.11.2 and 28.11.3
         specify the effects of those algorithms on their match_results arguments. — end note]
   size_type max_size()const;
         Returns: The maximum number of sub_match elements that can be stored in *this.
2
   bool empty()const;
         Returns: size() == 0.
3
   28.10.3 match_results element access
                                                                                                   [re.results.acc]
   difference_type length(size_type sub = 0)const;
         Returns: (*this)[sub].length().
   difference_type position(size_type sub = 0)const;
         Returns: The distance from the start of the target sequence to (*this) [sub] .first.
2
   string_type str(size_type sub = 0)const;
         Returns: string_type((*this)[sub]).
3
   const_reference operator[](size_type n) const;
4
         Returns: A reference to the sub_match object representing the character sequence that matched marked sub-
         expression n. If n == 0 then returns a reference to a sub_match object representing the character sequence
         that matched the whole regular expression. If n >= size() then returns a sub_match object representing an
         unmatched sub-expression.
   const_reference prefix()const;
         Returns: A reference to the sub_match object representing the character sequence from the start of the string
5
         being matched/searched to the start of the match found.
   const_reference suffix()const;
         Returns: A reference to the sub_match object representing the character sequence from the end of the match
6
         found to the end of the string being matched/searched.
   const_iterator begin()const;
   const_iterator cbegin()const;
         Returns: A starting iterator that enumerates over all the sub-expressions stored in *this.
7
   const_iterator end()const;
   const_iterator cend()const;
```

8 Returns: A terminating iterator that enumerates over all the sub-expressions stored in *this.

28.10.4 match_results formatting

[re.results.form]

```
template <class OutputIter>
  OutputIter format(OutputIter out,
                    const string_type& fmt,
                    regex_constants::match_flag_type flags =
                      regex_constants::format_default) const;
```

- *Requires:* The type OutputIter shall satisfy the requirements for an Output Iterator (24.1.2). 1
- Effects: Copies the character sequence [fmt.begin(),fmt.end()) to OutputIter out. Replaces each format 2 specifier or escape sequence in fmt with either the character(s) it represents or the sequence of characters within *this to which it refers. The bitmasks specified in flags determines what format specifiers and escape sequences are recognized.
- 3 Returns: out.

1

```
string_type format(const string_type& fmt,
                   regex_constants::match_flag_type flags =
                     regex_constants::format_default) const;
```

4 Effects: Returns a copy of the string fmt. Replaces each format specifier or escape sequence in fmt with either the character(s) it represents or the sequence of characters within *this to which it refers. The bitmasks specified in flags determines what format specifiers and escape sequences are recognized.

28.10.5 match_results allocator

[re.results.all]

```
allocator_type get_allocator() const;
```

Effects: Returns a copy of the Allocator that was passed to the object's constructor.

28.10.6 match_results swap

[re.results.swap]

```
void swap(match_results& that);
```

- *Effects:* Swaps the contents of the two sequences. 1
- Postcondition: *this contains the sequence of matched sub-expressions that were in that, that contains the 2 sequence of matched sub-expressions that were in *this.
- 3 Complexity: constant time.

```
template <class BidirectionalIterator, class Allocator>
  void swap(match_results<BidirectionalIterator, Allocator>& m1,
           match_results<BidirectionalIterator, Allocator>& m2);
```

4 Effects: m1.swap(m2).

28.10.7 match-results non-member functions

[re.results.nonmember]

28.11 Regular expression algorithms

[re.alg]

28.11.1 exceptions

1

2

[re.except]

The algorithms described in this subclause may throw an exception of type regex_error. If such an exception e is thrown, e.code() shall return either regex_constants::error_complexity or regex_constants::error_stack.

28.11.2 regex_match [re.alg.match]

- 1 Requires: The type BidirectionalIterator shall satisfy the requirements of a Bidirectional Iterator ([24.1.4]).
- 2 Effects: Determines whether there is a match between the regular expression e, and all of the character sequence [first,last). The parameter flags is used to control how the expression is matched against the character sequence. Returns true if such a match exists, false otherwise.
- Postconditions: If the function returns false, then the effect on parameter m is unspecified except that m.size() returns 0 and m.empty() returns true. Otherwise the effects on parameter m are given in table 132.

Element	Value
m.size()	1 + e.mark_count()
m.empty()	false
m.prefix().first	first
m.prefix().second	first
m.prefix().matched	false
m.suffix().first	last

Table 132: Effects of regex_match algorithm

6

m.suffix().second	last
m.suffix().matched	false
m[0].first	first
m[0].second	last
m[0].matched	true if a full match was found.
m[n].first	For all integers n < m.size(), the start of the sequence that
	matched sub-expression n. Alternatively, if sub-expression n
	did not participate in the match, then last.
m[n].second	For all integers n < m.size(), the end of the sequence that
	matched sub-expression n. Alternatively, if sub-expression n
	did not participate in the match, then last.
m[n].matched	For all integers n < m.size(), true if sub-expression n par-
	ticipated in the match, false otherwise.

```
bool regex_match(BidirectionalIterator first, BidirectionalIterator last,
                   const basic_regex<charT, traits>& e,
                   regex_constants::match_flag_type flags =
                     regex_constants::match_default);
     Effects: Behaves "as if" by constructing an instance of match_results<BidirectionalIterator> what, and
     then returning the result of regex_match(first, last, what, e, flags).
template <class charT, class Allocator, class traits>
 bool regex_match(const charT* str,
                   match_results<const charT*, Allocator>& m,
                   const basic_regex<charT, traits>& e,
                   regex_constants::match_flag_type flags =
                     regex_constants::match_default);
     Returns: regex_match(str, str + char_traits<charT>::length(str), m, e, flags).
template <class ST, class SA, class Allocator, class charT, class traits>
 bool regex_match(const basic_string<charT, ST, SA>& s,
                   match_results<
                     typename basic_string<charT, ST, SA>::const_iterator,
                     Allocator>& m,
                   const basic_regex<charT, traits>& e,
                   regex_constants::match_flag_type flags =
                     regex_constants::match_default);
     Returns: regex_match(s.begin(), s.end(), m, e, flags).
template <class charT, class traits>
 bool regex_match(const charT* str,
```

const basic_regex<charT, traits>& e, regex_constants::match_flag_type flags = regex_constants::match_default);

template <class BidirectionalIterator, class charT, class traits>

1 Requires: Type BidirectionalIterator shall satisfy the requirements of a Bidirectional Iterator (24.1.4).

regex_constants::match_flag_type flags =
 regex_constants::match_default);

- 2 *Effects:* Determines whether there is some sub-sequence within [first,last) that matches the regular expression e. The parameter flags is used to control how the expression is matched against the character sequence. Returns true if such a sequence exists, false otherwise.
- Postconditions: If the function returns false, then the effect on parameter m is unspecified except that m.size() returns 0 and m.empty() returns true. Otherwise the effects on parameter m are given in table 133.

Element	Value
m.size()	1 + e.mark_count()
m.empty()	false
m.prefix().first	first
m.prefix().second	m[0].first
m.prefix().matched	<pre>m.prefix().first != m.prefix().second</pre>
m.suffix().first	m[0].second
m.suffix().second	last
m.suffix().matched	<pre>m.suffix().first != m.suffix().second</pre>
m[0].first	The start of the sequence of characters that matched the regular
	expression
m[0].second	The end of the sequence of characters that matched the regular
	expression
m[0].matched	true if a match was found, and false otherwise.
m[n].first	For all integers $n < m.size()$, the start of the sequence that
	matched sub-expression n. Alternatively, if sub-expression n
	did not participate in the match, then last.

Table 133: Effects of regex_search algorithm

```
For all integers n < m.size(), the end of the sequence that
m[n].second
                         matched sub-expression n. Alternatively, if sub-expression n
                         did not participate in the match, then last.
m[n].matched
                         For all integers n < m.size(), true if sub-expression n par-
                         ticipated in the match, false otherwise.
```

```
template <class charT, class Allocator, class traits>
   bool regex_search(const charT* str, match_results<const charT*, Allocator>& m,
                     const basic_regex<charT, traits>& e,
                     regex_constants::match_flag_type flags =
                       regex_constants::match_default);
        Returns: The result of regex_search(str, str + char_traits<charT>::length(str), m, e, flags).
   template <class ST, class SA, class Allocator, class charT, class traits>
     bool regex_search(const basic_string<charT, ST, SA>& s,
                       match_results<
                         typename basic_string<charT, ST, SA>::const_iterator,
                         Allocator>& m,
                       const basic_regex<charT, traits>& e,
                       regex_constants::match_flag_type flags =
                         regex_constants::match_default);
        Returns: The result of regex_search(s.begin(), s.end(), m, e, flags).
5
   template <class BidirectionalIterator, class charT, class traits>
     bool regex_search(BidirectionalIterator first, BidirectionalIterator last,
                       const basic_regex<charT, traits>& e,
                       regex_constants::match_flag_type flags =
                         regex_constants::match_default);
        Effects: Behaves "as if" by constructing an object what of type match_results<BidirectionalIterator>
6
        and then returning the result of regex_search(first, last, what, e, flags).
   template <class charT, class traits>
     bool regex_search(const charT* str,
                       const basic_regex<charT, traits>& e,
                       regex_constants::match_flag_type flags =
                         regex_constants::match_default);
        Returns: regex_search(str, str + char_traits<charT>::length(str), e, flags)
   template <class ST, class SA, class charT, class traits>
     bool regex_search(const basic_string<charT, ST, SA>& s,
                       const basic_regex<charT, traits>& e,
                       regex_constants::match_flag_type flags =
                         regex_constants::match_default);
        Returns: regex_search(s.begin(), s.end(), e, flags).
8
```

28.11.4 regex_replace

[re.alg.replace]

Effects: Constructs a regex_iterator object i as if by regex_iterator <BidirectionalIterator, charT, traits> i(first, last, e, flags), and uses i to enumerate through all of the matches m of type match_results <BidirectionalIterator> that occur within the sequence [first,last). If no such matches are found and !(flags & regex_constants ::format_no_copy) then calls std::copy(first, last, out). If any matches are found then, for each such match, if !(flags & regex_constants::format_no_copy) calls std ::copy(m.prefix().first, m.prefix().second, out), and then calls m.format(out, fmt, flags). Finally, if such a match is found and !(flags & regex_constants ::format_no_copy), calls std::copy(last_m.suffix().first, last_m.suffix().second, out) where last_m is a copy of the last match found. If flags & regex_constants::format_first_only is non-zero then only the first match found is replaced.

2 Returns: out.

3

Effects: Constructs an empty string result of type basic_string<charT>, calls regex_replace(back_inserter(result), s.begin(), s.end(), e, fmt, flags), and then returns result.

28.12 Regular expression Iterators

[re.iter]

28.12.1 Class template regex_iterator

[re.regiter]

The class template regex_iterator is an iterator adaptor. It represents a new view of an existing iterator sequence, by enumerating all the occurrences of a regular expression within that sequence. A regex_iterator uses regex_- search to find successive regular expression matches within the sequence from which it was constructed. After the iterator is constructed, and every time operator++ is used, the iterator finds and stores a value of match_- results<BidirectionalIterator>. If the end of the sequence is reached (regex_search returns false), the iterator becomes equal to the end-of-sequence iterator value. The default constructor constructs an end-of-sequence iterator object, which is the only legitimate iterator to be used for the end condition. The result of operator* on an end-of-sequence iterator is not defined. For any other iterator value a const match_results<BidirectionalIterator>& is returned. The result of operator-> on an end-of-sequence iterator is not defined. For any other iterator value a const

match_results<BidirectionalIterator>* is returned. It is impossible to store things into regex_iterators. Two end-of-sequence iterators are always equal. An end-of-sequence iterator is not equal to a non-end-of-sequence iterator. Two non-end-of-sequence iterators are equal when they are constructed from the same arguments.

```
namespace std {
  template <class BidirectionalIterator,
            class charT = typename iterator_traits<</pre>
              BidirectionalIterator>::value_type,
              class traits = regex_traits<charT> >
  class regex_iterator {
 public:
     typedef basic_regex<charT, traits>
                                                   regex_type;
     typedef match_results<BidirectionalIterator> value_type;
     typedef std::ptrdiff_t
                                                   difference_type;
     typedef const value_type*
                                                   pointer;
     typedef const value_type&
                                                   reference;
     typedef std::forward_iterator_tag
                                                   iterator_category;
     regex_iterator();
     regex_iterator(BidirectionalIterator a, BidirectionalIterator b,
                    const regex_type& re,
                    regex_constants::match_flag_type m =
                      regex_constants::match_default);
     regex_iterator(const regex_iterator&);
     regex_iterator& operator=(const regex_iterator&);
     bool operator==(const regex_iterator&) const;
     bool operator!=(const regex_iterator&) const;
     const value_type& operator*() const;
     const value_type* operator->() const;
     regex_iterator& operator++();
     regex_iterator operator++(int);
 private:
     // these members are shown for exposition only:
     {\tt BidirectionalIterator}
                                           begin;
     BidirectionalIterator
                                           end;
     const regex_type*
                                           pregex;
     regex_constants::match_flag_type
                                           flags;
     match_results<BidirectionalIterator> match;
 };
}
```

2 A regex_iterator object that is not an end-of-sequence iterator holds a zero-length match if match [0] .matched == true and match[0].first == match[0].second. [Note: for example, this can occur when the part of the regular expression that matched consists only of an assertion (such as '^', '\\$', '\B'). —end note]

28.12.1.1 regex_iterator constructors

[re.regiter.cnstr]

```
regex_iterator();
```

Effects: Constructs an end-of-sequence iterator.

Effects: Initializes begin and end to a and b, respectively, sets pregex to &re, sets flags to m, then calls regex_search(begin, end, match, *pregex, flags). If this call returns false the constructor sets *this to the end-of-sequence iterator.

28.12.1.2 regex_iterator comparisons

[re.regiter.comp]

bool operator==(const regex_iterator& right) const;

Returns: true if *this and right are both end-of-sequence iterators or if begin == right.begin, end == right.end, pregex == right.pregex, flags == right.flags, and match[0] == right.match[0], otherwise false.

bool operator!=(const regex_iterator& right) const;

2 Returns: !(*this == right).

28.12.1.3 regex_iterator dereference

[re.regiter.deref]

const value_type& operator*() const;

1 Returns: match.

2

const value_type* operator->() const;

2 Returns: &match.

28.12.1.4 regex_iterator increment

[re.regiter.incr]

regex_iterator& operator++();

- 1 Effects: Constructs a local variable start of type BidirectionalIterator and initializes it with the value of match[0].second.
- If the iterator holds a zero-length match and start == end the operator sets *this to the end-of-sequence iterator and returns *this.
- Otherwise, if the iterator holds a zero-length match the operator calls regex_search(start, end, match, *pregex, flags | regex_constants::match_not_null | regex_constants::match_continuous). If the call returns true the operator returns *this. Otherwise the operator increments start and continues as if the most recent match was not a zero-length match.
- If the most recent match was not a zero-length match, the operator sets flags to flags | regex_constants ::match_prev_avail and calls regex_search(start, end, match, *pregex, flags). If the call returns false the iterator sets *this to the end-of-sequence iterator. The iterator then returns *this.

- 5 In all cases in which the call to regex_search returns true, match.prefix().first shall be equal to the previous value of match [0]. second, and for each index i in the half-open range [0, match.size()) for which match[i].matched is true, match[i].position() shall return distance(begin, match[i].first).
- [Note: this means that match[i].position() gives the offset from the beginning of the target sequence, which 6 is often not the same as the offset from the sequence passed in the call to regex_search. — end note
- It is unspecified how the implementation makes these adjustments. 7
- 8 [Note: this means that a compiler may call an implementation-specific search function, in which case a userdefined specialization of regex_search will not be called. — end note]

```
regex_iterator operator++(int);
9
        Effects:
           regex_iterator tmp = *this;
           ++(*this);
           return tmp;
```

Class template regex_token_iterator

[re.tokiter]

- The class template regex_token_iterator is an iterator adaptor; that is to say it represents a new view of an existing iterator sequence, by enumerating all the occurrences of a regular expression within that sequence, and presenting one or more sub-expressions for each match found. Each position enumerated by the iterator is a sub_match class template instance that represents what matched a particular sub-expression within the regular expression.
- 2 When class regex_token_iterator is used to enumerate a single sub-expression with index -1 the iterator performs field splitting: that is to say it enumerates one sub-expression for each section of the character container sequence that does not match the regular expression specified.
- 3 After it is constructed, the iterator finds and stores a value match_results<BidirectionalIterator> position and sets the internal count N to zero. It also maintains a sequence subs which contains a list of the sub-expressions which will be enumerated. Every time operator++ is used the count N is incremented; if N exceeds or equals subs.size(), then the iterator increments member position and sets count N to zero.
- If the end of sequence is reached (position is equal to the end of sequence iterator), the iterator becomes equal to the end-of-sequence iterator value, unless the sub-expression being enumerated has index -1, in which case the iterator enumerates one last sub-expression that contains all the characters from the end of the last regular expression match to the end of the input sequence being enumerated, provided that this would not be an empty sub-expression.
- The default constructor constructs an end-of-sequence iterator object, which is the only legitimate iterator to be used for the end condition. The result of operator* on an end-of-sequence iterator is not defined. For any other iterator value a const sub_match<BidirectionalIterator>& is returned. The result of operator-> on an end-of-sequence iterator is not defined. For any other iterator value a const sub_match<BidirectionalIterator>* is returned.
- It is impossible to store things into regex_iterators. Two end-of-sequence iterators are always equal. An end-ofsequence iterator is not equal to a non-end-of-sequence iterator. Two non-end-of-sequence iterators are equal when they are constructed from the same arguments.

```
namespace std {
 template <class BidirectionalIterator,
            class charT = typename iterator_traits<</pre>
              BidirectionalIterator>::value_type,
              class traits = regex_traits<charT> >
 class regex_token_iterator {
 public:
     typedef basic_regex<charT, traits>
                                              regex_type;
     typedef sub_match<BidirectionalIterator> value_type;
     typedef std::ptrdiff_t
                                              difference_type;
     typedef const value_type*
                                              pointer;
     typedef const value_type&
                                              reference:
     typedef std::forward_iterator_tag
                                              iterator_category;
     regex_token_iterator();
     regex_token_iterator(BidirectionalIterator a, BidirectionalIterator b,
                          const regex_type& re,
                          int submatch = 0,
                          regex_constants::match_flag_type m =
                            regex_constants::match_default);
     regex_token_iterator(BidirectionalIterator a, BidirectionalIterator b,
                          const regex_type& re,
                          const std::vector<int>& submatches,
                          regex_constants::match_flag_type m =
                            regex_constants::match_default);
     template <std::size_t N>
       regex_token_iterator(BidirectionalIterator a, BidirectionalIterator b,
                            const regex_type& re,
                            const int (&submatches)[N],
                            regex_constants::match_flag_type m =
                              regex_constants::match_default);
     regex_token_iterator(const regex_token_iterator&);
     regex_token_iterator& operator=(const regex_token_iterator&);
     bool operator==(const regex_token_iterator&) const;
     bool operator!=(const regex_token_iterator&) const;
     const value_type& operator*() const;
     const value_type* operator->() const;
     regex_token_iterator& operator++();
     regex_token_iterator operator++(int);
 private: // data members for exposition only:
     typedef regex_iterator<BidirectionalIterator, charT, traits> position_iterator;
     position_iterator position;
     const value_type *result;
     value_type suffix;
     std::size_t N;
    std::vector<int> subs;
 };
}
```

7 A suffix iterator is a regex_token_iterator object that points to a final sequence of characters at the end of the target

sequence. In a suffix iterator the member result holds a pointer to the data member suffix, the value of the member suffix.match is true, suffix.first points to the beginning of the final sequence, and suffix.second points to the end of the final sequence.

- 8 [Note: for a suffix iterator, data member suffix.first is the same as the end of the last match found, and suffix . second is the same as the end of the target sequence - end note]
- 9 The current match is (*position).prefix() if subs[N] == -1, or (*position)[subs[N]] for any other value of subs[N].

```
28.12.2.1 regex_token_iterator constructors
```

[re.tokiter.cnstr]

```
regex_token_iterator();
```

Effects: Constructs the end-of-sequence iterator.

```
regex_token_iterator(BidirectionalIterator a, BidirectionalIterator b,
                     const regex_type& re,
                     int submatch = 0,
                     regex_constants::match_flag_type m =
                       regex_constants::match_default);
regex_token_iterator(BidirectionalIterator a, BidirectionalIterator b,
                     const regex_type& re,
                     const std::vector<int>& submatches,
                     regex_constants::match_flag_type m =
                       regex_constants::match_default);
template <std::size_t N>
 regex_token_iterator(BidirectionalIterator a, BidirectionalIterator b,
                       const regex_type& re,
                       const int (&submatches)[N],
                       regex_constants::match_flag_type m =
                         regex_constants::match_default);
```

- 2 *Requires:* Each of the initialization values of submatches shall be ≥ -1 .
- Effects: The first constructor initializes the member subs to hold the single value submatch. The second con-3 structor initializes the member subs to hold a copy of the argument submatches. The third constructor initializes the member subs to hold a copy of the sequence of integer values pointed to by the iterator range [&submatches, &submatches + N).
- Each constructor then sets N to 0, and position to position_iterator(a, b, re, m). If position is not an end-of-sequence iterator the constructor sets result to the address of the current match. Otherwise if any of the values stored in subs is equal to -1 the constructor sets *this to a suffix iterator that points to the range [a,b), otherwise the constructor sets *this to an end-of-sequence iterator.

28.12.2.2 regex_token_iterator comparisons

[re.tokiter.comp]

```
bool operator==(const regex_token_iterator& right) const;
```

Returns: true if *this and right are both end-of-sequence iterators, or if *this and right are both suffix iterators and suffix == right.suffix; otherwise returns false if *this or right is an end-of-sequence iterator or a suffix iterator. Otherwise returns true if position == right.position, N == right.N, and subs == right.subs. Otherwise returns false.

```
bool operator!=(const regex_token_iterator& right) const;
```

2 Returns: !(*this == right).

1

2

28.12.2.3 regex_token_iterator dereference

[re.tokiter.deref]

```
const value_type& operator*() const;
    Returns: *result.

const value_type* operator->() const;
```

Returns: result.

28.12.2.4 regex_token_iterator increment

[re.tokiter.incr]

regex_token_iterator& operator++();

- 1 Effects: Constructs a local variable prev of type position_iterator, initialized with the value of position.
- If *this is a suffix iterator, sets *this to an end-of-sequence iterator.
- Otherwise, if N + 1 < subs.size(), increments N and sets result to the address of the current match.
- 4 Otherwise, sets N to 0 and increments position. If position is not an end-of-sequence iterator the operator sets result to the address of the current match.
- Otherwise, if any of the values stored in subs is equal to -1 and prev->suffix().length() is not 0 the operator sets *this to a suffix iterator that points to the range [prev->suffix().first,prev->suffix().second).
- 6 Otherwise, sets *this to an end-of-sequence iterator.

```
Returns: *this
```

```
regex_token_iterator& operator++(int);
```

- 7 Effects: Constructs a copy tmp of *this, then calls ++(*this).
- 8 Returns: tmp.

28.13 Modified ECMAScript regular expression grammar

[re.grammar]

- The regular expression grammar recognized by basic_regex objects constructed with the ECMAScript flag is that specified by ECMA-262, except as specified below.
- 2 Objects of type specialization of basic_regex store within themselves a default-constructed instance of their traits template parameter, henceforth referred to as traits_inst. This traits_inst object is used to support localization

of the regular expression; basic_regex object member functions shall not call any locale dependent C or C++ API, including the formatted string input functions. Instead they shall call the appropriate traits member function to achieve the required effect.

3 The following productions within the ECMAScript grammar are modified as follows:

```
CharacterClass ::
  [ [lookahead ∉ {^}] ClassRanges ]
  [ ^ ClassRanges ]
ClassAtom ::
 ClassAtomNoDash
 ClassAtomExClass
 ClassAtomCollatingElement
 ClassAtomEquivalence
```

4 The following new productions are then added:

```
ClassAtomExClass ::
  [: ClassName :]
ClassAtomCollatingElement ::
  [. ClassName .]
ClassAtomEquivalence ::
  [= ClassName =]
ClassName ::
 ClassNameCharacter
 ClassNameCharacter ClassName
ClassNameCharacter ::
 SourceCharacter but not one of "." "=" ":"
```

- 5 The productions ClassAtomExclass, ClassAtomCollatingElement and ClassAtomEquivalence provide functionality equivalent to that of the same features in regular expressions in POSIX.
- 6 The regular expression grammar may be modified by any regex_constants::syntax_option_type flags specified when constructing an object of type specialization of basic_regex according to the rules in table 128.
- 7 A ClassName production, when used in ClassAtomExClass, is not valid if traits_inst.lookup_classname returns zero for that name. The names recognized as valid ClassNames are determined by the type of the traits class, but at least the following names shall be recognized: alnum, alpha, blank, cntrl, digit, graph, lower, print, punct, space, upper, xdigit, d, s, w. In addition the following expressions shall be equivalent:

```
\d and [[:digit:]]
\D and [^[:digit:]]
\s and [[:space:]]
```

```
\S and [^[:space:]]
\w and [_[:alnum:]]
\W and [^_[:alnum:]]
```

- 8 A ClassName production when used in a ClassAtomCollatingElement production is not valid if the value returned by traits_inst.lookup_collatename for that name is an empty string.
- 9 The results from multiple calls to traits_inst.lookup_classname can be bitwise OR'ed together and subsequently passed to traist_inst.isctype.
- A ClassName production when used in a ClassAtomEquivalence production is not valid if the value returned by traits_inst.lookup_collatename for that name is an empty string or if the value returned by traits_inst .transform_primary for the result of the call to traits_inst.lookup_collatename is an empty string.
- When the sequence of characters being transformed to a finite state machine contains an invalid class name the translator shall throw an exception object of type regex_error.
- 12 If the CV of a UnicodeEscapeSequence is greater than the largest value that can be held in an object of type charT the translator shall throw an exception object of type regex_error. [Note: this means that values of the form "uxxxx" that do not fit in a character are invalid. —end note]
- Where the regular expression grammar requires the conversion of a sequence of characters to an integral value, this is accomplished by calling traits_inst.value.
- The behavior of the internal finite state machine representation when used to match a sequence of characters is as described in ECMA-262. The behavior is modified according to any match_flag_type flags 28.5.2 specified when using the regular expression object in one of the regular expression algorithms 28.11. The behavior is also localized by interaction with the traits class template parameter as follows:
 - During matching of a regular expression finite state machine against a sequence of characters, two characters c and d are compared using the following rules:
 - 1. if (flags() & regex_constants::icase) the two characters are equal if traits_inst.translate_nocase(c) == traits_inst.translate_nocase(d);
 - 2. otherwise, if flags() & regex_constants::collate the two characters are equal if traits_inst
 .translate(c) == traits_inst.translate(d);
 - 3. otherwise, the two characters are equal if c == d.
 - During matching of a regular expression finite state machine against a sequence of characters, comparison of a collating element range c1-c2 against a character c is conducted as follows: if flags() & regex_constants::collate is false then the character c is matched if c1 <= c && c <= c2, otherwise c is matched in accordance with the following algorithm:

```
string_type str1 = string_type(1,
  flags() & icase ?
    traits_inst.translate_nocase(c1) : traits_inst.translate(c1);
string_type str2 = string_type(1,
```

```
flags() & icase ?
   traits_inst.translate_nocase(c2) : traits_inst.translate(c2);
string_type str = string_type(1,
 flags() & icase ?
    traits_inst.translate_nocase(c) : traits_inst.translate(c);
return traits_inst.transform(str1.begin(), str1.end())
      <= traits_inst.transform(str.begin(), str.end())</pre>
 && traits_inst.transform(str.begin(), str.end())
      <= traits_inst.transform(str2.begin(), str2.end());</pre>
```

- During matching of a regular expression finite state machine against a sequence of characters, testing whether a collating element is a member of a primary equivalence class is conducted by first converting the collating element and the equivalence class to sort keys using traits::transform_primary, and then comparing the sort keys for equality.
- During matching of a regular expression finite state machine against a sequence of characters, a character c is a member of a character class designated by an iterator range [first,last) if traits_inst.isctype(c, traits_inst.lookup_classname(first, last, flags() & icase)) is true.

Chapter 29 Atomic operations library [atomics]

- This clause describes components for fine-grained atomic access. This access is provided via operations on atomic objects. 335)
- 2 The following subclauses describe atomics requirements and components for types and operations, as summarized below.

Table 134: Atomics library summary

Table 134. Atomies notary summary		
Subclause	Header(s)	
29.1 Order and Consistency		
29.2 Lock-free Property		
29.3 Flag Type and Operations		
29.4.1 Integral Types	<pre><cstdatomic>, <stdatomic.h></stdatomic.h></cstdatomic></pre>	
29.4.1 Address Type		
29.4.3 Generic Types		
29.4.4 Operations		

Header <cstdatomic> synopsis

```
namespace std {
    // 29.1, order and consistency
    enum memory_order;

// 29.2, lock-free property
#define ATOMIC_INTEGRAL_LOCK_FREE unspecified
#define ATOMIC_ADDRESS_LOCK_FREE unspecified

// 29.3, flag type and operations
struct atomic_flag;
bool atomic_flag_test_and_set(volatile atomic_flag*);
bool atomic_flag_test_and_set_explicit(volatile atomic_flag*, memory_order);
void atomic_flag_clear_explicit(volatile atomic_flag*, memory_order);
void atomic_flag_clear_explicit(volatile atomic_flag*, memory_order);
void atomic_flag_fence(const volatile atomic_flag*, memory_order);
#define ATOMIC_FLAG_INIT unspecified
extern const atomic_flag atomic_global_fence_compatibility;
```

³³⁵⁾Atomic objects are neither active nor radioactive.

```
// 29.4.1, integral types
struct atomic_bool;
bool atomic_is_lock_free(const volatile atomic_bool*);
void atomic_store(volatile atomic_bool*, bool);
void atomic_store_explicit(volatile atomic_bool*, bool, memory_order);
bool atomic_load(volatile atomic_bool*);
bool atomic_load_explicit(volatile atomic_bool*, memory_order);
bool atomic_swap(volatile atomic_bool*);
bool atomic_swap_explicit(volatile atomic_bool*, bool);
bool atomic_compare_swap(volatile atomic_bool*, bool*, bool);
bool atomic_compare_swap_explicit(volatile atomic_bool*, bool*, bool,
                                  memory_order, memory_order);
void atomic_fence(const volatile atomic_bool*, memory_order);
// For each of the integral types:
struct atomic_itype;
bool atomic_is_lock_free(const volatile atomic_itype*);
void atomic_store(volatile atomic_itype*, integral);
void atomic_store_explicit(volatile atomic_itype*, integral,
                           memory_order);
integral atomic_load(volatile atomic_itype*);
integral atomic_load_explicit(volatile atomic_itype*, memory_order);
integral atomic_swap(volatile atomic_itype*, integral);
integral atomic_swap_explicit(volatile atomic_itype*, integral,
                              memory_order);
bool atomic_compare_swap(volatile atomic_itype*, integral*, integral);
bool atomic_compare_swap_explicit(volatile atomic_itype*, integral*,
                                  integral, memory_order, memory_order);
void atomic_fence(const volatile atomic_itype*, memory_order);
integral atomic_fetch_add(volatile atomic_itype*, integral);
integral atomic_fetch_add_explicit(volatile atomic_itype*, integral,
                                   memory_order);
integral atomic_fetch_sub(volatile atomic_itype*, integral);
integral atomic_fetch_sub_explicit(volatile atomic_itype*, integral,
                                   memory_order);
integral atomic_fetch_and(volatile atomic_itype*, integral);
integral atomic_fetch_and_explicit(volatile atomic_itype*, integral,
                                   memory_order);
integral atomic_fetch_or(volatile atomic_itype*, integral);
integral atomic_fetch_or_explicit(volatile atomic_itype*, integral,
                                   memory_order);
integral atomic_fetch_xor(volatile atomic_itype*, integral);
integral atomic_fetch_xor_explicit(volatile atomic_itype*, integral,
                                   memory_order);
// 29.4.2, address types
struct atomic_address;
bool atomic_is_lock_free(const volatile atomic_address*);
void atomic_store(volatile atomic_address*, void*);
```

```
void atomic_store_explicit(volatile atomic_address*, void*, memory_order);
void* atomic_load(volatile atomic_address*);
void* atomic_load_explicit(volatile atomic_address*, memory_order);
void* atomic_swap(volatile atomic_address*);
void* atomic_swap_explicit(volatile atomic_address*, void*, memory_order);
bool atomic_compare_swap(volatile atomic_address*, void**, void*);
bool atomic_compare_swap_explicit(volatile atomic_address*, void**, void*,
                                  memory_order, memory_order);
void atomic_fence(const volatile atomic_address*, memory_order);
void* atomic_fetch_add(volatile atomic_address*, ptrdiff_t);
void* atomic_fetch_add_explicit(volatile atomic_address*, ptrdiff_t,
                                memory_order);
void* atomic_fetch_sub(volatile atomic_address*, ptrdiff_t);
void* atomic_fetch_sub_explicit(volatile atomic_address*, ptrdiff_t,
                                memory_order);
// 29.4.3, generic types
template<class T> struct atomic;
template<class T> struct atomic<T*>;
template<> struct atomic<integral>;
```

29.1 Order and Consistency

[atomics.order]

```
namespace std {
  typedef enum memory_order {
    memory_order_relaxed, memory_order_acquire, memory_order_release,
    memory_order_acq_rel, memory_order_seq_cst
  } memory_order;
}
```

The enumeration memory_order specifies the detailed regular (non-atomic) memory synchronization order as defined in clause 1.7 and may provide for operation ordering. Its enumerated values and their meanings are as follows:

Table 135: memory_order effects

Element	Meaning
memory_order_relaxed	the operation does not order memory
memory_order_release	the operation performs a release operation on the affected memory location, thus
	making regular memory writes visible to other threads through the atomic variable
	to which it is applied
memory_order_acquire	the operation performs an acquire operation on the affected memory location, thus
	making regular memory writes in other threads released through the atomic vari-
	able to which is is applied visible to the current thread
memory_order_acq_rel	the operation has both acquire and release semantics
memory_order_seq_cst	the operation has both acquire and release semanticsw, and, in addition, has
	sequentially-consistent operation ordering

- The memory_order_seq_cst operations that load a value are acquire operations on the affected locations. The memory_order_seq_cst operations that store a value are release operations on the affected locations. In addition, in a consistent execution, there must be a single total order S on all memory_order_seq_cst operations, consistent with the happens before order and modification orders for all affected locations, such that each memory_order_seq_cst operation observes either the last preceding modification according to this order S, or the result of an operation that is not memory_order_seq_cst. [Note: Although it is not explicitly required that S include locks, it can always be extended to an order that does include lock and unlock operations, since the ordering between those is already included in the happens before ordering. — end note]
- An atomic store shall only store a value that has been computed from constants and program input values by a finite sequence of program evaluations, such that each evaluation observes the values of variables as computed by the last prior assignment in the sequence.³³⁶ The ordering of evaluations in this sequence shall be such that:
 - if an evaluation B observes a value computed by A in a different thread, then B must not happen before A, and
 - if an evaluation A is included in the sequence, then all evaluations that assign to the same variable and are sequenced before or happens-before A must be included.
- 4 [Note: The second requirement disallows "out-of-thin-air" or "speculative" stores of atomics when relaxed atomics are used. Since unordered operations are involved, evaluations may appear in this sequence out of thread order. For example, with x and y initially zero,

```
// Thread 1:
  r1 = y.load(memory_order_relaxed);
  x.store(r1, memory_order_relaxed);
  // Thread 2:
  r2 = x.load(memory_order_relaxed);
  y.store(42, memory_order_relaxed);
is allowed to produce r1 = r2 = 42. The sequence of evaluations justifying this consists of:
  y.store(42, memory_order_relaxed);
  r1 = y.load(memory_order_relaxed);
  x.store(r1, memory_order_relaxed);
  r2 = x.load(memory_order_relaxed);
On the other hand,
  // Thread 1:
  r1 = y.load(memory_order_relaxed);
  x.store(r1, memory_order_relaxed);
  // Thread 2:
  r2 = x.load(memory_order_relaxed);
  y.store(r2, memory_order_relaxed);
```

may not produce r1 = r2 = 42, since there is no sequence of evaluations that results in the computation of 42. In the absence of "relaxed" operations and read-modify-write operations with weaker than memory_order_acq_rel ordering, the second requirement has no impact. — end note

³³⁶⁾Among other implications, atomic variables shall not decay.

5 [Note: The requirements do allow r1 == r2 == 42 in the following example, with x and y initially zero:

```
// Thread 1:
r1 = x.load(memory_order_relaxed);
if (r1 == 42) y.store(r1, memory_order_relaxed);
// Thread 2:
r2 = y.load(memory_order_relaxed);
if (r2 == 42) x.store(42, memory_order_relaxed);
```

However, implementations should not allow such behavior. — end note]

6 Implementations should make atomic stores visible to atomic loads within a reasonable amount of time. Implementations shall not move an atomic operation out of an unbounded loop.

29.2 Lock-free Property

[atomics.lockfree]

```
namespace std {
    #define ATOMIC_INTEGRAL_LOCK_FREE unspecified
    #define ATOMIC_ADDRESS_LOCK_FREE unspecified
}
```

- The macros ATOMIC_INTEGRAL_LOCK_FREE and ATOMIC_ADDRESS_LOCK_FREE indicate the general lock-free property of integral and address atomic types. The properties also apply to the corresponding specializations of the atomic template. A value of 0 indicates that the types are never lock-free. A value of 1 indicates that the types are sometimes lock-free. A value of 2 indicates that the types are always lock-free.
- 2 The function atomic_is_lock_free (29.4.4) indicates whether the object is lock-free. The result of a lock-free query on one object cannot be inferred from the result of a lock-free query on another object.
- 3 [*Note:* Operations that are lock-free should also be address-free. That is, atomic operations on the same memory location via two different addresses will communicate atomically. The implementation should not depend on any perprocess state. This restriction enables communication via memory that is mapped into a process more than once and by memory that is shared between two processes. *end note*]

29.3 Flag Type and Operations

[atomics.flag]

```
namespace std {
  typedef struct atomic_flag {
    bool test_and_set(memory_order = memory_order_seq_cst) volatile;
    void clear(memory_order = memory_order_seq_cst) volatile;
    void fence(memory_order) const volatile;

    atomic_flag() = default;
    atomic_flag(const atomic_flag&) = delete;
    atomic_flag& operator=(const atomic_flag&) = delete;
} atomic_flag;

bool atomic_flag_test_and_set(volatile atomic_flag*);
bool atomic_flag_test_and_set_explicit(volatile atomic_flag*, memory_order);
void atomic_flag_clear(volatile atomic_flag*);
```

5

```
void atomic_flag_clear_explicit(volatile atomic_flag*, memory_order);
void atomic_flag_fence(const volatile atomic_flag*, memory_order);
#define ATOMIC_FLAG_INIT unspecified
extern const atomic_flag atomic_global_fence_compatibility;
```

- The atomic_flag type provides the classic test-and-set functionality. It has two states, set and clear.
- 2 Operations on an object of type atomic_flag shall be lock-free. [Note: Hence the operations should also be addressfree. No other type requires lock-free operations, so the atomic_flag type is the minimum hardware-implemented type needed to conform to this International standard. The remaining types can be emulated with atomic_flag, though with less than ideal properties. — end note]
- 3 The atomic_flag type shall have standard layout. It shall have a trivial default constructor, a deleted copy constructor, a deleted copy assignment operator, and a trivial destructor.
- 4 The macro ATOMIC_FLAG_INIT shall be defined in such a way that it can be used to initialize an object of type atomic_flag to the clear state. For a static-duration object, that initialization shall be static. A program that uses an object of type atomic_flag without initializing it with the macro ATOMIC_FLAG_INIT is ill-formed.[Example:

```
atomic_flag guard = ATOMIC_FLAG_INIT;
— end example ]
bool atomic_flag_test_and_set(volatile atomic_flag *object);
bool atomic_flag_test_and_set_explicit(volatile atomic_flag *object, memory_order order);
bool atomic_flag::test_and_set(memory_order order = memory_order_seq_cst) volatile;
```

- Effects: Atomically sets the value pointed to by object or by this to true. Memory is affected according to the value of order. These operations are read-modify-write operations in the sense of the "synchronizes with" definition (1.10), so both such an operation and the evaluation that produced the input value synchronize with any evaluation that reads the updated value.
- Returns: Atomically, the value of the object immediately before the effects. 6

```
void atomic_flag_clear(volatile atomic_flag *object);
void atomic_flag_clear_explicit(volatile atomic_flag *object, memory_order order);
void atomic_flag::clear(memory_order order = memory_order_seq_cst) volatile;
```

- 7 Requires: The order argument shall not be memory_order_acquire nor memory_order_acq_rel.
- Effects: Atomically sets the value pointed to by object or by this to false. Memory is affected according to the 8 value of order.

```
void atomic_flag_fence(const volatile atomic_flag *object, memory_order order);
void atomic_flag::fence(memory_order order) const volatile;
```

- 9 *Requires*: The order argument shall not be memory_order_relaxed.
- Effects: Memory is affected according to the value of order. These operations are read-modify-write opera-10 tions in the sense of the "synchronizes with" definition (1.10), so both such an operation and the evaluation that produced the input value synchronize with any evaluation that reads the updated value.

[Note: The static-duration variable atomic_global_fence_compatibility of type atomic_flag may be used to emulate global fences. [Example:

```
atomic_flag_fence(&atomic_global_fence_compatibility, memory_order_acquire);
atomic_global_fence_compatibility.fence(memory_order_release);

—end example ] —end note ]
```

29.4 Other Types and Operations

[atomics.types]

29.4.1 Integral Types

[atomics.types.integral]

```
namespace std {
 typedef struct atomic_bool {
    bool is_lock_free() const volatile;
    void store(bool, memory_order = memory_order_seq_cst) volatile;
    bool load(memory_order = memory_order_seq_cst) volatile;
    bool swap(bool, memory_order = memory_order_seq_cst) volatile;
    bool compare_swap(bool&, bool, memory_order, memory_order) volatile;
    bool compare_swap(bool&, bool, memory_order = memory_order_seq_cst) volatile;
    void fence(memory_order) const volatile;
    atomic_bool() = default;
    constexpr explicit atomic_bool(bool);
    atomic_bool(const atomic_bool&) = delete;
    atomic_bool& operator=(const atomic_bool&) = delete;
    bool operator=(bool) volatile;
  } atomic_bool;
  bool atomic_is_lock_free(const volatile atomic_bool*);
  void atomic_store(volatile atomic_bool*, bool);
  void atomic_store_explicit(volatile atomic_bool*, bool, memory_order);
 bool atomic_load(volatile atomic_bool*);
  bool atomic_load_explicit(volatile atomic_bool*, memory_order);
  bool atomic_swap(volatile atomic_bool*);
 bool atomic_swap_explicit(volatile atomic_bool*, bool);
  bool atomic_compare_swap(volatile atomic_bool*, bool*, bool);
  bool atomic_compare_swap_explicit(volatile atomic_bool*, bool*, bool,
                                    memory_order, memory_order);
  void atomic_fence(const volatile atomic_bool*, memory_order);
  // For each of the integral types listed below:
  typedef struct atomic_itype {
    bool is_lock_free() const volatile;
    void store(integral, memory_order = memory_order_seq_cst) volatile;
    integral load(memory_order = memory_order_seq_cst) volatile;
    integral swap(integral,
                  memory_order = memory_order_seq_cst) volatile;
    bool compare_swap(integral&, integral,
                      memory_order, memory_order) volatile;
```

```
bool compare_swap(integral&, integral,
                    memory_order = memory_order_seq_cst) volatile;
  void fence(memory_order) const volatile;
  integral fetch_add(integral,
                     memory_order = memory_order_seq_cst) volatile;
  integral fetch_sub(integral,
                     memory_order = memory_order_seq_cst) volatile;
  integral fetch_and(integral,
                     memory_order = memory_order_seq_cst) volatile;
  integral fetch_or(integral,
                     memory_order = memory_order_seq_cst) volatile;
  integral fetch_xor(integral,
                     memory_order = memory_order_seq_cst) volatile;
  atomic_itype() = default;
  constexpr explicit atomic_itype(integral);
  atomic_itype(const atomic_itype&) = delete;
  atomic_itype& operator=(const atomic_itype &) = delete;
  integral operator=(integral) volatile;
  integral operator++(int) volatile;
  integral operator--(int) volatile;
  integral operator++() volatile;
  integral operator--() volatile;
  integral operator+=(integral) volatile;
  integral operator==(integral) volatile;
  integral operator&=(integral) volatile;
  integral operator|=(integral) volatile;
  integral operator^=(integral) volatile;
} atomic_itype;
bool atomic_is_lock_free(const volatile atomic_itype*);
void atomic_store(volatile atomic_itype*, integral);
void atomic_store_explicit(volatile atomic_itype*, integral,
                           memory_order);
integral atomic_load(volatile atomic_itype*);
integral atomic_load_explicit(volatile atomic_itype*, memory_order);
integral atomic_swap(volatile atomic_itype*, integral);
integral atomic_swap_explicit(volatile atomic_itype*, integral,
                              memory_order);
bool atomic_compare_swap(volatile atomic_itype*, integral*, integral);
bool atomic_compare_swap_explicit(volatile atomic_itype*, integral*,
                                  integral, memory_order, memory_order);
void atomic_fence(const volatile atomic_itype*, memory_order);
integral atomic_fetch_add(volatile atomic_itype*, integral);
integral atomic_fetch_add_explicit(volatile atomic_itype*, integral,
                                  memory_order);
integral atomic_fetch_sub(volatile atomic_itype*, integral);
integral atomic_fetch_sub_explicit(volatile atomic_itype*, integral,
                                   memory_order);
integral atomic_fetch_and(volatile atomic_itype*, integral);
```

The name atomic_itype and the functions operating on it in the preceding synopsis are placeholders for a set of classes and functions. Throughout the preceding synopsis, atomic_itype should be replaced by each of the class names in table 136 and table 137, and integral should be replaced by the integral type corresponding to the class name.

Table 136: Atomics for builtin type	pes
-------------------------------------	-----

rue to the control of		
Class name	Integral type	
atomic_char	char	
atomic_schar	signed char	
atomic_uchar	unsigned char	
atomic_short	short	
atomic_ushort	unsigned short	
atomic_int	int	
atomic_uint	unsigned int	
atomic_long	long	
atomic_ulong	unsigned long	
atomic_llong	long long	
atomic_ullong	unsigned long long	
atomic_char16_t	char16_t	
atomic_char32_t	char32_t	
atomic_wchar_t	wchar_t	

- 2 The atomic integral types shall have standard layout. They shall each have a trivial default constructor, a constexpr explicit value constructor, a deleted copy constructor, a deleted copy assignment operator, and a trivial destructor. They shall each support aggregate initialization syntax.
- 3 The semantics of the operations on these types are defined in 29.4.4.
- 4 The atomic_bool type provides an atomic boolean.
- 5 [*Note:* The representation of atomic integral types need not have the same size as their corresponding regular types. They should have the same size whenever possible, as it eases effort required to port existing code. *end note*]

29.4.2 Address Type

[atomics.types.address]

```
namespace std {
  typedef struct atomic_address {
```

Table 137: Atomics for standard typedef types

Class name	Integral type
atomic_int_least8_t	int_least8_t
atomic_uint_least8_t	uint_least8_t
atomic_int_least16_t	int_least16_t
atomic_uint_least16_t	uint_least16_t
atomic_int_least32_t	int_least32_t
atomic_uint_least32_t	uint_least32_t
atomic_int_least64_t	int_least64_t
atomic_uint_least64_t	uint_least64_t
atomic_int_fast8_t	int_fast8_t
atomic_uint_fast8_t	uint_fast8_t
atomic_int_fast16_t	int_fast16_t
atomic_uint_fast16_t	uint_fast16_t
atomic_int_fast32_t	int_fast32_t
atomic_uint_fast32_t	uint_fast32_t
atomic_int_fast64_t	int_fast64_t
atomic_uint_fast64_t	uint_fast64_t
atomic_intptr_t	intptr_t
atomic_uintptr_t	uintptr_t
atomic_size_t	size_t
atomic_ssize_t	ssize_t
atomic_ptrdiff_t	ptrdiff_t
atomic_intmax_t	intmax_t
atomic_uintmax_t	uintmax_t

```
bool is_lock_free() const volatile;
void store(void*, memory_order = memory_order_seq_cst) volatile;
void* load(memory_order = memory_order_seq_cst) volatile;
void* swap(void*, memory_order = memory_order_seq_cst) volatile;
bool compare_swap(void*&, void*,
                 memory_order, memory_order) volatile;
bool compare_swap(void*&, void*,
                 memory_order = memory_order_seq_cst) volatile;
void fence(memory_order) const volatile;
void* fetch_add(ptrdiff_t,
               memory_order = memory_order_seq_cst) volatile;
void* fetch_sub(ptrdiff_t,
               memory_order = memory_order_seq_cst) volatile;
atomic_address() = default;
constexpr explicit atomic_address(void*);
atomic_address(const atomic_address&) = delete;
atomic_address& operator=(const atomic_address&) = delete;
void* operator=(void*) volatile;
```

```
void* operator+=(ptrdiff_t) volatile;
    void* operator-=(ptrdiff_t) volatile;
  } atomic_address;
  bool atomic_is_lock_free(const volatile atomic_address*);
  void atomic_store(volatile atomic_address*, void*);
  void atomic_store_explicit(volatile atomic_address*, void*, memory_order);
  void* atomic_load(volatile atomic_address*);
  void* atomic_load_explicit(volatile atomic_address*, memory_order);
  void* atomic_swap(volatile atomic_address*);
  void* atomic_swap_explicit(volatile atomic_address*, void*, memory_order);
  bool atomic_compare_swap(volatile atomic_address*, void**, void*);
  bool atomic_compare_swap_explicit(volatile atomic_address*, void**, void*,
                                    memory_order, memory_order);
  void atomic_fence(const volatile atomic_address*, memory_order);
  void* atomic_fetch_add(volatile atomic_address*, ptrdiff_t);
  void* atomic_fetch_add_explicit(volatile atomic_address*, ptrdiff_t,
                                  memory_order);
  void* atomic_fetch_sub(volatile atomic_address*, ptrdiff_t);
  void* atomic_fetch_sub_explicit(volatile atomic_address*, ptrdiff_t,
                                  memory_order);
}
```

- 1 The type atomic_address shall have standard layout. It shall have a trivial default constructor, a constexpr explicit value constructor, a deleted copy constructor, a deleted copy assignment operator, and a trivial destructor. It shall support aggregate initialization syntax.
- 2 The semantics of the operations on this type are defined in 29.4.4.
- 3 The atomic_address type provides atomic void* operations. The unit of addition/subtraction shall be one byte.
- [*Note:* The representation of the atomic address type need not have the same size as its corresponding regular type. It should have the same size whenever possible, as it eases effort required to port existing code. *end note*]

29.4.3 Generic Types

[atomics.types.generic]

```
namespace std {
  template <class T> struct atomic {
   bool is_lock_free() const volatile;
  void store(T, memory_order = memory_order_seq_cst) volatile;
  T load(memory_order = memory_order_seq_cst) volatile;
  T swap(T, memory_order = memory_order_seq_cst) volatile;
  bool compare_swap(T&, T, memory_order, memory_order) volatile;
  bool compare_swap(T&, T, memory_order = memory_order_seq_cst) volatile;
  void fence(memory_order) const volatile;

atomic() = default;
  constexpr explicit atomic(T);
  atomic(const atomic&) = delete;
  atomic& operator=(const atomic&) = delete;
  T operator=(T) volatile;
```

```
};
 template <> struct atomic<integral> : atomic_itype {
    atomic() = default;
   constexpr explicit atomic(integral);
   atomic(const atomic&) = delete;
   atomic& operator=(const atomic&) = delete;
    integral operator=(integral) volatile;
 };
 template <class T> struct atomic<T*> : atomic_address {
   T* fetch_add(ptrdiff_t, memory_order = memory_order_seq_cst) volatile;
   T* fetch_sub(ptrdiff_t, memory_order = memory_order_seq_cst) volatile;
    atomic() = default;
    constexpr explicit atomic(T*);
    atomic(const atomic&) = delete;
    atomic& operator=(const atomic&) = delete;
   T* operator=(T*) volatile;
   T* operator++(int) volatile;
   T* operator--(int) volatile;
   T* operator++() volatile;
   T* operator--() volatile;
   T* operator+=(ptrdiff_t) volatile;
   T* operator-=(ptrdiff_t) volatile;
}
```

- There is a generic class template atomic<T>. The type of the template argument T shall be trivially copy assignable and bitwise equality comparable. [Note: Type arguments that are not also statically initializable and trivially destructable may be difficult to use. — end note]
- 2 Specializations of the atomic template shall have a deleted copy constructor, a deleted copy assignment operator, and a constexpr explicit value constructor.
- There are full specializations over the integral types on the atomic class template. For each integral type integral in the second column of table 136 or table 137, the specialization atomic<integral> shall be publicly derived from the corresponding atomic integral type in the first column of the table. These specializations shall have trivial default constructors and trivial destructors.
- There are pointer partial specializations on the atomic class template. These specializations shall be publicly derived from atomic_address. The unit of addition/subtraction for these specializations shall be the size of the referenced type. These specializations shall have trivial default constructors and trivial destructors.

29.4.4 Operations

[atomics.types.operations]

- There are only a few kinds of operations on atomic types, though there are many instances on those kinds. This section specifies each general kind. The specific instances are defined in 29.4.1, 29.4.2, and 29.4.3.
- 2 In the following operation definitions:

- an A refers to one of the atomic types
- a C refers to its corresponding non-atomic type. The atomic_address atomic type corresponds to the void* non-atomic type
- an *M* refers to type of the other argument for arithmetic operations. For integral atomic types, *M* is *C*. For atomic address types, *M* is std::ptrdiff_t
- the free functions not ending in _explicit have the semantics of their corresponding _explicit with memory_order arguments of memory_order_seq_cst.
- 3 [*Note:* Many operations are volatile-qualified. The "volatile as device register" semantics have not changed in the standard. This qualification means that volatility is preserved when applying these operations to volatile objects. It does not mean that operations on non-volatile objects become volatile. Thus, volatile qualified operations on non-volatile objects may be merged under some conditions. *end note*]

```
bool atomic_is_lock_free(const volatile A *object);
void A::is_lock_free() const volatile;
```

4 *Returns:* True if the object's operations are lock-free, false otherwise.

```
void atomic_store(volatile A *object, C desired);
void atomic_store_explicit(volatile A *object, C desired, memory_order order);
void A::store(C desired, memory_order order = memory_order_seq_cst) volatile;
```

- 5 Requires: The order argument shall not be memory_order_acquire nor memory_order_acq_rel.
- 6 *Effects:* Atomically replaces the value pointed to by object or by this with the value of desired. Memory is affected according to the value of order.

```
C A::operator=(C desired) volatile;
Effects: store(desired)
```

8 Returns: desired

```
C atomic_load(volatile A* object);
C atomic_load_explicit(volatile A* object, memory_order);
C A::load(memory_order order = memory_order_seq_cst) volatile;
```

- 9 Requires: The order argument shall not be memory_order_acquire nor memory_order_acq_rel.
- 10 Effects: Memory is affected according to the value of order.
- 11 Returns: Atomically returns the value pointed to by object or by this.

```
C atomic_swap(volatile A *object, C desired);
C atomic_swap_explicit(volatile A *object, C desired, memory_order);
C A::swap(C desired, memory_order order = memory_order_seq_cst) volatile;
```

Effects: Atomically replaces the value pointed to by object or by this with desired. Memory is affected according to the value of order. These operations are read-modify-write operations in the sense of the "synchronizes with" definition (1.10), so both such an operation and the evaluation that produced the input value synchronize with any evaluation that reads the updated value.

13

Returns: Atomically returns the value pointed to by object or by this immediately before the effects.

```
bool atomic_compare_swap(volatile A *object, C *expected, C desired);
bool atomic_compare_swap_explicit(volatile A *object, C *expected, C desired,
    memory_order success, memory_order failure);
bool A::compare\_swap(C\& expected, C desired,
   memory_order success, memory_order failure ) volatile;
bool A::compare_swap(C& expected, C desired,
    memory_order order = memory_order_seq_cst) volatile;
```

- 14 Requires: The failure argument shall not be memory_order_release nor memory_order_acq_rel. The failure argument shall be no stronger than the success argument.
- Effects: Atomically, compares the value pointed to by object or by this for equality with that in expected, 15 and if true, replaces the value pointed to by object or by this with desired, and if false, updates the value in expected with the value pointed to by object or by this. Further, if the comparison is true, memory is affected according to the value of success, and if the comparison is false, memory is affected according to the value of failure. When only one memory_order argument is supplied, the value of success is order, and the value of failure is order except that a value of memory_order_acq_rel shall be replaced by the value memory_order_require and a value of memory_order_release shall be replaced by the value memory_order_relaxed. These operations are read-modify-write operations in the sense of the "synchronizes with" definition (1.10), so both such an operation and the evaluation that produced the input value synchronize with any evaluation that reads the updated value.
- Returns: The result of the comparison. 16
- [Note: The effect of the compare-and-swap operations is 17

```
if (*object == *expected)
    *object = desired;
else
    *expected = *object;
```

—end note]

18

19

Remark: The compare-and-swap operations may fail spuriously, that is, return false while leaving the value pointed to by expected unchanged. [Note: This spurious failure enables implementation of compare-and-swap on a broader class of machines, e.g. load-locked store-conditional machines. — end note] [Example: A consequence of spurious failure is that nearly all uses of compare-and-swap will be in a loop.

```
expected = current.load();
       do desired = function(expected);
       while (!current.compare_swap(expected, desired));
     — end example ]
void atomic_fence(const volatile A *object, memory_order order);
void A::fence(memory_order order) const volatile;
```

Requires: The order argument shall not be memory_order_relaxed.

- 20 *Effects:* Memory is affected according to the value of order. These operations are read-modify-write operations in the sense of the "synchronizes with" definition (1.10), so both such an operation and the evaluation that produced the input value synchronize with any evaluation that reads the updated value.
- The following operations perform arithmetic computations. The key, operator, and computation correspondence is:

	Table 138: Atomic artifinetic computations				
key	op	computation	key	op	computation
add	+	addition	sub	-	subtraction
or	- 1	bitwise inclusive or	xor	^	bitwise exclusive or
and	&	bitwise and			

Table 138: Atomic arithmetic computations

- C atomic_fetch_key(volatile A *object, M operand);
 C atomic_fetch_key_explicit(volatile A *object, M operand, memory_order order);
 C A::fetch_key(M operand, memory_order order = memory_order_seq_cst) volatile;
- 22 Effects: Atomically replaces the value pointed to by object or by this with the result of the *computation* applied to the value pointed to by object or by this and the given operand. Memory is affected according to the value of order. These operations are read-modify-write operations in the sense of the "synchronizes with" definition (1.10), so both such an operation and the evaluation that produced the input value synchronize with any evaluation that reads the updated value.
- 23 Returns: Atomically, the value pointed to by object or by this immediately before the effects.
- 24 *Remark:* For signed integral types, arithmetic is defined to use two's complement representation. There are no undefined results. For address types, the result may be an undefined address, but the operations otherwise have no undefined behavior.

```
C A::operator op=(M operand) volatile;
25
         Effects: fetch_key (operand)
         Returns: fetch_key (operand) op operand
   C A::operator++(int) volatile;
         Returns: fetch_add(1)
26
    C A::operator--(int) volatile;
         Returns: fetch_sub(1)
27
   C A::operator++() volatile;
         Effects: fetch_add(1)
28
29
         Returns: fetch_add(1) + 1
   C A::operator--() volatile;
         Effects: fetch_sub(1)
30
         Returns: fetch_sub(1) - 1
31
```

Chapter 30 Thread support library

[thread]

The following subclauses describe components to create and manage threads (1.10), perform mutual exclusion, and communicate conditions between threads, as summarized in Table 139.

Table 139: Thread support library summary

Subclause	Header(s)
30.2 Threads	<thread></thread>
30.3 Mutual exclusion	<mutex></mutex>
30.4 Condition variables	condition_variable

30.1 Requirements [thread.req]

30.1.1 Template parameter names

[thread.req.paramname]

700.11.1 Template parameter names

- The requirements for Duration parameters are specified in ??.
- If a parameter is Predicate, operator() applied to the actual template argument shall return a value that is convertible to bool.

Throughout this clause, the names of template parameters are used to express type requirements.

30.1.2 Exceptions [thread.req.exception]

- Implementations of functions described in this clause are permitted to call operating system or other low-level applications program interfaces (API's). Some functions described in this clause are specified to throw exceptions of type system_error (19.4.5). Such exceptions shall be thrown if such a call results in an error that prevents the library function from satisfying its postconditions or from returning a meaningful value.
- The error_category (19.4.1.1) of the error_code reported by such an exception's code() member function is implementation-defined. [*Note*: The category is typically system_category (19.4.1.1) since these error codes usually originate from the underlying operating system application program interface (API). end note]

30.1.3 Native handles [thread.req.native]

Several classes described in this clause have members native_handle_type and native_handle. The presence of these members and their semantics is implementation defined. [*Note:* These members allow implementations to provide

FiXme No paragraph wh

access to implementation details. Their names are specified to facilitate portable compile-time detection. Actual use of these members is inherently non-portable. — *end note*]

30.1.4 Timing specifications

[thread.req.timing]

- Several functions described in this clause take an argument to specify a timeout. These timeouts are specified as either a Duration or a Time Point type as specified in Chapter??.
- The resolution of timing provided by an implementation depends on both operating system and hardware. The finest resolution provided by an implementation is called the *native resolution*.

30.2 Threads [thread.threads]

30.2 describes components that can be used to create and manage threads. [*Note:* These threads are intended to map one-to-one with operating system threads. — *end note*]

Header <thread> synopsis

```
namespace std {
  class thread;

void swap(thread& x, thread& y);
  void swap(thread& x, thread& y);
  void swap(thread& x, thread& y);

namespace this_thread {
  thread::id get_id();

  void yield();
  void sleep(const system_time& abs_time);
  template <class Duration>
     void sleep(const Duration& rel_time);
  }
}
```

30.2.1 Class thread.class]

The class thread provides a mechanism to create a new thread of execution, to join with a thread (i.e. wait for a thread to complete), and to perform other operations that manage and query the state of a thread. A thread object uniquely represents a particular thread of execution. That representation may be transferred to other thread objects in such a way that no two thread objects simultaneously represent the same thread of execution. A thread of execution is *detached* when no thread object represents that thread. Objects of class thread can be in a state that does not represent a thread of execution. [*Note:* A thread object does not represent a thread of execution after default construction, after being moved from, or after a successful call to detach or join. — end note]

```
namespace std {
  class thread {
   public:
      // types:
      class id;
      typedef implementation-defined native_handle_type; // See 30.1.3
```

```
// construct/copy/destroy:
      thread();
      template <class F> explicit thread(F f);
      template <class F, class ...Args> thread(F&& f, Args&&... args);
      ~thread();
      thread(const thread&) = delete;
      thread(thread&&);
      thread& operator=(const thread&) = delete;
      thread& operator=(thread&&);
      // members:
      void swap(thread&&);
      bool joinable() const;
      void join();
      void detach();
      id get_id() const;
      native_handle_type native_handle(); // See 30.1.3
      // static members:
      static unsigned hardware_concurrency();
    };
  }
30.2.1.1 Class thread::id
                                                                                         [thread.thread.id]
  namespace std {
    class thread::id {
    public:
        id();
    };
    bool operator==(thread::id x, thread::id y);
    bool operator!=(thread::id x, thread::id y);
    bool operator<(thread::id x, thread::id y);</pre>
    bool operator<=(thread::id x, thread::id y);</pre>
    bool operator>(thread::id x, thread::id y);
    bool operator>=(thread::id x, thread::id y);
    template < class charT, class traits>
      basic_ostream<charT, traits>&
        operator<< (basic_ostream<charT, traits>&& out, thread::id id);
  }
```

- An object of type thread::id provides a unique identifier for each thread of execution and a single distinct value for all thread objects that do not represent a thread of execution (30.2.1). Each thread of execution has an associated thread::id object that is not equal to the thread::id object of any other thread of execution and that is not equal to the thread::id object of any std::thread object that does not represent threads of execution.
- 2 [Note: Relational operators allow thread::id objects to be used as keys in associative containers. —end note]

```
id();
          Effects: Constructs an object of type id.
3
          Throws: Nothing.
4
          Postconditions: The constructed obejet does not represent a thread of execution.
5
    bool operator==(thread::id x, thread::id y).
          Returns: true only if x and y represent the same thread of execution or neither x nor y represents a thread of
6
          execution.
          Throws: Nothing.
7
    bool operator!=(thread::id x, thread::id y);
8
          Returns: !(x == y)
          Throws: Nothing.
9
    bool operator<(thread::id x, thread::id y);</pre>
          Returns: A value such that operator< is a total ordering as described in 25.3.
10
          Throws: Nothing.
11
    bool operator<=(thread::id x, thread::id y);</pre>
          Returns: !(y < x)
12
          Throws: Nothing.
13
    bool operator>(thread::id x, thread::id y);
          Returns: y < x
14
15
          Throws: Nothing.
    bool operator>=(thread::id x, thread::id y);
          Returns: !(x < y)
16
17
          Throws: Nothing.
    template < class charT, class traits>
      basic_ostream<charT, traits>&
        operator<< (basic_ostream<charT, traits>&& out, thread::id id);
          Effects: Inserts an unspecified text representation of id into out. For two objects of type thread::id x and y, if
18
          x == y the thread::id objects shall have the same text representation and if x != y the thread::id objects
          shall have distinct text representations.
19
          Returns: out
```

30.2.1.2 thread constructors

[thread.thread.constr]

thread();

- 1 Effects: Constructs a thread object that does not represent a thread of execution.
- 2 Postcondition: get_id() == id()
- 3 Throws: Nothing.

```
template <class F> explicit thread(F f);
template <class F, class ...Args> thread(F&& f, Args&&... args);
```

- 4 Requires: F and each Ti in Args shall be CopyConstructible if an Ivalue and otherwise MoveConstructible.

 INVOKE (f, w1, w2, ..., wN) (20.5.2) shall be a valid expression for some values w1, w2, ..., wN, where N == sizeof...(Args).
- 5 Effects: Constructs an object of type thread and executes INVOKE(f, t1, t2, ..., tN) in a new thread of execution, where t1, t2, ..., tN are the values in args.... Any return value from f is ignored. If f terminates with an uncaught exception, std::terminate() shall be called.
- 6 Synchronization: The invocation of the constructor happens before the invocation of f.
- Every thread shall ensure that each of its uses of static-duration variables *happens before* their destruction and that all calls to the standard library *happen before* completion of destruction of static-duration variables and execution of functions registered by std::atexit (18.4). [*Note:* Terminating the thread before a call to std::exit or the exit from main is sufficient, but not necessary, to satisfy this requirement. This requirement permits the implementation of thread managers as static-duration objects. —*end note*]
- 8 *Postconditions:* get_id() ! id(). *this represents the newly started thread.
- 9 Throws: std::system_error or std::bad_alloc if unable to start the new thread.

thread(thread&& x);

- 10 Effects: Constructs an object of type thread from x, and sets x to a default constructed state.
- 11 Postconditions: x.get_id() == id() and get_id() returns the value of x.get_id() prior to the start of construction.
- 12 Throws: Nothing.

30.2.1.3 thread destructor

[thread.thread.destr]

~thread();

- Effects: If joinable() then detach(), otherwise no effects. [Note: Destroying a joinable thread can be unsafe if the thread accesses objects or the standard library unless the thread performs explicit synchronization to ensure that it does not access the objects or the standard library past their respective lifetimes. Terminating the process with _exit or quick_exit removes some of these obligations. —end note]
- 2 Throws: Nothing.

14

Throws: Nothing.

```
30.2.1.4 thread assignment
                                                                                              [thread.thread.assign]
    thread& operator=(thread&& x);
          Effects: If joinable(), calls detach(). Then assigns the state of x to *this and sets x to a default constructed
          Postconditions: x.get_id() == id() and get_id() returns the value of x.get_id() prior to the assignment.
2
          Throws: Nothing.
3
    30.2.1.5 thread members
                                                                                            [thread.thread.member]
    void swap(thread&& x);
1
          Effects: Swaps the state of *this and x.
          Throws: Nothing.
2
    bool joinable() const;
          Returns: get_id() != id()
3
          Throws: Nothing.
4
    void join();
5
          Precondition: joinable() is true.
          Synchronization: The completion of the thread represented by *this happens before (1.10) join() returns.
          [Note: Operations on *this are not synchronized. — end note]
7
          Postconditions: If join() throws an exception, the value returned by get_id() is unchanged. Otherwise, get_-
          id() == id().
          Throws: std::system_error when the postconditions cannot be achieved.
8
    void detach();
9
          Precondition: joinable() is true.
          Effects: The thread represented by *this continues execution without the calling thread blocking. When detach()
10
          returns, *this no longer represents the possibly continuing thread of execution. When the thread previously rep-
          resented by *this ends execution, the implementation shall release any owned resources.
          Postcondition: get_id() == id().
11
          Throws: std::system_error when the effects or postconditions cannot be achieved.
12
    id get_id() const;
          Returns: A default constructed id object if *this does not represent a thread, otherwise this_thread::get_-
13
          id() for the thread of execution represented by *this.
```

30.2.1.6 thread static members

[thread.thread.static]

```
unsigned hardware_concurrency();
```

Returns: The number of hardware thread contexts. [*Note:* This value should only be considered to be a hint. — *end note*] If this value is not computable or well defined an implementation should return 0.

30.2.1.7 thread specialized algorithms

[thread.thread.algorithm]

```
void swap(thread& x, thread& y);
void swap(thread&& x, thread& y);
void swap(thread& x, thread&& y);

Effects: x.swap(y)
```

30.2.2 Namespace this_thread

[thread.thread.this]

```
namespace std {
   namespace this_thread {
     thread::id get_id();

   void yield();
   void sleep(const system_time& abs_time);
   template <class Duration>
     void sleep(const Duration& rel_time);
   }
}

thread::id this_thread::get_id();
```

Returns: An object of type thread::id that uniquely identifies the current thread of execution. No other thread of execution shall have this id and this thread of execution shall always have this id. The object returned shall not compare equal to a default constructed thread::id.

2 Throws: Nothing.

1

```
void this_thread::yield();
```

- 3 Effects: Offers the operating system the opportunity to schedule another thread.
- 4 Synchronization: None.
- 5 *Throws:* Nothing.

```
void this_thread::sleep(const system_time& abs_time);
```

- 6 Effects: Blocks the calling thread at least until the time specified by abs_time.
- 7 Synchronization: None.
- 8 Throws: Nothing.

9

10

11

```
template <class Duration>
  void sleep(const Duration& rel_time);
     Effects: Blocks the calling thread for at least the time specified by rel_time.
     Synchronization: None.
     Throws: Nothing.
```

30.3 Mutual exclusion [thread.mutex]

This section provides mechanisms for mutual exclusion: mutexes, locks, and call once. These mechanisms ease the production of race-free programs (1.10).

Header <mutex> synopsis

```
namespace std {
 class mutex;
  class recursive_mutex;
  class timed_mutex;
  class recursive_timed_mutex;
 struct defer_lock_t;
  struct try_to_lock_t;
  struct adopt_lock_t;
  extern const defer_lock_t defer_lock;
  extern const try_to_lock_t try_to_lock;
 extern const adopt_lock_t adopt_lock;
  class lock_error;
 template <class Mutex> class lock_guard;
  template <class Mutex> class unique_lock;
  template <class Mutex>
    void swap(unique_lock<Mutex>& x, unique_lock<Mutex>& y);
 template <class Mutex>
    void swap(unique_lock<Mutex>&& x, unique_lock<Mutex>& y);
  template <class Mutex>
    void swap(unique_lock<Mutex>& x, unique_lock<Mutex>&& y);
  template <class L1, class L2, class... L3> int try_lock(L1&, L2&, L3&...);
  template <class L1, class L2, class... L3> void lock(L1&, L2&, L3&...);
 struct once_flag {
    constexpr once_flag();
    once_flag(const once_flag&) = delete;
    once_flag& operator=(const once_flag&) = delete;
  };
```

```
template<class Callable, class ...Args>
  void call_once(once_flag& flag, Callable func, Args&&... args);
}
```

30.3.1 Mutex requirements

[thread.mutex.requirements]

- A mutex object facilitates protection against data races and allows thread-safe synchronization of data between threads. A thread *owns* a mutex from the time it successfully calls one of the lock functions until it calls unlock. Mutexes may be either recursive or non-recursive, and may grant simultaneous ownership to one or many threads. The mutex types supplied by the Standard Library provide exclusive ownership semantics: only one thread may own the mutex at a time. Both recursive and non-recursive mutexes are supplied.
- This section describes requirements on template argument types used to instantiate templates defined in the C++ Standard Library. The template definitions in the C++ Standard Library refer to the named Mutex requirements whose details are set out below. In this description, m is an object of a Mutex type.
- 3 A Mutex type shall be DefaultConstructible and Destructible. If initialization of an object of a Mutex type fails, an exception of type std::system_error shall be thrown. A Mutex type shall not be copyable nor movable.
- 4 The implementation shall provide lock and unlock operations, as described below. The implementation shall serialize those operations. [*Note:* Construction and destruction of an object of a Mutex type need not be thread-safe; other synchronization should be used to ensure that Mutex objects are initialized and visible to other threads. end note]
- 5 The expression m.lock() shall be well-formed and have the following semantics:
- 6 Effects: Blocks the calling thread until ownership of the mutex can be obtained for the calling thread.
- 7 *Postcondition:* The calling thread owns the mutex.
- 8 Return type: void
- 9 Synchronization: Prior unlock() operations on the same object shall synchronize with (1.10) this operation.
- 10 Throws: std::system_error when the effects or postcondition cannot be achieved.
- 11 The expression m.try_lock() shall be well-formed and have the following semantics:
- Effects: Attempts to obtain ownership of the mutex for the calling thread without blocking. If ownership is not obtained, there is no effect and try_lock() immediately returns. An implementation may fail to obtain the lock even if it is not held by any other thread. [Note: This spurious failure is normally uncommon, but allows interesting implementations based on a simple compare_swap (29). —end note]
- 13 Return type: bool
- 14 Returns: true if ownership of the mutex was obtained for the calling thread, otherwise false.
- Synchronization: If try_lock() returns true, prior unlock() operations on the same object synchronize with (1.10) this operation. [Note: Since lock() does not synchronize with a failed subsequent try_lock(), the visibility rules are weak enough that little would be known about the state after a failure, even in the absence of spurious failures. —end note]
- 16 Throws: Nothing.

- 17 The expression m.unlock() shall be well-formed and have the following semantics:
- 18 *Precondition:* The calling thread shall own the mutex.
- 19 *Effects:* Releases the calling thread's ownership of the mutex.
- 20 Return type: void
- 21 Synchronization: This operation synchronizes with (1.10) subsequent lock operations that obtain ownership on the same object.
- 22 Throws: Nothing.

30.3.1.1 Class mutex

[thread.mutex.class]

```
namespace std {
  class mutex {
   public:
     mutex();
     ~mutex();

     mutex(const mutex&) = delete;
     mutex& operator=(const mutex&) = delete;

     void lock();
     bool try_lock();
     void unlock();

     typedef implementation-defined native_handle_type; // See 30.1.3
     native_handle_type native_handle(); // See 30.1.3
  };
}
```

- The class mutex provides a non-recursive mutex with exclusive ownership semantics. If one thread owns a mutex object, attempts by another thread to acquire ownership of that object will fail (for try_lock()) or block (for lock()) until the owning thread has released ownership with a call to unlock().
- 2 The class mutex shall satisfy all the Mutex requirements (30.3.1). It shall be a standard-layout class (9).
- 3 The behavior of a program is undefined if:
 - it destroys a mutex object owned by any thread,
 - a thread that owns a mutex object calls lock() or try_lock() on that object, or
 - a thread terminates while owning a mutex object.

30.3.1.2 Class recursive_mutex

[thread.mutex.recursive]

```
namespace std {
  class recursive_mutex {
  public:
```

- The class recursive_mutex provides a recursive mutex with exclusive ownership semantics. If one thread owns a recursive_mutex object, attempts by another thread to acquire ownership of that object will fail (for try_lock()) or block (for lock()) until the first thread has completely released ownership.
- 2 The class recursive_mutex shall satisfy all the Mutex requirements (30.3.1). It shall be a standard-layout class (9).
- A thread that owns a recursive_mutex object may acquire additional levels of ownership by calling lock() or try_lock() on that object. It is unspecified how many levels of ownership may be acquired by a single thread. If a thread has already acquired the maximum level of ownership for a recursive_mutex object, additional calls to try_lock() shall fail, and additional calls to lock() shall throw an exception of type std::system_error. A thread shall call unlock() once for each level of ownership acquired by calls to lock() and try_lock(). Only when all levels of ownership have been released may ownership be acquired by another thread.
- 4 The behavior of a program is undefined if:
 - it destroys a recursive_mutex object owned by any thread or
 - a thread terminates while owning a recursive_mutex object.

30.3.2 TimedMutex requirements

[thread.timedmutex.requirements]

- A TimedMutex type shall meet the requirements for a Mutex type. In addition, it shall meet the requirements set out in this clause 30.3.2, where rel_time denotes a value of a type RelTime that meets the Duration (??)requirements and abs_time denotes a value of type std::system_time.
- The expression m.timed_lock(rel_time) shall be well-formed and have the following semantics:
- *Precondition:* If the resolution of RelTime is finer than the native resolution, the time shall be rounded up to the nearest native resolution.
- 4 Effects: The function attempts to obtain ownership of the mutex within the time specified by rel_time. If the time specified by rel_time is less than or equal to 0, the function attempts to obtain ownership without blocking (as if by calling try_lock()). The function shall return within the time specified by rel_time only if it has obtained ownership of the mutex object. [Note: As with try_lock(), there is no guarantee that ownership will

be obtained if the lock is available, but implementations are expected to make a strong effort to do so. —end note]

- 5 Return type: bool
- Returns: true if ownership was obtained, otherwise false. 6
- Synchronization: If timed_lock() returns true, prior unlock() operations on the same object synchronize 7 with (1.10) this operation.
- Throws: Nothing. 8
- The expression m.timed_lock(abs_time) shall be well-formed and have the following semantics: 9
- Effects: The function attempts to obtain ownership of the mutex by the time specified by abs_time. If abs_time 10 has already passed, the function attempts to obtain ownership without blocking (as if by calling try_lock()). The function shall return before the time specified by abs_time only if it has obtained ownership of the mutex object. [Note: As with try_lock(), there is no guarantee that ownership will be obtained if the lock is available, but implementations are expected to make a strong effort to do so. — end note]
- 11 Return type: bool
- Returns: true if ownership was obtained, otherwise false. 12
- Synchronization: If timed_lock() returns true, prior unlock() operations on the same object synchronize 13 with (1.10) this operation.
- Throws: Nothing. 14

30.3.2.1 Class timed_mutex

[thread.timedmutex.class]

```
namespace std {
 class timed_mutex {
  public:
    timed_mutex();
    ~timed_mutex();
    timed_mutex(const timed_mutex&) = delete;
    timed_mutex& operator=(const timed_mutex&) = delete;
    void lock();
    bool try_lock();
    template <class Duration>
      bool timed_lock(const Duration& rel_time);
    bool timed_lock(const system_time& abs_time);
    void unlock();
    typedef implementation-defined native_handle_type; // See 30.1.3
    native_handle_type native_handle();
                                                        // See 30.1.3
 };
}
```

- The class timed_mutex provides a non-recursive mutex with exclusive ownership semantics. If one thread owns a timed_mutex object, attempts by another thread to acquire ownership of that object will fail (for try_lock()) or block (for lock() and timed_lock()) until the owning thread has released ownership with a call to unlock() or the call to timed_lock() times out (having failed to obtain ownership).
- 2 The class timed_mutex shall satisfy all of the TimedMutex requirements (30.3.2). It shall be a standard-layout class (9).
- The behavior of a program is undefined if:
 - it destroys a timed_mutex object owned by any thread,
 - a thread that owns a timed_mutex object calls lock(), try_lock() or either overload of timed_lock() on that object, or
 - a thread terminates while owning a timed_mutex object.

30.3.2.2 Class recursive_timed_mutex

[thread.timedmutex.recursive]

```
namespace std {
  class recursive_timed_mutex {
 public:
    recursive_timed_mutex();
    ~recursive_timed_mutex();
    recursive_timed_mutex(const recursive_timed_mutex&) = delete;
    recursive_timed_mutex& operator=(const recursive_timed_mutex&) = delete;
    void lock();
    bool try_lock();
    template <class Duration>
      bool timed_lock(const Duration& rel_time);
    bool timed_lock(const system_time& abs_time);
    void unlock();
    typedef implementation-defined native_handle_type; // See 30.1.3
                                                        // See 30.1.3
    native_handle_type native_handle();
  };
}
```

- The class recursive_timed_mutex provides a recursive mutex with exclusive ownership semantics. If one thread owns a recursive_timed_mutex object, attempts by another thread to acquire ownership of that object will fail (for try_lock()) or block (for lock() or timed_lock()) until the owning thread has completely released ownership or the call to timed_lock() times out (having failed to obtain ownership).
- 2 The class recursive_timed_mutex shall satisfy all of the TimedMutex requirements (30.3.2). It shall be a standard-layout class (9).
- A thread that owns a recursive_timed_mutex object may acquire additional levels of ownership by calling lock(), try_lock() or timed_lock() on that object. It is unspecified how many levels of ownership may be acquired by a single thread. If a thread has already acquired the maximum level of ownership for a recursive_timed_mutex object,

additional calls to try_lock() or timed_lock() shall fail, and additional calls to lock() shall throw an exception of type std::system_error. A thread shall call unlock() once for each level of ownership acquired by calls to lock(), try_lock() and timed_lock(). Only when all levels of ownership have been released may ownership of the object be acquired by another thread.

- The behavior of a program is undefined if:
 - it destroys a recursive_timed_mutex object owned by any thread, or
 - a thread terminates while owning a recursive_timed_mutex object.

30.3.3 Locks [thread.lock]

A lock is an object that holds a reference to a mutex and may unlock the mutex during the lock's destruction (such as when leaving block scope). A thread of execution may use a lock to aid in managing mutex ownership in an exception safe manner. A lock is said to own a mutex if it is currently managing the ownership of that mutex for a thread of execution. A lock does not manage the lifetime of the mutex it references. [Note: Locks are intended to ease the burden of unlocking the mutex under both normal and exceptional circumstances. —end note]

Some lock constructors take tag types which describe what should be done with the mutex object during the lock's constuction.

```
namespace std {
  struct defer_lock_t { };
                                   // do not acquire ownership of the mutex
  struct try_to_lock_t { };
                                   // try to acquire ownership of the mutex
                                   // without blocking
  struct adopt_lock_t { };
                                   // assume the calling thread has already
                                   // obtained mutex ownership and manage it
  extern const defer_lock_t
                                 defer_lock;
  extern const try_to_lock_t try_to_lock;
  extern const adopt_lock_t
                                 adopt_lock;
```

An exception class lock_error is derived from std::exception and is used to indicate improper usage of locks such as locking a mutex that the lock already owns or unlocking a mutex that the lock does not own.

```
namespace std {
  class lock_error : public std::exception {
    virtual const char* what() const throw();
  };
}
```

30.3.3.1 Class template lock_guard

[thread.lock.guard]

```
namespace std {
 template <class Mutex>
  class lock_guard {
  public:
    typedef Mutex mutex_type;
```

2

3

4

5

6 7

8

unique_lock();

explicit unique_lock(mutex_type& m);
unique_lock(mutex_type& m, defer_lock_t);

```
explicit lock_guard(mutex_type& m);
       lock_guard(mutex_type& m, adopt_lock_t);
       ~lock_guard();
       lock_guard(lock_guard const&) = delete;
       lock_guard& operator=(lock_guard const&) = delete;
    private:
       // exposition only:
      mutex_type& pm;
    };
  }
An object of type lock_guard controls the ownership of a mutex object within a scope. A lock_guard object maintains
ownership of a mutex object throughout the lock_guard object's lifetime. The behavior of a program is undefined if
the mutex referenced by pm does not exist for the entire lifetime (3.8) of the lock_guard object.
explicit lock_guard(mutex_type& m);
      Precondition: If mutex_type is not a recursive mutex, the calling thread does not own the mutex m.
      Effects: m.lock()
      Postcondition: &pm == &m
lock_guard(mutex_type& m, adopt_lock_t);
      Precondition: The calling thread owns the mutex m.
      Postcondition: &pm == &m
      Throws: Nothing.
~lock_guard();
      Effects: pm.unlock()
      Throws: Nothing.
30.3.3.2 Class template unique_lock
                                                                                           [thread.lock.unique]
  namespace std {
    template <class Mutex>
    class unique_lock {
    public:
       typedef Mutex mutex_type;
       // 30.3.3.2.1 construct/copy/destroy
```

}

```
unique_lock(mutex_type& m, try_to_lock_t);
  unique_lock(mutex_type& m, adopt_lock_t);
  unique_lock(mutex_type& m, const system_time& abs_time);
  template <class Duration>
      unique_lock(mutex_type& m, const Duration& rel_time);
  ~unique_lock();
  unique_lock(unique_lock const&) = delete;
  unique_lock& operator=(unique_lock const&) = delete;
  unique_lock(unique_lock&& u);
 unique_lock& operator=(unique_lock&& u);
  // 30.3.3.2.2 locking
 void lock();
 bool try_lock();
  template <class Duration>
      bool timed_lock(const Duration& rel_time);
 bool timed_lock(const system_time& abs_time);
  void unlock();
  // 30.3.3.2.3 modifiers
 void swap(unique_lock&& u);
 mutex_type* release();
  // 30.3.3.2.4 observers
 bool owns_lock() const;
  explicit operator bool () const;
 mutex_type* mutex() const;
private:
 // exposition only:
 mutex_type* pm;
 bool owns;
};
template <class Mutex>
 void swap(unique_lock<Mutex>& x, unique_lock<Mutex>& y);
template <class Mutex>
 void swap(unique_lock<Mutex>&& x, unique_lock<Mutex>& y);
template <class Mutex>
 void swap(unique_lock<Mutex>& x, unique_lock<Mutex>&& y);
```

1 An object of type unique_lock controls the ownership of a mutex within a scope. Mutex ownership may be acquired at construction or after construction, and may be transferred, after acquisition, to another unique_lock object. Objects of type unique_lock are not copyable but are movable. The behavior of a program is undefined if the contained pointer pm is not null and the mutex pointed to by pm does not exist for the entire remaining lifetime (3.8) of the unique_lock object.

```
30.3.3.2.1 unique_lock constructors, destructor, and assignment
                                                                                          [thread.lock.unique.cons]
    unique_lock();
          Effects: Constructs an object of type unique_lock.
 1
          Postconditions: pm == 0 and owns == false.
2
3
          Throws: Nothing.
    explicit unique_lock(mutex_type& m);
          Precondition: If mutex_type is not a recursive mutex the calling thread does not own the mutex.
4
          Effects: Constructs an object of type unique_lock and calls m.lock().
5
          Postconditions: pm == &m and owns == true.
6
    unique_lock(mutex_type& m, defer_lock_t);
7
          Precondition: If mutex_type is not a recursive mutex the calling thread does not own the mutex.
          Effects: Constructs an object of type unique_lock.
8
          Postconditions: pm == &m and owns == false.
9
          Throws: Nothing.
10
    unique_lock(mutex_type& m, try_to_lock_t);
          Precondition: If mutex_type is not a recursive mutex the calling thread does not own the mutex.
11
12
          Effects: Constructs an object of type unique_lock and calls m.try_lock().
          Postconditions: pm == &m and owns == res, where res is the value returned by the call to m.try_lock().
13
14
          Throws: Nothing.
    unique_lock(mutex_type& m, adopt_lock_t);
          Precondition: The calling thread own the mutex.
15
          Effects: Constructs an object of type unique_lock.
16
          Postconditions: pm == &m and owns == true.
17
          Throws: Nothing.
18
    unique_lock(mutex_type& m, const system_time& abs_time);
          Precondition: If mutex_type is not a recursive mutex the calling thread does not own the mutex.
19
          Effects: Constructs an object of type unique_lock and calls m.timed_lock(abs_time).
20
```

```
Postconditions: pm == &m and owns == res, where res is the value returned by the call to m.timed_lock(abs_-
21
          time).
22
          Throws: Nothing.
    template <class Duration>
      unique_lock(mutex_type& m, const Duration& rel_time);
          Remark: The implementation shall ensure that only Duration types (») will bind to this constructor.
23
          Precondition: If mutex_type is not a recursive mutex the calling thread does not own the mutex.
24
          Effects: Constructs an object of type unique_lock and calls m.timed_lock(rel_time).
25
          Postconditions: pm == &m and owns == res, where res is the value returned by the call to m.timed_lock(rel_-
26
          time).
          Throws: Nothing.
27
    unique_lock(unique_lock&& u);
          Postconditions: pm == u_p.pm and owns == u_p.owns (where u_p is the state of u just prior to this construc-
28
          tion), u.pm == 0 and u.owns == false.
          Throws: Nothing.
29
    unique_lock& operator=(unique_lock&& u);
          Effects: If owns calls pm->unlock().
30
          Postconditions: pm == u_p.pm and owns == u_p.owns (where u_p is the state of u just prior to this construc-
31
          tion), u.pm == 0 and u.owns == false.
          Throws: Nothing.
32
          [Note: With a recursive mutex it is possible for both *this and u to own the same mutex before the assignment.
33
          In this case, *this will own the mutex after the assignment and u will not. — end note]
    "unique_lock();
          Effects: If owns calls pm->unlock().
34
          Throws: Nothing.
35
    30.3.3.2.2 unique_lock locking
                                                                                        [thread.lock.unique.locking]
    void lock();
          Effects: pm->lock()
1
          Postcondition: owns == true
2
          Throws: lock_error if on entry owns is true or pm is null.
3
    bool try_lock();
```

```
Effects: pm->try_lock()
4
         Returns: The value returned by the call to try_lock().
5
         Postcondition: owns == res, where res is the value returned by the call to try_lock().
6
         Throws: lock_error if on entry owns is true or pm is null.
    bool timed_lock(const system_time& abs_time);
8
         Effects: pm->timed_lock(abs_time)
9
         Returns: The value returned by the call to timed_lock(abs_time).
10
         Postcondition: owns == res, where res is the value returned by the call to timed_lock(abs_time).
11
         Throws: lock_error if on entry owns is true or pm is null.
    template <class Duration>
      bool timed_lock(const Duration& rel_time);
         Effects: pm->timed_lock(rel_time)
12
         Returns: The value returned by the call to timed_lock(rel_time).
13
14
         Postcondition: owns == res, where res is the value returned by the call to timed_lock(rel_time).
         Throws: lock_error if on entry owns is true or pm is null.
15
    void unlock();
16
         Effects: pm->unlock()
         Postcondition: owns == false
17
         Throws: lock_entry if on entry owns is false.
18
    30.3.3.2.3 unique_lock modifiers
                                                                                        [thread.lock.unique.mod]
    void swap(unique_lock&& u);
         Effects: Swaps the data members of *this and u.
1
         Throws: Nothing.
2
    mutex_type *release();
3
         Returns: The previous value of pm.
         Postconditions: pm == 0 and owns == false.
4
         Throws: Nothing.
5
    template <class Mutex>
      void swap(unique_lock<Mutex>& x, unique_lock<Mutex>& y);
    template <class Mutex>
      void swap(unique_lock<Mutex>&& x, unique_lock<Mutex>& y);
```

```
template <class Mutex>
     void swap(unique_lock<Mutex>& x, unique_lock<Mutex>&& y);
        Effects: x.swap(y)
6
7
        Throws: Nothing.
   30.3.3.2.4 unique_lock observers
                                                                                       [thread.lock.unique.obs]
   bool owns_lock() const;
        Returns: owns
1
2
        Throws: Nothing.
   explicit operator bool() const;
        Returns: owns
3
        Throws: Nothing.
4
   mutex_type *mutex() const;
5
        Returns: pm
        Throws: Nothing.
6
```

30.3.4 Generic locking algorithms

[thread.lock.algorithm]

```
template <class L1, class L2, class... L3> int try_lock(L1&, L2&, L3&...);
```

- Requires: Each template parameter type shall meet the Mutex requirements, except that a call to try_lock() 1 may throw an exception. [Note: The unique_lock class template meets these requirements when suitably instantiated. — end note]
- Effects: Calls try_lock() for each argument in order beginning with the first until all arguments have been 2 processed or a call to try_lock() fails, either by returning false or by throwing an exception. If a call to try_lock() fails, unlock() shall be called for all prior arguments.
- Returns: -1 if all calls to try_lock() returned true, otherwise a 0-based index value that indicates the argument 3 for which try_lock() returned false. [Note: On return, either all arguments will be locked or none will be locked. — end note]

```
template <class L1, class L2, class... L3> void lock(L1&, L2&, L3&...);
```

- Requires: Each template parameter type shall meet the Mutex requirements, except that a call to try_lock() 4 may throw an exception. [Note: The unique_lock class template meets these requirements when suitably instantiated. — end note]
- Effects: All arguments are locked via a sequence of calls to lock(), try_lock(), or unlock() on each argu-5 ment. The sequence of calls shall not result in deadlock, but is otherwise unspecified. [Note: A deadlock avoidance algorithm such as try-and-back-off must be used, but the specific algorithm is not specified to avoid over-

constraining implementations. — end note] If a call to lock() or try_lock() throws an exception, unlock() shall be called for any argument that had been locked by a call to lock() or try_lock().

30.3.5 Call once [thread.once]

The class once_flag is an opaque data structure that call_once uses to initialize data without causing a data race or deadlock.

30.3.5.1 Struct once_flag

[thread.once.onceflag]

```
constexpr once_flag();
```

- Effects: Constructs an object of type once_flag.
- 2 Synchronization: The construction of a once_flag object is not synchronized.
- *Postcondition:* The object's internal state is set to indicate to an invocation of call_once with the object as its initial argument that no function has been called.

30.3.5.2 Function call_once

1

[thread.once.callonce]

```
template<class Callable, class ...Args>
  void call_once(once_flag& flag, Callable func, Args&&... args);
```

- Requires: The template parameters Callable and each Ti in Args shall be CopyConstructible if an Ivalue and otherwise MoveConstructible. *INVOKE* (func, w1, w2, ..., wN) (20.5.2) shall be a valid expression for some values w1, w2, ..., wN, where N == sizeof...(Args).
- 2 Effects: Calls to call_once on the same once_flag object are serialized. If there has been a prior effective call to call_once on the same once_flag object, the call to call_once returns without invoking func. If there has been no prior effective call to call_once on the same once_flag object, the argument func (or a copy thereof) is called as if by invoking func(args). The call to call_once is effective if and only if func(args) returns without throwing an exception. If an exception is thrown it is propagated to the caller.
- 3 Synchronization: The completion of an effective call to call_once on a once_flag object synchronizes with (1.10) all subsequent calls to call_once on the same once_flag object.
- 4 Throws: std::system_error when the effects cannot be achieved, or any exception thrown by func.

[Example:

```
// global flag, regular function
void init();
std::once_flag flag;

void f() {
   std::call_once(flag,init);
}

// function static flag, function object
struct initializer {
```

```
void operator()();
 };
 void g() {
   static std::once_flag flag2;
   std::call_once(flag2,initializer);
 // object flag, member function
 class information {
   std::once_flag verified;
   void verifier();
 public:
   void verify() { std::call_once(verified,verifier); }
— end example ]
```

30.4 Condition variables [thread.condition]

Condition variables provide synchronization primitives used to block a thread until notified by some other thread that some condition is met or until a system time is reached. Class condition_variable provides a condition variable that can only wait on a Lock, allowing maximum efficiency on some platforms. Class condition_variable_any provides a general condition variable that can wait on user-supplied lock types.

- 2 Condition variables permit concurrent invocation of the wait, timed_wait, notify_one and notify_all member functions.
- The execution of notify_one and notify_all shall be atomic. The execution of wait and timed_wait shall be performed in three atomic parts:
 - 1. the release of the mutex, and entry into the waiting state;
 - 2. the unblocking of the wait; and
 - 3. the reacquisition of the lock.
- The implementation shall behave as if notify_one, notify_all, and each part of the wait and timed_wait executions are executed in some unspecified total order.
- Condition variable construction and destruction need not be synchronized.

Header condition_variable synopsis

```
namespace std {
 class condition_variable;
  class condition_variable_any;
```

30.4.1 Class condition_variable

[thread.condition.condvar]

```
namespace std {
       class condition_variable {
       public:
         condition_variable();
         ~condition_variable();
         condition_variable(const condition_variable&) = delete;
         condition_variable& operator=(const condition_variable&) = delete;
         void notify_one();
         void notify_all();
         void wait(unique_lock<mutex>& lock);
         template <class Predicate>
           void wait(unique_lock<mutex>& lock, Predicate pred);
         template <class Duration>
           bool timed_wait(unique_lock<mutex>& lock, const Duration& rel_time);
         bool timed_wait(unique_lock<mutex>& lock, const system_time& abs_time);
         template <class Predicate>
           bool timed_wait(unique_lock<mutex>& lock, const system_time& abs_time,
                            Predicate pred);
         template <class Duration, class Predicate>
           bool timed_wait(unique_lock<mutex>& lock, const Duration& rel_time, Predicate pred);
         typedef implementation-defined native_handle_type; // See 30.1.3
         native_handle_type native_handle();
                                                                // See 30.1.3
     }
  The class condition_variable shall be a standard-layout class (9).
   condition_variable();
        Effects: Constructs an object of type condition_variable.
2
   ~condition_variable();
        Precondition: There shall be no thread blocked on *this. [Note: That is, all threads shall have been notified;
3
        they may subsequently block on the lock specified in the wait. Beware that destroying a condition_variable
        object while the corresponding predicate is false is likely to lead to undefined behavior. — end note]
        Effects: Destroys the object.
4
        Throws: Nothing.
5
   void notify_one();
        Effects: If any threads are blocked waiting for *this, unblocks one of those theads.
6
   void notify_all();
        Effects: Unblocks all threads that are blocked waiting for *this.
7
```

```
void wait(unique_lock<mutex>& lock);
```

- Precondition: lock is locked by the calling thread, and either 8
 - no other thread is waiting on this condition_variable object or
 - lock.mutex() returns the same value for each of the lock arguments supplied by all concurrently waiting threads (via wait or timed_wait).
- 9 Effects:
 - Atomically calls lock.unlock() and blocks on *this.
 - When unblocked, calls lock.lock() (possibly blocking on the lock) and returns.
 - The function will unblock when signaled by a call to notify_one(), a call to notify_all(), or spuriously.
 - If the function exits via an exception, lock.unlock() shall be called prior to exiting the function scope.
- Postcondition: lock is locked by the calling thread. 10
- Throws: std::system_error when the effects or postcondition cannot be achieved. 11

```
template <class Predicate>
      void wait(unique_lock<mutex>& lock, Predicate pred);
         Effects:
12
           while (!pred())
             wait(lock);
```

- Precondition: lock is locked by the calling thread, and either
 - no other thread is waiting on this condition_variable object or

bool timed_wait(unique_lock<mutex>& lock, const system_time& abs_time);

- lock.mutex() returns the same value for each of the lock arguments supplied by all concurrently waiting threads (via wait or timed_wait).
- 14 Effects:

13

- Atomically calls lock.unlock() and blocks on *this.
- When unblocked, calls lock.lock() (possibly blocking on the lock) and returns.
- The function will unblock when signaled by a call to notify_one(), a call to notify_all(), by the current time exceeding abs_time, or spuriously.
- If the function exits via an exception, lock.unlock() shall be called prior to exiting the function scope.
- Postcondition: lock is locked by the calling thread. 15
- Returns: false if the call is returning because the time specified by abs_time was reached, otherwise true. 16
- Throws: std::system_error when the returned value, effects, or postcondition cannot be achieved. 17

```
template <class Duration>
      bool timed_wait(unique_lock<mutex>& lock, const Duration& rel_time);
           timed_wait(lock, std::get_system_time() + rel_time)
         Returns: false if the call is returning because the time duration specified by rel_time has elapsed, otherwise
18
         true.
    template <class Predicate>
      bool timed_wait(unique_lock<mutex>& lock, const system_time& abs_time,
                       Predicate pred);
19
         Effects:
           while (!pred())
              if (!timed_wait(lock, abs_time))
               return pred();
           return true;
20
         Returns: pred()
         [Note: The returned value indicates whether the predicate evaluates to true regardless of whether the timeout
21
         was triggered. — end note]
    template <class Duration, class Predicate>
      bool timed_wait(unique_lock<mutex>& lock, const Duration& rel_time, Predicate pred);
22
         Effects:
           timed_wait(lock, std::get_system_time() + rel_time, std::move(pred))
         [Note: There is no blocking if pred() is initially true, even if the timeout has already expired. — end note]
23
         Returns: pred()
24
25
         [Note: The returned value indicates whether the predicate evaluates to true regardless of whether the timeout
         was triggered. — end note]
    30.4.2 Class condition_variable_any
                                                                                  [thread.condition.condvarany]
   A Lock type shall meet the requirements for a Mutex type, except that try_lock is not required. [Note: All of the
    standard mutex types meet this requirement. — end note]
      namespace std {
        class condition_variable_any {
        public:
          condition_variable_any();
          ~condition_variable_any();
          condition_variable_any(const condition_variable_any&) = delete;
          condition_variable_any& operator=(const condition_variable_any&) = delete;
```

```
void notify_one();
         void notify_all();
         template <class Lock>
            void wait(Lock& lock);
         template <class Lock, class Predicate>
            void wait(Lock& lock, Predicate pred);
         template <class Lock>
           bool timed_wait(Lock& lock, const system_time& abs_time);
         template <class Lock, class Duration>
           bool timed_wait(Lock& lock, const Duration& rel_time);
         template <class Lock, class Predicate>
           bool timed_wait(Lock& lock, const system_time& abs_time, Predicate pred);
         template <class Lock, class Duration, class Predicate>
           bool timed_wait(Lock& lock, const Duration& rel_time, Predicate pred);
         typedef implementation-defined native_handle_type; // See 30.1.3
         native_handle_type native_handle();
       };
     }
   condition_variable_any();
2
         Effects: Constructs an object of type condition_variable_any.
   ~condition_variable_any();
         Precondition: There shall be no thread blocked on *this. [Note: That is, all threads shall have been notified; they
3
         may subsequently block on the lock specified in the wait. Beware that destroying a condition_variable_any
         object while the corresponding predicate is false is likely to lead to undefined behavior. — end note]
         Effects: Destroys the object.
4
         Throws: Nothing.
5
   void notify_one();
         Effects: If any threads are blocked waiting for *this, unblocks one of those theads.
6
   void notify_all();
         Effects: Unblocks all threads that are blocked waiting for *this.
7
   template <class Lock>
     void wait(Lock& lock);
         Effects:
8

    Atomically calls lock.unlock() and blocks on *this.

          — When unblocked, calls lock.lock() (possibly blocking on the lock) and returns.
          — The function will unblock when signaled by a call to notify_one(), a call to notify_all(), or spuriously.
          — If the function exits via an exception, lock.unlock() shall be called prior to exiting the function scope.
```

```
9
          Postcondition: lock is locked by the calling thread.
          Throws: std::system_error when the effects or postcondition cannot be achieved.
10
    template <class Lock, class Predicate>
      void wait(Lock& lock, Predicate pred);
11
          Effects:
            while (!pred())
              wait(lock);
    template <class Lock>
      bool timed_wait(Lock& lock, const system_time& abs_time);
12
          Effects:
           — Atomically calls lock.unlock() and blocks on *this.
           — When unblocked, calls lock.lock() (possibly blocking on the lock) and returns.
           — The function will unblock when signaled by a call to notify_one(), a call to notify_all(), by the current
               time exceeding abs_time, or spuriously.
           — If the function exits via an exception, lock.unlock() shall be called prior to exiting the function scope.
          Postcondition: lock is locked by the calling thread.
13
          Returns: false if the call is returning because the time specified by abs_time was reached, otherwise true.
14
          Throws: std::system_error when the returned value, effects, or postcondition cannot be achieved.
    template <class Lock, class Duration>
      bool timed_wait(Lock& lock, const Duration& rel_time);
16
          Effects:
            timed_wait(lock, std::get_system_time() + rel_time)
          Returns: false if the call is returning because the time duration specified by rel_time has elapsed, otherwise
17
          true.
    template <class Lock, class Predicate>
      bool timed_wait(Lock& lock, const system_time& abs_time, Predicate pred);
18
          Effects:
            while (!pred())
              if (!timed_wait(lock, abs_time))
                return pred();
            return true;
          Returns: pred()
19
          [Note: The returned value indicates whether the predicate evaluates to true regardless of whether the timeout
20
          was triggered. — end note]
```

21

22

23

```
template <class Lock, class Duration, class Predicate>
bool timed_wait(Lock& lock, const Duration& rel_time, Predicate pred);

Effects:
    timed_wait(lock, std::get_system_time() + rel_time, std::move(pred))

[Note: There is no blocking if pred() is initially true, even if the timeout has already expired. — end note]

Returns: pred()
```

[*Note:* The returned value indicates whether the predicate evaluates to true regardless of whether the timeout was triggered. — *end note*]

Appendix A (informative) Grammar summary

[gram]

This summary of C++ syntax is intended to be an aid to comprehension. It is not an exact statement of the language. In particular, the grammar described here accepts a superset of valid C++ constructs. Disambiguation rules (6.8, 7.1, 10.2) must be applied to distinguish expressions from declarations. Further, access control, ambiguity, and type rules must be used to weed out syntactically valid but meaningless constructs.

A.1 Keywords [gram.key]

New context-dependent keywords are introduced into a program by typedef (7.1.3), namespace (7.3.1), class (clause 9), enumeration (7.2), and template (clause 14) declarations.

```
typedef-name:
      identifier
namespace-name:
      original-namespace-name
      namespace-alias
original-namespace-name:
      identifier
namespace-alias:
      identifier
class-name:
      identifier
      template-id
enum-name:
      identifier
template-name:
      identifier
```

Note that a typedef-name naming a class is also a class-name (9.1).

A.2 Lexical conventions [gram.lex]

hex-quad:

hexadecimal-digit hexadecimal-digit hexadecimal-digit

A.2 Lexical conventions Grammary 1134

```
universal-character-name:
       \u hex-quad
       \U hex-quad hex-quad
preprocessing-token:
      header-name
      identifier
      pp-number
      character-literal
      string-literal
      preprocessing-op-or-punc
      each non-white-space character that cannot be one of the above
token:
      identifier
      keyword
      literal
      operator
      punctuator
header-name:
       < h-char-sequence >
       " q-char-sequence "
h-char-sequence:
      h-char
      h	ext{-}char	ext{-}sequence \ h	ext{-}char
h-char:
      any member of the source character set except new-line and >
q-char-sequence:
      q-char
      q-char-sequence q-char
q-char:
      any member of the source character set except new-line and "
pp-number:
      digit
       . digit
      pp-number digit
      pp-number nondigit
      pp-number e sign
      pp-number E sign
      pp-number .
identifier:
      identifier-nondigit
      identifier identifier-nondigit
      identifier digit
identifier-nondigit:
      nondigit
      universal-character-name
      other implementation-defined characters
```

```
nondigit: one of
      abcdefghijklm
      nopqrstuvwxyz
      ABCDEFGHIJKLM
      N O P Q R S T U V W X Y Z \_
digit: one of
      0 1 2 3 4 5 6 7 8 9
preprocessing-op-or-punc: one of
                                  ]
      {
                                                        ##
                                                                   (
                       Γ
      <:
                       <%
                                  %>
                                             %:
                                                        %:%:
            :>
                                                                                         . . .
            delete
                       ?
                                  ::
      new
                                             %
                                                                   &
      +
                                                                                         \sim
      !
                                  >
                                                                                         %=
                                             +=
                                                                              /=
                                  <<
                                             >>
                                                        >>=
                                                                                         !=
      <=
                                  \Pi
                                                                                         ->
                                             compl
      and
            and_eq
                       bitand
                                  bitor
                                                        not
                                                                   not_eq
      or
            or_eq
                       xor
                                  xor_eq
literal:
      integer-literal
      character-literal
      floating-literal
      string-literal
      boolean-literal
      pointer-literal
integer-literal:
      decimal-literal integer-suffix_{opt}
      octal-literal integer-suffix<sub>opt</sub>
      hexadecimal-literal integer-suffix<sub>opt</sub>
decimal-literal:
      nonzero-digit
      decimal-literal digit
octal-literal:
      0
      octal-literal octal-digit
hexadecimal-literal:
      0x hexadecimal-digit
      OX hexadecimal-digit
      hexadecimal-literal hexadecimal-digit
nonzero-digit: one of
      1 2 3 4 5 6 7 8 9
octal-digit: one of
      0 1 2 3 4 5 6 7
hexadecimal-digit: one of
      0 1 2 3 4 5 6 7 8 9
      abcdef
      ABCDEF
```

A.2 Lexical conventions Grammary 1136

```
integer-suffix:
       unsigned-suffix long-suffix<sub>opt</sub>
       unsigned-suffix long-long-suffix_{opt}
       long-suffix unsigned-suffix<sub>opt</sub>
       long-long-suffix unsigned-suffix_{opt}
unsigned-suffix: one of
       u U
long-suffix: one of
       1 L
long-long-suffix: one of
       11 LL
character-literal:
       ' c-char-sequence'
       u' c-char-sequence'
       U' c-char-sequence '
       L' c-char-sequence '
c-char-sequence:
       c-char
       c-char-sequence c-char
c-char:
       any member of the source character set except
              the single-quote ', backslash \, or new-line character
       escape-sequence
       universal-character-name
escape-sequence:
       simple-escape-sequence
       octal-escape-sequence
       hexadecimal-escape-sequence
simple-escape-sequence: one of
       \', \" \? \\
       \a \b \f \n \r \t \v
octal-escape-sequence:
       \setminus \mathit{octal-digit}
       \ octal-digit octal-digit
       \ octal-digit octal-digit octal-digit
hexadecimal-escape-sequence:
       \x hexadecimal-digit
       hexadecimal-escape-sequence hexadecimal-digit
floating-literal:
       fractional-constant exponent-part_{opt} floating-suffix_{opt}
       digit-sequence exponent-part floating-suffix<sub>opt</sub>
fractional-constant:
       digit-sequence opt . digit-sequence
       digit-sequence .
```

```
exponent-part:
       e sign_{opt} digit-sequence
       \verb"E" sign"_{opt} digit-sequence"
sign: one of
       + -
digit-sequence:
       digit
       digit-sequence digit
floating-suffix: one of
       f 1 F L
string-literal:
       " s-char-sequence_{opt} "
       u8" s-char-sequence<sub>opt</sub> "
       u" s-char-sequenceopt "
       U" s-char-sequence<sub>opt</sub> "
       L" s-char-sequence opt "
       R raw-string
       u8R raw-string
       uR raw-string
       UR raw-string
       LR raw-string
s-char-sequence:
       s-char
       s-char-sequence s-char
s-char:
       any member of the source character set except
              the double-quote ", backslash \, or new-line character
       escape-sequence
       universal-character-name
raw-string:
       " d-char-sequence_{opt} [ r-char-sequence_{opt} ] d-char-sequence_{opt} "
r-char-sequence:
       r-char
       r-char-sequence r-char
r-char:
       any member of the source character set, except
              (1), a backslash \ followed by a u or U, or
              (2), a right square bracket ] followed by the initial d-char-sequence
              (which may be empty) followed by a double quote ".
       universal-character-name
d-char-sequence:
       d-char
       d-char-sequence d-char
```

A.3 Basic concepts Grammary 1138

```
d-char:
              any member of the basic source character set except:
                     space, the left square bracket [, the right square bracket ],
                     and the control characters representing horizontal tab,
                     vertical tab, form feed, and newline.
       boolean-literal:
             false
              true
       pointer-literal:
             nullptr
A.3 Basic concepts
                                                                                                                      [gram.basic]
       translation-unit:
             declaration-seq<sub>opt</sub>
A.4 Expressions
                                                                                                                      [gram.expr]
       primary-expression:
             literal
             this
              (expression)
             id-expression
             lambda-expression
       id-expression:
             unqualified-id
             qualified-id
       unqualified-id:
             identifier
              operator-function-id
             conversion-function-id
              \sim class-name
             template-id
       qualified-id:
              ::_{opt} nested-name-specifier template<sub>opt</sub> unqualified-id
              :: identifier
              :: operator-function-id
              :: template-id
       nested-name-specifier:
             type-name::
             namespace-name ::
             nested-name-specifier identifier ::
             nested-name-specifier template_{opt} simple-template-id::
       lambda-expression:
              lambda-introducer lambda-parameter-declaration_{opt} compound-statement
       lambda-introducer:
              [ lambda-capture<sub>opt</sub> ]
```

1139 Grammar summary

```
lambda-capture:
      capture-default
       capture-list
      capture-default, capture-list
capture-default:
capture-list:
      capture
      capture-list , capture
capture:
       identifier
       & identifier
       this
lambda-parameter-declaration:
       \overline{\text{(}lambda-parameter-dec} laration-list_{opt}\text{ )} exception-specification_{opt} lambda-return-type-clause_{opt}
lambda-parameter-declaration-list:
       lambda-parameter
       lambda-parameter\ ,\ lambda-parameter-declaration-list
lambda-parameter:
       decl-specifier-seq declarator
lambda-return-type-clause:
       -> type-id
postfix-expression:
      primary-expression
      postfix-expression [ expression ]
      postfix-expression ( expression-list_{opt} )
      simple-type-specifier ( expression-list_{opt} )
      typename-specifier ( expression-list_{opt} )
      postfix-expression . template<sub>opt</sub> id-expression
      postfix-expression -> template<sub>opt</sub> id-expression
      postfix-expression . pseudo-destructor-name
      postfix-expression -> pseudo-destructor-name
      postfix-expression ++
      postfix-expression --
       dynamic_cast < type-id > ( expression )
       static_cast < type-id > ( expression )
      reinterpret_cast < type-id > ( expression )
       const_cast < type-id > ( expression )
       typeid (expression)
       typeid (type-id)
expression-list:
      assignment-expression ... opt
       expression-list, assignment-expression...opt
```

A.4 Expressions Grammary 1140

```
pseudo-destructor-name:
       ::_{opt} nested-name-specifier_{opt} type-name ::\sim type-name
       ::_{opt} nested-name-specifier template simple-template-id ::\sim type-name
       ::_{opt} nested-name-specifier_{opt} \sim type-name
unary-expression:
      postfix-expression
       ++ cast-expression
       -- cast-expression
      unary-operator cast-expression
      sizeof unary-expression
       sizeof (type-id)
      {\tt sizeof} ... ( identifier )
      alignof (type-id)
      new-expression
      delete-expression
unary-operator: one of
      * & + - ! \sim
new-expression:
       ::_{opt} new new-placement_{opt} new-type-id new-initializer_{opt}
       ::_{opt} new new-placement_{opt} ( type-id ) new-initializer_{opt}
new-placement:
       ( expression-list )
new-type-id:
       type-specifier-seq new-declarator<sub>opt</sub>
new-declarator:
      ptr-operator new-declarator<sub>opt</sub>
      direct-new-declarator
direct-new-declarator:
       [ expression ]
      direct-new-declarator [constant-expression]
new-initializer:
       ( expression-list_{opt} )
delete-expression:
       :: opt delete cast-expression
       ::_{opt} delete [ ] cast-expression
cast-expression:
      unary-expression
       (type-id) cast-expression
pm-expression:
      cast-expression
      pm-expression .* cast-expression
      pm-expression ->* cast-expression
```

```
multiplicative-expression:
      pm-expression
      multiplicative-expression * pm-expression
      multiplicative-expression / pm-expression
      multiplicative-expression % pm-expression
additive-expression:
      multiplicative-expression
      additive \hbox{-} expression + multiplicative \hbox{-} expression
      additive-expression - multiplicative-expression
shift-expression:
      additive-expression
      shift-expression << additive-expression
      shift-expression >> additive-expression
relational-expression:
      shift-expression
      relational-expression < shift-expression
      relational-expression > shift-expression
      relational-expression <= shift-expression
      relational-expression >= shift-expression
equality-expression:
      relational-expression
      equality-expression == relational-expression
      equality-expression != relational-expression
and-expression:
      equality-expression
      and-expression & equality-expression
exclusive-or-expression:
      and-expression
      exclusive-or-expression ^ and-expression
inclusive-or-expression:
      exclusive-or-expression
      inclusive-or-expression | exclusive-or-expression
logical-and-expression:
      inclusive-or-expression
      logical-and-expression && inclusive-or-expression
logical-or-expression:
      logical-and-expression
      logical-or-expression || logical-and-expression
conditional-expression:
      logical-or-expression
      logical-or-expression? expression: assignment-expression
```

A.5 Statements Grammar summary 1142

[gram.stmt]

```
throw-expression
       assignment-operator: one of
             = *= /= %= += -= >>= <<= &= ^= |=
       expression:
             assignment-expression
              expression, assignment-expression
       constant-expression:
             conditional-expression
A.5 Statements
       statement:
             labeled-statement
              expression-statement
             compound-statement
             selection-statement
             iteration-statement
             jump-statement
             declaration-statement
             try-block
       labeled-statement:
             identifier: statement
              case constant-expression: statement
             default : statement
       expression-statement:
             expression<sub>opt</sub>;
       compound-statement:
              { statement-seq<sub>opt</sub> }
       statement-seq:
             statement
             statement-seq statement
       selection-statement:
             if (condition) statement
              if (condition) statement else statement
              switch (condition) statement
       condition:
             expression
             type-specifier-seq declarator = assignment-expression
       iteration-statement:
             while (condition) statement
             do statement while (expression);
              \  \  \, \textbf{for} \  \, (\textit{for-init-statement condition}_{opt} \ ; \ \textit{expression}_{opt} \ ) \ \textit{statement}
```

logical-or-expression assignment-operator assignment-expression

assignment-expression:

conditional-expression

for-init-statement:

alignment-specifier

[gram.dcl]

```
expression-statement
             simple-declaration
      jump-statement:
             break ;
             continue;
             return expression<sub>opt</sub>;
             goto identifier ;
      declaration-statement:
             block-declaration
A.6 Declarations
      declaration-seq:
             declaration
             declaration-seq declaration
      declaration:
             block-declaration
             function-definition
             template-declaration
             explicit-instantiation
             explicit-specialization
             linkage-specification
             namespace-definition
      block-declaration:
             simple-declaration
             asm-definition
             namespace-alias-definition
             using-declaration
             using-directive
             static_assert-declaration
             alias-declaration
      alias-declaration:
             using identifier = type-id
      simple-declaration:
             decl-specifier-seq_{opt} init-declarator-list_{opt};
      static_assert-declaration:
             static_assert ( constant-expression , string-literal ) ;
      decl-specifier:
             storage-class-specifier
             type-specifier
             function-specifier
             friend
             {\tt typedef}
             constexpr
```

A.6 Declarations Grammary 1144

```
decl-specifier-seq:
       decl-specifier-seq<sub>opt</sub> decl-specifier
storage-class-specifier:
       register
       static
       extern
       mutable
function-specifier:
       inline
       virtual
       explicit
typedef-name:
       identifier
type	ext{-}specifier:
       simple-type-specifier
       class-specifier
       enum-specifier
       elaborated-type-specifier
       typename-specifier
       cv-qualifier
type-specifier-seq:
       type-specifier type-specifier-seq<sub>opt</sub>
simple-type-specifier:
       ::_{opt} nested-name-specifier_{opt} type-name
       :: opt nested-name-specifier template simple-template-id
       char
       char16_t
       char32_t
       wchar_t
       bool
       short
       int
       long
       signed
       unsigned
       float
       double
       void
       auto
       decltype ( expression )
type-name:
       class-name
       enum-name
       typedef-name
```

```
elaborated-type-specifier:
      class-key:: opt nested-name-specifier opt identifier
      class-key::_{opt} nested-name-specifier_{opt} template_{opt} simple-template-id
      enum-key::opt nested-name-specifieropt identifier
alignment-specifier:
      alignas (constant-expression)
       alignas (type-id)
enum-name:
      identifier
enum-specifier:
      enum-key identifier<sub>opt</sub> enum-base<sub>opt</sub> { enumerator-list<sub>opt</sub> }
      enum-key identifier<sub>opt</sub> enum-base<sub>opt</sub> { enumerator-list , }
enum-key:
       enum
       enum class
      enum struct
enum-base:
       : type-specifier-seq
enumerator-list:
      enumerator-definition
       enumerator-list, enumerator-definition
enumerator-definition:
      enumerator
       enumerator = constant-expression
enumerator:
      identifier
namespace-name:
      original-namespace-name
      namespace-alias
original-namespace-name:
      identifier
namespace-definition:
      named-namespace-definition
      unnamed-namespace-definition
named-namespace-definition:
      original-namespace-definition
      extension-namespace-definition
original-namespace-definition:
       inline<sub>opt</sub> namespace identifier { namespace-body }
extension-namespace-definition:
       inline<sub>opt</sub> namespace original-namespace-name { namespace-body }
unnamed-namespace-definition:
       inline<sub>opt</sub> namespace { namespace-body }
namespace-body:
      declaration-seq_{opt}
```

A.7 Declarators Grammar summary 1146

namespace-alias:

```
identifier
       namespace-alias-definition:
              namespace identifier = qualified-namespace-specifier ;
       qualified-namespace-specifier:
               :: opt nested-name-specifier opt namespace-name
       using-declaration:
              using typename_{opt} ::_{opt} nested-name-specifier unqualified-id;
              using :: unqualified-id;
       using-directive:
              using namespace ::_{opt} nested-name-specifier _{opt} namespace-name;
       asm-definition:
              asm (string-literal);
       linkage-specification:
              extern string-literal { declaration-seq<sub>opt</sub> }
              extern string-literal declaration
A.7 Declarators
                                                                                                                               [gram.decl]
       init-declarator-list:
              init-declarator
              init-declarator-list, init-declarator
       init-declarator:
              declarator initializeropt
       declarator:
              direct-declarator
              ptr-operator declarator
       direct-declarator:
              declarator-id
              direct-declarator (parameter-declaration-clause)
                      cv-qualifier-seq<sub>opt</sub> ref-qualifier<sub>opt</sub> exception-specification<sub>opt</sub>
              direct-declarator (parameter-declaration-clause)
                      cv-qualifier-seq_{opt} \ \ ref-qualifier_{opt} \ \ exception-specification_{opt} \ \ \neg \gt type-id
              direct-declarator [constant-expression<sub>opt</sub>]
               ( declarator )
       ptr-operator:
              * cv-qualifier-seq<sub>opt</sub>
              &
              &&
               ::_{opt} nested-name-specifier * cv-qualifier-seq_opt
       cv-qualifier-seq:
              cv-qualifier cv-qualifier-seq<sub>opt</sub>
       cv-qualifier:
              const
              volatile
```

```
ref-qualifier:
        Хr.
        &&
declarator-id:
        \dots_{opt} id-expression
        ::_{opt} nested-name-specifier_{opt} class-name
type-id:
       type-specifier-seq abstract-declarator<sub>opt</sub>
type-specifier-seq:
       type-specifier type-specifier-seq<sub>opt</sub>
abstract-declarator:
       ptr-operator abstract-declarator<sub>opt</sub>
       direct-abstract-declarator
direct-abstract-declarator:
       direct-abstract-declarator_{opt} ( parameter-declaration-clause )
               cv-qualifier-seq<sub>opt</sub> ref-qualifier<sub>opt</sub> exception-specification<sub>opt</sub>
        direct-abstract-declarator_{opt} ( parameter-declaration-clause )
                cv-qualifier-seq_{opt} ref-qualifier_opt exception-specification_{opt} -> type-id
        direct-abstract-declarator_{opt} [ constant-expression_{opt} ]
        ( abstract-declarator )
parameter-declaration-clause:
       parameter-declaration-listopt ...opt
       parameter-declaration-list, ...
parameter-declaration-list:
       parameter-declaration
       parameter-declaration-list, parameter-declaration
parameter-declaration:
       decl-specifier-seq declarator
       decl-specifier-seq declarator = assignment-expression
       decl-specifier-seq abstract-declarator<sub>opt</sub>
       decl-specifier-seq abstract-declarator<sub>opt</sub> = assignment-expression
function-definition:
       decl-specifier-seq<sub>opt</sub> declarator function-body
       decl-specifier-seq_opt declarator = default ;
        decl-specifier-seq_{opt} declarator = delete ;
function-body:
       ctor-initializeropt compound-statement
       function-try-block
initializer:
        = initializer-clause
        ( expression-list )
```

A.8 Classes Grammar summary 1148

[gram.class]

```
assignment-expression
              { initializer-list , opt }
       initializer-list:
              initializer-clause ...opt
              initializer-list , initializer-clause ... opt
A.8 Classes
       class-name:
              identifier
              simple-template-id
       class-specifier:
              class-head { member-specification<sub>opt</sub> }
       class-head:
              class-key identifier<sub>opt</sub> base-clause<sub>opt</sub>
              class-key nested-name-specifier identifier base-clauseopt
              class-key nested-name-specifieropt simple-template-id base-clauseopt
       class-key:
              class
              struct
              union
       member-specification:
              member-declaration member-specification<sub>opt</sub>
              access-specifier: member-specification<sub>opt</sub>
       member-declaration:
              decl-specifier-seq_{opt} member-declarator-list_{opt};
              function-definition; opt
              :: opt nested-name-specifier template opt unqualified-id;
              using-declaration
              static_assert-declaration
              template-declaration
       member-declarator-list:
              member-declarator
              member-declarator-list, member-declarator
       member-declarator:
              declarator pure-specifier<sub>opt</sub>
              declarator constant-initializer<sub>opt</sub>
              identifier_{opt}: constant-expression
       pure-specifier:
              = 0
       constant-initializer:
              = constant-expression
```

initializer-clause:

operator-function-id:

operator operator

```
A.9 Derived classes
                                                                                                                     [gram.derived]
       base-clause:
              : base-specifier-list
       base-specifier-list:
              base-specifier ... opt
              base-specifier-list, base-specifier...opt
       base-specifier:
              ::_{opt} nested-name-specifier_{opt} class-name
              \verb|virtual|| access-specifier_{opt}| ::_{opt}|| nested-name-specifier_{opt}| class-name
              access-specifier virtual_{opt} ::_{opt} nested-name-specifier_{opt} class-name
       access-specifier:
              private
              protected
              public
                                                                                                                      [gram.special]
A.10 Special member functions
       conversion-function-id:
              operator conversion-type-id
       conversion-type-id:
              type-specifier-seq conversion-declarator_{opt}
       conversion-declarator:
              ptr-operator conversion-declarator<sub>opt</sub>
       ctor-initializer:
              : mem-initializer-list
       mem-initializer-list:
              mem-initializer . . . opt
              mem-initializer, mem-initializer-list ... opt
       mem-initializer:
              mem-initializer-id ( expression-list_{opt} )
       mem-initializer-id:
              ::_{opt} nested-name-specifier_{opt} class-name
              identifier
A.11 Overloading
                                                                                                                         [gram.over]
```

A.12 Templates Grammar summary 1150

```
operator: one of
     new
          delete
                   new[]
                            delete[]
                            /
                                                                           %=
     !
                                      +=
                                                                 /=
                            <<
                                     >>
                                               >>=
          &=
                   |=
                                                        <<=
                                                                           !=
                                                                 ==
                            11
     <=
          >=
                   &&
                                      ++
                                                                 ->*
     ()
          []
```

A.12 Templates [gram.temp]

```
template-declaration:
       export<sub>opt</sub> template < template-parameter-list > declaration
template-parameter-list:
      template-parameter
      template-parameter-list, template-parameter
template-parameter:
      type-parameter
      parameter-declaration
type-parameter:
      class ... _{opt} identifier _{opt}
       class identifier_{opt} = type-id
       \texttt{typename} \dots_{opt} \textit{identifier}_{opt}
       typename identifier_{opt} = type-id
       template < template-parameter-list > class ... opt identifier opt
      template < template-parameter-list > class identifier_{opt} = id-expression
simple-template-id:
      template-name < template-argument-list_{opt} >
template-id:
      simple-template-id
      operator-function-id < template-argument-list<sub>opt</sub> >
template-name:
      identifier
template-argument-list:
      template-argument ...opt
      template-argument-list, template-argument ... opt
template-argument:
      constant-expression
      type-id
      id-expression
typename-specifier:
       \verb"typename": :_{opt} \ \textit{nested-name-specifier identifier}
       typename ::_{opt} nested-name-specifier template_{opt} simple-template-id
explicit-instantiation:
       extern_{opt} template declaration
explicit-specialization:
      template < > declaration
```

A.13 Exception handling

[gram.except]

```
try-block:
             try compound-statement handler-seq
      function-try-block:
             try ctor-initializer<sub>opt</sub> compound-statement handler-seq
             handler handler-seqopt
      handler:
             catch (exception-declaration) compound-statement
      exception-declaration:
             type-specifier-seq declarator
             type-specifier-seq abstract-declarator
             type-specifier-seq
      throw-expression:
             throw assignment-expression<sub>opt</sub>
      exception-specification:
             throw (type-id-listopt)
      type-id-list:
             type-id ...opt
             type-id-list, type-id...opt
A.14 Preprocessing directives
```

[gram.cpp]

```
preprocessing-file:
       group_{opt}
group:
       group-part
       group group-part
group-part:
       if-section
       control-line
       text-line
       # non-directive
       if-group elif-groups_{opt} else-group_{opt} endif-line
if-group:
                           constant-expression new-line group<sub>opt</sub>
       # if
                           identifier new-line group<sub>opt</sub>
       # ifdef
       # ifndef
                           identifier new-line groupopt
elif-groups:
       elif-group
       elif-groups elif-group
```

```
elif-group:
                          constant-expression new-line group<sub>opt</sub>
       # elif
else-group:
                          new-line group<sub>opt</sub>
       # else
endif-line:
       # endif
                          new-line
control-line:
       # include
                          pp-tokens new-line
       # define
                          identifier replacement-list new-line
       # define
                          identifier\ lparen\ identifier\ list_{opt} ) replacement\ list\ new\ line
       # define
                          identifier lparen . . . ) replacement-list new-line
       # define
                          identifier lparen identifier-list, . . . ) replacement-list new-line
       # undef
                          identifier new-line
       # line
                          pp-tokens new-line
       # error
                          pp-tokensopt new-line
       # pragma
                          pp-tokensopt new-line
       # new-line
text-line:
       pp-tokensopt new-line
non-directive:
       pp-tokensopt new-line
lparen:
       a ( character not immediately preceded by white-space
identifier-list:
       identifier
       identifier-list, identifier
replacement\mbox{-}list:
       pp-tokens<sub>opt</sub>
pp-tokens:
       preprocessing-token
       pp-tokens preprocessing-token
new-line:
       the new-line character
```

Appendix B (informative) Implementation quantities

[implimits]

- Because computers are finite, C++ implementations are inevitably limited in the size of the programs they can successfully process. Every implementation shall document those limitations where known. This documentation may cite fixed limits where they exist, say how to compute variable limits as a function of available resources, or say that fixed limits do not exist or are unknown.
- 2 The limits may constrain quantities that include those described below or others. The bracketed number following each quantity is recommended as the minimum for that quantity. However, these quantities are only guidelines and do not determine compliance.
 - Nesting levels of compound statements, iteration control structures, and selection control structures [256].
 - Nesting levels of conditional inclusion [256].
 - Pointer, array, and function declarators (in any combination) modifying a class, arithmetic, or incomplete type in a declaration [256].
 - Nesting levels of parenthesized expressions within a full expression [256].
 - Number of characters in an internal identifier or macro name [1 024].
 - Number of characters in an external identifier [1 024].
 - External identifiers in one translation unit [65 536].
 - Identifiers with block scope declared in one block [1 024].
 - Macro identifiers simultaneously defined in one translation unit [65 536].
 - Parameters in one function definition [256].
 - Arguments in one function call [256].
 - Parameters in one macro definition [256].
 - Arguments in one macro invocation [256].
 - Characters in one logical source line [65 536].
 - Characters in a character string literal or wide string literal (after concatenation) [65 536].

- Size of an object [262 144].
- Nesting levels for #include files [256].
- Case labels for a switch statement (excluding those for any nested switch statements) [16 384].
- Data members in a single class [16 384].
- Enumeration constants in a single enumeration [4 096].
- Levels of nested class definitions in a single *member-specification* [256].
- Functions registered by atexit()[32].
- Direct and indirect base classes [16 384].
- Direct base classes for a single class [1 024].
- Members declared in a single class [4096].
- Final overriding virtual functions in a class, accessible or not [16 384].
- Direct and indirect virtual bases of a class [1 024].
- Static members of a class [1 024].
- Friend declarations in a class [4 096].
- Access control declarations in a class [4 096].
- Member initializers in a constructor definition [6 144].
- Scope qualifications of one identifier [256].
- Nested external specifications [1 024].
- Template arguments in a template declaration [1 024].
- Recursively nested template instantiations [17].
- Handlers per try block [256].
- Throw specifications on a single function declaration [256].

Appendix C (informative) Compatibility

[diff]

C.1 C++ and ISO C [diff.iso]

The subclauses of this subclause list the differences between C++ and ISO C, by the chapters of this document.

C.1.1 Clause 2: lexical conventions

[diff.lex]

2.3

Change: C++ style comments (//) are added

A pair of slashes now introduce a one-line comment.

Rationale: This style of comments is a useful addition to the language.

Effect on original feature: Change to semantics of well-defined feature. A valid ISO C expression containing a division operator followed immediately by a C-style comment will now be treated as a C++ style comment. For example:

```
int a = 4;
int b = 8  //* divide by a*/ a;
+a;
```

Difficulty of converting: Syntactic transformation. Just add white space after the division operator.

How widely used: The token sequence //* probably occurs very seldom.

2.11

Change: New Keywords

New keywords are added to C++; see 2.11.

Rationale: These keywords were added in order to implement the new semantics of C++.

Effect on original feature: Change to semantics of well-defined feature. Any ISO C programs that used any of these keywords as identifiers are not valid C++ programs.

Difficulty of converting: Syntactic transformation. Converting one specific program is easy. Converting a large collection of related programs takes more work.

How widely used: Common.

2.13.2

Change: Type of character literal is changed from int to char

C.1 C++ and ISO C Compatibility 1156

Rationale: This is needed for improved overloaded function argument type matching. For example:

```
int function( int i );
int function( char c );
function( 'x' );
```

It is preferable that this call match the second version of function rather than the first.

Effect on original feature: Change to semantics of well-defined feature. ISO C programs which depend on

```
sizeof('x') == sizeof(int)
```

will not work the same as C++ programs.

Difficulty of converting: Simple.

How widely used: Programs which depend upon sizeof('x') are probably rare.

Subclause 2.13.4:

Change: String literals made const

The type of a string literal is changed from "array of char" to "array of const char." The type of a char16_t string literal is changed from "array of some-integer-type" to "array of const char16_t." The type of a char32_t string literal is changed from "array of some-integer-type" to "array of const char32_t." The type of a wide string literal is changed from "array of wchar_t" to "array of const wchar_t."

Rationale: This avoids calling an inappropriate overloaded function, which might expect to be able to modify its argument.

Effect on original feature: Change to semantics of well-defined feature.

Difficulty of converting: Simple syntactic transformation, because string literals can be converted to char*; (4.2). The most common cases are handled by a new but deprecated standard conversion:

How widely used: Programs that have a legitimate reason to treat string literals as pointers to potentially modifiable memory are probably rare.

C.1.2 Clause 3: basic concepts

[diff.basic]

3.1

Change: C++ does not have "tentative definitions" as in C E.g., at file scope,

```
int i;
int i;
```

is valid in C, invalid in C++. This makes it impossible to define mutually referential file-local static objects, if initializers are restricted to the syntactic forms of C. For example,

```
struct X { int i; struct X *next; };
static struct X a;
static struct X b = { 0, &a };
static struct X a = { 1, &b };
```

1157 Compatibility C.1 C++ and ISO C

Rationale: This avoids having different initialization rules for built-in types and user-defined types.

Effect on original feature: Deletion of semantically well-defined feature.

Difficulty of converting: Semantic transformation.

Rationale: In C++, the initializer for one of a set of mutually-referential file-local static objects must invoke a function call to achieve the initialization.

How widely used: Seldom.

3.3

Change: A struct is a scope in C++, not in C

Rationale: Class scope is crucial to C++, and a struct is a class.

Effect on original feature: Change to semantics of well-defined feature.

Difficulty of converting: Semantic transformation.

How widely used: C programs use struct extremely frequently, but the change is only noticeable when struct, enumeration, or enumerator names are referred to outside the struct. The latter is probably rare.

3.5 [also 7.1.6]

Change: A name of file scope that is explicitly declared const, and not explicitly declared extern, has internal linkage, while in C it would have external linkage

Rationale: Because const objects can be used as compile-time values in C++, this feature urges programmers to provide explicit initializer values for each const. This feature allows the user to put constobjects in header files that are included in many compilation units.

Effect on original feature: Change to semantics of well-defined feature.

Difficulty of converting: Semantic transformation

How widely used: Seldom

3.6

Change: Main cannot be called recursively and cannot have its address taken

Rationale: The main function may require special actions.

Effect on original feature: Deletion of semantically well-defined feature

Difficulty of converting: Trivial: create an intermediary function such as mymain(argc, argv.

How widely used: Seldom

3.9

Change: C allows "compatible types" in several places, C++ does not For example, otherwise-identical struct types with different tag names are "compatible" in C but are distinctly different types in C++.

Rationale: Stricter type checking is essential for C++.

Effect on original feature: Deletion of semantically well-defined feature.

Difficulty of converting: Semantic transformation. The "typesafe linkage" mechanism will find many, but not all, of such problems. Those problems not found by typesafe linkage will continue to function properly, according to the "layout compatibility rules" of this International Standard.

How widely used: Common.

4.10

Change: Converting void* to a pointer-to-object type requires casting

```
char a[10];
void *b=a;
void foo() {
```

C.1 C++ and ISO C Compatibility 1158

```
char *c=b;
}
```

ISO C will accept this usage of pointer to void being assigned to a pointer to object type. C++ will not.

Rationale: C++ tries harder than C to enforce compile-time type safety.

Effect on original feature: Deletion of semantically well-defined feature.

Difficulty of converting: Could be automated. Violations will be diagnosed by the C++ translator. The fix is to add a cast For example:

```
char *c = (char *) b;
```

How widely used: This is fairly widely used but it is good programming practice to add the cast when assigning pointer-to-void to pointer-to-object. Some ISO C translators will give a warning if the cast is not used.

4.10

Change: Only pointers to non-const and non-volatile objects may be implicitly converted to void*

Rationale: This improves type safety.

Effect on original feature: Deletion of semantically well-defined feature.

Difficulty of converting: Could be automated. A C program containing such an implicit conversion from (e.g.) pointer-to-const-object to void* will receive a diagnostic message. The correction is to add an explicit cast.

How widely used: Seldom.

C.1.3 Clause 5: expressions

[diff.expr]

5.2.2

Change: Implicit declaration of functions is not allowed

Rationale: The type-safe nature of C++.

Effect on original feature: Deletion of semantically well-defined feature. Note: the original feature was labeled as "obsolescent" in ISO C.

Difficulty of converting: Syntactic transformation. Facilities for producing explicit function declarations are fairly widespread commercially.

How widely used: Common.

5.3.3, 5.4

Change: Types must be declared in declarations, not in expressions In C, a sizeof expression or cast expression may create a new type. For example,

```
p = (void*)(struct x {int i;} *)0;
```

declares a new type, struct x.

Rationale: This prohibition helps to clarify the location of declarations in the source code.

Effect on original feature: Deletion of a semantically well-defined feature.

Difficulty of converting: Syntactic transformation.

How widely used: Seldom.

5.16, 5.17, 5.18

Change: The result of a conditional expression, an assignment expression, or a comma expression may be an Ivalue

1159 Compatibility C.1 C++ and ISO C

Rationale: C++ is an object-oriented language, placing relatively more emphasis on lvalues. For example, functions may return lvalues.

Effect on original feature: Change to semantics of well-defined feature. Some C expressions that implicitly rely on lvalue-to-rvalue conversions will yield different results. For example,

```
char arr[100];
sizeof(0, arr)
```

yields 100 in C++ and sizeof (char*) in C.

Difficulty of converting: Programs must add explicit casts to the appropriate rvalue.

How widely used: Rare.

C.1.4 Clause 6: statements

[diff.stat]

6.4.2, 6.6.4 (switch and goto statements)

Change: It is now invalid to jump past a declaration with explicit or implicit initializer (except across entire block not entered)

Rationale: Constructors used in initializers may allocate resources which need to be de-allocated upon leaving the block. Allowing jump past initializers would require complicated run-time determination of allocation. Furthermore, any use of the uninitialized object could be a disaster. With this simple compile-time rule, C++ assures that if an initialized variable is in scope, then it has assuredly been initialized.

Effect on original feature: Deletion of semantically well-defined feature.

Difficulty of converting: Semantic transformation.

How widely used: Seldom.

6.6.3

Change: It is now invalid to return (explicitly or implicitly) from a function which is declared to return a value without actually returning a value

Rationale: The caller and callee may assume fairly elaborate return-value mechanisms for the return of class objects. If some flow paths execute a return without specifying any value, the implementation must embody many more complications. Besides, promising to return a value of a given type, and then not returning such a value, has always been recognized to be a questionable practice, tolerated only because very-old C had no distinction between void functions and int functions.

Effect on original feature: Deletion of semantically well-defined feature.

Difficulty of converting: Semantic transformation. Add an appropriate return value to the source code, e.g. zero.

How widely used: Seldom. For several years, many existing C implementations have produced warnings in this case.

C.1.5 Clause 7: declarations

[diff.dcl]

7.1.1

Change: In C++, the static or extern specifiers can only be applied to names of objects or functions Using these specifiers with type declarations is illegal in C++. In C, these specifiers are ignored when used on type declarations.

Example:

C.1 C++ and ISO C Compatibility 1160

Rationale: Storage class specifiers don't have any meaning when associated with a type. In C++, class members can be declared with the static storage class specifier. Allowing storage class specifiers on type declarations could render the code confusing for users.

Effect on original feature: Deletion of semantically well-defined feature.

Difficulty of converting: Syntactic transformation.

How widely used: Seldom.

7.1.3

Change: A C++ typedef name must be different from any class type name declared in the same scope (except if the typedef is a synonym of the class name with the same name). In C, a typedef name and a struct tag name declared in the same scope can have the same name (because they have different name spaces)

Example:

Rationale: For ease of use, C++ doesn't require that a type name be prefixed with the keywords class, struct or union when used in object declarations or type casts.

Example:

Effect on original feature: Deletion of semantically well-defined feature.

Difficulty of converting: Semantic transformation. One of the 2 types has to be renamed.

How widely used: Seldom.

7.1.6 [see also 3.5]

Change: const objects must be initialized in C++ but can be left uninitialized in C

Rationale: A const object cannot be assigned to so it must be initialized to hold a useful value.

Effect on original feature: Deletion of semantically well-defined feature.

Difficulty of converting: Semantic transformation.

How widely used: Seldom.

7.1.6 (type specifiers)

Change: Banning implicit int

In C++ a *decl-specifier-seq* must contain a *type-specifier*. In the following example, the left-hand column presents valid C; the right-hand column presents equivalent C++:

1161 Compatibility C.1 C++ and ISO C

Rationale: In C++, implicit int creates several opportunities for ambiguity between expressions involving function-like casts and declarations. Explicit declaration is increasingly considered to be proper style. Liaison with WG14 (C) indicated support for (at least) deprecating implicit int in the next revision of C.

Effect on original feature: Deletion of semantically well-defined feature.

Difficulty of converting: Syntactic transformation. Could be automated.

How widely used: Common.

7.1.6.4

Change: The keyword auto cannot be used as a storage class specifier.

Rationale: Allowing the use of auto to deduce the type of a variable from its initializer results in undesired interpretations of auto as a storage class specifier in certain contexts.

Effect on original feature: Deletion of semantically well-defined feature.

Difficulty of converting: Syntactic transformation.

How widely used: Rare.

7.2

Change: C++ objects of enumeration type can only be assigned values of the same enumeration type. In C, objects of enumeration type can be assigned values of any integral type

Example:

```
enum color { red, blue, green };
enum color c = 1;  // valid C, invalid C++
```

Rationale: The type-safe nature of C++.

Effect on original feature: Deletion of semantically well-defined feature.

Difficulty of converting: Syntactic transformation. (The type error produced by the assignment can be automatically corrected by applying an explicit cast.)

How widely used: Common.

7.2

Change: In C++, the type of an enumerator is its enumeration. In C, the type of an enumerator is int.

Example:

Rationale: In C++, an enumeration is a distinct type.

C.1 C++ and ISO C Compatibility 1162

Effect on original feature: Change to semantics of well-defined feature.

Difficulty of converting: Semantic transformation.

How widely used: Seldom. The only time this affects existing C code is when the size of an enumerator is taken. Taking the size of an enumerator is not a common C coding practice.

C.1.6 Clause 8: declarators

[diff.decl]

8.3.5

Change: In C++, a function declared with an empty parameter list takes no arguments. In C, an empty parameter list means that the number and type of the function arguments are unknown"

Example:

Rationale: This is to avoid erroneous function calls (i.e. function calls with the wrong number or type of arguments). **Effect on original feature:** Change to semantics of well-defined feature. This feature was marked as "obsolescent" in C.

Difficulty of converting: Syntactic transformation. The function declarations using C incomplete declaration style must be completed to become full prototype declarations. A program may need to be updated further if different calls to the same (non-prototype) function have different numbers of arguments or if the type of corresponding arguments differed. **How widely used:** Common.

```
8.3.5 [see 5.3.3]
```

Change: In C++, types may not be defined in return or parameter types. In C, these type definitions are allowed

Example:

Rationale: When comparing types in different compilation units, C++ relies on name equivalence when C relies on structural equivalence. Regarding parameter types: since the type defined in an parameter list would be in the scope of the function, the only legal calls in C++ would be from within the function itself.

Effect on original feature: Deletion of semantically well-defined feature.

Difficulty of converting: Semantic transformation. The type definitions must be moved to file scope, or in header files. **How widely used:** Seldom. This style of type definitions is seen as poor coding style.

8.4

Change: In C++, the syntax for function definition excludes the "old-style" C function. In C, "old-style" syntax is allowed, but deprecated as "obsolescent."

Rationale: Prototypes are essential to type safety.

Effect on original feature: Deletion of semantically well-defined feature.

Difficulty of converting: Syntactic transformation.

How widely used: Common in old programs, but already known to be obsolescent.

8.5.2

Change: In C++, when initializing an array of character with a string, the number of characters in the string (including

1163 Compatibility C.1 C++ and ISO C

the terminating '\0') must not exceed the number of elements in the array. In C, an array can be initialized with a string even if the array is not large enough to contain the string-terminating '\0'

Example:

```
char array[4] = "abcd";  // valid C, invalid C++
```

Rationale: When these non-terminated arrays are manipulated by standard string routines, there is potential for major catastrophe.

Effect on original feature: Deletion of semantically well-defined feature.

Difficulty of converting: Semantic transformation. The arrays must be declared one element bigger to contain the string terminating '\0'.

How widely used: Seldom. This style of array initialization is seen as poor coding style.

C.1.7 Clause 9: classes [diff.class]

```
9.1 [see also 7.1.3]
```

Change: In C++, a class declaration introduces the class name into the scope where it is declared and hides any object, function or other declaration of that name in an enclosing scope. In C, an inner scope declaration of a struct tag name never hides the name of an object or function in an outer scope

Example:

```
int x[99];
void f() {
    struct x { int a; };
    sizeof(x); /* size of the array in C */
    /* size of the struct in C++ */
}
```

Rationale: This is one of the few incompatibilities between C and C++ that can be attributed to the new C++ name space definition where a name can be declared as a type and as a non-type in a single scope causing the non-type name to hide the type name and requiring that the keywords class, struct, union or enum be used to refer to the type name. This new name space definition provides important notational conveniences to C++ programmers and helps making the use of the user-defined types as similar as possible to the use of built-in types. The advantages of the new name space definition were judged to outweigh by far the incompatibility with C described above.

Effect on original feature: Change to semantics of well-defined feature.

Difficulty of converting: Semantic transformation. If the hidden name that needs to be accessed is at global scope, the :: C++ operator can be used. If the hidden name is at block scope, either the type or the struct tag has to be renamed. **How widely used:** Seldom.

9.7

Change: In C++, the name of a nested class is local to its enclosing class. In C the name of the nested class belongs to the same scope as the name of the outermost enclosing class.

Example:

```
struct X {
      struct Y { /* ... */ } y;
```

C.1 C++ and ISO C Compatibility 1164

```
};
struct Y yy;  // valid C, invalid C++
```

Rationale: C++ classes have member functions which require that classes establish scopes. The C rule would leave classes as an incomplete scope mechanism which would prevent C++ programmers from maintaining locality within a class. A coherent set of scope rules for C++ based on the C rule would be very complicated and C++ programmers would be unable to predict reliably the meanings of nontrivial examples involving nested or local functions.

Effect on original feature: Change of semantics of well-defined feature.

Difficulty of converting: Semantic transformation. To make the struct type name visible in the scope of the enclosing struct, the struct tag could be declared in the scope of the enclosing struct, before the enclosing struct is defined. Example:

1 All the definitions of C struct types enclosed in other struct definitions and accessed outside the scope of the enclosing struct could be exported to the scope of the enclosing struct. Note: this is a consequence of the difference in scope rules, which is documented in 3.3.

How widely used: Seldom.

9.9

Change: In C++, a typedef name may not be redeclared in a class definition after being used in that definition

Example:

Rationale: When classes become complicated, allowing such a redefinition after the type has been used can create confusion for C++ programmers as to what the meaning of 'I' really is.

Effect on original feature: Deletion of semantically well-defined feature.

Difficulty of converting: Semantic transformation. Either the type or the struct member has to be renamed.

How widely used: Seldom.

C.1.8 Clause 12: special member functions

[diff.special]

12.8 (copying class objects)

Change: Copying volatile objects

The implicitly-declared copy constructor and implicitly-declared copy assignment operator cannot make a copy of a volatile lvalue. For example, the following is valid in ISO C:

```
struct X { int i; };
struct X x1, x2;
```

Rationale: Several alternatives were debated at length. Changing the parameter to volatile const X& would greatly complicate the generation of efficient code for class objects. Discussion of providing two alternative signatures for these implicitly-defined operations raised unanswered concerns about creating ambiguities and complicating the rules that specify the formation of these operators according to the bases and members.

Effect on original feature: Deletion of semantically well-defined feature.

Difficulty of converting: Semantic transformation. If volatile semantics are required for the copy, a user-declared constructor or assignment must be provided. [*Note:* this user-declared constructor may be explicitly defaulted. — *end note*] If non-volatile semantics are required, an explicit const_cast can be used.

How widely used: Seldom.

C.1.9 Clause 16: preprocessing directives

[diff.cpp]

16.8 (predefined names)

Change: Whether _ _ STDC _ _ is defined and if so, what its value is, are implementation-defined

Rationale: C++ is not identical to ISO C. Mandating that __STDC__ be defined would require that translators make an incorrect claim. Each implementation must choose the behavior that will be most useful to its marketplace.

Effect on original feature: Change to semantics of well-defined feature.

Difficulty of converting: Semantic transformation.

How widely used: Programs and headers that reference _ _ STDC _ _ are quite common.

C.2 Standard C library

[diff.library]

- This subclause summarizes the contents of the C++ Standard library included from the Standard C library. It also summarizes the explicit changes in definitions, declarations, or behavior from the ISO/IEC 9899:1990/DAM 1 noted in other subclauses (17.4.1.2, 18.1, 21.5).
- The C++ Standard library provides 56 standard macros from the C library, as shown in Table 140.

Table 140:	Standard	Macros
------------	----------	--------

assert	HUGE_VAL	NULL <cstdlib></cstdlib>	SIG_ERR	TMP_MAX
BUFSIZ	L_{tmpnam}	NULL <cstring></cstring>	SIG_IGN	va_arg
CLOCKS_PER_SEC	LC_ALL	NULL <ctime></ctime>	SIGABRT	va_end
EDOM	LC_COLLATE	NULL <cwchar></cwchar>	SIGFPE	va_start
EILSEQ	LC_CTYPE	offsetof	SIGILL	WCHAR_MAX
EOF	LC_MONETARY	RAND_MAX	SIGINT	WCHAR_MIN
ERANGE	LC_NUMERIC	SEEK_CUR	SIGSEGV	WEOF <cwchar></cwchar>
errno	LC_TIME	SEEK_END	SIGTERM	WEOF <cwctype></cwctype>
EXIT_FAILURE	MB_CUR_MAX	SEEK_SET	stderr	_IOFBF
EXIT_SUCCESS	NULL <clocale></clocale>	setjmp	stdin	_IOLBF
FILENAME_MAX	NULL <cstddef></cstddef>	SIG_DFL	stdout	_IONBF
FOPEN_MAX				

Table 141: Standard Values

CHAR_BIT	FLT_DIG	INT_MIN	MB_LEN_MAX
CHAR_MAX	FLT_EPSILON	LDBL_DIG	SCHAR_MAX
CHAR_MIN	FLT_MANT_DIG	LDBL_EPSILON	SCHAR_MIN
DBL_DIG	FLT_MAX	LDBL_MANT_DIG	SHRT_MAX
DBL_EPSILON	FLT_MAX_10_EXP	LDBL_MAX	SHRT_MIN
DBL_MANT_DIG	FLT_MAX_EXP	LDBL_MAX_10_EXP	UCHAR_MAX
DBL_MAX	FLT_MIN	LDBL_MAX_EXP	UINT_MAX
DBL_MAX_10_EXP	FLT_MIN_10_EXP	LDBL_MIN	ULONG_MAX
DBL_MAX_EXP	FLT_MIN_EXP	LDBL_MIN_10_EXP	USRT_MAX
DBL_MIN	FLT_RADIX	LDBL_MIN_EXP	
DBL_MIN_10_EXP	FLT_ROUNDS	LONG_MAX	
DBL_MIN_EXP	INT_MAX	LONG_MIN	

Table 142: Standard Types

		J I	
clock_t	ldiv_t	size_t <cstdio></cstdio>	va_list
div_t	mbstate_t	size_t <cstdlib></cstdlib>	wctrans_t
FILE	ptrdiff_t	size_t <cstring></cstring>	wctype_t
fpos_t	sig_atomic_t	size_t <ctime></ctime>	wint_t <cwchar></cwchar>
<pre>jmp_buf</pre>	size_t <cstddef></cstddef>	time_t	wint_t <cwctype></cwctype>

Table 143: Standard Structs

lconv tm

		Table 144: Sta	ndard Function	ıs	
abort	fmod	isupper	mktime	strftime	wcrtomb
abs	fopen	iswalnum	modf	strlen	wcscat
acos	fprintf	iswalpha	perror	strncat	wcschr
asctime	fputc	iswcntrl	pow	$\operatorname{\mathtt{strncmp}}$	wcscmp
asin	fputs	iswctype	printf	strncpy	wcscoll
atan	fputwc	iswdigit	putc	strpbrk	wcscpy
atan2	fputws	iswgraph	putchar	strrchr	wcscspn
atexit	fread	iswlower	puts	strspn	wcsftime
atof	free	iswprint	putwc	strstr	wcslen
atoi	freopen	iswpunct	putwchar	strtod	wcsncat
atol	frexp	iswspace	qsort	strtok	wcsncmp
bsearch	fscanf	iswupper	raise	strtol	wcsncpy
btowc	fseek	iswxdigit	rand	strtoul	wcspbrk
calloc	fsetpos	isxdigit	realloc	strxfrm	wcsrchr
ceil	ftell	labs	remove	swprintf	wcsrtombs
clearerr	fwide	ldexp	rename	swscanf	wcsspn
clock	fwprintf	ldiv	rewind	system	wcsstr
cos	fwrite	localeconv	scanf	tan	wcstod
cosh	fwscanf	localtime	setbuf	tanh	wcstok
ctime	getc	log	setlocale	time	wcstol
difftime	${\tt getchar}$	log10	setvbuf	tmpfile	wcstombs
div	getenv	longjmp	signal	tmpnam	wcstoul
exit	gets	malloc	sin	tolower	wcsxfrm
exp	getwc	mblen	sinh	toupper	wctob
fabs	getwchar	mbrlen	sprintf	towctrans	wctomb
fclose	gmtime	mbrtowc	sqrt	towlower	wctrans
feof	isalnum	mbsinit	srand	towupper	wctype
ferror	isalpha	mbsrtowcs	sscanf	ungetc	wmemchr
fflush	iscntrl	mbstowcs	strcat	ungetwc	wmemcmp
fgetc	isdigit	mbtowc	strchr	vfprintf	wmemcpy
fgetpos	isgraph	memchr	strcmp	vfwprintf	wmemmove
fgets	islower	memcmp	strcoll	vprintf	wmemset
fgetwc	isprint	memcpy	strcpy	vsprintf	wprintf
fgetws	ispunct	memmove	strcspn	vswprintf	wscanf
floor	isspace	memset	strerror	vwprintf	

- The header names (enclosed in < and >) indicate that the macro may be defined in more than one header. All such definitions are equivalent (3.2).
- 4 The C++ Standard library provides 57 standard values from the C library, as shown in Table 141.
- 5 The C++ Standard library provides 20 standard types from the C library, as shown in Table 142.
- 6 The C++ Standard library provides 2 standard structs from the C library, as shown in Table 143.
- 7 The C++ Standard library provides 209 standard functions from the C library, as shown in Table 144.

C.2.1 Modifications to headers

[diff.mods.to.headers]

For compatibility with the Standard C library, the C++ Standard library provides the 18 *C headers* (D.5), but their use is deprecated in C++.

C.2.2 Modifications to definitions

[diff.mods.to.definitions]

C.2.2.1 Types char16_t and char32_t

[diff.char16]

1 The types char16_t and char32_t are distinct types rather than typedefs to existing integral types.

C.2.2.2 Type wchar_t

[diff.wchar.t]

wchar_t is a keyword in this International Standard (2.11). It does not appear as a type name defined in any of <cstddef>, <cstdlib>, or <cwchar> (21.5).

C.2.2.3 Header <iso646.h>

[diff.header.iso646.h]

The tokens and, and_eq, bitand, bitor, compl, not_eq, not, or, or_eq, xor, and xor_eq are keywords in this International Standard (2.11). They do not appear as macro names defined in <ciso646>.

C.2.2.4 Macro NULL [diff.null]

The macro NULL, defined in any of <clocale>, <cstddef>, <cstdio>, <cstdlib>, <cstring>, <ctime>, or <cw-char>, is an implementation-defined C++ null pointer constant in this International Standard (18.1).

C.2.3 Modifications to declarations

[diff.mods.to.declarations]

- 1 Header <cstring>: The following functions have different declarations:
 - strchr
 - strpbrk
 - strrchr
 - strstr
 - memchr
 - 21.5 describes the changes.

C.2.4 Modifications to behavior

[diff.mods.to.behavior]

- 1 Header <cstdlib>: The following functions have different behavior:
 - atexit
 - exit
 - abort
 - 18.4 describes the changes.
- 2 Header <csetjmp>: The following functions have different behavior:
 - longjmp
 - 18.8 describes the changes.

C.2.4.1 Macro offsetof(type, member-designator)

[diff.offsetof]

The macro offsetof, defined in <cstddef>, accepts a restricted set of type arguments in this International Standard. 18.1 describes the change.

C.2.4.2 Memory allocation functions

[diff.malloc]

1 The functions calloc, malloc, and realloc are restricted in this International Standard. 20.6.14 describes the changes.

Appendix D (normative) Compatibility features

[depr]

- 1 This clause describes features of the C++ Standard that are specified for compatibility with existing implementations.
- These are deprecated features, where *deprecated* is defined as: Normative for the current edition of the Standard, but not guaranteed to be part of the Standard in future revisions.

D.1 Increment operator with bool operand

[depr.incr.bool]

1 The use of an operand of type bool with the ++ operator is deprecated (see 5.3.2 and 5.2.6).

D.2 static keyword [depr.static]

1 The use of the static keyword is deprecated when declaring objects in namespace scope (see 3.3.5).

D.3 Access declarations [depr.access.dcl]

1 Access declarations are deprecated (see 11.3).

D.4 Implicit conversion from const strings

[depr.string]

The implicit conversion from const to non-const qualification for string literals (4.2) is deprecated.

D.5 Standard C library headers

[depr.c.headers]

For compatibility with the Standard C library and the C Unicode TR, the C++ Standard library provides the 25 *C headers*, as shown in Table 145.

		~	
Table [145.	C Headers	2

<assert.h></assert.h>	<float.h></float.h>	<math.h></math.h>	<stddef.h></stddef.h>	<tgmath.h></tgmath.h>
<pre><complex.h></complex.h></pre>	<pre><inttypes.h></inttypes.h></pre>	<setjmp.h></setjmp.h>	<stdio.h></stdio.h>	<time.h></time.h>
<ctype.h></ctype.h>	<iso646.h></iso646.h>	<signal.h></signal.h>	<stdint.h></stdint.h>	<uchar.h></uchar.h>
<errno.h></errno.h>	<pre><limits.h></limits.h></pre>	<stdarg.h></stdarg.h>	<stdlib.h></stdlib.h>	<wchar.h></wchar.h>
<fenv.h></fenv.h>	<locale.h></locale.h>	<stdbool.h></stdbool.h>	<string.h></string.h>	<wctype.h></wctype.h>

2 Every C header, each of which has a name of the form name.h, behaves as if each name placed in the Standard library namespace by the corresponding cname header is placed within the global namespace scope. It is unspecified whether

these names are first declared or defined within namespace scope (3.3.5) of the namespace std and are then injected into the global namespace scope by explicit using-declarations (7.3.3).

[Example: The header <cstdlib> assuredly provides its declarations and definitions within the namespace std. It may also provide these names within the global namespace. The header <stdlib.h> assuredly provides the same declarations and definitions within the global namespace, much as in the C Standard. It may also provide these names within the namespace std. — end example]

D.6 Old iostreams members

[depr.ios.members]

The following member names are in addition to names specified in clause 27:

```
namespace std {
  class ios_base {
  public:
    typedef T1 io_state;
    typedef T2 open_mode;
    typedef T3 seek_dir;
    typedef OFF_T streamoff;
    typedef POS_T streampos;
    // remainder unchanged
  };
}
```

- The type io_state is a synonym for an integer type (indicated here as T1) that permits certain member functions to overload others on parameters of type iostate and provide the same behavior.
- The type open_mode is a synonym for an integer type (indicated here as T2) that permits certain member functions to overload others on parameters of type openmode and provide the same behavior.
- The type seek_dir is a synonym for an integer type (indicated here as T3) that permits certain member functions to overload others on parameters of type seekdir and provide the same behavior.
- The type streamoff is an implementation-defined type that satisfies the requirements of type $OFF\ T\ (27.4.1)$.
- The type streampos is an implementation-defined type that satisfies the requirements of type POS_T (27.2).
- 7 An implementation may provide the following additional member function, which has the effect of calling sbumpc() (27.5.2.2.3):

```
namespace std {
  template<class charT, class traits = char_traits<charT> >
  class basic_streambuf {
  public:
    void stossc();
    // remainder unchanged
  };
}
```

An implementation may provide the following member functions that overload signatures specified in clause 27:

```
namespace std {
  template<class charT, class Traits> class basic_ios {
  public:
    void clear(io_state state);
    void setstate(io_state state);
    void exceptions(io_state);
    // remainder unchanged
  };
  class ios_base {
 public:
    // remainder unchanged
  template<class charT, class traits = char_traits<charT> >
  class basic_streambuf {
  public:
   pos_type pubseekoff(off_type off, ios_base::seek_dir way,
              ios_base::open_mode which = ios_base::in | ios_base::out);
    pos_type pubseekpos(pos_type sp,
              ios_base::open_mode which);
    // remainder unchanged
  };
  template <class charT, class traits = char_traits<charT> >
  class basic_filebuf : public basic_streambuf<charT,traits> {
    basic_filebuf<charT,traits>* open
    (const char* s, ios_base::open_mode mode);
    // remainder unchanged
  };
  template <class charT, class traits = char_traits<charT> >
  class basic_ifstream : public basic_istream<charT,traits> {
    void open(const char* s, ios_base::open_mode mode);
    // remainder unchanged
  };
  template <class charT, class traits = char_traits<charT> >
  class basic_ofstream : public basic_ostream<charT,traits> {
    void open(const char* s, ios_base::open_mode mode);
    // remainder unchanged
 };
}
```

9 The effects of these functions is to call the corresponding member function specified in clause 27.

D.7 char* streams [depr.str.strstreams]

The header <strstream> defines three types that associate stream buffers with character array objects and assist reading and writing such objects.

D.7.1 Class strstreambuf

[depr.strstreambuf]

```
namespace std {
  class strstreambuf : public basic_streambuf<char> {
  public:
    explicit strstreambuf(streamsize alsize_arg = 0);
    strstreambuf(void* (*palloc_arg)(size_t), void (*pfree_arg)(void*));
    strstreambuf(char* gnext_arg, streamsize n, char* pbeg_arg = 0);
    strstreambuf(const char* gnext_arg, streamsize n);
    strstreambuf(signed char* gnext_arg, streamsize n,
                  signed char* pbeg_arg = 0);
    strstreambuf(const signed char* gnext_arg, streamsize n);
    strstreambuf(unsigned char* gnext_arg, streamsize n,
                 unsigned char* pbeg_arg = 0);
    strstreambuf(const unsigned char* gnext_arg, streamsize n);
    virtual ~strstreambuf();
    void freeze(bool freezefl = true);
    char* str();
    int pcount();
  protected:
    virtual int_type overflow (int_type c = EOF);
    virtual int_type pbackfail(int_type c = EOF);
    virtual int_type underflow();
    virtual pos_type seekoff(off_type off, ios_base::seekdir way,
                              ios_base::openmode which
                                = ios_base::in | ios_base::out);
    virtual pos_type seekpos(pos_type sp, ios_base::openmode which
                                = ios_base::in | ios_base::out);
    virtual streambuf* setbuf(char* s, streamsize n);
  private:
    // typedef T1 strstate;
                                                                                           exposition only
    // static const strstate allocated;
                                                                                           exposition only
    // static const strstate constant;
                                                                                           exposition only
                                                                                           exposition only
    // static const strstate dynamic;
                                                                                           exposition only
    // static const strstate frozen;
    // strstate strmode;
                                                                                           exposition only
    // streamsize alsize;
                                                                                           exposition only
                                                                                           exposition only
    // void* (*palloc)(size_t);
    // void (*pfree)(void*);
                                                                                           exposition only
```

```
};
}
```

- The class strstreambuf associates the input sequence, and possibly the output sequence, with an object of some *character* array type, whose elements store arbitrary values. The array object has several attributes.
- 2 [*Note:* For the sake of exposition, these are represented as elements of a bitmask type (indicated here as T1) called strstate. The elements are:
 - allocated, set when a dynamic array object has been allocated, and hence should be freed by the destructor for the strstreambuf object;
 - constant, set when the array object has const elements, so the output sequence cannot be written;
 - dynamic, set when the array object is allocated (or reallocated) as necessary to hold a character sequence that can change in length;
 - frozen, set when the program has requested that the array object not be altered, reallocated, or freed.
 - end note]
- 3 [Note: For the sake of exposition, the maintained data is presented here as:
 - strstate strmode, the attributes of the array object associated with the strstreambuf object;
 - int alsize, the suggested minimum size for a dynamic array object;
 - void* palloc) (size_t), points to the function to call to allocate a dynamic array object;
 - void (*pfree) (void*), points to the function to call to free a dynamic array object.
 - end note]
- Each object of class strstreambuf has a *seekable area*, delimited by the pointers seeklow and seekhigh. If gnext is a null pointer, the seekable area is undefined. Otherwise, seeklow equals gbeg and seekhigh is either pend, if pend is not a null pointer, or gend.

D.7.1.1 strstreambuf constructors

[depr.strstreambuf.cons]

explicit strstreambuf(streamsize alsize_arg = 0);

1 *Effects:* Constructs an object of class strstreambuf, initializing the base class with streambuf(). The post-conditions of this function are indicated in Table 146.

Table 146: strstreambuf(streamsize) effects

Element	Value
strmode	dynamic
alsize	alsize_arg
palloc	a null pointer
pfree	a null pointer

```
strstreambuf(void* (*palloc_arg)(size_t), void (*pfree_arg)(void*));
```

2 *Effects:* Constructs an object of class strstreambuf, initializing the base class with streambuf(). The post-conditions of this function are indicated in Table 147.

Table 147: strstreambuf(void* (*)(size_t), void (*)(void*)) effects

Element	Value
strmode	dynamic
alsize	an unspecified value
palloc	palloc_arg
pfree	pfree_arg

3 *Effects:* Constructs an object of class strstreambuf, initializing the base class with streambuf(). The post-conditions of this function are indicated in Table 148.

Table 148: strstreambuf(charT*, streamsize, charT*) effects

, , , , , , , , , , , , , , , , , ,
Value
0
an unspecified value
a null pointer
a null pointer

- 4 gnext_arg shall point to the first element of an array object whose number of elements N is determined as follows:
 - If n > 0, N is n.
 - If n == 0, N is std::strlen(gnext_arg).
 - If n < 0, N is INT_MAX.³³⁷⁾
- 5 If pbeg_arg is a null pointer, the function executes:

```
setg(gnext_arg, gnext_arg + N);
```

6 Otherwise, the function executes:

```
setg(gnext_arg, gnext_arg, pbeg_arg);
setp(pbeg_arg, pbeg_arg + N);
strstreambuf(const char* gnext_arg, streamsize n);
strstreambuf(const signed char* gnext_arg, streamsize n);
strstreambuf(const unsigned char* gnext_arg, streamsize n);
```

³³⁷⁾ The function signature strlen(const char*) is declared in <cstring>. (21.5). The macro INT_MAX is defined in <climits> (18.2).

7 Effects: Behaves the same as strstreambuf((char*)gnext_arg,n), except that the constructor also sets constant in strmode.

```
virtual ~strstreambuf();
```

8 Effects: Destroys an object of class strstreambuf. The function frees the dynamically allocated array object only if strmode & allocated != 0 and strmode & frozen == 0. (D.7.1.3 describes how a dynamically allocated array object is freed.)

D.7.1.2 Member functions

[depr.strstreambuf.members]

```
void freeze(bool freezefl = true);
```

- Effects: If strmode & dynamic is non-zero, alters the freeze status of the dynamic array object as follows:
 - If freezefl is true, the function sets frozen in strmode.
 - Otherwise, it clears frozen in strmode.

```
char* str();
```

1

- 2 Effects: Calls freeze(), then returns the beginning pointer for the input sequence, gbeg.
- 3 *Remarks:* The return value can be a null pointer.

```
int pcount() const;
```

4 *Effects:* If the next pointer for the output sequence, pnext, is a null pointer, returns zero. Otherwise, returns the current effective length of the array object as the next pointer minus the beginning pointer for the output sequence, pnext - pbeg.

D.7.1.3 strstreambuf overridden virtual functions

[depr.strstreambuf.virtuals]

```
int_type overflow(int_type c = EOF);
```

- Effects: Appends the character designated by c to the output sequence, if possible, in one of two ways:
 - If c != EOF and if either the output sequence has a write position available or the function makes a write position available (as described below), assigns c to *pnext++.
- 2 Returns (unsigned char)c.
 - If c == EOF, there is no character to append.
- Returns a value other than EOF.
- 4 Returns EOF to indicate failure.
- 5 Remarks: The function can alter the number of write positions available as a result of any call.
- To make a write position available, the function reallocates (or initially allocates) an array object with a sufficient number of elements n to hold the current array object (if any), plus at least one additional write position. How

many additional write positions are made available is otherwise unspecified.³³⁸⁾ If palloc is not a null pointer, the function calls (*palloc) (n) to allocate the new dynamic array object. Otherwise, it evaluates the expression new charT[n]. In either case, if the allocation fails, the function returns EOF. Otherwise, it sets allocated in strmode.

- To free a previously existing dynamic array object whose first element address is p: If pfree is not a null pointer, 7 the function calls (*pfree) (p). Otherwise, it evaluates the expression delete[] p.
- If strmode & dynamic == 0, or if strmode & frozen != 0, the function cannot extend the array (reallocate 8 it with greater length) to make a write position available.

```
int_type pbackfail(int_type c = EOF);
```

- Puts back the character designated by c to the input sequence, if possible, in one of three ways: 9
 - If c != EOF, if the input sequence has a putback position available, and if (char)c == gnext[-1], assigns gnext - 1 to gnext.
- 10 Returns c.
 - If c != EOF, if the input sequence has a putback position available, and if strmode & constant is zero, assigns c to *--gnext.
- Returns c. 11
 - If c == EOF and if the input sequence has a putback position available, assigns gnext 1 to gnext.
- Returns a value other than EOF. 12
- Returns EOF to indicate failure. 13
- Remarks: If the function can succeed in more than one of these ways, it is unspecified which way is chosen. The 14 function can alter the number of putback positions available as a result of any call.

```
int_type underflow();
```

15

- Effects: Reads a character from the *input sequence*, if possible, without moving the stream position past it, as
 - If the input sequence has a read position available, the function signals success by returning (unsigned char)*gnext.
 - Otherwise, if the current write next pointer pnext is not a null pointer and is greater than the current read end pointer gend, makes a read position available by assigning to gend a value greater than gnext and no greater than pnext.
- Returns (unsigned char*)gnext. 16
- Returns EOF to indicate failure. 17
- Remarks: The function can alter the number of read positions available as a result of any call. 18

```
pos_type seekoff(off_type off, seekdir way, openmode which = in | out);
```

³³⁸⁾ An implementation should consider alsize in making this decision.

19 Effects: Alters the stream position within one of the controlled sequences, if possible, as indicated in Table 149.

Table 149: seekoff positioning

Conditions	Result
(which & ios::in) != 0	positions the input sequence
(which & ios::out) != 0	positions the output sequence
(which & (ios::in	positions both the input and the output sequences
ios::out)) == (ios::in	
ios::out)) and	
way == either	
ios::beg or	
ios::end	
Otherwise	the positioning operation fails.

For a sequence to be positioned, if its next pointer is a null pointer, the positioning operation fails. Otherwise, the function determines newoff as indicated in Table 150.

Table 150: newoff values

Condition	newoff Value
way == ios::beg	0
way == ios::cur	the next pointer minus the beginning
	pointer (xnext - xbeg).
way == ios::end	seekhigh minus the beginning
	pointer (seekhigh - xbeg).
If (newoff + off) <	the positioning operation fails
(seeklow - xbeg),	
or (seekhigh - xbeg) <	
(newoff + off)	

- Otherwise, the function assigns xbeg + newoff + off to the next pointer xnext.
- Returns: pos_type(newoff), constructed from the resultant offset newoff (of type off_type), that stores the resultant stream position, if possible. If the positioning operation fails, or if the constructed object cannot represent the resultant stream position, the return value is pos_type(off_type(-1)).

- 23 Effects: Alters the stream position within one of the controlled sequences, if possible, to correspond to the stream position stored in sp (as described below).
 - If (which & ios::in) != 0, positions the input sequence.
 - If (which & ios::out) != 0, positions the output sequence.
 - If the function positions neither sequence, the positioning operation fails.

24 For a

26

- For a sequence to be positioned, if its next pointer is a null pointer, the positioning operation fails. Otherwise, the function determines newoff from sp.offset():
- If newoff is an invalid stream position, has a negative value, or has a value greater than (seekhigh seeklow), the positioning operation fails
- Otherwise, the function adds newoff to the beginning pointer xbeg and stores the result in the next pointer xnext.
- Returns: pos_type(newoff), constructed from the resultant offset newoff (of type off_type), that stores the resultant stream position, if possible. If the positioning operation fails, or if the constructed object cannot represent the resultant stream position, the return value is pos_type(off_type(-1)).

```
streambuf<char>* setbuf(char* s, streamsize n);
```

Effects: Implementation defined, except that setbuf (0, 0) has no effect.

D.7.2 Class istrstream

[depr.istrstream]

exposition only

- The class istrstream supports the reading of objects of class strstreambuf. It supplies a strstreambuf object to control the associated array object. For the sake of exposition, the maintained data is presented here as:
 - sb, the strstreambuf object.

D.7.2.1 istrstream constructors

[depr.istrstream.cons]

```
explicit istrstream(const char* s);
explicit istrstream(char* s);
```

Effects: Constructs an object of class istrstream, initializing the base class with istream(&sb) and initializing sb with strstreambuf(s,0)). s shall designate the first element of an NTBS.

```
istrstream(const char* s, streamsize n);
```

2 Effects: Constructs an object of class istrstream, initializing the base class with istream(&sb) and initializing sb with strstreambuf(s,n)). s shall designate the first element of an array whose length is n elements, and n shall be greater than zero.

D.7.2.2 Member functions

[depr.istrstream.members]

```
strstreambuf* rdbuf() const;
    Returns: const_cast<strstreambuf*>(&sb).
char* str();
    Returns: rdbuf()->str().
```

D.7.3 Class ostrstream

2

[depr.ostrstream]

```
namespace std {
  class ostrstream : public basic_ostream<char> {
  public:
    ostrstream();
    ostrstream(char* s, int n, ios_base::openmode mode = ios_base::out);
    virtual ~ostrstream();

    strstreambuf* rdbuf() const;
    void freeze(bool freezefl = true);
    char* str();
    int pcount() const;
  private:
    // strstreambuf sb;
    exposition only
  };
}
```

- The class ostrstream supports the writing of objects of class strstreambuf. It supplies a strstreambuf object to control the associated array object. For the sake of exposition, the maintained data is presented here as:
 - sb, the strstreambuf object.

D.7.3.1 ostrstream constructors

[depr.ostrstream.cons]

```
ostrstream();
```

Effects: Constructs an object of class ostrstream, initializing the base class with ostream(&sb) and initializing sb with strstreambuf()).

```
ostrstream(char* s, int n, ios_base::openmode mode = ios_base::out);
```

2 Effects: Constructs an object of class ostrstream, initializing the base class with ostream(&sb), and initializing sb with one of two constructors:

```
— If (mode & app) == 0, then s shall designate the first element of an array of n elements.
   The constructor is strstreambuf(s, n, s).
— If (mode & app) != 0, then s shall designate the first element of an array of n elements that contains an
   NTBS whose first element is designated by s. The constructor is strstreambuf(s, n, s + std::strlen(s)). 339)
```

D.7.3.2 Member functions

[depr.ostrstream.members]

```
strstreambuf* rdbuf() const;
        Returns: (strstreambuf*)&sb .
   void freeze(bool freezefl = true);
2
        Effects: Calls rdbuf()->freeze(freezef1).
   char* str();
        Returns: rdbuf()->str().
3
   int pcount() const;
        Returns: rdbuf()->pcount().
```

D.7.4 Class strstream

[depr.strstream]

```
namespace std {
 class strstream
    : public basic_iostream<char> {
 public:
    // Types
    typedef char
                                                  char_type;
    typedef typename char_traits<char>::int_type int_type;
    typedef typename char_traits<char>::pos_type pos_type;
    typedef typename char_traits<char>::off_type off_type;
    // constructors/destructor
    strstream();
    strstream(char* s, int n,
              ios_base::openmode mode = ios_base::in|ios_base::out);
    virtual ~strstream();
    // Members:
    strstreambuf* rdbuf() const;
    void freeze(bool freezefl = true);
    int pcount() const;
    char* str();
```

 $^{^{339)}}$ The function signature strlen(const char*) is declared in <cstring> (21.5).

```
private:
  // strstreambuf sb;
};

exposition only
};
```

- The class strstream supports reading and writing from objects of classs strstreambuf. It supplies a strstreambuf object to control the associated array object. For the sake of exposition, the maintained data is presented here as
 - sb, the strstreambuf object.

D.7.4.1 strstream constructors

[depr.strstream.cons]

strstream();

1 Effects: Constructs an object of class strstream, initializing the base class with iostream(&sb).

- 2 *Effects:* Constructs an object of class strstream, initializing the base class with iostream(&sb) and initializing sb with one of the two constructors:
 - If (mode & app) == 0, then s shall designate the first element of an array of n elements. The constructor is strstreambuf(s,n,s).
 - If (mode & app) != 0, then s shall designate the first element of an array of n elements that contains an NTBS whose first element is designated by s. The constructor is strstreambuf(s,n,s + std::strlen(s)).

D.7.4.2 strstream destructor

[depr.strstream.dest]

```
virtual ~strstream()
```

1 Effects: Destroys an object of class strstream.

```
strstreambuf* rdbuf() const;
```

2 Returns: &sb.

D.7.4.3 strstream operations

[depr.strstream.oper]

```
void freeze(bool freezefl = true);

Effects: Calls rdbuf()->freeze(freezefl).
char* str();

Returns: rdbuf()->str().
int pcount() const;
```

3 Returns: rdbuf()->pcount().

D.8 Binders [depr.lib.binders]

The binders binder1st, bind1st, binder2nd, and bind2nd are deprecated. [Note: The template function bind (20.5.11) provides a better solution. — end note]

D.8.1 Class template binder1st

[depr.lib.binder.1st]

```
template <class Fn>
     class binder1st
       : public unary_function<typename Fn::second_argument_type,
                                typename Fn::result_type> {
     protected:
       Fn
                                fn:
       typename Fn::first_argument_type value;
     public:
       binder1st(const Fn& x,
                 const typename Fn::first_argument_type& y);
       typename Fn::result_type
         operator()(const typename Fn::second_argument_type& x) const;
       typename Fn::result_type
         operator()(typename Fn::second_argument_type& x) const;
     };
        The constructor initializes fn with x and value with y.
1
2
        operator() returns fn(value,x).
   D.8.2 bind1st
                                                                                           [depr.lib.bind.1st]
   template <class Fn, class T>
```

D.8.3 Class template binder2nd

[depr.lib.binder.2nd]

```
template <class Fn>
class binder2nd
  : public unary_function<typename Fn::first_argument_type,
                          typename Fn::result_type> {
protected:
                           fn;
  typename Fn::second_argument_type value;
public:
  binder2nd(const Fn& x,
            const typename Fn::second_argument_type& y);
 typename Fn::result_type
```

Returns: binder1st<Fn>(fn, typename Fn::first_argument_type(x)).

binder1st<Fn> bind1st(const Fn& fn, const T& x);

```
operator()(const typename Fn::first_argument_type& x) const;
       typename Fn::result_type
         operator()(typename Fn::first_argument_type& x) const;
     };
        The constructor initializes fn with x and value with y.
1
        operator() returns fn(x, value).
2
   D.8.4 bind2nd
                                                                                            [depr.lib.bind.2nd]
   template <class Fn, class T>
     binder2nd<Fn> bind2nd(const Fn& op, const T& x);
1
        Returns: binder2nd<Fn>(op, typename Fn::second_argument_type(x)).
2
        [Example:
          find_if(v.begin(), v.end(), bind2nd(greater<int>(), 5));
        finds the first integer in vector v greater than 5;
          find_if(v.begin(), v.end(), bind1st(greater<int>(), 5));
        finds the first integer in v less than 5. — end example
```

D.9 auto_ptr [depr.auto.ptr]

The class template auto_ptr is deprecated. [Note: The class template unique_ptr (20.6.11) provides a better solution. — end note]

D.9.1 Class template auto_ptr

[auto.ptr]

- Template auto_ptr stores a pointer to an object obtained via new and deletes that object when it itself is destroyed (such as when leaving block scope 6.7).
- 2 Template auto_ptr_ref holds a reference to an auto_ptr. It is used by the auto_ptr conversions to allow auto_ptr objects to be passed to and returned from functions.

```
namespace std {
  template <class Y> struct auto_ptr_ref { };

template <class X> class auto_ptr {
  public:
    typedef X element_type;

    // D.9.1.1 construct/copy/destroy:
    explicit auto_ptr(X* p =0) throw();
    auto_ptr(auto_ptr&) throw();
    template<class Y> auto_ptr(auto_ptr<Y>&) throw();
    auto_ptr& operator=(auto_ptr&) throw();
    template<class Y> auto_ptr& operator=(auto_ptr<Y>&) throw();
```

```
auto_ptr& operator=(auto_ptr_ref<X> r) throw();
   ~auto_ptr() throw();
    // D.9.1.2 members:
    X& operator*() const throw();
    X* operator->() const throw();
    X* get() const throw();
    X* release() throw();
    void reset(X* p =0) throw();
    // D.9.1.3 conversions:
    auto_ptr(auto_ptr_ref<X>) throw();
    template<class Y> operator auto_ptr_ref<Y>() throw();
    template<class Y> operator auto_ptr<Y>() throw();
  };
  template <> class auto_ptr<void>
  public:
    typedef void element_type;
  };
}
```

The auto_ptr provides a semantics of strict ownership. An auto_ptr owns the object it holds a pointer to. Copying an auto_ptr copies the pointer and transfers ownership to the destination. If more than one auto_ptr owns the same object at the same time the behavior of the program is undefined. [Note: The uses of auto_ptr include providing temporary exception-safety for dynamically allocated memory, passing ownership of dynamically allocated memory to a function, and returning dynamically allocated memory from a function. auto_ptr does not meet the CopyConstructible and Assignable requirements for Standard Library container elements and thus instantiating a Standard Library container with an auto_ptr results in undefined behavior. — end note]

D.9.1.1 auto_ptr constructors

[auto.ptr.cons]

```
explicit auto_ptr(X* p =0) throw();
         Postconditions: *this holds the pointer p.
1
   auto_ptr(auto_ptr& a) throw();
2
         Effects: Calls a.release().
         Postconditions: *this holds the pointer returned from a.release().
3
   template<class Y> auto_ptr(auto_ptr<Y>& a) throw();
         Requires: Y* can be implicitly converted to X*.
4
5
         Effects: Calls a.release().
         Postconditions: *this holds the pointer returned from a.release().
6
   auto_ptr& operator=(auto_ptr& a) throw();
```

```
7
         Requires: The expression delete get() is well formed.
         Effects: reset(a.release()).
8
         Returns: *this.
9
    template<class Y> auto_ptr& operator=(auto_ptr<Y>& a) throw();
         Requires: Y* can be implicitly converted to X*. The expression delete get() is well formed.
10
         Effects: reset(a.release()).
11
12
         Returns: *this.
    ~auto_ptr() throw();
         Requires: The expression delete get() is well formed.
13
14
         Effects: delete get().
    D.9.1.2 auto_ptr members
                                                                                              [auto.ptr.members]
    X& operator*() const throw();
1
         Requires: get() != 0
2
         Returns: *get()
    X* operator->() const throw();
3
         Returns: get()
    X* get() const throw();
         Returns: The pointer *this holds.
    X* release() throw();
5
         Returns: get()
6
         Postcondition: *this holds the null pointer.
    void reset(X* p=0) throw();
         Effects: If get() != p then delete get().
7
8
         Postconditions: *this holds the pointer p.
    D.9.1.3 auto_ptr conversions
                                                                                                   [auto.ptr.conv]
    auto_ptr(auto_ptr_ref<X> r) throw();
1
         Effects: Calls p.release() for the auto_ptr p that r holds.
         Postconditions: *this holds the pointer returned from release().
2
```

```
template<class Y> operator auto_ptr_ref<Y>() throw();
3
        Returns: An auto_ptr_ref<Y> that holds *this.
   template<class Y> operator auto_ptr<Y>() throw();
        Effects: Calls release().
4
        Returns: An auto_ptr<Y> that holds the pointer returned from release().
5
   auto_ptr& operator=(auto_ptr_ref<X> r) throw()
        Effects: Calls reset(p.release()) for the auto_ptr p that r holds a reference to.
6
        Returns: *this
7
```

Appendix E (normative)

Universal-character-names

[extendid]

- 1 This clause lists the complete set of hexadecimal code values that are valid in universal-character-names in C++ identifiers (2.10).
- This table is reproduced unchanged from ISO/IEC PDTR 10176, produced by ISO/IEC JTC1/SC22/WG20, except that the ranges 0041–005a and 0061–007a designate the upper and lower case English alphabets, which are part of the basic source character set, and are not repeated in the table below.

Latin: 00c0-00d6, 00d8-00f6, 00f8-01f5, 01fa-0217, 0250-02a8, 1e00-1e9a, 1ea0-1ef9

Greek: 0384, 0388-038a, 038c, 038e-03a1, 03a3-03ce, 03d0-03d6, 03da, 03dc, 03de, 03e0, 03e2-03f3, 1f00-1f15, 1f18-1f1d, 1f20-1f45, 1f48-1f4d, 1f50-1f57, 1f59, 1f5b, 1f5d, 1f5f-1f7d, 1f80-1fb4, 1fb6-1fbc, 1fc2-1fc4, 1fc6-1fcc, 1fd0-1fd3, 1fd6-1fdb, 1fe0-1fec, 1ff2-1ff4, 1ff6-1ffc

Cyrillic: 0401–040d, 040f–044f, 0451–045c, 045e–0481, 0490–04c4, 04c7–04c8, 04cb–04cc, 04d0–04eb, 04ee–04f5, 04f8–04f9

Armenian: 0531–0556, 0561–0587 Hebrew: 05d0–05ea, 05f0–05f4

Arabic: 0621–063a, 0640–0652, 0670–06b7, 06ba–06be, 06c0–06ce, 06e5–06e7

Devanagari: 0905-0939, 0958-0962

 $Bengali:\ 0985-098c,\ 098f-0990,\ 0993-09a8,\ 09aa-09b0,\ 09b2,\ 09b6-09b9,\ 09dc-09dd,\ 09df-09e1,\ 09f0-09f1$

Gurmukhi: 0a05-0a0a, 0a0f-0a10, 0a13-0a28, 0a2a-0a30, 0a32-0a33, 0a35-0a36, 0a38-0a39, 0a59-0a5c, 0a5e

Gujarati: 0a85-0a8b, 0a8d, 0a8f-0a91, 0a93-0aa8, 0aaa-0ab0, 0ab2-0ab3, 0ab5-0ab9, 0ae0

Oriya: 0b05-0b0c, 0b0f-0b10, 0b13-0b28, 0b2a-0b30, 0b32-0b33, 0b36-0b39, 0b5c-0b5d, 0b5f-0b61

Tamil: 0b85-0b8a, 0b8e-0b90, 0b92-0b95, 0b99-0b9a, 0b9c, 0b9e-0b9f, 0ba3-0ba4, 0ba8-0baa, 0bae-0bb5, 0bb7-0bb9

Telugu: 0c05-0c0c, 0c0e-0c10, 0c12-0c28, 0c2a-0c33, 0c35-0c39, 0c60-0c61

Kannada: 0c85-0c8c, 0c8e-0c90, 0c92-0ca8, 0caa-0cb3, 0cb5-0cb9, 0ce0-0ce1

Malayalam: 0d05-0d0c, 0d0e-0d10, 0d12-0d28, 0d2a-0d39, 0d60-0d61

Thai: 0e01-0e30, 0e32-0e33, 0e40-0e46, 0e4f-0e5b

Lao: 0e81-0e82, 0e84, 0e87, 0e88, 0e8a, 0e8d, 0e94-0e97, 0e99-0e9f, 0ea1-0ea3, 0ea5, 0ea7, 0eaa, 0eab, 0ead-0eb0,

0eb2, 0eb3, 0ebd, 0ec0-0ec4, 0ec6

Georgian: 10a0–10c5, 10d0–10f6 Hiragana: 3041–3094, 309b–309e

Katakana: 30a1–30fe Bopomofo: 3105–312c

Hangul: 1100-1159, 1161-11a2, 11a8-11f9

CJK Unified Ideographs: f900–fa2d, fb1f–fb36, fb38–fb3c, fb3e, fb40–fb41, fb42–fb44, fb46–fbb1, fbd3–fd3f, fd50–fd8f, fd92–fdc7, fdf0–fdfb, fe70–fe72, fe74, fe76–fefc, ff21–ff3a, ff41–ff5a, ff66–ffbe, ffc2–ffc7, ffca–ffcf, ffd2–ffd7,

ffda-ffdc, 4e00-9fa5

Appendix F (informative) Cross references

[xref]

To refer to sections in the text, use section labels, which appear at the beginning of every section on the right-hand side of the page. While section numbers appear more natural, they change from time to time as material is added and removed from the draft.

This appendix lists each section label and the corresponding section number, in alphabetical order by label. It will be revised with each new draft, so can be used to find where a section is located in the current draft.

All of the section labels are the same as in the 2003 standard, except:

- Labels that begin with lib. in the 2003 standard have had the lib. removed so that they do not all appear in the same part of this list. For example, in the 2003 standard, the non-modifying sequence algorithms were found in a section with the label [lib.alg.nonmodifying]. The label for that section is now [alg.nonmodifying].
- The label for Appendix B has been changed from [limits] to [implimits]. The label [limits] refers to section 18.2.1.

```
A
                                                         alg.lex.comparison 25.3.8
                                                         alg.merge 25.3.4
accumulate 26.6.1
                                                         alg.min.max 25.3.7
adjacent.difference 26.6.4
                                                         alg.modifying.operations 25.2
adjustfield.manip 27.4.5.2
                                                         alg.move 25.2.2
alg.adjacent.find 25.1.5
                                                         alg.nonmodifying 25.1
alg.binary.search 25.3.3
                                                         alg.nth.element 25.3.2
alg.c.library 25.4
                                                         alg.partitions 25.2.13
alg.copy 25.2.1
                                                         alg.permutation.generators 25.3.9
alg.count 25.1.6
                                                         alg.random.shuffle 25.2.12
alg.equal 25.1.8
                                                         alg.remove 25.2.8
alg.fill 25.2.6
                                                         alg.replace 25.2.5
alg.find 25.1.2
                                                         alg.reverse 25.2.10
alg.find.end 25.1.3
                                                         alg.rotate 25.2.11
alg.find.first.of 25.1.4
                                                         alg.search 25.1.9
alg.foreach 25.1.1
                                                         alg.set.operations 25.3.5
alg.generate 25.2.7
                                                         alg.sort 25.3.1
alg.heap.operations 25.3.6
```

В

back.insert.iter.cons 24.4.2.2.1

alg.sorting 25.3

alg.swap 25.2.3

algorithms 25 alloc.errors 18.5.2

alg.transform 25.2.4 alg.unique 25.2.9

allocator.adaptor 20.6.6

allocator.globals 20.6.5.2

allocator.members 20.6.5.1

allocator.propagation 20.6.3

allocator.requirements 20.1.2

arithmetic.operations 20.5.6

allocator.tag 20.6.1

allocator.traits 20.6.2

alt.headers 17.4.3.3

array.data 23.2.1.4

array.size 23.2.1.3

array.special 23.2.1.2

associative.reqmts 23.1.2

array.tuple 23.2.1.6

array.zero 23.2.1.5

associative 23.3

atomics.flag 29.3

atomics.order 29.1

atomics.types 29.4

auto.ptr D.9.1

auto.ptr.cons D.9.1.1

auto.ptr.conv D.9.1.3

auto.ptr.members D.9.1.2

atomics.lockfree 29.2

atomics.types.address 29.4.2

atomics.types.generic 29.4.3

atomics.types.integral 29.4.1

atomics.types.operations 29.4.4

atomics 29

array 23.2.1 array.cons 23.2.1.1

allocator.propagation.map 20.6.4

allocator.adaptor.cntr 20.6.6.1

allocator.adaptor.globals 20.6.6.3 allocator.adaptor.members 20.6.6.2

basic.stc.dynamic 3.7.3	class 9
basic.stc.dynamic.allocation 3.7.3.1	class.abstract 10.4
basic.stc.dynamic.deallocation 3.7.3.2	class.access 11
basic.stc.inherit 3.7.4	class.access.base 11.2
basic.stc.static 3.7.1	class.access.dcl 11.3
basic.string 21.3	class.access.nest 11.8
basic.type.qualifier 3.9.3	class.access.spec 11.1
basic.types 3.9	class.access.virt 11.6
bidirectional.iterators 24.1.4	class.base.init 12.6.2
binary.search 25.3.3.4	class.bit 9.6
bind 20.5.11	class.cdtor 12.7
bitmask.types 17.3.2.1.2	class.conv 12.3
bitset.cons 23.3.5.1	class.conv.ctor 12.3.1
bitset.members 23.3.5.2	class.conv.fct 12.3.2
bitset.operators 23.3.5.3	class.copy 12.8
bitwise.operations 20.5.9	class.ctor 12.1
byte.strings 17.3.2.1.3.1	class.derived 10
	class.dtor 12.4
C	class.expl.init 12.6.1
C	class.free 12.5
c.files 27.8.2	class.friend 11.4
c.limits 18.2.2	class.gslice 26.5.6
c.locales 22.4	class.inhctor 12.9
c.malloc 20.6.14	class.init 12.6
c.math 26.7	class.local 9.8
c.strings 21.5	class.mem 9.2
category.collate 22.2.4	class.member.lookup 10.2
category.ctype 22.2.1	class.mfct 9.3
category.messages 22.2.7	class.mfct.non-static 9.3.1
category.monetary 22.2.6	class.mi 10.1
category.numeric 22.2.2	class.name 9.1
category.time 22.2.5	class.nest 9.7
ccmplx 26.3.10	class.nested.type 9.9
cfenv 26.2	class.paths 11.7
cfenv.syn 26.2.1	class.protected 11.5
char.traits 21.1	class.qual 3.4.3.1
char.traits.require 21.1.1	class.slice 26.5.4
char.traits.specializations 21.1.3	class.static 9.4
char.traits.specializations.char 21.1.3.1	class.static.data 9.4.2
char.traits.specializations.char16_t 21.1.3.2	class.static.mfct 9.4.1
char.traits.specializations.char32_t 21.1.3.3	class.temporary 12.2
char.traits.specializations.wchar.t 21.1.3.4	class.this 9.3.2
char.traits.typedefs 21.1.2	class.union 9.5
char16_t.seq 17.3.2.1.3.3	class.virtual 10.3
char32_t.seq 17.3.2.1.3.4	classification 22.1.3.1
character.seq 17.3.2.1.3	cmplx.over 26.3.9

definitions 17.1	denorm.style 18.2.1.4
defns.additional 17.2	depr D
defns.arbitrary.stream	depr.access.dcl D.3
defns.argument	depr.auto.ptr D.9
defns.blocked	depr.c.headers D.5
defns.character	depr.incr.bool D.1
defns.character.container	depr.ios.members D.6
defns.comparison	depr.istrstream D.7.2
defns.component	depr.istrstream.cons D.7.2.1
defns.cond.supp	depr.istrstream.members D.7.2.2
defns.deadlock	depr.lib.bind.1st D.8.2
defns.default.behavior	depr.lib.bind.2nd D.8.4
defns.diagnostic	depr.lib.binder.1st D.8.1
defns.dynamic.type	depr.lib.binder.2nd D.8.3
defns.handler	
defns.ill.formed	depr.lib.binders D.8
	depr.ostrstream D.7.3
defns.impl.defined	depr.ostrstream.cons D.7.3.1
defns.impl.limits	depr.ostrstream.members D.7.3.2
defns.iostream.templates	depr.static D.2
defns.locale.specific	depr.str.strstreams D.7
defns.modifier	depr.string D.4
defns.multibyte	depr.strstream D.7.4
defns.narrow.iostream	depr.strstream.cons D.7.4.1
defns.ntcts	depr.strstream.dest D.7.4.2
defns.obj.state	depr.strstream.oper D.7.4.3
defns.observer	depr.strstreambuf D.7.1
defns.parameter	depr.strstreambuf.cons D.7.1.1
defns.regex.collating.element	depr.strstreambuf.members D.7.1.2
defns.regex.finite.state.machine	depr.strstreambuf.virtuals D.7.1.3
defns.regex.format.specifier	deque 23.2.2
defns.regex.matched	deque.capacity 23.2.2.2
defns.regex.primary.equivalence.class	deque.cons 23.2.2.1
defns.regex.regular.expression	deque.modifiers 23.2.2.3
defns.regex.subexpression	deque.special 23.2.2.4
defns.replacement	derivation 17.4.4.7
defns.repositional.stream	derived.classes 17.4.3.4
defns.required.behavior	description 17.3
defns.reserved.function	diagnostics 19
defns.signature	diff C
defns.stable	diff.basic C.1.2
defns.static.type	diff.char16 C.2.2.1
defns.traits	diff.class C.1.7
defns.undefined	diff.cpp C.1.9
defns.unspecified	diff.dcl C.1.5
defns.well.formed	diff.decl C.1.6
defns.wide.iostream	diff.expr C.1.3

diff.header.iso646.h C.2.2.3	expr.delete 5.3.5
diff.iso C.1	expr.dynamic.cast 5.2.7
diff.lex C.1.1	expr.eq 5.10
diff.library C.2	expr.log.and 5.14
diff.malloc C.2.4.2	expr.log.or 5.15
diff.mods.to.behavior C.2.4	expr.mptr.oper 5.5
diff.mods.to.declarations C.2.3	expr.mul 5.6
diff.mods.to.definitions C.2.2	expr.new 5.3.4
diff.mods.to.headers C.2.1	expr.or 5.13
diff.null C.2.2.4	expr.post 5.2
diff.offsetof C.2.4.1	expr.post.incr 5.2.6
diff.special C.1.8	expr.pre.incr 5.3.2
diff.stat C.1.4	expr.prim 5.1
diff.wchar.t C.2.2.2	expr.prim.lambda 5.1.1
domain.error 19.1.2	expr.pseudo 5.2.4
	expr.ref 5.2.5
Е	expr.reinterpret.cast 5.2.10
	expr.rel 5.9
enumerated.types 17.3.2.1.1	expr.shift 5.8
equal.range 25.3.3.3	expr.sizeof 5.3.3
errno 19.3	expr.static.cast 5.2.9
except 15	expr.sub 5.2.1
except.access 15.6	expr.type.conv 5.2.3
except.ctor 15.2	expr.typeid 5.2.8
except.handle 15.3	expr.unary 5.3
except.nested 18.7.6	expr.unary.op 5.3.1
except.spec 15.4	expr.xor 5.12
except.special 15.5	ext.manip 27.6.4
except.terminate 15.5.1	extendid E
except.throw 15.1	extern.names 17.4.3.2.3
except.uncaught 15.5.3	extern.types 17.4.3.2.4
except.unexpected 15.5.2	
exception 18.7.1	F
exception.terminate 18.7.3	_
exception.unexpected 18.7.2	facet.ctype.char.dtor 22.2.1.3.1
expr 5	facet.ctype.char.members 22.2.1.3.2
expr.add 5.7	facet.ctype.char.statics 22.2.1.3.3
expr.alignof 5.3.6	facet.ctype.char.virtuals 22.2.1.3.4
expr.ass 5.17	facet.ctype.special 22.2.1.3
expr.bit.and 5.11	facet.num.get.members 22.2.2.1.1
expr.call 5.2.2	facet.num.get.virtuals 22.2.2.1.2
expr.cast 5.4	facet.num.put.members 22.2.2.2.1
expr.comma 5.18	facet.num.put.virtuals 22.2.2.2.2
expr.cond 5.16	facet.numpunct 22.2.3
expr.const 5.19	facet.numpunct.members 22.2.3.1.1
expr.const.cast 5.2.11	facet.numpunct.virtuals 22.2.3.1.2

facets.examples 22.2.8	func.referenceclosure.obs 20.5.17.2
fenv 26.2.2	func.require 20.5.2
file.streams 27.8	func.ret 20.5.4
filebuf 27.8.1.1	func.wrap 20.5.15
filebuf.assign 27.8.1.3	func.wrap.badcall 20.5.15.1
filebuf.cons 27.8.1.2	func.wrap.badcall.const 20.5.15.1.1
filebuf,members 27.8.1.4	func.wrap.func 20.5.15.2
filebuf, virtuals 27.8.1.5	func.wrap.func.alg 20.5.15.2.7
floatfield.manip 27.4.5.4	func.wrap.func.cap 20.5.15.2.3
fmtflags.manip 27.4.5.1	func.wrap.func.con 20.5.15.2.1
fmtflags.state 27.4.2.2	func.wrap.func.inv 20.5.15.2.4
forward 20.2.2	func.wrap.func.mod 20.5.15.2.2
forward.iterators 24.1.3	func.wrap.func.nullptr 20.5.15.2.6
forwardlist 23.2.3	func.wrap.func.targ 20.5.15.2.5
forwardlist.access 23.2.3.3	function.objects 20.5
forwardlist.cons 23.2.3.1	function.pointer.adaptors 20.5.12
forwardlist.iter 23.2.3.2	functions.within.classes 17.3.2.2
forwardlist.modifiers 23.2.3.4	Tunctions. within. classes 17.3.2.2
forwardist.nodiners 23.2.3.4 forwardlist.ops 23.2.3.5	
<u> •</u>	G
forwardlist.spec 23.2.3.6 fpos 27.4.3	alabel functions 17.4.4.2
•	global functions 17.4.4.3
fpos.members 27.4.3.1	global.names 17.4.3.2.2
fpos.operations 27.4.3.2	gram A
front.insert.iter.cons 24.4.2.4.1	gram.basic A.3
front.insert.iter.op* 24.4.2.4.3	gram.class A.8
front.insert.iter.op++ 24.4.2.4.4	gram.cpp A.14
front.insert.iter.op= 24.4.2.4.2	gram.dcl A.6
front.insert.iter.ops 24.4.2.4	gram.decl A.7
front.insert.iterator 24.4.2.3	gram.derived A.9
front.inserter 24.4.2.4.5	gram.except A.13
fstream 27.8.1.14	gram.expr A.4
fstream.assign 27.8.1.16	gram.key A.1
fstream.cons 27.8.1.15	gram.lex A.2
fstream.members 27.8.1.17	gram.over A.11
fstreams 27.8.1	gram.special A.10
func.bind 20.5.11.1	gram.stmt A.5
func.bind.bind 20.5.11.1.3	gram.temp A.12
func.bind.isbind 20.5.11.1.1	gslice.access 26.5.6.2
func.bind.isplace 20.5.11.1.2	gslice.array.assign 26.5.7.1
func.bind.place 20.5.11.1.4	gslice.array.comp.assign 26.5.7.2
func.def 20.5.1	gslice.array.fill 26.5.7.3
func.memfn 20.5.14	gslice.cons 26.5.6.1
func.referenceclosure 20.5.17	
func.referenceclosure.compare 20.5.17.4	TT
func.referenceclosure.cons 20.5.17.1	Н
func.referenceclosure.invoke 20.5.17.3	handler.functions 17.4.3.6

headers 17.4.1.2	ios::fmtflags 27.4.2.1.2
	ios::Init 27.4.2.1.6
I	ios::iostate 27.4.2.1.3
27.01.6	ios::openmode 27.4.2.1.4
ifstream 27.8.1.6	ios::seekdir 27.4.2.1.5
ifstream.assign 27.8.1.8	iostate.flags 27.4.4.3
ifstream.cons 27.8.1.7	iostream.assign 27.6.1.5.3
ifstream.members 27.8.1.9	iostream.cons 27.6.1.5.1
implimits B	iostream.dest 27.6.1.5.2
includes 25.3.5.1	iostream.format 27.6
indirect.array.assign 26.5.9.1	iostream.forward 27.2
indirect.array.comp.assign 26.5.9.2	iostream.limits.imbue 27.1.1
indirect.array.fill 26.5.9.3	iostream.objects 27.3
inner.product 26.6.2	iostreamclass 27.6.1.5
input.iterators 24.1.1	iostreams.base 27.4
input.output 27	iostreams.limits.pos 27.1.2
input.streams 27.6.1	iostreams.requirements 27.1
insert.iter.cons 24.4.2.6.1	is.heap 25.3.6.5
insert.iter.op* 24.4.2.6.3	is.sorted 25.3.1.5
insert.iter.op++ 24.4.2.6.4	istream 27.6.1.1
insert.iter.op= 24.4.2.6.2	istream.assign 27.6.1.1.2
insert.iter.ops 24.4.2.6	istream.cons 27.6.1.1.1
insert.iterator 24.4.2.5	istream.formatted 27.6.1.2
insert.iterators 24.4.2	istream.formatted.arithmetic 27.6.1.2.2
inserter 24.4.2.6.5	istream.formatted.reqmts 27.6.1.2.1
intro 1	istream.iterator 24.5.1
intro.ack 1.11	istream.iterator.cons 24.5.1.1
intro.compliance 1.4	istream.iterator.ops 24.5.1.2
intro.defs 1.3	istream.manip 27.6.1.4
intro.execution 1.9	istream.unformatted 27.6.1.3
intro.memory 1.7	istream::extractors 27.6.1.2.3
intro.multithread 1.10	istream::sentry 27.6.1.1.3
intro.object 1.8	istreambuf.iterator 24.5.3
intro.refs 1.2	istreambuf.iterator.cons 24.5.3.2
intro.scope 1.1	istreambuf.iterator::equal 24.5.3.5
intro.structure 1.5	istreambuf.iterator::op!= 24.5.3.7
invalid.argument 19.1.3	istreambuf.iterator::op* 24.5.3.3
ios 27.4.4	istreambuf.iterator::op++ 24.5.3.4
ios.base 27.4.2	istreambuf.iterator::op== 24.5.3.6
ios.base.callback 27.4.2.6	istreambuf.iterator::proxy 24.5.3.1
ios.base.cons 27.4.2.7	istringstream 27.7.2
ios.base.locales 27.4.2.3	istringstream.assign 27.7.2.2
ios.base.storage 27.4.2.5	istringstream.cons 27.7.2.1
ios.members.static 27.4.2.4	istringstream.members 27.7.2.3
ios.types 27.4.2.1	iterator.basic 24.3.2
ios::failure 27.4.2.1.1	iterator.operations 24.3.4
	r =

iterator.primitives 24.3	locale.codecvt.members 22.2.1.4.1
iterator.requirements 24.1	locale.codecvt.virtuals 22.2.1.4.2
iterator.synopsis 24.2	locale.collate 22.2.4.1
iterator.traits 24.3.1	locale.collate.byname 22.2.4.2
iterators 24	locale.collate.members 22.2.4.1.1
iterators 21	locale.collate.virtuals 22.2.4.1.2
	locale.cons 22.1.1.2
J	locale.convenience 22.1.3
K	locale.ctype 22.2.1.1
N.	locale.ctype 22.2.1.1 locale.ctype.byname 22.2.1.2
L	locale.ctype.members 22.2.1.1.1
languaga support 10	locale.ctype.memoers 22.2.1.1.1 locale.ctype.virtuals 22.2.1.1.2
language.support 18	locale.facet 22.1.1.1.2
length.error 19.1.4 lex 2	
	locale.global.templates 22.1.2
lex.bool 2.13.5	locale.id 22.1.1.1.3
lex.ccon 2.13.2	locale.members 22.1.1.3
lex.charset 2.2	locale.messages 22.2.7.1
lex.comment 2.7	locale.messages.byname 22.2.7.2
lex.digraph 2.5	locale.messages.members 22.2.7.1.1
lex.fcon 2.13.3	locale.messages.virtuals 22.2.7.1.2
lex.header 2.8	locale.money.get 22.2.6.1
lex.icon 2.13.1	locale.money.get.members 22.2.6.1.1
lex.key 2.11	locale.money.get.virtuals 22.2.6.1.2
lex.literal 2.13	locale.money.put 22.2.6.2
lex.name 2.10	locale.money.put.members 22.2.6.2.1
lex.nullptr 2.13.6	locale.money.put.virtuals 22.2.6.2.2
lex.operators 2.12	locale.moneypunct 22.2.6.3
lex.phases 2.1	locale.moneypunct.byname 22.2.6.4
lex.ppnumber 2.9	locale.moneypunct.members 22.2.6.3.1
lex.pptoken 2.4	locale.moneypunct.virtuals 22.2.6.3.2
lex.string 2.13.4	locale.nm.put 22.2.2.2
lex.token 2.6	locale.num.get 22.2.2.1
lex.trigraph 2.3	locale.numpunct 22.2.3.1
library 17	locale.numpunct.byname 22.2.3.2
limits 18.2.1	locale.operators 22.1.1.4
list 23.2.4	locale.statics 22.1.1.5
list.capacity 23.2.4.2	locale.stdcvt 22.3
list.cons 23.2.4.1	locale.time.get 22.2.5.1
list.modifiers 23.2.4.3	locale.time.get.byname 22.2.5.2
list.ops 23.2.4.4	locale.time.get.members 22.2.5.1.1
list.special 23.2.4.5	locale.time.get.virtuals 22.2.5.1.2
locale 22.1.1	locale.time.put 22.2.5.3
locale.categories 22.2	locale.time.put.byname 22.2.5.4
locale.category 22.1.1.1.1	locale.time.put.members 22.2.5.3.1
locale.codecvt 22.2.1.4	locale.time.put.virtuals 22.2.5.3.2
locale.codecvt.byname 22.2.1.5	locale.types 22.1.1.1
Tocare.codec vi.oyname 22.2.1.3	10carc.types 22.1.1.1

move.iter.op.const 24.4.3.3.1

0	over.ics.scs 13.3.3.1.1
	over.ics.user 13.3.3.1.2
objects.within.classes 17.3.2.3	over.inc 13.5.7
ofstream 27.8.1.10	over.load 13.1
ofstream.assign 27.8.1.12	over.match 13.3
ofstream.cons 27.8.1.11	over.match.best 13.3.3
ofstream.members 27.8.1.13	over.match.call 13.3.1.1
operators 20.2.1	over.match.conv 13.3.1.5
organization 17.4.1	over.match.copy 13.3.1.4
ostream 27.6.2.1	over.match.ctor 13.3.1.3
ostream.assign 27.6.2.3	over.match.funcs 13.3.1
ostream.cons 27.6.2.2	over.match.oper 13.3.1.2
ostream.formatted 27.6.2.6	over.match.ref 13.3.1.6
ostream.formatted.reqmts 27.6.2.6.1	over.match.viable 13.3.2
ostream.inserters 27.6.2.6.3	over.oper 13.5
ostream.inserters.arithmetic 27.6.2.6.2	over.over 13.4
ostream.inserters.character 27.6.2.6.4	over.ref 13.5.6
ostream.iterator 24.5.2	over.sub 13.5.5
ostream.iterator.cons.des 24.5.2.1	over.unary 13.5.1
ostream.iterator.ops 24.5.2.2	overflow.error 19.1.8
ostream.manip 27.6.2.8	
ostream.seeks 27.6.2.5	_
ostream.unformatted 27.6.2.7	P
ostream::sentry 27.6.2.4	mains 20.2.2
ostreambuf.iter.cons 24.5.4.1	pairs 20.2.3
ostreambuf.iter.ops 24.5.4.2	partial sort 25.3.1.3
ostreambuf.iterator 24.5.4	partial.sort.copy 25.3.1.4
ostringstream 27.7.3	partial.sum 26.6.3
ostringstream.assign 27.7.3.2	pop.heap 25.3.6.2
ostringstream.cons 27.7.3.1	predef.iterators 24.4
ostringstream.members 27.7.3.3	priority.queue 23.2.5.2
out.of.range 19.1.5	priqueue.cons 23.2.5.2.1
output.iterators 24.1.2	priqueue.members 23.2.5.2.2
output.streams 27.6.2	priqueue.special 23.2.5.2.3
over 13	propagation 18.7.5
over.ass 13.5.3	protection.within.classes 17.4.4.6
over.best.ics 13.3.3.1	ptr.align 20.6.13
over.binary 13.5.2	push.heap 25.3.6.1
over.built 13.6	
over.call 13.5.4	Q
over.call.func 13.3.1.1.1	¥
over.call.object 13.3.1.1.2	queue 23.2.5.1
over.dcl 13.2	queue.defn 23.2.5.1.1
over.ics.ellipsis 13.3.3.1.3	queue.ops 23.2.5.1.2
over.ics.rank 13.3.3.2	queue.special 23.2.5.1.3
over.ics.ref 13.3.3.1.4	1 1

R	rand.synopsis 26.4.2
	rand.util 26.4.7
rand 26.4	rand.util.canonical 26.4.7.2
rand.adapt 26.4.4	rand.util.seedseq 26.4.7.1
rand.adapt.disc 26.4.4.1	random.access.iterators 24.1.5
rand.adapt.ibits 26.4.4.2	range.error 19.1.7
rand.adapt.shuf 26.4.4.3	re 28
rand.adapt.xor 26.4.4.4	re.alg 28.11
rand.device 26.4.6	re.alg.match 28.11.2
rand.dist 26.4.8	re.alg.replace 28.11.4
rand.dist.bern 26.4.8.2	re.alg.search 28.11.3
rand.dist.bern.bernoulli 26.4.8.2.1	re.badexp 28.6
rand.dist.bern.bin 26.4.8.2.2	re.const 28.5
rand.dist.bern.geo 26.4.8.2.3	re.def 28.1
rand.dist.bern.negbin 26.4.8.2.4	re.err 28.5.3
rand.dist.norm 26.4.8.4	re.except 28.11.1
rand.dist.norm.cauchy 26.4.8.4.4	re.grammar 28.13
rand.dist.norm.chisq 26.4.8.4.3	re.iter 28.12
rand.dist.norm.f 26.4.8.4.5	re.matchflag 28.5.2
rand.dist.norm.lognormal 26.4.8.4.2	re.regex 28.8
rand.dist.norm.normal 26.4.8.4.1 rand.dist.norm.t 26.4.8.4.6	re.regex.assign 28.8.3
	re.regex.const 28.8.1
rand.dist.pois 26.4.8.3	re.regex.construct 28.8.2
rand.dist.pois.exp 26.4.8.3.2	re.regex.locale 28.8.5
rand.dist.pois.extreme 26.4.8.3.5	re.regex.nmswap 28.8.7.1
rand.dist.pois.gamma 26.4.8.3.3 rand.dist.pois.poisson 26.4.8.3.1	re.regex.nonmemb 28.8.7 re.regex.operations 28.8.4
rand.dist.pois.weibull 26.4.8.3.4	re.regex.swap 28.8.6
rand.dist.samp 26.4.8.5	re.regiter 28.12.1
rand.dist.samp.discrete 26.4.8.5.1	re.regiter.cnstr 28.12.1.1
rand.dist.samp.genpdf 26.4.8.5.3	re.regiter.comp 28.12.1.2
rand.dist.samp.pconst 26.4.8.5.2	re.regiter.deref 28.12.1.3
rand.dist.uni 26.4.8.1	re.regiter.incr 28.12.1.4
rand.dist.uni.int 26.4.8.1.1	re.req 28.2
rand.dist.uni.real 26.4.8.1.2	re.results 28.10
rand.eng 26.4.3	re.results.acc 28.10.3
rand.eng.lcong 26.4.3.1	re.results.all 28.10.5
rand.eng.mers 26.4.3.2	re.results.const 28.10.1
rand.eng.sub 26.4.3.3	re.results.form 28.10.4
rand.predef 26.4.5	re.results.nonmember 28.10.7
rand.req 26.4.1	re.results.size 28.10.2
rand.req.adapt 26.4.1.4	re.results.swap 28.10.6
rand.req.dist 26.4.1.5	re.submatch 28.9
rand.req.eng 26.4.1.3	re.submatch.members 28.9.1
rand.req.genl 26.4.1.1	re.submatch.op 28.9.2
rand.req.urng 26.4.1.2	re.sum 28.3

re.syn 28.4	reverse.iterator 24.4.1.1
re.synopt 28.5.1	reverse.iterators 24.4.1
re.tokiter 28.12.2	round.style 18.2.1.3
re.tokiter.cnstr 28.12.2.1	runtime.error 19.1.6
re.tokiter.comp 28.12.2.2	
re.tokiter.deref 28.12.2.3	G
re.tokiter.incr 28.12.2.4	S
re.traits 28.7	sequence.reqmts 23.1.1
reentrancy 17.4.4.5	sequences 23.2
refwrap 20.5.5	set 23.3.3
refwrap.access 20.5.5.3	set.cons 23.3.3.1
refwrap.assign 20.5.5.2	set.difference 25.3.5.4
refwrap.const 20.5.5.1	set.intersection 25.3.5.3
refwrap.helpers 20.5.5.5	set.new.handler 18.5.2.3
refwrap.invoke 20.5.5.4	set.special 23.3.3.2
replacement.functions 17.4.3.5	set.symmetric.difference 25.3.5.5
requirements 17.4	set.terminate 18.7.3.2
res.on.arguments 17.4.3.8	set.unexpected 18.7.2.3
res.on.exception.handling 17.4.4.8	set.union 25.3.5.2
res.on.functions 17.4.3.7	slice.access 26.5.4.2
res.on.headers 17.4.4.1	slice.arr.assign 26.5.5.1
res.on.macro.definitions 17.4.4.2	slice.arr.comp.assign 26.5.5.2
res.on.required 17.4.3.9	slice.arr.fill 26.5.5.3
reserved.names 17.4.3.2	sort 25.3.1.1
reverse.iter.cons 24.4.1.3.1	sort.heap 25.3.6.4
reverse.iter.conv 24.4.1.3.3	special 12
reverse.iter.op!= 24.4.1.3.15	specialized.algorithms 20.6.10
reverse.iter.op+ 24.4.1.3.8	stable.sort 25.3.1.2
reverse.iter.op++ 24.4.1.3.6	stack 23.2.5.3
reverse.iter.op+= 24.4.1.3.9	stack.defn 23.2.5.3.1
reverse.iter.op- 24.4.1.3.10	stack.ops 23.2.5.3.2
reverse.iter.op== 24.4.1.3.11	stack.special 23.2.5.3.3
reverse.iter.op.star 24.4.1.3.4	std.exceptions 19.1
reverse.iter.op< 24.4.1.3.14	std.ios.manip 27.4.5
reverse.iter.op<= 24.4.1.3.18	std.iterator.tags 24.3.3
reverse.iter.op= 24.4.1.3.2	std.manip 27.6.3
reverse.iter.op== $24.4.1.3.13$	stdinth 18.3.2
reverse.iter.op> 24.4.1.3.16	stmt.ambig 6.8
reverse.iter.op>= 24.4.1.3.17	stmt.block 6.3
reverse.iter.opdiff 24.4.1.3.19	stmt.break 6.6.1
reverse.iter.opindex 24.4.1.3.12	stmt.cont 6.6.2
reverse.iter.opref 24.4.1.3.5	stmt.dcl 6.7
reverse.iter.ops 24.4.1.3	stmt.do 6.5.2
reverse.iter.opsum 24.4.1.3.20	stmt.expr 6.2
reverse.iter.op 24.4.1.3.7	stmt.for 6.5.3
reverse.iter.requirements 24.4.1.2	stmt.goto 6.6.4

syserr 19.4	temp.dep.candidate 14.6.4.2
syserr.compare 19.4.4	temp.dep.constexpr 14.6.2.3
syserr.errcat 19.4.1	temp.dep.expr 14.6.2.2
syserr.errcat.derived 19.4.1.4	temp.dep.res 14.6.4
syserr.errcat.nonvirtuals 19.4.1.3	temp.dep.temp 14.6.2.4
syserr.errcat.objects 19.4.1.5	temp.dep.type 14.6.2.1
syserr.errcat.overview 19.4.1.1	temp.expl.spec 14.7.3
syserr.errcat.virtuals 19.4.1.2	temp.explicit 14.7.2
syserr.errcode 19.4.2	temp.fct 14.5.6
syserr.errcode.constructors 19.4.2.2	temp.fct.spec 14.8
syserr.errcode.modifiers 19.4.2.3	temp.friend 14.5.4
syserr.errcode.nonmembers 19.4.2.5	temp.func.order 14.5.6.2
syserr.errcode.observers 19.4.2.4	temp.inject 14.6.5
syserr.errcode.overview 19.4.2.1	temp.inst 14.7.1
syserr.errcondition 19.4.3	temp.local 14.6.1
syserr.errcondition.constructors 19.4.3.2	temp.mem 14.5.2
syserr.errcondition.modifiers 19.4.3.3	temp.mem.class 14.5.1.2
syserr.errcondition.nonmembers 19.4.3.5	temp.mem.func 14.5.1.1
syserr.errcondition.observers 19.4.3.4	temp.names 14.2
syserr.errcondition.overview 19.4.3.1	temp.nondep 14.6.3
syserr.syserr 19.4.5	temp.over 14.8.3
syserr.syserr.members 19.4.5.2	temp.over.link 14.5.6.1
syserr.syserr.overview 19.4.5.1	temp.param 14.1
	temp.point 14.6.4.1
Tr.	temp.res 14.6
T	temp.spec 14.7
temp 14	temp.static 14.5.1.3
temp.alias 14.5.7	temp.type 14.4
temp.arg 14.3	temp.variadic 14.5.3
temp.arg.explicit 14.8.1	template.bitset 23.3.5
temp.arg.nontype 14.3.2	template.gslice.array 26.5.7
temp.arg.template 14.3.3	template.indirect.array 26.5.9
temp.arg.type 14.3.1	template.mask.array 26.5.8
temp.class 14.5.1	template.slice.array 26.5.5
temp.class.order 14.5.5.2	template.valarray 26.5.2
temp.class.spec 14.5.5	temporary.buffer 20.6.8
temp.class.spec.match 14.5.5.1	terminate 18.7.3.3
temp.class.spec.mfunc 14.5.5.3	terminate.handler 18.7.3.1
temp.decls 14.5	thread 30
temp.deduct 14.8.2	thread.condition 30.4
temp.deduct.call 14.8.2.1	thread.condition.condvar 30.4.1
temp.deduct.conv 14.8.2.3	thread.condition.condvarany 30.4.2
temp.deduct.funcaddr 14.8.2.2	thread.lock 30.3.3
temp.deduct.partial 14.8.2.4	thread.lock.algorithm 30.3.4
temp.deduct.type 14.8.2.5	thread.lock.guard 30.3.3.1
temp.dep 14.6.2	thread.lock.unique 30.3.3.2

thread.lock.unique.cons 30.3.3.2.1	uninitialized.copy 20.6.10.1
thread.lock.unique.locking 30.3.3.2.2	uninitialized.fill 20.6.10.2
thread.lock.unique.mod 30.3.3.2.3	uninitialized.fill.n 20.6.10.3
thread.lock.unique.obs 30.3.3.2.4	unique.ptr 20.6.11
thread.mutex 30.3	unique.ptr.compiletime 20.6.11.4
thread.mutex.class 30.3.1.1	unique.ptr.compiletime.dtor 20.6.11.4.1
thread.mutex.recursive 30.3.1.2	unique.ptr.compiletime.modifiers 20.6.11.4.3
thread.mutex.requirements 30.3.1	unique.ptr.compiletime.observers 20.6.11.4.2
thread once 30.3.5	unique.ptr.dltr 20.6.11.1
thread.once.callonce 30.3.5.2	unique.ptr.dltr.dflt 20.6.11.1.1
thread.once.onceflag 30.3.5.1	unique.ptr.dltr.dft1 20.6.11.1.2
thread.req 30.1	unique.ptr.dltr.dflt2 20.6.11.1.3
thread.req.exception 30.1.2	unique.ptr.runtime 20.6.11.3
thread.req.native 30.1.3	unique.ptr.runtime.ctor 20.6.11.3.1
thread.req.paramname 30.1.1	unique.ptr.runtime.modifiers 20.6.11.3.3
thread.req.timing 30.1.4	unique.ptr.runtime.observers 20.6.11.3.2
thread.thread.algorithm 30.2.1.7	unique.ptr.single 20.6.11.2
thread.thread.assign 30.2.1.4	unique.ptr.single.asgn 20.6.11.2.3
thread.thread.class 30.2.1	unique.ptr.single.ctor 20.6.11.2.1
thread.thread.constr 30.2.1.2	unique.ptr.single.dtor 20.6.11.2.2
thread.thread.destr 30.2.1.3	unique.ptr.single.modifiers 20.6.11.2.5
thread.thread.id 30.2.1.1	unique.ptr.single.observers 20.6.11.2.4
thread.thread.member 30.2.1.5	unique.ptr.special 20.6.11.5
thread.thread.static 30.2.1.6	unord 23.4
thread.thread.this 30.2.2	unord.hash 20.5.16
thread.threads 30.2	unord.map 23.4.1
thread.timedmutex.class 30.3.2.1	unord.map.cnstr 23.4.1.1
thread.timedmutex.recursive 30.3,2.2	unord.map.elem 23.4.1.2
thread.timedmutex.requirements 30.3.2	unord.map.swap 23.4.1.3
tuple 20.3	unord.multimap 23.4.2
tuple.cnstr 20.3.1.2	unord.multimap.cnstr 23.4.2.1
tuple.creation 20.3.1.3	unord.multimap.swap 23.4.2.2
tuple.elem 20.3.1.5	unord.multiset 23.4.4
tuple.helper 20.3.1.4	unord.multiset.cnstr 23.4.4.1
tuple.rel 20.3.1.6	unord.multiset.swap 23.4.4.2
tuple.traits 20.3.1.1	unord.req 23.1.3
tuple.tuple 20.3.1	unord.req.except 23.1.3.1
type.descriptions 17.3.2.1	unord.set 23.4.3
type.info 18.6.1	unord.set.cnstr 23.4.3.1
type.imo 16.6.1	unord.set.swap 23.4.3.2
	upper.bound 25.3.3.2
U	
uncought 19.7.4	using 17.4.2
uncaught 18.7.4	using.headers 17.4.2.1
underflow.error 19.1.9	using.linkage 17.4.2.2
unexpected 18.7.2.4	util.smartptr 20.6.12
unexpected.handler 18.7.2.2	util.smartptr.enab 20.6.12.4

util.smartptr.getdeleter 20.6.12.2.11	valarray.cassign 26.5.2.6
util.smartptr.shared 20.6.12.2	valarray.comparison 26.5.3.2
util.smartptr.shared.assign 20.6.12.2.3	valarray.cons 26.5.2.1
util.smartptr.shared.cast 20.6.12.2.10	valarray.members 26.5.2.7
util.smartptr.shared.cmp 20.6.12.2.7	valarray.nonmembers 26.5.3
util.smartptr.shared.const 20.6.12.2.1	valarray.special 26.5.3.4
util.smartptr.shared.create 20.6.12.2.6	valarray.sub 26.5.2.4
util.smartptr.shared.dest 20.6.12.2.2	valarray.synopsis 26.5.1
util.smartptr.shared.io 20.6.12.2.8	valarray.transcend 26.5.3.3
util.smartptr.shared.mod 20.6.12.2.4	valarray.unary 26.5.2.5
util.smartptr.shared.obs 20.6.12.2.5	value.error.codes 17.4.4.9
util.smartptr.shared.spec 20.6.12.2.9	vector 23.2.6
util.smartptr.weak 20.6.12.3	vector.bool 23.2.7
util.smartptr.weak.assign 20.6.12.3.3	vector.capacity 23.2.6.2
util.smartptr.weak.cmp 20.6.12.3.6	vector.cons 23.2.6.1
util.smartptr.weak.const 20.6.12.3.1	vector.data 23.2.6.3
util.smartptr.weak.dest 20.6.12.3.2	vector.modifiers 23.2.6.4
util.smartptr.weak.mod 20.6.12.3.4	vector.special 23.2.6.5
util.smartptr.weak.obs 20.6.12.3.5	
util.smartptr.weak.spec 20.6.12.3.7	W
util.smartptr.weakptr 20.6.12.1	**
utilities 20	wide.characters 17.3.2.1.3.5
utility 20.2	wide.stream.objects 27.3.2
utility.arg.requirements 20.1.1	
utility.requirements 20.1	X
	A
V	xref F
valarray.access 26.5.2.3	Y
valarray.assign 26.5.2.2	1
valarray.binary 26.5.3.1	${f Z}$

Index

!, see logical negation operator	array declarator, 175
!=, see inequality operator	#define, 394
(), see function call operator	#elif, 391
function declarator, 176	#else, 392
*, see indirection operator, see multiplication operator	#endif, 392
pointer declarator, 172	#error, 399
+, see unary plus operator, see addition operator	#if, 391, 420
++, see increment operator	#ifdef, 392
,, see comma operator	#ifndef, 392
-, see unary minus operator, see subtraction operator	#include, 392, 416
->, see class member access operator	#line, 399
->*, see pointer to member operator	#pragma, 399
, see decrement operator	#undef, 396, 417
., see class member access operator	%, see modulus operator
.*, see pointer to member operator	&, see address-of operator, see bitwise AND operator
, see ellipsis	reference declarator, 173
/, see division operator	&&, see logical AND operator
:	^, see bitwise exclusive OR operator
field declaration, 210	## operator, 395
label specifier, 119	# operator, 395
::, see scope resolution operator	basic_ios::failure argument
::*	implementation-defined, 968
pointer to member declarator, 174	const object
<, see less than operator	undefined change to, 139
template and, 307, 308	exception::what message
<<, see left shift operator	implementation-defined, 446
<=, see less than or equal to operator	friend function
<pre><condition_variable>, 1126</condition_variable></pre>	nested class, 212
<mutex>, 1112</mutex>	delete, 103, 106
<thread>, 1106</thread>	new, 103
=, see assignment operator	operator bool
==, see equality operator	basic_ios, 967
>, see greater than operator	see backslash
>=, see greater than or equal operator	cplusplus, 400
>>, see right shift operator	DATE, 400
?:, see conditional expression operator	FILE, 400
[]. see subscripting operator	LINE .400

INDEX 1210

STDC_HOSTED, 400	string terminator, 28
implementation-defined, 400	_1,519
STDC_ISO_10646, 400	_ ,
implementation-defined, 400	a()
STDC_VERSION,400	<pre>cauchy_distribution<>, 910</pre>
implementation-defined, 400	extreme_value_distribution<>, 906
STDC, 400	uniform_int_distribution<>, 897
implementation-defined, 400	uniform_real_distribution<>, 898
TIME, 400	weibull_distribution<>,905
{}	abort, 60, 124, 415, 436, 442, 448
block statement, 119	abs, 929, 943
class declaration, 197	complex, 868
class definition, 197	abstract-declarator, 168
enum declaration, 145	access
initializer list, 190	union default member, 197
\sim , see one's complement operator, see destructor	adjusting base class member, 234
~Init	base class, 232
ios_base::Init, 959	base class member, 215
~auto_ptr	class member, 90
auto_ptr, 1187	member name, 229
~basic_filebuf	overloading and, 277
basic_filebuf, 1029	virtual function, 240
	access-specifier, 215
~basic_iostream	access control, 229
basic_iostream, 997	anonymous union, 209
~basic_ostream	member function and, 243
basic_ostream, 1001	overloading resolution and, 219
~ctype <char></char>	access specifier, 231, 232
ctype <char>, 639</char>	accumulate, 939
~exception	acos, 929, 943
exception, 446	complex, 869
~locale	acosh, 943
locale, 627	complex, 869
~sentry	addition operator, 109
basic_istream, 987	additive-expression, 109
basic_ostream, 1002	address, 71, 112
~strstream	address of member function
strstream, 1183	
~strstreambuf	unspecified, 421
strstreambuf, 1177	adjacent_difference, 941
~valarray	adjacent_find, 831 advance, 795
valarray, 923	
_, see character, underscore	aggregate, 190
1, 113	algorithm
O saa also zoro null	stable, 406
0, see also zero, null	<algorithm>, 819</algorithm>
null character, 28	<cstdatomic>, 1089</cstdatomic>

alias, 152	scope of default, 182
alignment	template, 309
extended, 74	type checking of default, 181
fundamental, 74	arguments
alignment requirement	implementation-defined order of evaluation of func-
implementation-defined, 74	tion, 182
all	argument and name hiding
bitset, 767	default, 182
allocation	argument and virtual function
alignment storage, 103	default, 183
implementation defined bit-field, 210	argument list
unspecified, 202	empty, 177
allocator, 769, 773, 776, 779, 1074	variable, 177
allocator, 537	argument passing, 89
alpha()	reference and, 194
gamma_distribution<>, 904	argument substitution, 394
always_noconv	argument type
codecvt, 643	unknown, 177
ambiguity	argv, 58
base class member, 218	arithmetic
class conversion, 221	pointer, 109
declaration type, 131	unsigned, 70
declaration versus cast, 169	array, 178
declaration versus expression, 126	bound, 175
function declaration, 188	const, 72
member access, 218	delete, 105
parentheses and, 102	multidimensional, 176
ambiguity detection	new, 102
overloaded function, 277	overloading and pointer versus, 275
Amendment 1, 418	sizeof, 100
any	storage of, 176
bitset, 767	<array>, 701</array>
append	array, 705, 707
basic_string, 596	as aggregate, 705
apply	begin, 705
valarray, 926	contiguous storage, 705
arg, 870	data, 706
complex, 868	end, 705
argc, 58	get, 707
argument, 2, 420, 421, 456	initialization, 705, 706
access checking and default, 230	max_size, 705
binding of default, 181	size, 705, 706
evaluation of default, 181, 182	swap, 706
example of default, 180, 181	tuple interface to, 707
overloaded operator and default, 297	zero sized, 707
reference, 89	array size

default, 175	uniform_real_distribution<>, 898
arrow operator, see class member access operator	weibull_distribution<>, 905
asin, 929, 943	back
complex, 869	basic_string, 596
asinh, 943	back_insert_iterator, 801
complex, 869	back_insert_iterator, 802
asm	back_inserter, 803
implementation-defined, 162	backslash character, 25
assembler, 162	bad
<assert.h>, 416</assert.h>	basic_ios, 968
assign	bad_alloc, 103, 438, 442
basic_string, 597	bad_alloc, 442
deque, 710	bad_alloc::what
list, 722	implementation-defined, 442
vector, 737	bad_cast, 92, 444
basic_regex, 1063	bad_cast, 444
swap	bad_cast::what
function, 527	implementation-defined, 444
assignment	bad_exception, 388, 446
and Ivalue, 115	bad_exception, 446, 447
conversion by, 115	bad_exception::what
reference, 194	implementation-defined, 447
assignment-expression, 115	bad_function_call, 523
assignment-operator, 115	bad_function_call, 523
assignment operator	bad_typeid, 93, 444
copy, 266	bad_typeid, 444, 445
overloaded, 297	bad_typeid::what
associative containers	implementation-defined, 445
unordered, see unordered associative containers	bad_weak_ptr, 558
at	bad_weak_ptr, 558
basic_string, 596	what, 558
map, 748	base-specifier, 215
atan, 929, 943	base-specifier-list, 215
complex, 869	base class, 215, 216
atan2, 929, 943	direct, 215
atanh, 943	indirect, 215
complex, 869	private, 232
atexit, 60, 415, 436	protected, 232
auto_ptr, 561, 1185	public, 232
auto_ptr, 1186	base class virtual, see virtual base class
awk, 1054	basic_filebuf, 948, 1027
,	basic_filebuf, 1028
b()	basic_filebuf <char>, 1026</char>
<pre>cauchy_distribution<>, 910</pre>	basic_filebuf <wchar_t>, 1026</wchar_t>
extreme_value_distribution<>, 906	basic_fstream, 948, 1039
uniform_int_distribution<>, 897	basic_fstream, 1040

basic_ifstream, 948, 1034	<pre>basic_stringbuf<wchar_t>, 1013</wchar_t></pre>
basic_ifstream, 1035	basic_stringstream, 948, 1023
basic_ifstream <char>, 1026</char>	basic_stringstream, 1024
basic_ifstream <wchar_t>, 1026</wchar_t>	before
basic_ios, 948, 963	type_info,443
basic_ios, 965	begin
basic_ios <char>,953</char>	basic_string, 594
basic_ios <wchar_t>, 953</wchar_t>	array, 705
basic_iostream, 996	match_results, 1073
basic_iostream, 997	unordered associative containers, 700
basic_istream, 948, 983	behavior
basic_istream, 986	conditionally-supported, 2, 5
basic_istream <char>,982</char>	default, 404, 409
basic_istream <wchar_t>, 982</wchar_t>	implementation-defined, 3, 666
basic_istreambuf_iterator, 948	locale-specific, 3
basic_istringstream, 948, 1019	required, 406, 409
basic_istringstream, 1020	undefined, 4
basic_istringstream <char>, 1013</char>	unspecified, 4
basic_istringstream <wchar_t>, 1013</wchar_t>	Ben, 276
basic_ofstream, 948, 1036	Bernoulli distributions, 898–901
basic_ofstream, 1037	bernoulli_distribution, 898
basic_ofstream <char>, 1026</char>	constructor, 899
basic_ofstream <wchar_t>, 1026</wchar_t>	discrete probability function, 898
basic_ostream, 948, 1070	p(), 899
basic_ostream, 1001	beta()
basic_ostream <char>, 983</char>	gamma_distribution<>, 904
basic_ostream <wchar_t>, 983</wchar_t>	bidirectional_iterator_tag, 793, 794
basic_ostreambuf_iterator, 948	binary function, 512, 513, 523
basic_ostringstream, 948, 1021	binary_function, 511
basic_ostringstream, 1022	binary_negate, 517
basic_ostringstream <char>, 1013</char>	binary_search, 847
basic_ostringstream <wchar_t>, 1013</wchar_t>	binary operator
basic_regex, 1046, 1059, 1085	interpretation of, 297
assign, 1063	overloaded, 297
basic_regex, 1061, 1062	bind, 518-520
constants, 1061	bind1st, 1184
operator=, 1062, 1063	bind2nd, 1185
swap, 1064	binder1st, 1184
basic_streambuf, 948, 972	binder2nd, 1184
basic_streambuf, 974	binding
basic_streambuf <char>, 971</char>	reference, 194
basic_streambuf <wchar_t>, 971</wchar_t>	binomial_distribution<>,899
basic_string, 585, 608, 1012	constructor, 899
basic_stringbuf, 948, 1013	discrete probability function, 899
basic_stringbuf, 1014	p(), 900
basic_stringbuf <char>, 1013</char>	t(),900
<u> </u>	

bit-field, 210	cabs
address of, 210	complex, 868
alignment of, 210	cacos
implementation-defined sign of, 210	complex, 869
implementation defined alignment of, 210	cacosh
type of, 210	complex, 869
unnamed, 210	call, see also function call, member function call, over-
zero width of, 210	loaded function call, virtual function call
bit_and, 516	operator function, 296
bit_or, 516	pseudo destructor, 90
bit_xor, 517	call signature, 510
<pre></pre>	call wrapper, 510, 511
bitset, 761	forwarding, 511
bitset, 763	simple, 511
block	call wrapper type, 510
initialization in, 125	callable object, 510, 525
block scope; see local scope, 37	callable type, 510
block structure, 125	calloc, 572, 1169
body	capacity
function, 184	basic_string, 595
bool()	vector, 737
basic_istream operator, 987	carry
basic_ostream operator, 1002	subtract_with_carry_engine<>, 884
boolalpha, 968	casin
Boolean, 210	complex, 869
Boolean literal, 29	casinh
boolean-literal, 29	complex, 869
Boolean type, 70	<pre><cassert>, 416 cost</cassert></pre>
bound arguments, 519	base class, 95
bound, of array, 175 bucket	const, 97
unordered associative containers, 699	derived class, 95 dynamic, 91, 444
bucket_count	
unordered associative containers, 699	integer to pointer, 96
bucket_size	lvalue, 94, 96
unordered associative containers, 700	pointer to function, 96
buckets, 696	pointer to integer, 96
built-in type; see fundamental type, 69	pointer to member, 95, 96 reference, 94, 97
byte, 100	
С	reinterpret, 96
linkage to, 163	reinterpret_cast
c-char, 24	lvalue, 96
c-char-sequence, 24	reference, 97
c_str	static, 94
basic_string, 602	static_cast
Dabic_buling, 002	lvalue, 94

reference, 94	chi_squared_distribution<>,909
undefined pointer to function, 96	constructor, 909
cast-expression, 106	n(), 909
casting, 89, 107	probability density function, 909
catan	cin, 951
complex, 869	<ciso646>, 1168</ciso646>
catanh	class, 71, 197
complex, 869	abstract, 226
catch, 379	base, 418, 421, 422
category	cast to incomplete, 107
locale, 622	constructor and abstract, 227
cauchy_distribution<>,910	definition, 33
a(), 910	derived, 421
b(), 910	linkage of, 56
constructor, 910	linkage specification, 164
probability density function, 910	pointer to abstract, 226
cbrt, 943	polymorphic, 222
<ccomplex>, 871</ccomplex>	scope of enumerator, 147
cerr, 951	standard-layout, 198
<pre><cerrno>, 417</cerrno></pre>	template, 763
<cfenv>, 860</cfenv>	trivial, 197
char	unnamed, 135
implementation-defined sign of, 69	class-key, 197
char-like object, 575	class-name, 197
char-like type, 575	class-specifier, 197
char16_t, 24, 412	classes
char16_t character, 24	narrow-oriented iostream, 405
char32_t, 24, 412	wide-oriented iostream, 406
char32_t character, 24	classic
char_class_type	locale, 628
regex_traits, 1057	classic_table
Regular Expression Traits, 1044	ctype <char>, 641</char>
character, 404	class base, see base class
decimal-point, 411	class derived, see derived class
multibyte, 3	class local, see local class
set	class member, see also member
basic execution, 6	class name, 168
basic source, 16	elaborated, 143, 200
signed, 69	point of declaration, 201
underscore, 417, 418	scope of, 199
in identifier, 21	typedef, 135, 201
character-literal, 24	class nested, see nested class
character string, 27	class object
checking	assignment to, 116
point of error, 335	const, 72
syntax, 335	member, 202
syman, 333	memoer, 202

sizeof, 100	concatenation
class object copy, see also copy constructor	string, 28
class object initialization, see also constructor	undefined string literal, 28
clear	condition, 120
basic_ios, 967	conditions
basic_string, 595	rules for, 120
unordered associative containers, 699	conditional-expression
<cli>its>, 1176</cli>	throw-expression in, 114
<clocale>, 1168</clocale>	conj, 870
<clocale>, 411</clocale>	complex, 868
clog, 951	consistency
close	linkage, 132
basic_filebuf, 1030, 1041	linkage specification, 164
basic_ifstream, 1036	type declaration, 58
basic_ofstream, 1038	const, 72
messages, 674	constructor and, 206, 244
codecvt, 641	destructor and, 206, 250
codecvt_byname, 645	linkage of, 55, 132
collate, 658	overloading and, 275
collate_byname, 659	const_local_iterator, 696
collating element, 1043	unordered associative containers, 696
combine	const_mem_fun1_ref_t, 522
locale, 627	const_mem_fun1_t, 522
comment, 18	const_mem_fun_ref_t, 522
/* */, 19	
	const_mem_fun_t, 521
//, 19	const_pointer_cast
compare	shared_ptr, 566
basic_string, 607	constant, 22, 83
collate, 659	enumeration, 146
sub_match, 1065	null pointer, 79
comparison	constant-expression, 116
pointer, 111, 112	constant-initializer, 201
pointer to function, 111, 112	constructor, 243
undefined pointer, 110, 111	address of, 244
unspecified pointer, 112	array of class objects and, 255
void* pointer, 111	conversion by, 248
compilation	copy, 244, 246, 263, 413
separate, 15	exception handling, 382
compiler control line, see preprocessing directive	inheritance of, 244
completely defined, 201	non-trivial, 244
<complex>, 861</complex>	random number engine requirement, 873
complex, 863	type of, 244
complex, 865	union, 208
<pre><complex.h>, 871</complex.h></pre>	unspecified argument to, 105
component, 404	constructor call
compound-statement, 120	explicit, 245

constructor conversion by, see also user-defined conver-	conversion function, see also user-defined conversion
sion	copy
constructor default, see default constructor	class object, 263
context	сору, 834
non-deduced, 371	basic_string, 602
control line, see preprocessing directive	copy_backward, 834
convention, 409	copyfmt
conversion	basic_ios, 966
argument, 177	copysign, 943
array pointer, 76	copy assignment operator
array-to-pointer, 76	implicitly-declared, 266
Boolean, 80	copy constructor
class, 247	implicitly-declared, 264
derived-to-base, 288	cos, 929, 943
floating point, 78	complex, 869
floating-integral, 79	$\cosh, 929, 943$
function-to-pointer, 76	complex, 869
implementation-defined floating point, 78	count, 832
implementation defined pointer integer, 96	bitset, 766
implicit, 75, 247	unordered associative containers, 699
implicit user-defined, 247	count_if, 832
inheritance of user-defined, 250	cout, 951
integer, 78	cref
integer rank, 80	reference_wrapper, 514
lvalue-to-rvalue, 76, 1158	<pre><csetjmp>, 418</csetjmp></pre>
overload resolution and, 286	cshift
overload resolution and pointer, 295	valarray, 926
pointer, 79	<cstdarg>, 177</cstdarg>
pointer to function, 76	<cstdarg>, 418</cstdarg>
pointer to member, 79	<pre><cstddef>, 101, 110, 1168, 1169</cstddef></pre>
void*, 80	<cstdint>, 434</cstdint>
return type, 125	<cstdio>, 950-952, 1026, 1030, 1168</cstdio>
reverse_iterator, 798	<cstdio>, 1031</cstdio>
signed unsigned integer, 78	<pre><cstdlib>, 58, 60, 415, 1168, 1172</cstdlib></pre>
standard, 75	<cstring>, 412, 1168</cstring>
static user-defined, 250	<pre><cstring>, 412, 1176, 1182</cstring></pre>
type of, 249	<pre><ctgmath>, 941</ctgmath></pre>
user-defined, 247–249	<ctime>, 1168</ctime>
virtual user-defined, 250	<ctime>, 621</ctime>
conversion operator, see conversion function	ctor-initializer, 256
conversion rank, 289	ctype, 634
conversion-function-id, 249	ctype <char></char>
conversions	ctype <char>, 639</char>
qualification, 76	ctype_byname, 638
usual arithmetic, 82	<cuchar>, 412, 418</cuchar>
conversion explicit type, see casting	cv-qualifier, 72

110 460	
cv-qualifier, 168	overloaded name and friend, 237
<pre><cwchar>, 413, 418, 1168</cwchar></pre>	parameter, 177
<pre><cwctype>, 418</cwctype></pre>	parentheses in, 169, 172
DAC	pointer, 172
DAG	reference, 173
multiple inheritance, 217, 218	register, 132
non-virtual base class, 218	static member, 32
virtual base class, 217, 218	storage class, 131
data	type, 171
basic_string, 603	typedef, 32
vector, 738	declaration, 129
array, 706	declaration-statement, 125
data member, see member	declaration hiding, see name hiding
static, 206	declaration matching
date_order	overloaded function, 276
$\texttt{time_get}, 661$	declarator, 130, 167
deadlock, 404	meaning of, 171
deallocation, see delete	multidimensional array, 175
dec, 970	declarator, 167
dec, 1005	declarator-id, 168
decimal-literal, 22	decrement operator
decimal_point	overloaded, 298
numpunct, 657	default
decl-specifier, 131	access control, 229
declaration, 31, 129	default-initialization, 187
extern reference, 194	default_random_engine, 891
typedef as type, 134	defaultfloat, 971
access, 234	default argument
array, 175	overload resolution and, 285
asm, 162	default constructor, 244
bit-field, 210	default initializers
class member, 201	overloading and, 275
class name, 32	definition, 31, 403
constant pointer, 172	static member, 208
default argument, 180	altermate, 418
definition versus, 31	class, 197, 201
ellipsis in function, 89, 177	class name as type, 199
enumerator point of, 37	constructor, 184
extern, 32	declaration as, 130
forward, 133	empty class, 197
forward class, 200	function, 184
function, 31, 177	local class, 212
member, 201	member function, 203
multiple, 58	namespace, 148
name, 31	nested class, 211
overloaded, 273	pure virtual function, 226
,	pare virtual fulletion, 220

scope of class, 199	random number engine requirement, 874
virtual function, 224	discard_block_engine<>,885
delete, 61, 105, 106, 253	constructor, 886
operator, 572	generation algorithm, 885
destructor and, 106, 251	state, 885
operator, 418, 419, 439, 440	template parameters, 886
overloading and, 63	textual representation, 886
type of, 253	transition algorithm, 885
undefined, 106	discrete probability function, 876
delete-expression, 105	bernoulli_distribution, 898
<pre>densitities()</pre>	binomial_distribution<>, 899
<pre>piecewise_constant_distribution<>, 915</pre>	discrete_distribution<>,913
deprecated features, 91, 100	<pre>geometric_distribution<>, 900</pre>
<deque>, 701</deque>	negative_binomial_distribution<>,901
deque, 707	poisson_distribution<>,902
dereferencing, see also indirection	uniform_int_distribution<>, 896
derivation, see inheritance	discrete_distribution<>,913
derived class, 215	constructor, 913
most, 7	discrete probability function, 913
overloading and, 276	discrete_distribution<>, 913
derived object	probabilities(), 914
most, 7	weights, 914
destructor, 250, 413	distance, 795
default, 250	distribution, see random number distribution
exception handling, 382	div, 943
non-trivial, 250	divides, 515
program termination and, 251	division
pure virtual, 251	implementation defined, 109
union, 208	do_always_noconv
virtual, 251	codecvt, 645
destructor call	do_close
explicit, 251	messages, 674
implicit, 251	do_compare
digit, 20	collate, 659
digit-sequence, 26	do_curr_symbol
digraph, 18	moneypunct, 672
direct-abstract-declarator, 169	do_date_order
direct-declarator, 168	time_get, 662
direct-new-declarator, 101	do_decimal_point
directed acyclic graph, see DAG	moneypunct, 672
directive	numpunct, 657
error, 399	do_encoding
null, 400	codecvt, 644
pragma, 399	do_falsename
preprocessing, 389	numpunct, 657
discard()	do_frac_digits

moneypunct, 672	do_scan_is
do_get	ctype, 636
messages, 674	do_scan_not
money_get, 667	ctype, 636
num_get, 648	do_thousands_sep
do_get_date	moneypunct, 672
time_get, 663	numpunct, 657
do_get_monthname	do_tolower
time_get, 663	ctype, 637
do_get_time	do_toupper
time_get, 662	ctype, 637
do_get_weekday	do_transform
time_get, 663	collate, 659
do_get_year	do_truename
time_get, 663	numpunct, 657
do_grouping	do_unshift
moneypunct, 672	codecvt, 644
numpunct, 657	do_widen, 640
do_hash	ctype, 637
collate, 659	domain_error, 454
do_in	domain_error, 454
codecvt, 643	dominance
do_is	virtual base class, 220
ctype, 636	dot operator, see class member access operator
do_length	dynamic binding, see virtual function
codecvt, 645	dynamic_pointer_cast
do_max_length	shared_ptr, 566
codecvt, 645	
do_narrow, 640	eback
ctype, 637	basic_streambuf,977
do_neg_format	ECMAScript, 1054, 1085
moneypunct, 672	egptr
do_negative_sign	basic_streambuf,977
moneypunct, 672	egrep, 1054
do_open	elaborated-type-specifier, 143
messages, 674	elaborated type specifier, see elaborated class name
do_out	elision
codecvt, 643	copy constructor, 268
do_pos_format	ellipsis
moneypunct, 672	conversion sequence, 89, 290
do_positive_sign	overload resolution and, 285
moneypunct, 672	else, 120
do_put	empty, 794
money_put, 669	basic_string, 595
num_put, 652	match_results, 1073
time_put, 665	enable_shared_from_this, 570

~enable_shared_from_this, 570	value of, 146
enable_shared_from_this, 570	enumerator, 146
operator=, 570	enum name
shared_from_this, 570	typedef, 135
encoding	environment
multibyte, 28	program, 58
encoding	eof
codecvt, 643	basic_ios, 968
end	epptr
basic_string, 594	basic_streambuf, 978
array, 705	eq
match_results, 1073	char_traits, 603-606
unordered associative containers, 700	equal, 832
end-of-file, 768	istreambuf_iterator, 817
endl, 1008	equal_range, 846
endl, 1004	unordered associative containers, 699
ends, 1008	equal_to, 515
engine, see random number engine	equality-expression, 112
engine adaptor, see random number engine adaptor	equivalence
engines with predefined parameters	template type, 316
knuth_b, 891	type, 134, 199
minstd_rand, 891	equivalent parameter declarations, 274
minstd_rand0,890	overloading and, 274
mt19937, 891	erase
ranlux24,891	basic_string, 599
ranlux24_base, 891	deque, 711
ranlux48,891	list,723
ranlux48_base, 891	vector, 738
entity, 31	unordered associative containers, 699
entropy()	erf, 943
random_device, 892	erfc, 943
enum, 71	error_type, 1055-1057
overloading and, 274	escape-sequence, 24
type of, 145, 146	escape character, see backslash
underlying type, 146	escape sequence
enumeration, 145, 146	undefined, 25
linkage of, 56	evaluation
scoped, 146	order of argument, 89
unscoped, 146	unspecified order of, 10, 59
enumeration scope, 40	unspecified order of argument, 89
enumeration type	unspecified order of function call, 89
conversion to, 95	example
static_cast	*const, 172
conversion to, 95	static member, 208
enumerator	array, 175
definition, 33	class definition, 202

const, 172	exception, 446
constant pointer, 172	exception-declaration, 379
constructor, 245	exception-specification, 384
	2 2
constructor and initialization, 255	exceptions
declaration, 32, 179	basic_ios, 968
declarator, 169	exit, 58, 60, 124, 415, 436, 442
definition, 32	exp, 929, 943
delete, 253	complex, 869
derived class, 215	exp2, 943
destructor and delete, 254	expired
ellipsis, 177	weak_ptr, 569
enumeration, 147	explanation
explicit destructor call, 252	subscripting, 176
explicit qualification, 219	explicit-specialization, 354
friend, 200	explicit type conversion, see casting
friend function, 236	expm1, 943
function declaration, 178	exponent-part, 26
function definition, 184	exponential_distribution<>, 902
linkage consistency, 132	constructor, 903
local class, 212	lambda(), 903
member function, 205, 236	probability density function, 903
member name access, 235	export, 303
nested type name, 213	expression, 81
nested class, 211	constant, 116
nested class definition, 211, 241	lambda, 85
nested class forward declaration, 212	order of evaluation of, 8
pointer to member, 174	parenthesized, 83
pure virtual function, 226	pointer to member constant, 99
scope of delete, 254	postfix, 87
scope resolution operator, 219	primary, 83
subscripting, 175	reference, 81
typedef, 134	rvalue reference, 81
type name, 169	unary, 99
unnamed parameter, 184	expression, 116
variable parameter list, 177	expression-list, 87
virtual function, 223, 224	expression-statement, 119
exception	extended alignment, 74
allowing an, 386	extended integer type, 70
arithmetic, 81	extended signed integer type, 69
bad_function_call, 523	extended unsigned integer type, 69
bad_weak_ptr, 558	extern, 131
handling, 379	linkage of, 132
object, 381	extern "C", 416, 418
undefined arithmetic, 81	extern "C++", 416, 418
<exception>, 445</exception>	extreme_value_distribution<>,905
exception	a(),906
*	•• ,

b(), 906	filebuf, 948, 1026
constructor, 906	implementation-defined, 1033
probability density function, 906	fill, 837
	basic_ios, 966
fabs	gslice_array, 935
complex, 868	indirect_array, 938
facet	mask_array, 937
locale, <u>625</u>	slice_array, 932
fail	fill_n,837
$basic_ios, 968$	find, 830
failed	basic_string, 603
ostreambuf_iterator, 818	unordered associative containers, 699
failure	find_end, 830
ios_base::failure, 956	find_first_not_of
falsename	basic_string, 605
numpunct, 657	find_first_of, 831
fclose, 1031	basic_string, 604
fclose, 1031	find_if, 830
fdim, 943	find_last_not_of
FE_ALL_EXCEPT, 861	basic_string, 606
FE_DFL_ENV, 861	find_last_of
FE_DIVBYZERO, 861	basic_string, 605
FE_DOWNWARD, 861	finite state machine, 1043
FE_INEXACT, 861	fisher_f_distribution<>,911
FE_INVALID, 861	constructor, 911
FE_OVERFLOW, 861	m(), 911
FE_TONEAREST, 861	n(), 911
FE_TOWARDZERO, 861	probability density function, 911
FE_UNDERFLOW, 861	fixed, 971
FE_UPWARD, 861	flags
feclearexcept, 861	ios_base, 634, 959
fegetenv, 861	flip
fegetexceptflag, 861	bitset, 765
fegetround, 861	float_round_style, 431
feholdexcept, 861	floating-literal, 26
<fenv.h>, 861</fenv.h>	floating-suffix, 26
fenv_t, 861	floating point type, 70
feraiseexcept, 861	implementation-defined, 70
fesetenv, 861	floor, 943
fesetexceptflag, 861	flush, 959, 987, 1002, 1008
fesetround, 861	basic_ostream, 1008
fetestexcept, 861	fma, 943
feupdateenv, 861	fmax, 943
fexcept_t, 861	fmin, 943
file, 15	fmtflags
source, 15, 416, 418	ios_base, 956

tos. 1009
fopen, 1030 for scope of declaration in, 124 for_each, 830 formal argument, see parameter format match_results, 1074 format specifier, 1043 format_default, 1053, 1055 format_first_only, 1053, 1055, 1079 format_seed, 1053, 1055, 1079 format_seed, 1053, 1055 forward_iterator_tag, 793, 794 forward_iterator_tag, 793, 794 forwarding call wrapper, 511 fpclassify, 945 fpos, 953, 962, 963 fractional-constant, 26 free, \$72 freeze
for scope of declaration in, 124
scope of declaration in, 124 for_each, 830
for_each, 830 formal argument, see parameter format
formal argument, see parameter format match_results, 1074 format specifier, 1043 format_default, 1053, 1055 format_first_only, 1053, 1055, 1079 format_no_copy, 1053, 1055, 1079 format_sed, 1053, 1055 format_sed, 1053, 1055 format_sed, 1053, 1055 forward_sed, 1053, 1055 forward_sed, 1053, 1055 forward_literator_tag, 793, 794 <pre></pre>
format match_results, 1074 format specifier, 1043 format_default, 1053, 1055 format_first_only, 1053, 1055, 1079 format_no_copy, 1053, 1055, 1079 format_sed, 1053, 1055 format_sed, 1053, 1055, 1079 format_sed, 1053, 1055 format_sed, 1053, 1055 forward_sed, 1053, 1055 forward, 480 forward_iterator_tag, 793, 794 forward_list>, 702 forward_list>, 702 forward_negler, 511 fpclassify, 945 fpo, 953, 962, 963 fractional-constant, 26 free, 572 free, 572 free, 572 freestore, see also new, delete frexp, 943 frestore, see also new, delete frexp, 943 friend virtual and, 224 access specifier and, 238 class access and, 236 inheritance and, 238 class access and, 236 inheritance and, 238 template and, 323 friend function mem_fn, 523
match_results, 1074 format specifier, 1043 format_default, 1053, 1055 format_first_only, 1053, 1055, 1079 format_no_copy, 1053, 1055, 1079 format_sed, 1053, 1055 forward_sed, 1053, 1055 forward_sed, 1053, 1055 forward_iterator_tag, 793, 794 forward_list>, 702 forward_list>, 702 forward_nist, 702 forward_nist, 702 forward_sed, 1053, 1055 forward_iterator_tag, 793, 794 forward_list>, 702 forward_nist, 703 freconstant, 26 freconstant, 27 strstream, 1182 strstream, 1183 solon conversion, 527 strstream, 1183 freconstant, 82 friend virtual and, 224 access specification overloaded, 165 modifier, 405 observer, 405 observer, 405 operator, 296 operator, 405 replacement,
format specifier, 1043 format_default, 1053, 1055 format_firs_only, 1053, 1055, 1079 format_no_copy, 1053, 1055, 1079 format_sed, 1053, 1055 forward_sed, 1053, 1055 forward, 480 forward_iterator_tag, 793, 794 forward_nist, 702 forwarding call wrapper, 511 fpclassify, 945 fpos, 953, 962, 963 fractional-constant, 26 free, 572 freeze
format_default, 1053, 1055 format_first_only, 1053, 1055, 1079 format_no_copy, 1053, 1055, 1079 format_sed, 1053, 1055 forward, 480 forward_iterator_tag, 793, 794 forward_list>, 702 forward_list>, 702 forwarding call wrapper, 511 fpclassify, 945 fpos, 953, 962, 963 fractional-constant, 26 free, 572 freeze
format_first_only, 1053, 1055, 1079 format_no_copy, 1053, 1055, 1079 format_sed, 1053, 1055 forward, 480 forward_literator_tag, 793, 794 cforward_list>, 702 forwarding call wrapper, 511 fpclassify, 945 free, 572 freeze
format_no_copy, 1053, 1055, 1079 format_sed, 1053, 1055 forward, 480 forward_iterator_tag, 793, 794 <pre></pre>
format_sed, 1053, 1055 forward, 480 forward_iterator_tag, 793, 794
forward, 480 forward_iterator_tag, 793, 794
forward_iterator_tag, 793, 794 operator, 296 <forward_list>, 702 plain old, 452 forwarding call wrapper, 511 pointer to member, 108 fpclassify, 945 replacement, 405 fpos, 953, 962, 963 reserved, 406 fractional-constant, 26 viable, 278 free, 572 virtual member, 418, 421 freeze function, 523 ostrstream, 1182 ~function, 527 strstreambuf, 1177 assign, 527 strstream, 1183 bool conversion, 525 free store, see also new, delete function, 525 friend operator(), 528 virtual and, 224 operator=, 526, 527 access specifier and, 238 swap, 527, 529 class access and, 236 target_type, 528 inheritance and, 238 target_type, 528 local class and, 238 binders, 518–520 friend function mem_fn, 523</forward_list>
<forward_list>, 702 plain old, 452 forwarding call wrapper, 511 pointer to member, 108 fpclassify, 945 replacement, 405 fpos, 953, 962, 963 reserved, 406 fractional-constant, 26 viable, 278 free, 572 virtual member, 418, 421 freeze function, 523 ostrstream, 1182 ~function, 527 strstreambuf, 1177 assign, 527 strstream, 1183 bool conversion, 527 free store, see also new, delete function, 525 frexp, 943 invocation, 528 friend operator(), 528 virtual and, 224 operator=, 526, 527 access specifier and, 238 swap, 527, 529 class access and, 236 target, 528 inheritance and, 238 target_type, 528 local class and, 238 function objects template and, 323 binders, 518–520 friend function mem_fn, 523</forward_list>
forwarding call wrapper, 511 fpclassify, 945 fpos, 953, 962, 963 fractional-constant, 26 free, 572 ostrstream, 1182 strstreambuf, 1177 strstream, 1183 free store, see also new, delete frexp, 943 friend virtual and, 224 virtual and, 224 access specifier and, 238 inheritance and, 238 local class and, 238 friend function virtual pointer to member, 108 replacement, 405 reserved, 406 viable, 278 virtual member, 418, 421 function, 523 ~function, 527 strstreambuf, 1177 assign, 527 sussign, 527 function, 525 invocation, 525 invocation, 528 operator(), 528 operator=, 526, 527 swap, 527, 529 target, 528 target_type, 528 function objects binders, 518–520 friend function mem_fn, 523
fpclassify, 945 replacement, 405 fpos, 953, 962, 963 reserved, 406 fractional-constant, 26 viable, 278 free, 572 virtual member, 418, 421 freeze function, 523 ostrstream, 1182 ~function, 527 strstreambuf, 1177 assign, 527 strstream, 1183 bool conversion, 527 free store, see also new, delete function, 525 frexp, 943 invocation, 528 friend operator(), 528 virtual and, 224 operator=, 526, 527 access specifier and, 238 swap, 527, 529 class access and, 236 target, 528 inheritance and, 238 target_type, 528 local class and, 238 function objects template and, 323 binders, 518–520 friend function mem_fn, 523
fpos, 953, 962, 963 reserved, 406 fractional-constant, 26 viable, 278 free, 572 virtual member, 418, 421 freeze function, 523 ostrstream, 1182 ~function, 527 strstreambuf, 1177 assign, 527 strstream, 1183 bool conversion, 527 free store, see also new, delete function, 525 frexp, 943 invocation, 528 friend operator(), 528 virtual and, 224 operator=, 526, 527 access specifier and, 238 swap, 527, 529 class access and, 236 target, 528 inheritance and, 238 target_type, 528 local class and, 238 function objects template and, 323 binders, 518-520 friend function mem_fn, 523
fractional-constant, 26 viable, 278 free, 572 virtual member, 418, 421 freeze function, 523 ostrstream, 1182 ~function, 527 strstreambuf, 1177 assign, 527 strstream, 1183 bool conversion, 527 free store, see also new, delete function, 525 frexp, 943 invocation, 528 friend operator(), 528 virtual and, 224 operator=, 526, 527 access specifier and, 238 swap, 527, 529 class access and, 236 target, 528 inheritance and, 238 target_type, 528 local class and, 238 function objects template and, 323 binders, 518–520 friend function mem_fn, 523
free, 572 freeze ostrstream, 1182 strstreambuf, 1177 strstream, 1183 free store, see also new, delete frexp, 943 friend virtual and, 224 access specifier and, 238 class access and, 236 inheritance and, 238 local class and, 238 friend function mem_fn, 523 virtual member, 418, 421 function, 523 ~function, 527 sussign, 527 function, 525 function, 525 function, 525 function, 528 operator(), 528 operator(), 528 swap, 527, 529 target, 528 target_type, 528 function objects binders, 518–520 friend function mem_fn, 523
freeze function, 523 ostrstream, 1182 ~function, 527 strstreambuf, 1177 assign, 527 strstream, 1183 bool conversion, 527 free store, see also new, delete function, 525 frexp, 943 invocation, 528 friend operator(), 528 virtual and, 224 operator=, 526, 527 access specifier and, 238 swap, 527, 529 class access and, 236 target, 528 inheritance and, 238 target_type, 528 local class and, 238 function objects template and, 323 binders, 518–520 friend function mem_fn, 523
ostrstream, 1182 ~function, 527 strstreambuf, 1177 assign, 527 strstream, 1183 bool conversion, 527 free store, see also new, delete function, 525 frexp, 943 invocation, 528 friend operator(), 528 virtual and, 224 operator=, 526, 527 access specifier and, 238 swap, 527, 529 class access and, 236 target, 528 inheritance and, 238 target_type, 528 local class and, 238 function objects template and, 323 binders, 518-520 friend function mem_fn, 523
$\begin{array}{cccccccccccccccccccccccccccccccccccc$
strstream, 1183 bool conversion, 527 free store, see also new, delete frexp, 943 friend operator(), 528 virtual and, 224 access specifier and, 238 class access and, 236 inheritance and, 238 local class and, 238 template and, 323 friend function bool conversion, 527 function, 525 invocation, 528 operator=, 526, 527 swap, 527, 529 target, 528 target_type, 528 function objects binders, 518–520 friend function mem_fn, 523
frexp, 943 invocation, 528 friend operator(), 528 virtual and, 224 operator=, 526, 527 access specifier and, 238 swap, 527, 529 class access and, 236 target, 528 inheritance and, 238 target_type, 528 local class and, 238 function objects template and, 323 binders, 518–520 friend function mem_fn, 523
friend operator(), 528 virtual and, 224 operator=, 526, 527 access specifier and, 238 swap, 527, 529 class access and, 236 target, 528 inheritance and, 238 target_type, 528 local class and, 238 function objects template and, 323 binders, 518–520 friend function mem_fn, 523
virtual and, 224 access specifier and, 238 class access and, 236 inheritance and, 238 local class and, 238 template and, 323 friend function operator=, 526, 527 swap, 527, 529 target, 528 target_type, 528 function objects binders, 518–520 mem_fn, 523
access specifier and, 238 class access and, 236 inheritance and, 238 local class and, 238 template and, 323 friend function swap, 527, 529 target, 528 target_type, 528 function objects binders, 518–520 mem_fn, 523
class access and, 236 inheritance and, 238 local class and, 238 template and, 323 friend function target_type, 528 target_type, 528 function objects binders, 518–520 mem_fn, 523
inheritance and, 238 target_type, 528 local class and, 238 function objects template and, 323 binders, 518–520 friend function mem_fn, 523
local class and, 238 function objects template and, 323 binders, 518–520 friend function mem_fn, 523
template and, 323 binders, 518–520 friend function mem_fn, 523
friend function mem_fn, 523
- ,
1.00#
access and, 235 reference_wrapper, 512
inline, 237 return type, 511–512
linkage of, 237 wrapper, 523–529
member function and, 236 function-body, 184
front function-definition, 184
basic_string, 596 function-specifier, 133
front_insert_iterator, 803 function-try-block, 379
front_insert_iterator, 803 <functional>, 506</functional>
front_inserter, 804 functions
fseek, 1030 candidate, 346

function argument, see argument	<pre>xor_combine_engine<>, 889</pre>
function call, 89	<pre>geometric_distribution<>, 900</pre>
recursive, 89	constructor, 900
undefined, 96	discrete probability function, 900
function call operator	p(), 900
overloaded, 298	get
function overloaded, see overloading	auto_ptr, 1187
function parameter, see parameter	basic_istream, 991
function prototype, 38	money_get, 667
function return, see return	num_get, 647
function return type, see return type	array, 707
function virtual, see virtual function	pair, 484
fundamental alignment, 74	reference_wrapper, 513
fundamental type	shared_ptr, 563
destructor and, 252	tuple, 492
fundamental type conversion, see conversion, user-defined	get_date
conversion	time_get, 661
	get_deleter
gamma_distribution<>, 903	shared_ptr, 566
alpha(), 904	get_money, 1010
beta(), 904	get_monthname
constructor, 904	time_get, 661
probability density function, 903	get_temporary_buffer, 544, 545
gbump	get_time, 1011
basic_streambuf, 978	time_get, 661
gcount	get_weekday
basic_istream, 991	time_get, 661
<pre>general_pdf_distribution<>, 916</pre>	get_year
constructor, 916	time_get, 661
probability density function, 916	getline
xmax(), 917	basic_istream, 993, 994
xmin(), 917	basic_string, 612
generate, 837	getloc
<pre>generate()</pre>	basic_streambuf, 975
seed_seq, 894	ios_base, 960
<pre>generate_canonical<>(), 895</pre>	global
generate_n, 837	locale, 628
generated destructor, see default destructor	good
generation algorithm	basic_ios, 968
discard_block_engine<>, 885	goto
independent_bits_engine<>,887	initialization and, 125
linear_congruential_engine<>,881	gptr
mersenne_twister_engine<>, 882	basic_streambuf, 977
random number engine, 873	grammar, 1133
shuffle_order_engine<>, 888	regular expression, 1085
subtract_with_carry_engine<>, 884	greater, 515
	0 , , , , , ,

greater_equal, 516	id-expression, 83
grep, 1054	identifier, 20, 83, 130
grouping	identifier, 20
numpunct, 657	identifier-nondigit, 20
gslice	identity, 480
gslice, 934	ifstream, 948, 1026
class, 932	ignore
gslice_array, 934	basic_istream, 994
•	ilogb, 943
handler	imag, 870
exception, 382, 422	complex, 868
incomplete type in exception, 382	imbue
handler, 379	basic_filebuf, 1033
handler-seq, 379	basic_ios, 966
has_facet	basic_streambuf, 978
locale, 628	ios_base, 960
hash, 529	immolation
collate, 659	self, 356
instantiation restrictions, 529	implementation
operator(), <u>529</u>	freestanding, 415
hash code, 696	hosted, 415
hash function, 695	implementation-defined, 78, 195, 415, 418, 421, 424, 437,
hash tables, see unordered associative containers	442, 444, 446, 447, 960, 1019, 1032, 1168
hash_function	implementation-dependent, 987, 1002
unordered associative containers, 697	implementation-generated, 32
hasher	implicitly-declared default constructor, 244, see also de-
unordered associative containers, 696	fault constructor
header	implicit object argument, 278
C, 416, 418, 420, 1171	implied object parameter, 278
header-name, 19	implicit conversion sequences, 278
headers	in
C++, 414	codecvt, 643
hex, 970	in_avail
hex-quad, 17	basic_streambuf, 976
hexadecimal-digit, 22	includes, 848
hexadecimal-escape-sequence, 24	inclusion
hexadecimal-literal, 22	conditional, 391
hexfloat, 971	source file, 392
hiding; see name hiding, 40	incomplete, 109
hypot, 943	increment
JF,	bool, 91, 100
id	increment operator
qualified, 84	overloaded, 298
id	
locale, 625	independent_bits_engine<>, 886 generation algorithm, 887
id-expression, 83	· ·
* '	state, 886

static object, 187
struct, 190
union, 193, 209
virtual base class, 258, 266
initialization class object, see also constructor
initializer
base class, 184
constant, 201
member, 184
scope of member, 259
temporary and declarator, 246
initializer, 186
initializer-clause, 186
initializer-list, 186
injected-class-name, 197
inline, 420
inline
linkage of, 55
inline function, 133
inner_product, 940
inplace_merge, 848
input_iterator_tag, 793, 794
emplace
deque, 711
insert
basic_string, 598
deque, 711
list, 723
vector, 738
unordered associative containers, 698, 699
push_back
-
deque, 711
push_front
deque, 711
insert_iterator, 804
insert_iterator, 805
inserter, 806
instantiation
explicit, 351
point of, 345
template implicit, 348
int
bool promotion to, 78
int16_t, 434
int32_t, 434
int64_t, 434

int8_t, 434	basic_ofstream, 1038
int_fast16_t, 434	is_placeholder, 518
int_fast32_t, 434	value, <u>518</u>
int_fast64_t, 434	is_sorted, 844
int_fast8_t, 434	is_sorted_until, 845
int_least16_t, 434	isalnum, 629
int_least32_t, 434	isalpha, 629
int_least64_t, 434	iscntrl, 629
int_least8_t, 434	isctype
integer-literal, 22	regex_traits, 1058
integer-suffix, 23	Regular Expression Traits, 1045, 1087
integer type, 70	isdigit, 629
integral type, 70	isfinite, 945
sizeof, 69	isgraph, 629
internal, 970	isgreater, 945
interval boundaries	isgreaterequal, 945
<pre>piecewise_constant_distribution<>, 914</pre>	isinf, 945
intervals()	isless, 945
piecewise_constant_distribution<>, 915	islessequal, 945
intmax_t, 434	islessgreater, 945
intptr_t, 434	islower, 629
invalid_argument, 455, 763, 764	isnan, 945
invalid_argument, 455	isnormal, 945
invocation	<iso646.h>, 1168</iso646.h>
macro, 394	isprint, 629
INVOKE, 510, 511	ispunct, 629
<iomanip>, 983</iomanip>	isspace, 629
<ios>, 952</ios>	<istream>, 982</istream>
ios, 948, 953	istream, 948, 982
ios_base, 953	istream_iterator, 811
ios_base, 962	operator!=, 813
ios_base::failure, 956	operator==, 813
ios_base::Init,958	istreambuf_iterator, 814
<iosfwd>, 948</iosfwd>	istreambuf_iterator, 816
iostate	istringstream, 948, 1013
ios_base, 956	istrstream, 1180
<iostream>, 950</iostream>	istrstream, 1180
is	isunordered, 945
ctype <char>, 640</char>	isupper, 629
ctype, 635	isxdigit, 629
is_bind_expression, 518	iter_swap, 835
value, 518	iteration-statement, 122, 124, 125
is_heap, 853	<pre><iterator>, 788</iterator></pre>
is_open	iword
basic_filebuf, 1029, 1041	ios_base, 961
basic_iffeam, 1029, 1041	105_0050, 701
~~~	

Jessie, 248	<pre><li>imits&gt;, 424</li></pre>
jump-statement, 124	linear_congruential_engine<>, 881
	constructor, 882
key_eq	generation algorithm, 881
unordered associative containers, 697	state, 881
key_equal	template parameters, 881
unordered associative containers, 696	textual representation, 881
key_type	transition algorithm, 881
unordered associative containers, 696	linkage, 31, 55
keyword, 1133	external, 55, 416–418
knuth_b, 891	implementation-defined object, 165
11.1.105	internal, 55
label, 125	linkage-specification, 163
case, 119, 121	linkage specification, 163
default, 119, 121	extern, 163
scope of, 38, 119	implementation-defined, 163
lambda()	list
exponential_distribution<>,903	operator, 21, 295
lattice; see DAG	<li>&lt;1ist&gt;, 702</li>
subobject, 216	list, 719
layout	literal, 22, 83
bit-field, 210	base of integer, 23
class object, 202, 216	char16_t, 24
layout-compatible type, 69	char32_t, 24
left, 970	character, 24
left shift	decimal, 23
undefined, 110	double, 26
left shift operator, 110	
length	float, 26
char_traits, 592, 594, 596-599, 601, 603-606, 608-	floating point, 26 hexadecimal, 23
610	nexadecimal, 23
codecvt, 643	char, 25
sub_match, 1065	implementation-defined value of multicharacter, 24
valarray, 926	integer, 23
length_error, 455, 585	long, 23
length_error, 455	long double, 26
less, 515	multicharacter, 24
less_equal, 516	narrow-character, 24
lexical conventions, 15	octal, 23
lexicographical_compare, 856	type of character, 24
lgamma, 943	type of floating point, 26
	type of integer, 23
library	unsigned, 23
C++ Standard, 403, 418, 420–422	literal, 22
Standard C, 403, 411, 414, 416, 1165, 1168, 1171	llrint, 943
limits	llround, 943
implementation, 3	load_factor

unordered associative containers, 700	regex_traits, 1058
local_iterator, 696	Regular Expression Traits, 1045, 1087
unordered associative containers, 696	lower_bound, 845
locale, 1043–1045, 1054, 1059, 1064, 1085	lowercase, 411
<locale>, 619</locale>	lrint, 943
locale	lround, 943
locale, 626	Ivalue, 72, 1158
local class	modifiable, 72
friend, 238	Ivalue reference, 71, 173
member function in, 204	
scope of, 212	m()
local variable	fisher_f_distribution<>, 911
destruction of, 124, 125	lognormal_distribution<>, 908
lock	macro
weak_ptr, 569	function-like, 393
log, 929, 943	masking, 420
complex, 869	object-like, 393
log10, 929, 943	main(), 58
complex, 869	implementation-defined linkage of, 58
log1p, 943	implementation-defined parameters to, 58
log2, 943	parameters to, 58
logb, 943	return from, $58,60$
logic_error, 454	make_heap, 852
logic_error, 454	make_pair, 484
logical_and, 516	make_tuple, 490
logical_not, 516	malloc, 572, 1169
logical_or, 516	<map>, 741</map>
lognormal_distribution<>, 908	map, 744
constructor, 908	operator<, 747
m(), 908	operator==,747
probability density function, 908	mask_array, 935
s(), 909	match_any, 1053, 1055
long	match_continuous, 1053, 1055, 1081
typedef and, 131	match_default, 1053
long-long-suffix, 23	match_flag_type, 1053, 1087
long-suffix, 23	match_not_bol, 1053, 1055
longjmp, 452	match_not_bow, 1053, 1055
lookup	match_not_eol, 1053, 1055
argument-dependent, 45	match_not_eow, 1053, 1055
member name, 218	match_not_null, 1053, 1055, 1081
name, 31, 41	match_prev_avail, 1053, 1055, 1081
template name, 333	match_results, 1070, 1079, 1082
lookup_classname	as sequence, 1070
regex_traits, 1058	begin, 1073
Regular Expression Traits, 1045, 1087, 1088	empty, 1073
lookup_collatename	end, 1073

format, 1074	enumerator, 148
match_results, 1072	static, 206
$\mathtt{matched}, 1070$	template and static, 319
max_size, 1073	static, 99
operator=, 1072	member-declaration, 201
operator[], 1073	member-declarator, 201
prefix, 1073	member-specification, 201
size, 1072	member access operator
str, 1073	overloaded, 298
suffix, 1073	member function
swap, 1074	class, 203
matched, 1043	const, 206
max, 854	constructor and, 245
random_device, 892	destructor and, 251
uniform random number generator requirement, 872	friend, 237
valarray, 926	inline, 203
xor_combine_engine<>,890	local class, 213
max_bucket_count	nested class, 241
unordered associative containers, 699	overload resolution and, 278
max_element, 855	static, 206, 207
max_length	union, 208
codecvt, 643	volatile, 206
max_load_factor	member function call
unordered associative containers, 700	undefined, 204
max_size	member pointer to; see pointer to member, 71
basic_string, 594	member use
array, 705	static, 207
match_results, 1073	memchr, 616
mean	<memory>, 531</memory>
normal_distribution<>, 907	memory model, 6
<pre>poisson_distribution&lt;&gt;, 902</pre>	memory management, see also new, delete
mean()	merge, 847
normal_distribution<>, 907	list, 725
<pre>poisson_distribution&lt;&gt;, 902</pre>	mersenne_twister_engine<>, 882
student_t_distribution<>,912	constructor, 883
mem-initializer, 256	generation algorithm, 882
mem-initializer-id, 256	state, 882
mem_fn, 523	template parameters, 883
mem_fun, 521, 522	textual representation, 883
mem_fun1_ref_t, 521	transition algorithm, 882
mem_fun1_t, 521	message
mem_fun_ref, 521, 522	diagnostic, 2
mem_fun_ref_t, 521	messages, 673
mem_fun_t, 520	messages_byname, 674
member, see also base class member	min, 853
class static, 61	random_device, 892

uniform random number generator requirement, 872	overloaded function, 273
valarray, 926	overloaded member, 202
min_element, 855	point of declaration, 36
minmax, 854	predefined macro, 400
minmax_element, 855	qualified, 47
minstd_rand, 891	reserved, 417
minstd_rand0, 890	scope of, 35
minus, 514	unqualified, 41
mismatch, 832	name
mod, 943	locale, 627
modf, 943	type_info, 443
modulus	namespace, 414, 1172
implementation defined, 109	global, 417
modulus, 515	unnamed, 150
money_get, 666	namespaces, 148
money_put, 668	placeholders, 519
moneypunct, 670	regex_constants, 1052
moneypunct_byname, 672	name class, see class name
move, 480	name hiding, 36, 40, 83, 84, 125
movemove, 834	class definition, 199
move_backward, 834	function, 276
move_iterator, 806	overloading versus, 276
move_iterator, 808	user-defined conversion and, 247
mt19937, 891	name space
multimap, 749	label, 119
operator<,752	nan, 943
operator==,752	narrow
multiple inheritance, 215, 216	basic_ios, 966
virtual and, 224	ctype <char>,640</char>
multiplicative-expression, 109	ctype, 636
multiplies, 515	NDEBUG, 416
multiset, 757	nearbyint, 943
operator<,760	negate, 515
operator==, 760	negative_binomial_distribution<>, 901
mutable, 131	constructor, 901
	discrete probability function, 901
n()	p(), 901
chi_squared_distribution<>,909	t(), 901
fisher_f_distribution<>,911	nested-name-specifier, 84
name, 20, 31, 83	nested class
address of cv-qualified, 99	local class, 213
dependent, 339, 345	scope of, 211
elaborated enum, 143	<new>, 419, 437</new>
global, 39	new, 61, 101, 102
length of, 20	operator, 438, 441, 572
macro, 394	array of class objects and, 104

constructor and, 104	NTBS, 412, 1030, 1180, 1182
default constructor and, 104	static, 412
exception and, 104	NTC16S, 412
initialization and, 104	static, 412
operator, 418, 439-441	NTC32S, 412, 413
scoping and, 101	static, 413
storage allocation, 101	NTCTS, 405
type of, 253	nth_element, 845
unspecified constructor and, 105	NTMBS, 412
unspecified order of evaluation, 105	static, 412
new-declarator, 101	NTWCS, 413
new-expression, 101	static, 413
new-initializer, 101	NULL, 424
new-placement, 101	num_get, 646
new-type-id, 101	num_put, 651
new_handler, 62, 442	number
next, 795	hex, 25
next_permutation, 856	octal, 25
nextafter, 943	<numeric>, 938</numeric>
nexttoward, 943	numeric_limits, 425
noboolalpha, 968	numeric_limits, 70
nondigit, 20	numpunct, 656
none	numpunct_byname, 658
bitset, 767	
nonzero-digit, 22	object, 6, 31, 72
norm, 870	complete, 7
complex, 868	definition, 33
normal distributions, 907–912	delete, 105
normal_distribution<>,907	static, 60
constructor, 907	destructor and placement of, 252
mean, 907	linkage specification, 165
mean(), 907	local static, 61
probability density function, 907	undefined deleted, 63
standard deviation, 907	unnamed, 245
stddev(), 908	object-expression, 82
noshowbase, 969	object class, see also class object
noshowpoint, 969	object lifetime, 63
noshowpos, 969	object temporary, see temporary
noskipws, 969	object type, 68
not1, 517	oct, 970
not2, 517	octal-digit, 22
not_equal_to, 515	octal-escape-sequence, 24
notation	octal-literal, 22
syntax, 5	offsetof, 1169
nounitbuf, 970	ofstream, 948, 1026
nouppercase, 969	open
* * ·	

basic_filebuf, 1030, 1041	multiplication, 109
basic_ifstream, 1036	multiplicative, 108
basic_ofstream, 1038, 1039	one's complement, 99, 100
messages, 673	overloaded, 81
openmode	pointer to member, 108
ios_base, 958	pragma, 401
operator, 296, 927, 928	precedence of, 8
*=, 115	relational, 111
+=, 100, 115	scope resolution, 83, 84, 103, 204, 215, 225
-=, 11 <b>5</b>	side effects and comma, 116
/=, 115	side effects and logical AND, 113
operator==()	side effects and logical OR, 113
random number engine requirement, 874	sizeof, 99, 100
%=, 115	subscripting, 88, 296
&=, 115	unary, 99
^=, 115	unary minus, 99, 100
<<=, 115	unary plus, 99, 100
>>=, 115	operator
=, 115	overloaded, 296
additive, 109	operator, 296
address-of, 99	operator delete, 103, see also delete, 106, 253
assignment, 115, 413	operator new, see also new, 103
bitwise, 113	operator!
bitwise AND, 113	basic_ios, 967
bitwise exclusive OR, 113	valarray, 924
bitwise inclusive OR, 113	operator!=, 479
cast, 99, 107, 168	basic_string, 610
class member access, 90	complex, 867
comma, 116	istreambuf_iterator, 817
conditional expression, 114	locale, 627
copy assignment, 263	reverse_iterator, 800
decrement, 91, 99, 100	type_info, 443
division, 109	bitset, 767
equality, 112	queue, 728
function call, 88, 296	regex_iterator, 1081
greater than, 111	regex_token_iterator, 1085
greater than or equal to, 111	shared_ptr, 565
increment, 91, 99, 100	stack, 732
indirection, 99	sub_match, 1065, 1066, 1068-1070
inequality, 112	tuple, 493
less than, 111	valarray, 928
less than or equal to, 111	operator()
logical AND, 113	locale, 627
logical negation, 99, 100	function, 528
logical OR, 113	hash, 529
modulus, 109	reference_wrapper, 514

operator()()	slice_array, 932
random number engine requirement, 873	valarray, 925
random_device, 893	operator-
uniform random number generator requirement, 872	complex, 867
operator*	reverse_iterator, 799, 801
auto_ptr, 1187	valarray, 924
back_insert_iterator, 802	valarray, 927
complex, 867	operator-=
front_insert_iterator, 804	complex, 865, 866
insert_iterator, 805	gslice_array, 935
istreambuf_iterator, 816	indirect_array, 938
ostreambuf_iterator, 818	mask_array, 936
reverse_iterator, 798	reverse_iterator, 799
regex_iterator, 1081	slice_array, 932
regex_token_iterator, 1085	valarray, 925
shared_ptr, 563	operator->
valarray, 927	auto_ptr, 1187
operator*=	reverse_iterator, 798
complex, 866	shared_ptr, 564
gslice_array, 935	operator-function-id, 296
indirect_array, 938	operator/
mask_array, 936	valarray, 927
slice_array, 932	operator/=
valarray, 925	complex, 866
operator+	gslice_array, 935
basic_string, 608	indirect_array, 938
complex, 866	mask_array, 936
reverse_iterator, 799, 801	
valarray, 924	slice_array, 932 valarray, 925
valarray, 927	operator<
operator++	basic_string, 610
	pair, 484
back_insert_iterator, 803	
front_insert_iterator, 804	reverse_iterator, 800
insert_iterator, 806	queue, 728
istreambuf_iterator, 816	shared_ptr, 565
ostreambuf_iterator, 818	stack, 733
reverse_iterator, 798	sub_match, 1066, 1068-1070
regex_iterator, 1081, 1082	tuple, 493
regex_token_iterator, 1085	valarray, 928
operator+=	weak_ptr, 569
basic_string, 596	operator<<
complex, 865, 866	basic_ostream, 1003, 1004
gslice_array, 935	basic_string, 612
indirect_array,938	complex, 868
mask_array,936	bitset, 767, 768
reverse_iterator, 799	valarray, 927

	2 077
operator<<	complex, 867
sub_match, 1070	istreambuf_iterator, 817
operator<<	locale, 627
shared_ptr, 565	pair, 483
operator<<=	reverse_iterator, 800
gslice_array, 935	type_info, 443
indirect_array, 938	bitset, 766
mask_array, 936	queue, 728
slice_array, 932	regex_iterator, 1081
bitset, 764	regex_token_iterator, 1082, 1084
valarray, 925	shared_ptr, 565
operator<=, 479	stack, 732
basic_string, 611	sub_match, 1065, 1066, 1068, 1069
reverse_iterator, 801	tuple, 493
queue, 728	valarray, 928
stack, 733	operator==()
sub_match, 1066-1070	random number engine requirement, 874
tuple, 493	operator>, 479
valarray, 928	basic_string, 611
operator=	reverse_iterator, 800
auto_ptr, 1186	queue, 728
back_insert_iterator, 802	stack, 733
bad_alloc, 442	sub_match, 1066, 1068-1070
bad_cast, 444	tuple, 493
bad_exception, 447	valarray, 928
bad_typeid, 445	operator>=, 479
basic_string, 593	basic_string,611
exception, 446	reverse_iterator, $800$
front_insert_iterator, 804	queue, 728
gslice_array,935	stack, 733
indirect_array,937	sub_match, 1066, 1068-1070
insert_iterator, 805	tuple, 493
mask_array,936	valarray, 928
ostreambuf_iterator, 818	operator>>
reverse_iterator, 797	basic_istream, 989
slice_array, 931	basic_string, 612
valarray, 923	complex, 867
basic_regex, 1062, 1063	istream, 988
enable_shared_from_this, 570	bitset, 767, 768
function, 526, 527	valarray, 927
match_results, 1072	operator>>=
shared_ptr, 562	gslice_array,935
tuple, 489, 490	$indirect_array, 938$
weak_ptr, 568	mask_array,936
operator==	slice_array, 932
basic_string, 609	bitset, 765

valarray, 925	bitset, 765
operator[]	operator
basic_string, 595	bitset, 768
map, 748	valarray, 927
match_results, 1073	operator =
reverse_iterator, 799	gslice_array, 935
unordered_map, 772	indirect_array, 938
valarray, 923, 924	mask_array,936
operator%	slice_array,932
valarray, 927	bitset, 764
operator%=	valarray, 925
gslice_array, 935	operator left shift, see left shift operator
indirect_array, 938	operator overloading, see also overloaded operator
mask_array,936	operator right shift; right shift operator, 110
slice_array, 932	operator shift, see left shift operator, right shift operator
valarray, 925	operator use
operator&	scope resolution, 208
bitset, 767	optimization of temporary, see elimination of temporary
valarray, 927	ordering
operator&=	function template partial, 331
gslice_array, 935	order of execution
indirect_array, 938	base class constructor, 244
mask_array,936	base class destructor, 251
slice_array, 932	constructor and static objects, 256
bitset, 764	constructor and array, 255
valarray, 925	destructor, 251
operator&&	destructor and array, 251
valarray, 927, 928	member constructor, 244
operator [^]	member destructor, 251
bitset, 768	<pre><ostream>, 982</ostream></pre>
valarray, 927	ostream, 948, 983
operator^=	ostream_iterator, 813
gslice_array, 935	ostreambuf_iterator, 817
indirect_array, 938	ostreambuf_iterator, 818
mask_array, 936	ostringstream, 948, 1013
slice_array, 932	ostrstream, 1181
bitset, 764	ostrstream, 1181
valarray, 925	out
operator	codecvt, 642
reverse_iterator, 798	out_of_range, 455, 585, 763-767
operator<<()	out_of_range, 456
random number engine requirement, 874	output_iterator_tag, 793, 794
operator>>()	over-aligned type, 74
random number engine requirement, 874	overflow, 81
operator~	undefined, 81
valarray, 924	overflow

basic_filebuf, 1032	basic_streambuf, 981
basic_streambuf, 981	basic_stringbuf, 1017
basic_stringbuf, 1017	strstreambuf, 1178
strstreambuf, 1177	pbase
overflow_error, 457, 763, 766	basic_streambuf, 978
overflow_error, 457	pbump
overloaded function	basic_streambuf, 978
address of, 99, 294	pcount
overloaded operator, 295	ostrstream, 1182
inheritance of, 296	strstreambuf, 1177
overloading, 177, 199, 273, 330	strstream, 1183
example of, 273	peek
overloads	basic_istream, 994
floating point, 870	period, 411
overload resolution contexts, 277	phases
overrider	translation, 15
final, 222	piecewise_constant_distribution<>,914
	constructor, 915
p()	densitities(), 915
bernoulli_distribution, 899	interval boundaries, 914
binomial_distribution<>, 900	intervals(), 915
<pre>geometric_distribution&lt;&gt;, 900</pre>	probability density function, 914
negative_binomial_distribution<>,901	weights, 915
pair, 481, 488-490	placeholders, 519
get, 484	placement syntax
tuple interface to, 481	new, 103
<pre>param()</pre>	plus, 514
seed_seq, 895	pm-expression, 108
parameter, 3	POD class, 198
reference, 173	POD struct, 198
scope of, 38	POD union, 198
void, 177	POF, 452
parameter-declaration, 177	pointer
parameterized type, see template	zero, 79
parameters	pointer-literal, 29
macro, 394	void*, 71
random number distribution, 876	pointer_to_binary_function, 520
parameter list	pointer_to_unary_function, 520
variable, 89, 177	pointer to member, 71, 108
parameter type list, 178	Poisson distributions, 902–906
partial_sort, 843	poisson_distribution<>,902
partial_sort_copy, 844	constructor, 902
partial_sum, 940	discrete probability function, 902
partition, 841	mean, 902
pbackfail	mean(), 902
basic_filebuf, 1031	polar, 870
	-

complex, 868	<pre>general_pdf_distribution&lt;&gt;, 916</pre>
pop	lognormal_distribution<>, 908
priority_queue, 731	normal_distribution<>,907
pop_back	<pre>piecewise_constant_distribution&lt;&gt;, 914</pre>
basic_string, 600	student_t_distribution<>,912
pop_heap, 852	uniform_real_distribution<>, 897
POSIX	<pre>weibull_distribution&lt;&gt;, 904</pre>
extended regular expressions, 1054	program, 55
regular expressions, 1054	ill-formed, 2
postfix ++ and	well-formed, 4
overloading, 298	promotion
postfix ++ and, 91	floating point, 78
pow, 870, 929, 943	integral, 78
complex, 869	protected, 229
pp-number, 20	protection, see access control, 421
pptr	proxy
basic_streambuf, 978	istreambuf_iterator, 815
precision	pseudo-destructor-name, 90
ios_base, 634, 959	pseudo-destructor-name, 87
prefix	ptr-operator, 168
L, 25, 28	ptr_fun, 520
prefix	ptrdiff_t, 110
match_results, 1073	implementation defined type of, 110
prefix ++ and	pubimbue
overloading, 298	basic_streambuf, 975
prefix ++ and dcr, 100	public, 229
preprocessing, 389	pubseekoff
preprocessing, 509 preprocessing-op-or-punc, 22	basic_streambuf, 975
preprocessing of or pane, 22 preprocessing-token, 18	pubseekpos
preprocessor preprocessor	basic_streambuf, 976
macro, 389	pubsetbuf
prev, 795	basic_streambuf, 975
prev_permutation, 857	pubsync
primary equivalence class, 1043	basic_streambuf,976
priority_queue, 729	punctuators, 21
priority_queue, 730	pure-specifier, 201
private, 229	pure specifier, 201
probabilities()	push
discrete_distribution<>, 914	priority_queue, 730, 731
probability density function, 876	push_heap, 851
cauchy_distribution<>, 910	
	put
chi_squared_distribution<>, 909	basic_ostream, 1007 money_put, 669
exponential_distribution<>, 903	· ·
extreme_value_distribution<>, 906	num_put, 652
fisher_f_distribution<>, 911	time_put, 665
<pre>gamma_distribution&lt;&gt;, 903</pre>	<pre>put_money, 1011</pre>

put_time, 1012	requirements, 872–875
putback	state, 873
basic_istream, 995	<pre>subtract_with_carry_engine&lt;&gt;, 883</pre>
pword	successor state, 873
ios_base, 961	transition algorithm, 873
	with predefined parameters, 890–891
qualification	random number engine adaptor
explicit, 47	discard_block_engine<>, 885
qualified-id, 84	independent_bits_engine<>, 886
<queue>, 703</queue>	requirements, 875
queue, 726	shuffle_order_engine<>, 888
	with predefined parameters, 890–891
<random>, 878-881</random>	xor_combine_engine<>, 889
random number distribution	random number generation, 871–917
bernoulli_distribution, 898	random number generator, see uniform random number
binomial_distribution<>, 899	generator
chi_squared_distribution<>, 909	random_access_iterator_tag, 793, 794
discrete probability function, 876	random_device, 892
discrete_distribution<>,913	constructor, 892
exponential_distribution<>, 902	entropy(), 892
extreme_value_distribution<>, 905	implementation leeway, 892
fisher_f_distribution<>,911	max, 892
<pre>gamma_distribution&lt;&gt;, 903</pre>	min, 892
<pre>general_pdf_distribution&lt;&gt;, 916</pre>	operator()(), 893
<pre>geometric_distribution&lt;&gt;, 900</pre>	random_shuffle, 840
lognormal_distribution<>, 908	range_error, 456
negative_binomial_distribution<>, 901	range_error, 457
normal_distribution<>, 907	ranlux24, 891
parameters, 876	ranlux24_base, 891
<pre>piecewise_constant_distribution&lt;&gt;, 914</pre>	ranlux48, 891
<pre>poisson_distribution&lt;&gt;, 902</pre>	ranlux48_base, 891
probability density function, 876	rbegin
requirements, 876–878	basic_string, 594
student_t_distribution<>,912	rdbuf
uniform_int_distribution<>, 896	basic_filebuf, 1041
uniform_real_distribution<>, 897	basic_ifstream, 1036
random number distributions	basic_ios, 966
Bernoulli, 898–901	basic_istringstream, 1021
normal, 907–912	basic_istringstream, 1021 basic_ofstream, 1038
Poisson, 902–906	basic_ofstream, 1038 basic_ostringstream, 1023
sampling, 913–917	basic_stringstream, 1025
uniform, 896–898	istrstream, 1181
random number engine	
generation algorithm, 873	ostrstream, 1182 strstream, 1183
linear_congruential_engine<>, 881	
mersenne_twister_engine<>, 882	rdstate
	basic_ios, 967

read	regex_search, 1077, 1078
basic_istream, 994	regex_token_iterator, 1082
readsome	end-of-sequence, 1082
basic_istream, 994	operator!=, 1085
real, 870	operator*, 1085
complex, 868	operator++, 1085
realloc, 572	operator==, 1082, 1084
redefinition	regex_token_iterator, 1084
typedef, 134	regex_traits, 1057
reentrancy, 421	char_class_type, 1057
ref	isctype, 1058
reference_wrapper, 514	lookup_classname, 1058
reference, 71	lookup_collatename, 1058
assignment to, 116	specializations, 1057
call by, 89	transform, 1058
const, 195	transform_primary, 1058
direct binding of, 194	translate, 1057
lvalue, 71	translate_nocase, 1058
null, 174	region
rvalue, 71	declarative, 31, 35
sizeof, 100	register, 131
	_
reference-compatible, 194 reference-related, 194	register_callback
	ios_base, 961
reference_wrapper, 512	regular expression, 1043–1088
cref, 514	grammar, 1085
get, 513	matched, 1043
operator(), 514	requirements, 1044
ref, 514	Regular Expression Traits, 1085
reference_wrapper, 513	char_class_type, 1044
<regex>, 1046</regex>	isctype, 1045, 1087
regex, 1046	lookup_classname, 1045, 1087, 1088
regex_constants, 1052	lookup_collatename, 1045, 1087
error_type, 1055-1057	requirements, 1044, 1057
match_flag_type, 1053	transform, 1045, 1087
syntax_option_type, 1053	transform_primary, 1045, 1087, 1088
regex_error, 1056, 1059, 1087	translate, 1044, 1087
regex_iterator, 1079	translate_nocase, 1044, 1087
end-of-sequence, 1080	rehash
increment, 1081	unordered associative containers, 700
operator!=, 1081	rel_ops, 478
operator*, 1081	relational-expression, 111
operator++, 1081, 1082	release
operator==, 1081	auto_ptr, 1187
regex_iterator, 1080	remainder, 943
regex_match, 1075-1077	remainder operator, see modulus operator
regex_replace, 1079	remove, 838

list, 725	basic_string, 595
remove_copy, 838	vector, 737
remove_copy_if, 838	reserved identifier, 21
remove_if, 838	reset
remquo, 943	auto_ptr, 1187
rend	bitset, 765
basic_string, 594	shared_ptr, 563
replace, 836	weak_ptr, 568
basic_string, 600	resetiosflags, 1008
replace_copy, 836	resize
replace_copy_if, 836	basic_string, 595
replace_if, 836	deque, 711
replacement	list, 723
macro, 393	vector, 737, 738
representation	valarray, 926
object, 67	resolution
value, 67	argument matching, see overload
requirements, 408	function template overload, 377
Allocator, 475	overload, 277
ConstructibleAsElement, 682	overloaded function call resolution, <i>see also</i> argument
Container, 696, 705, 706	matching, overload
not required for unordered associated containers,	resolution overloading, see overload
695	scoping ambiguity, 219
not supported by unordered associated containers,	template name, 333
700	template overload, 331
container, 681, 1070	restriction, 420, 422
CopyAssignable, 475	static member local class, 208
CopyConstructible, 474	address of bit-field, 210
Destructible, 475	anonymous union, 209
EqualityComparable, 474	bit-field, 210
iterator, 783	constructor, 244
LessThanComparable, 474	copy assignment operator, 267
MoveAssignable, 474	copy constructor, 265
MoveConstructible, 474	destructor, 250
numeric type, 859	extern, 132
random number distribution, 876–878	local class, 213
random number engine, 872–875	iocai ciass, 215
	overloading 206
random number engine adaptor 875	overloading, 296
random number engine adaptor, 875	pointer to bit-field, 210
Regular Expression Traits, 1044, 1057	pointer to bit-field, 210 reference, 174
Regular Expression Traits, 1044, 1057 sequence, 1070	pointer to bit-field, 210 reference, 174 register, 131
Regular Expression Traits, 1044, 1057 sequence, 1070 Swappable, 475	pointer to bit-field, 210 reference, 174 register, 131 static, 132
Regular Expression Traits, 1044, 1057 sequence, 1070 Swappable, 475 uniform random number generator, 872	pointer to bit-field, 210 reference, 174 register, 131 static, 132 union, 208, 209
Regular Expression Traits, 1044, 1057 sequence, 1070 Swappable, 475 uniform random number generator, 872 Unordered Associative Container, 696	pointer to bit-field, 210 reference, 174 register, 131 static, 132 union, 208, 209 restrictions
Regular Expression Traits, 1044, 1057 sequence, 1070 Swappable, 475 uniform random number generator, 872 Unordered Associative Container, 696 reraise, 382	pointer to bit-field, 210 reference, 174 register, 131 static, 132 union, 208, 209 restrictions operator overloading, 296
Regular Expression Traits, 1044, 1057 sequence, 1070 Swappable, 475 uniform random number generator, 872 Unordered Associative Container, 696	pointer to bit-field, 210 reference, 174 register, 131 static, 132 union, 208, 209 restrictions

result_type	scalbn, 943
entity characterization based on, 871	scan_is
uniform random number generator requirement, 872	ctype <char>, 640</char>
xor_combine_engine<>, 890	ctype, 635
rethrow, 382	scan_not
return, 124, 125	ctype <char>, 640</char>
constructor and, 125	ctype, 636
reference and, 194	scientific, 971
return statement, see also return	scope, 31, 35
return type, 178	anonymous union at namespace, 209
overloading and, 273	class, 39
reverse, 839	destructor and exit from, 124
list, 725	enumeration, 40
reverse_copy, 839	exception declaration, 38
reverse_iterator, 795	function, 38
reverse_iterator, 797	global, 39
rfind	global namespace, 39
basic_string, 604	iteration-statement, 122
right, 970	local, 37
right shift	macro definition, 396
implementation defined, 111	namespace, 38
right shift operator, 110	overloading and, 276
rint, 943	potential, 35
rotate, 840	selection-statement, 120
rotate_copy, 840	scope resolution operator, 47
round, 943	search, 833
rounding, 79	seed()
rule	random number engine requirement, 873
as-if, 7	seed_seq
one-definition, 33	constructor, 893, 894
runtime_error, 456	generate(), 894
runtime_error, 456	overview, 893
rvalue, 72	param(), 895
lvalue conversion to, 76	size(), 895
lvalue conversion to, 1158	seekdir
rvalue reference, 71, 173	ios_base, 958
	seekg
s()	basic_istream, 995
lognormal_distribution<>,909	seekoff
s-char, 27	basic_filebuf, 1032
s-char-sequence, 26	basic_streambuf, 979
sampling distributions, 913–917	basic_stringbuf, 1017
sbumpc	strstreambuf, 1178
basic_streambuf, 976	seekp
scalar type, 68	basic_ostream, 1002
scalbln, 943	seekpos

basic_filebuf, 1033	basic_ios, 968
basic_streambuf, 979	$\mathtt{setw}, 1010$
basic_stringbuf, 1018	sgetc
strstreambuf, 1179	basic_streambuf, 976
selection-statement, 120	sgetn
semantics	basic_streambuf, 976
class member, 90	shared_from_this
sentry	enable_shared_from_this, 570
basic_istream, 986	shared_ptr, 558, 570
basic_ostream, 1001	~shared_ptr, 562
sequence	const_pointer_cast, 566
ambiguous conversion, 288	dynamic_pointer_cast, 566
implicit conversion, 287	get, 563
standard conversion, 75	get_deleter, 566
statement, 119	operator!=, 565
sequencing operator, see comma operator	operator*, 563
<pre><set>, 743</set></pre>	operator->, 564
set, 754	operator<, 565
operator<,757	operator<<, 565
operator==, 757	operator=, 562
bitset, 765	operator==, 565
set_difference, 850	reset, 563
set_intersection, 849	shared_ptr, 560
set_new_handler, 419, 442	static_pointer_cast, 566
set_symmetric_difference, 850	swap, 563, 565
set_terminate, 419, 448	unique, 564
set_unexpected, 419, 447	use_count, 564
set_union, 849	shift
setbase, 1009	valarray, 926
setbuf	shift-expression, 110
basic_filebuf, 1032	shift operator, see left shift operator, right shift operator
basic_streambuf, 978	short
streambuf, 1180	typedef and, 131
strstreambuf, 1180	showbase, 968
setf	showmanyc
ios_base, 959	basic_filebuf, 1031
setfill, 1010	basic_streambuf, 979, 1031
setg	showpoint, 969
basic_streambuf, 978	showpos, 969
setiosflags, 1009	shuffle_order_engine<>, 888
setjmp, 418	constructor, 889
setlocale, 411	generation algorithm, 888
setp	state, 888
basic_streambuf, 978	template parameters, 889
setprecision, 1010	textual representation, 889
setstate	transition algorithm, 888

side effect, 10	special member function, see constructor, destructor, inline
side effects, 10	function, user-defined conversion, virtual func
sign, 26	tion
signature, 3	specification
signbit, 945	template argument, 360
signed	specifications
typedef and, 131	C++ Standard Library exception, 422
signed integer type, 69	implementation-defined exception, 422
simple call wrapper, 511	Standard C library exception, 422
simple-escape-sequence, 24	specifier
template-id, 308	declaration, 130
simple-type-specifier, 141	explicit, 134
sin, 929, 943	friend, 421
complex, 870	friend, 136
sinh, 929, 943	function, 133
complex, 870	inline, 133
size	missing storage class, 132
basic_string, 594	static, 131
gslice, 934	storage class, 131
slice, 930	typedef, 134
array, 705, 706	virtual, 134
bitset, 766	specifier access, see access specifier
match_results, 1072	specifier type, <i>see</i> type specifier
size()	splice
seed_seq, 895	list, 724
size_t, 101	sputbackc
sizeof	basic_streambuf, 976
empty class, 197	
	sputc basic_streambuf,977
skipws, 969 slice, 930	
slice, 930	sputn basic_streambuf,977
slice_array, 931	sqrt, 929, 943
smart pointers, 558–571	complex, 870
snextc	<pre><sstream>, 1013 stable elgorithm 406</sstream></pre>
basic_streambuf, 976	stable algorithm, 406
sort, 843	stable_partition, 841
list, 726	stable_sort, 843
sort_heap, 852	<stack>, 704</stack>
space	stack, 731
white, 18	standard
specialization	structure of, 5
class template, 309	standard deviation
class template partial, 324	normal_distribution<>,907
template, 346	standard-layout class, 198
template explicit, 353	standard-layout struct, 198
	standard-layout union, 198

standard integer type, 70	linkage of, 55, 132
standard signed integer type, 69	overloading and, 273
standard unsigned integer type, 69	static_assert, 129, 130
start	static_pointer_cast
program, 58	shared_ptr, 566
start	<stddef.h>, 24, 28</stddef.h>
gslice, 934	stddev()
slice, 930	normal_distribution<>,908
startup	<stdexcept>, 453</stdexcept>
program, 416, 419	<stdint.h>, 435</stdint.h>
state	<stdlib.h>, 1172</stdlib.h>
discard_block_engine<>, 885	storage class, 31
independent_bits_engine<>, 886	storage duration, 60
linear_congruential_engine<>, 881	automatic, 61
mersenne_twister_engine<>, 882	class member, 63
object, 405	dynamic, 61, 101
random number engine, 873	local object, 61
shuffle_order_engine<>, 888	register, 61
subtract_with_carry_engine<>, 884	storage management, see new, delete
xor_combine_engine<>, 889	str
state	basic_istringstream, 1021
fpos, 962	basic_ostringstream, 1023
statement, 119	basic_stringbuf, 1016
continue in for, 124	basic_stringstream, 1025
	g ·
break, 124	istrstream, 1181
compound, 119	ostrstream, 1182
continue, 124, 125	strstreambuf, 1177
declaration, 125	strstream, 1183
declaration in for, 124	match_results, 1073
declaration in switch, 122	sub_match, 1065
do, 122, 123	strchr, 615
empty, 119	stream
expression, 119	arbitrary-positional, 404
for, 122, 123	repositional, 406
goto, 119, 124, 125	<pre><streambuf>, 971</streambuf></pre>
if, 120, 121	streambuf, 948, 971
iteration, 122	implementation-defined, 948
jump, 124	streamoff, 953, 963, 1172
labeled, 119	implementation-defined, 953, 1172
null, 119	streampos
selection, 120	implementation-defined, 1172
switch, 120, 121, 124	streamsize, 953
while, 122	strftime, 665
statement, 119	stride
static, 131	gslice, 934
destruction of local, 126	slice, 930
	2220, 200

string	operator<, 1066, 1068-1070
distinct, 28	operator<<, 1070
null-terminated byte, 412	operator<=, 1066-1070
null-terminated char16-character, 412	operator==, 1065, 1066, 1068, 1069
null-terminated char32-character, 412	operator>, 1066, 1068-1070
null-terminated character type, 405	operator>=, 1066, 1068-1070
null-terminated multibyte, 412	str, 1065
null-terminated wide-character, 413	subobject, 7
sizeof, 28	subscripting operator
type of, 27	overloaded, 298
<string>, 581</string>	subsequence rule
string-literal, 26	overloading, 291
stringbuf, 948, 1013	substr
stringstream, 948	basic_string, 606
string literal, 27	<pre>subtract_with_carry_engine&lt;&gt;&gt;, 883</pre>
char16_t, 27, 28	carry, 884
char32_t, 27, 28	constructor, 884, 885
implementation-defined, 28	generation algorithm, 884
narrow, 27	state, 884
type of, 28	template parameters, 884
undefined change to, 28	textual representation, 884
wide, 27, 28	transition algorithm, 884
strlen, 1176	subtraction
strlen, 1176, 1182	implementation defined pointer, 110
strpbrk, 615	subtraction operator, 109
strrchr, 616	successor state
strstr, 616	random number engine, 873
strstream, 1182	suffix
strstream, 1183	E, 26
strstreambuf, 1174	F, 26
strstreambuf, 1175	f, 26
struct	L, 23, 26
standard-layout, 198	1, 23, 26
struct	U, 23
class versus, 197	u, 23
structure, 197	suffix
structure tag, see class name	match_results, 1073
student_t_distribution<>,912	sum
constructor, 912	valarray, 926
mean(), 912	summary
probability density function, 912	compatibility with ISO C, 1155
sub-expression, 1044	scope rules, 41
sub_match, 1064	summary, syntax, 1133
compare, 1065	sungetc
length, 1065	basic_streambuf, 976
operator!=, 1065, 1066, 1068-1070	swap, 835
<u>.</u> , , ,	·· ·· · I /

Draft

hasia string 602 612	function 500
basic_string, 602, 612	function, 528
pair, 484	target object, 510, 511
vector, 737	target_type
array, 706 basic_regex, 1064	function, 528
<b>G</b> .	tellg
function, 527, 529	basic_istream, 995
match_results, 1074	tellp
shared_ptr, 563, 565	basic_ostream, 1002
unordered_map, 773	template, 303
unordered_multimap, 776	definition of, 303
unordered_multiset, 782	function, 359
unordered_set, 779	member function, 318
weak_ptr, 568, 569	primary, 324
swap_ranges, 835	template, 303
sync	template-argument, 308
basic_filebuf, 1033	template-argument-list, 308
basic_istream, 995	template-declaration, 303
basic_streambuf, 979	template-id, 308
sync_with_stdio	template-name, 308
ios_base, 960	template-parameter, 304
synonym, 152	template-parameter-list, 303
type name as, 134	template name
syntax	linkage of, 303
class member, 90	temporary, 245
syntax_option_type, 1053	constructor for, 246
awk, 1053, 1054	destruction of, 246
basic, 1053, 1054	destructor for, 246
collate, 1053, 1054, 1087	elimination of, 245, 268
ECMAScript, 1053, 1054	implementation-defined generation of, 245
egrep, 1053, 1054	order of destruction of, 246
extended, 1053, 1054	terminate, 60, 437, 447, 448
grep, 1053, 1054	terminate(), 387, 388
icase, 1053, 1054	terminate_handler, 419, 448
nosubs, 1053, 1054	termination
optimize, 1053, 1054	program, 58, 60
	terminology
t()	pointer, 71
binomial_distribution<>, 900	test
<pre>negative_binomial_distribution&lt;&gt;, 901</pre>	bitset, 767
table	textual representation
ctype <char>, 640</char>	discard_block_engine<>, 886
tan, 929, 943	<pre>independent_bits_engine&lt;&gt;, 887</pre>
complex, 870	shuffle_order_engine<>, 889
tanh, 929, 943	<pre>subtract_with_carry_engine&lt;&gt;, 884</pre>
complex, 870	xor_combine_engine<>,890
target	tgamma, 943

<tgmath.h>, 942</tgmath.h>	shuffle_order_engine<>, 888
this, 83	subtract_with_carry_engine<>, 884
type of, 206	xor_combine_engine<>, 889
this pointer, see this	translate
thousands_sep	regex_traits, 1057
numpunct, 657	Regular Expression Traits, 1044, 1087
thread, blocked, 404	translate_nocase
throw, 379	regex_traits, 1058
throw-expression, 379	Regular Expression Traits, 1044, 1087
throwing	translation
exception, 380	separate, 15
tie, 491	translation unit, 15, 55
basic_ios, 965	name and, 31
time_get, 660	trigraph, 15
time_get_byname, 664	trivial class, 197
time_put, 664	trivial class type, 104
time_put_byname, 666	trivial type, 104
to_string	truename
bitset, 766	numpunct, 657
to_ullong	trunc, 943
bitset, 766	truncation, 79
to_ulong	try, 379
bitset, 766	try-block, 379
token, 22	<tuple>, 485</tuple>
token, 19	tuple, 485, 486, 707
tolower, 629	and array, 707
ctype <char>, 640</char>	and pair, 481
ctype, 636	get, 492
toupper, 629	make_tuple, 490
ctype <char>, 640</char>	operator!=,493
ctype, 636	operator<, 493
traits, 406	operator<=, 493
transform, 835	operator=, 489, 490
collate, 659	operator==, 493
regex_traits, 1058	operator>, 493
Regular Expression Traits, 1045, 1087	operator>=, 493
transform_primaryl	tie, 491
Regular Expression Traits, 1045, 1087, 1088	tuple, 487, 488
transform_primary	tuple_element, 484, 492, 707
regex_traits, 1058	tuple_size, 484, 492, 707
transition algorithm	type, 31
discard_block_engine<>, 885	arithmetic, 70
independent_bits_engine<>, 886	array, 71, 178
linear_congruential_engine<>, 881	bitmask, 410, 411
mersenne_twister_engine<>, 882	Boolean, 69
random number engine, 873	char, 69
- ·	

1 40 + 70	. 11 (0
char16_t, 70	unsigned long, 69
char32_t,70	unsigned long long, 69
character, 69	unsigned short, 69
character container, 404	unsigned integer, 69
class and, 197	void, 70
compound, 71	volatile, 138
const, 138	wchar_t, 70
destination, 189	type
double, 70	result_of, 512
dynamic, 2	<i>type-id</i> , 168
enumerated, 71, 410	type-id-list, 385
enumeration underlying, 147	type-name, 141
example of incomplete, 68	type-parameter, 304
extended integer, 70	type-specifier
extended signed integer, 69	bool, 141
extended unsigned integer, 69	wchar_t, 141
float, 70	type-specifier, 138
floating point, 69	* * * * *
function, 71, 176–178	type-specifier-seq, 138
	type_info, 93, 443
fundamental, 69	type_info::name
sizeof, 69	implementation-defined, 443
incomplete, 33, 37, 68, 76, 88–91, 93, 99–101, 106,	typedef
116, 215	function, 178
int, 69	typedef
integral, 69	overloading and, 274
long, 69	typedef-name, 134
long double, 70	typeid, 93
long long, 69	<typeinfo>, 442</typeinfo>
multi-level mixed pointer and pointer to member, 77	typename, 143
multi-level pointer to member, 77	types
object, 7	implementation-defined, 410
over-aligned, 74	implementation-defined exception, 422
POD, 68	type checking
pointer, 71	argument, 89
polymorphic, 222	type conversion, explicit, <i>see</i> casting
short, 69	type generator, see template
signed char, 69	type name, 168
signed integer, 69	nested, 213
standard integer, 70	scope of nested, 213
standard integer, 70 standard signed integer, 69	type pun, 97
•	* * *
standard unsigned integer, 69	type specifier
static, 3	char, 141
underlying wchar_t, 70	class, 197
unsigned, 69	double, 141
unsigned char, 69	enum, 143
unsigned int, 69	float, 141

int, 141	unexpected(), 388
long, 141	unexpected_handler, 419, 447
short, 141	unget
struct, 197	basic_istream, 995
union, 197	uniform distributions, 896–898
unsigned, 141	uniform random number generator
void, 141	requirements, 872
volatile, 140	uniform_int_distribution<>, 896
	a(),897
uflow	b(), 897
basic_filebuf, 1031	constructor, 897
basic_streambuf, 980	discrete probability function, 896
uint16_t, 434	uniform_real_distribution<>, 897
uint32_t, 434	a(),898
uint64_t, 434	b(), 898
uint8_t, 434	constructor, 898
uint_fast16_t, 434	probability density function, 897
uint_fast32_t, 434	uninitialized_copy, 545
uint_fast64_t, 434	uninitialized_fill, 546
uint_fast8_t, 434	uninitialized_fill_n, 546
uint_least16_t, 434	union
uint_least32_t, 434	standard-layout, 198
uint_least64_t, 434	union, 71, 208
uint_least8_t,434	class versus, 197
uintmax_t, 434	anonymous, 209
uintptr_t, 434	global anonymous, 209
unary function, 512, 513, 523	unique, 838
unary-expression, 99	list, 725
unary-operator, 99	shared_ptr, 564
unary_function, 511, 529	unique_copy, 839
unary_negate, 517	unit
unary operator	instantiation, 16
interpretation of, 297	translation, 416, 417
overloaded, 297	unitbuf, 970
uncaught_exception, 448	universal-character-name, 17
undefined, 78, 406, 417, 418, 420, 596, 922, 924–928, 933,	unordered associative containers, 695–782
938, 963	begin, 700
undefined behavior, 815	bucket, 699
underflow	bucket_count, 699
basic_filebuf, 1031	bucket_size, 700
basic_streambuf, 980	clear, 699
basic_stringbuf, 1017	complexity, 695
strstreambuf, 1178	const_local_iterator, 696
underflow_error	count, 699
underflow_error, 458	end, 700
unexpected, 447	equal_range, 699

aquality function 605	
equality function, 695	codecvt, 642
equivalent keys, 695, 696, 773, 779 erase, 699	unsigned
	typedef and, 131 unsigned-suffix, 23
exception safety, 701 find, 699	unsigned integer type, 69
hash function, 695	
	unspecified, 438, 439, 443, 844, 1017, 1176, 1178
hash_function, 697	unspecified behavior, 926
hasher, 696	unwinding
insert, 698, 699	stack, 382
iterator invalidation, 700	upper_bound, 846
iterators, 700	uppercase, 411, 417
key_eq, 697	uppercase, 969
key_equal, 696	use_count
key_type, 696	shared_ptr, 564
lack of comparison operators, 695, 700	weak_ptr, 569
load_factor, 700	use_facet
local_iterator, 696	locale, 628
max_bucket_count, 699	using-declaration, 153
max_load_factor, 700	using-directive, 159
rehash, 700	<utility>, 478</utility>
requirements, 695, 696, 700, 701	. 410
unique keys, 695, 696, 769, 776	va_end, 418
<pre><unordered_map>, 768</unordered_map></pre>	va_list, 418
unordered_map, 768-770	<pre><valarray>, 917</valarray></pre>
element access, 772	valarray, 920, 934
operator[], 772	valarray, 922
swap, 773	value
unique keys, 769	call by, 89
unordered_map, 772	null member pointer, 79
unordered_multimap, 768, 773	null pointer, 79
equivalent keys, 773	undefined unrepresentable integral, 79
swap, 776	value
unordered_multimap, 775	is_bind_expression, 518
unordered_multiset, 769, 779	is_placeholder, 518
equivalent keys, 779	value-initialization, 187
swap, 782	variable
unordered_multiset, 782	indeterminate uninitialized, 187
<pre><unordered_set>, 769</unordered_set></pre>	<pre><vector>, 704</vector></pre>
unordered_set, 769, 776	vector, 733
swap, 779	operator<, 736
unique keys, 776	operator==,736
unordered_set, 778, 779	vector, 736
unqualified-id, 83	vector <bool>, 739</bool>
unsetf	virtual base class, 217
ios_base, 959	virtual function, 222
unshift	pure, 226, 227

virtual function call, 225	what
constructor and, 262	bad_alloc, 442
destructor and, 262	bad_cast, 444
undefined pure, 227	bad_exception, 447
visibility, 41	bad_typeid, 445
void*	exception, 446
type, 71	ios_base::failure, 956
void&, 173	bad_weak_ptr, 558
volatile, 72	white space, 19
constructor and, 206, 244	wide-character, 24
destructor and, 206, 250	widen
implementation-defined, 140	basic_ios, 966
overloading and, 275	ctype <char>, 640</char>
	ctype, 636
wcerr, 952	width
wchar_t, 24, 28, 413, 615	ios_base, 634, 959
implementation-defined, 70	wifstream, 948, 1026
wcin, 951	wios, 953
wclog, 952	wistream, 948, 982
wcout, 951	wistringstream, 948, 1013
wcschr, 616	wmemchr, 616
wcspbrk, 616	wofstream, 948, 1026
wcsrchr, 616	wostream, 948, 983
wcsstr, 616	wostringstream, 948, 1013
weak result type, 511	wregex, 1046
weak_ptr, 561, 567	write
~weak_ptr, 568	basic_ostream, 1007
expired, 569	ws, 996
lock, 569	ws, 989
operator<,569	wstreambuf, 948, 971
operator=, 568	wstringbuf, 948, 1013
reset, 568	wstringstream, 948
swap, 568, 569	
use_count, 569	X(X&), see copy constructor
weak_ptr, 567, 568	xalloc
weibull_distribution<>,904	ios_base, 961
a(), 905	xmax()
b(), 905	<pre>general_pdf_distribution&lt;&gt;, 917</pre>
constructor, 905	xmin()
probability density function, 904	<pre>general_pdf_distribution&lt;&gt;, 917</pre>
weibull_distribution<>,905	xor_combine_engine<>, 889
weights	generation algorithm, 889
discrete_distribution<>,914	$\max, 890$
<pre>piecewise_constant_distribution&lt;&gt;, 915</pre>	result_type, 890
wfilebuf, 948, 1026	state, 889
wfstream, 948	template parameters, 890

```
textual representation, 890
transition algorithm, 889
xsgetn
basic_streambuf, 979
xsputn
basic_streambuf, 981
zero
undefined division by, 81, 109
undefined modulus, 81
zero-initialization, 187
```